

# **Optical Fabrication and Testing**

Topical Meeting collocated with FiO/LS 2006

October 9-11 2006

Hyatt Regency Rochester Rochester, New York

# **Collocated with:**


<u>Frontiers In Optics/Laser Science XXII</u> <u>Organic Photonics and Electronics Topical Meeting</u> <u>OSA Vision Meeting</u>

# Deadlines

Hotel Reservation Deadline: September 6, 2006 Pre-Registration Deadline: September 15, 2006

# **Technical Program Committee**

Ulf Griesmann, *NIST, USA* - **General Chair** Peter N. Blake, *NASA/GSFC, USA*, **Program Chair** <u>Complete Committee List</u>



# **Technical Program Committee**

Ulf Griesmann, *NIST, USA*, **General Chair** Peter N. Blake, *NASA/GSFC, USA*, **Program Chair** Lahsen Assoufid, *ANL/APS, USA* John Burnett, *NIST, USA* Jim Burge, *Univ. of Arizona, USA* Angela Davies, *Univ. North Carolina, Charlotte, USA* Oliver Fähnle, *FISBA, Switzerland* Scott Lerner, *Hewlett-Packard, USA* 

# **About Optical Fabrication and Testing**

The 2006 Topical Meeting on Optical Fabrication and Testing (OF&T) will bring together experts working in this field to discuss recent advances and to identify future trends. The meeting will cover all aspects of optics fabrication and testing ranging from micro-optics to large optics, and from high-value one-of-a-kind optics to mass-produced optics. The meeting will emphasize new ideas and concepts in fabrication and testing of micro-optics, the fabrication and testing of aspheric optics for optics materials and finishing science. Submission of papers on applied OF&T research and reports on process lessons learned from experiences in production and testing is strongly encouraged. Papers on new ways of teaching optical fabrication and metrology are also solicited.

# **Meeting Topics**

# 1. Optical Materials

- New materials for new applications (plastics, crystals, glasses, lightweight materials, ceramics, carbides, UV optics materials)
- Material response to fabrication processes
- Metamaterials

# 2. Figuring and Finishing Science

- Grinding, precision grinding, diamond turning and milling, ultrasound assisted machining, vibration assisted polishing
- New ideas in traditional (pitch) polishing, MRF, ion beam figuring and polishing, jet polishing, novel finishing processes
- Glass and plastic molding
- Abrasives, novel abrasive formulations
- Thin films
- Lithographics
- Diffractive and hybrid optics

## 3. Optical Testing

- Testing for sub-surface damage, homogeneity, form, finish, scratch/dig
- New ideas in interferometry
- Testing aspheric surfaces with and without null-optics
- Computer-generated holograms and spatial light modulators for testing
- · Absolute tests for flats, spheres and aspheres
- New concepts in profilometry—optical and mechanical probes
- Testing of very large and very small optics
- White light interferometry, fringe projection metrology, deflectometry
- Testing in adverse environments: vibration, turbulence, vacuum, space, etc.
- In-process metrology
- Calibration and absolute test for flats, spheres and aspheres

# 4. Assembly, Alignment, Contamination Control, Cleaning, Packaging

• Adhesives and cementing

- Alignment of optical systems
- Alignment of systems containing aspheric elements
- Alignment of multi-element mirrors
- Mounting, control of deformation and stress birefringence
- Cleaning optics
- Clean rooms and contamination control
- Handling and packing of precision optics

#### 5. Process Engineering

- Cost effective optics manufacturing processes
- Cost effective fabrication of aspheric surfaces
- Automation in optics fabrication
- Fabrication of large optics
- Fabrication of micro-optics
- Experiences from the shop floor

#### 6. Fabrication of Unusual Optical Systems

- Photolithography optics
- Telescopes
- Adaptive optics
- Integrated optics
- Hybrid optical systems

#### 7. Education and Training in Optics Metrology and Finishing Science

# **Invited Speakers**

# **OF&T Invited Speakers**

OFMA1, **Fabrication of Extremely Lightweight Mirrors**, *William Zhang; NASA Goddard Space Flight Ctr., USA* 

OFMA2, **Optical Fabrication of the James Webb Space Telescope Primary Mirror**, Glen Cole<sup>1</sup>, Robert Garfield<sup>1</sup>, Tracy Peters<sup>1</sup>, Wendell Wolff<sup>1</sup>, Robert Bernier<sup>1</sup>, Craig Kiikka<sup>1</sup>, Taha Nassar<sup>1</sup>, John Kincade<sup>1</sup>, Tony Hull<sup>1</sup>, Ben Gallagher<sup>2</sup>, Robert J. Brown<sup>2</sup>, Andrew McKay<sup>3</sup>, Lester M. Cohen<sup>4</sup>; <sup>1</sup>Tinsley Labs Inc., USA,<sup>2</sup>Ball Aerospace & Technologies, USA, <sup>3</sup>Northrop Grumman Space Technology, USA, <sup>4</sup>Smithsonian Astrophysical Observatory, USA

OFMA3, Large Aspheric Mirror Fabrication and Testing at CIOMP, *Xue-Jun Zhang; CIOMP, China* 

OFMB1, **Reactive Atom Plasma Processing for Lightweight SiC Mirrors,** *Peter Fiske, Yogesh Verma, Andrew Chang, Nick Lyford, Jude Kelley, Phil Sommer, Ning Li, Kurt Pang, George Gardopee, Tom Kyler, John Berrett; RAPT Industries, Inc., USA* 

OFMB2, Elastic Emission Machining for the Fabrication of X-Ray and EUV Mirrors, *Kazuto Yamauchi; Osaka Univ., Japan* 

OFMB3, **New Lightweight, Low Cost, Replicated Glass Mirrors for Astronomical Telescopes**, *David Strafford; ITT, USA* 

OFMD1, **The European Network of Excellence in Micro-Optics (NEMO)**, *Hugo Thienpont*<sup>1</sup>, *Jürgen Van Erps*<sup>1</sup>, *Malgorzata Kujawinska*<sup>2</sup>, *Jürgen Mohr*<sup>3</sup>; <sup>1</sup>*Vrije Univ. Brussel, Belgium*, <sup>2</sup>*Inst. of Micromechanics and Photonics, Warsaw Univ. of Technology, Poland*, <sup>3</sup>*Inst. fur Mikrostrukturtechnik, Forschungszentrum Karlsruhe, Germany* 

OFMD5, **Recent Advances in Fabrication of Micro-Optics Components and Assemblies**, *Jim Morris; Digital Optics Corp., USA* 

OFME1, Material Response to Micro/Nano Abrasive Processes for Optical Mirrors, Ling Yin<sup>1</sup> Han Huang<sup>2</sup>; <sup>1</sup>School of Mechanical Engineering, Tianjin Univ., China, <sup>2</sup>School of Engineering, The Univ. of Queensland, Australia

OFME6, Advanced Surface Finishing through the Application of Novel CMP Enabling Technology, Kevin J. Moeggenborg, John Clark, Jeffrey Gilliland, Stanley Lesiak, Roman Salij, Tamara Vincer, Alicia Walters; Cabot Microelectronics Corp., USA

OFTuA1, Medium Precision Geometrical Test for Very Fast Aspheres, Rufino Diaz-Uribe, Manuel Campos-Garcia; UNAM, Mexico

OFTuB1, **Absolute Testing of Aspheric Surfaces**, *Christof Pruss; Univ. of Stuttgart, Germany* 

OFTuB2, Fabrication and Certification of High-Quality and Larger-Aperture CGHs for Optical Testing, Victor Korolkov, A. G. Poleshchuk; Inst of Automation and Electrometry, Russian Federation

OFTuB5, **Absolute Measurement of Rotationally Symmetric Aspheric Surfaces**, *Michael Kuechel; Zygo, Germany* 

OFTuC1, High-Index Materials for UV Lithography Optics, John Burnett; NIST, USA

OFTuC5, **Birefringence Dispersion Measurement for Advanced Display Materials**, *Yukitosho Otani, Toshitaka Wakayama; Tokyo Univ., Japan* 

OFTuD1, Effect of Rogue Particles on the Sub-Surface Damage of Fused Silica during Grinding/Polishing, Tayyab Suratwala, R. Steele, M. D. Feit, L. Wong, P. Miller, J. Menapace, P. Davis; Lawrence Livermore Natl. Lab, USA

OFTuD2, Mechanics of Full Aperture Polishing Tools for Aspheres, John Lambropoulos; Univ. of Rochester, USA

OFTuD4, **Recent Nano-Precision Ductile Machining Technology for Advanced Optical Applications** *Jiwang Yan, Tsunemoto Kuriyagawa; Tohoku Univ., Japan* 

OFWA1, **The Ronchi Test and the Use of Structured Gratings for Sharpening the Fringes,** Alejandro Cornejo-Rodriguez, Fermin Granados-Agustin, Yaoltzin Luna-Zayaz; Inst. Natl de Astrofisica, Mexico

OFWA6, **Rapid Prototyping of Polymer Micro-Opto-Mechanical Components with Deep Proton Writing**, Jürgen Van Erps, Christof Debaes, Michael Vervaeke, Bart Volckaerts, Heidi Ottevaere, Pedro Vynck, Virginia Gomez, Lieven Desmet, Sara Van Overmeire, Alex Hermanne, Hugo Thienpont; Vrije Univ. Brussel, Belgium

OFWB1, **Manufacturing Technology for a 1.1m Primary Mirror**, *Yu Jing-Chi, Pei-ji Guo, Yao-ming Zhang; Soochow Univ., China* 

OFWB4, **Optical Metrology for the 8.4m Diameter Mirror Segments for the 25m Giant Magellan Telescope,** *Jim Burge, L. B. Kot, H. M. Martin, R. Zehnder, C. Zhao; Univ. of Arizona, USA* 

OFWC1, Advanced Metrology Tools Applied for Lithography Optics Fabrication and Testing, *Masaru Ohtsuka; Canon, Inc., Japan* 

OFWD1, Recent Advances in White-Light Interferometry: Speed Improvement and Transparent Film Profiling, Katsuichi Kitagawa; Toray Engineering Co., Japan

# FiO Exhibit Guide Updates & FiO/LS/OF&T/OPE Program Addendum

# FiO/LS/OF&T/OPE Progamming Updates

#### PRESENTER CHANGES

Timo Pfau, *Univ. Paderborn, Germany*, will present FMD3. Yoshihiro Emori, *OFS Labs, USA*, will present FWG4. Joel Hale, *Georgia Tech, USA*, will present FWK5. Kenny Kubala, *CDM Optics, USA*, will present FWT2. Bing He, *CUNY Hunter College, USA*, will present LWF3. Zengxiu Zhao, *Univ. of Ottawa, Canada*, will present JWE3. Jurgen Daniel, *Xerox Corp. Palo Alto Res. Ctr. Inc., USA*, will present OPWD1.

#### PRESIDER UPDATES

Vadim Backman, *Northwestern Univ., USA,* will preside over **FTuK.** 

Dai Fukumura, *Massachusetts General Hospital, USA,* will preside over **FWD**.

John Schotland, *Univ. of Pennsylvania, USA,* will preside over **FWP.** 

#### PRESENTATION TIME CHANGES

The following two papers' presentation times have been swapped.

**OLEDs**, *Hany Aziz and Roy Luo, Xerox Labs, USA*, will be presented as paper **OPWC3.** Roy Luo will present the paper.

Investigation of Charge-Injection Barriers in Finished PLEDs by Means of Non-Invasive Optical Probing, Franco Cacialli<sup>1</sup>, T. M. Brown<sup>2</sup>, Vladimir Bodrozic<sup>1</sup>, <sup>1</sup>Univ. College London, UK, <sup>2</sup>Univ. of Rome, Italy, will be presented as paper OPMA4.

The following two papers' presentation times have been swapped.

**Plasmonic "Diode" for Optical Field Rectification**, *Nader Engheta; Univ. of Pennsylvania, USA*, will be presented as paper FTuB2.

Giant Transmission and Dissipation in Perforated Films Mediated by Surface Phonon Polaritons, Gennady Shvets, Dmitriy Korobkin, Yaroslav Urzhumov, Burton Neuner III; Univ. of Texas at Austin, USA, will be presented as paper FThF4.

#### ABSTRACT FOR INVITED PAPER LTuH2: Making Ultracold Molecules from Ultracold Atoms with Chirped Laser Pulses

Eliane Luc-Koenig<sup>1</sup>, Christiane Koch<sup>1,2,3</sup>, Ronnie Kosloff<sup>2</sup>, Françoise Masnou-Seeuws<sup>1</sup>; <sup>1</sup>Laboratoire Aimé Cotton (CNRS), Univ. Paris-Sud XI, France, <sup>2</sup>Department of Physical Chemistry, The Hebrew Univ., Israel, <sup>3</sup>Freie Universität Berlin, Germany. The possibility to use chirped laser pulses to optimize the formation of ultracold molecules by photoassociation and radiative stabilization is discussed. Calculations of the absolute number of molecules per pulse has been performed for Rb<sub>2</sub> and Cs<sub>2</sub>.

#### WITHDRAWN ORAL PRESENTATIONS

FMO4 FTuA3 JTuC4 LTuD5 LTuK3 FWO3 FWX5 JWE3 LTA6 JThC3 FThQ7

#### WITHDRAWN POSTER PRESENTATIONS

JSuA18 JSuA26 JSuA28 JSuA46 JWD101 JWD102

SHORT COURSE CANCELLATIONS SC155

SC273

#### CORRECTIONS TO SESSION LMF

In the conference program, the titles of the talks in session **LMF** are listed incorrectly. Here is the correct information.

#### 3:45 p.m.-6:15 p.m.

LMF • Lasers, Amplifiers and Waveguides

Daniel Gauthier; Duke Univ., USA, Presider

#### LMF1 • 3:45 p.m.

#### Q-Switched Yb: Lu2SiO5 Laser with a SESAM

Yanrong Song<sup>1</sup>, Jianghai Hu<sup>1</sup>, Chengfeng Yan<sup>2</sup>, Guangjun Zhao<sup>2</sup>, Liangbi Su<sup>2</sup>, Jun Xu<sup>2</sup>, Kai Guo<sup>1</sup>, Yonggang Wang<sup>3</sup>, Zhigang Zhang<sup>1,4</sup>; <sup>1</sup>College of Applied Science, Beijing Univ. of Technology, China, <sup>2</sup>Shanghai Inst. of Optics and Fine Mechanics, Chinese Acad. of Sciences, China, <sup>3</sup>Inst. of Semiconductors, Chinese Acad. of Sciences, China, <sup>4</sup>Inst. of Quantum Electronics, Peking Univ., China. A new Yb-doped crystal Yb<sup>3+</sup>: Lu<sub>2</sub>SiO<sub>5</sub> laser was demonstrated. The laser was Q-switched at 1058nm by an InGaAs saturable absorber above 25KHz. The slope efficiency were 4.6% and 3.0% for CW and Q-switched respectively.

#### LMF2 • 4:00 p.m.

# Carrier-Envelope-Phase Stabilization of a kHz Ti:S Laser Based on a Direct Locking Method

Yong Soo Lee, Tayyab Imran, Chang Hee Nam; Korea Advanced Inst. of Science and Technology (KAIST), Republic of Korea.

Carrier-envelope phase (CEP) of a femtosecond Ti:S oscillator was stabilized using a direct locking method based on timedomain feedback. CEP variation during amplification in a kHz Ti:S laser was measured using a spectral interferometry method.

## LMF3 • 4:15 p.m.

# Highly-Stable, Long-Pulse, Diode-Pumped Nd:YLF Regenerative Amplifier

Andrey V. Okishev<sup>1</sup>, Lance D. Lund<sup>1</sup>, Jonathan D. Zuegel<sup>1</sup>, Frank DeWitt<sup>2</sup>; <sup>1</sup>Univ. of Rochester, Lab for Laser Energetics, USA, <sup>2</sup>LBP Inc., USA.

A new diode-pumped, highly-stable compact Nd:YLF regenerative amplifier of shaped 10-ns pulses, which is insensitive to room temperature variations, has been developed for the front-end laser system of the OMEGA EP facility.

#### LMF4 • 4:30 p.m.

# Optimizing Broadband SBS Slow Light in an Optical Fiber

Daniel J. Gauthier<sup>1</sup>, Zhaoming Zhu<sup>1</sup>, Andrew M. C. Dawes<sup>1</sup>, Lin Zhang<sup>2</sup>, Alan E. Willner<sup>2</sup>; <sup>1</sup>Duke Univ., USA, <sup>2</sup>Univ. of Southern California, USA.

We describe how to optimize slow-light via stimulated Brillouin scattering in a room temperature optical fiber that is pumped with a spectrally broadened laser. Our recent experimental results on broadband SBS slow-light will be discussed.

## LMF5 • 4:45 p.m.

#### Antisymmetric Soliton in a Dispersion-Managed Fiber Laser Andy Chong, Joel R. Buckley, Frank W. Wise; Cornell Univ., USA.

A dispersion-managed soliton fiber laser generates doublypeaked temporal and spectral profiles at large anomalous net dispersion. The emitted pulse is consistent with an antisymmetric soliton, which was not observed previously in a laser.

## LMF6 • 5:00 p.m.

## Group Period-Doubling of Solitons in a Fiber Ring Laser

Luming Zhao<sup>1</sup>, Dingyuan Tang<sup>1</sup>, Tee Hiang Cheng<sup>1</sup>, Chao Lu<sup>2</sup>; <sup>1</sup>School of Electrical and Electronic Engineering, Nanyang Technological Univ., Singapore, <sup>2</sup>Dept. of Electronic and Information Engineering, Hong Kong Polytechnic Univ., Hong Kong.

Period-doubling of multiple solitons in a passively mode-locked Erbium-doped fiber laser is observed numerically and experimentally. Each soliton in a multiple-soliton train can experience period-doubling bifurcations under existence of laser gain competition.

#### LMF7 • 5:15 p.m.

# Fiber-Based Optical Parametric Oscillator with 50-mW Average Output Power and 200 nm of Wavelength Tunability

Jay E. Sharping<sup>1</sup>, Mark A. Foster<sup>1</sup>, Alexander L. Gaeta<sup>1</sup>, Jacob Lasri<sup>2</sup>, Ove Lyngnes<sup>2</sup>, Kurt Vogel<sup>2</sup>; <sup>1</sup>Cornell Univ., USA, <sup>2</sup>Precision Photonics Corp., USA.

We demonstrate an optical parametric oscillator based on a short piece of microstructure fiber that generates sub-picosecond pulses with record average output power (50 mW) and >200 nm of wavelength tunability (yellow to near-IR).

#### LMF8 • 5:30 p.m.

# Improved Narrow Wavelength Band Blocking Filters

*Ronald R. Willey; Willey Optical, Consultants, USA.* A new design approach is described to achieve spectral blocking filters for narrow blocking bands of any spectral width or optical density. This approach can be useful for laser line blocking, night vision filters, etc.

#### LMF9 • 5:45 p.m.

# Enhanced Parametric Amplification in AlGaAs Microring Resonators

Zhenshan Yang<sup>1</sup>, Philip Chak<sup>1</sup>, Rajiv Iyer<sup>2</sup>, J. Stewart Aitchison<sup>2</sup>, John E. Sipe<sup>1</sup>; <sup>1</sup>Dept. of Physics, Univ. of Toronto, Canada, <sup>2</sup>Dept. of Electrical and Computer Engineering, Univ. of Toronto, Canada.

We show that parametric amplification can be greatly enhanced in microring resonator structures even in the presence of material and modal dispersion, without the need for artificially structuring the nonlinear properties of the waveguides.

#### LMF10 • 6:00 p.m.

#### Mode Selection in a Vertical-Cavity Surface-Emitting Laser Using Preferential Alignment of Optical Feedback

Hong Lin, Htay M. Hlaing; Bates College, USA.

Transverse modes are selected in a multi-transverse-mode vertical-cavity surface-emitting laser (VCSEL) by adjusting alignment of the feedback mirror. When the feedback is strong, single transverse mode is obtained in a wide current range.

# Agenda of Sessions — SUNDAY, OCTOBER 8, 2006

	Riverside Court and Galleria	Highland F	Highland G	Highland H	Hyatt Regency Ballroom
8:00 a.m2:00 p.m.	(	OSA Student Chapter Leadershi	p Meeting, <b>Douglass Room, C</b>	larion Rochester Hotel	
9:00 a.m.–12:30 p.m.					
12:30 p.m1:30 p.m.			Lunch Break (On Your Own)		
1:30 p.m5:00 p.m.	SC155: The Measurement of SC254: Optimal Marriage of SC274: Polarization Engineer	Wave and Ray Optics in Paraxi	ial Imaging System Analysis		
2:30 p.m5:30 p.m.					Hands-On Optics Training
4:00 p.m6:00 p.m.		Optics Overviews: What's Hot in Optics Today?			
6:00 p.m7:30 p.m.	Welcome Reception and Joint FiO/LS Poster Session I				
7:30 p.m8:30 p.m.		Optical Design and Instrumentation Division Meeting (ends at 9:30 p.m.)	Optics in Information Science Division Meeting	Quantum Electronics Division Meeting	

**KEY TO SHADING:** 

Frontiers in Optics

Laser Science

Joint FiO/LS

OF&T

OF

OPE

# Agenda of Sessions — MONDAY, OCTOBER 9, 2006

	Highland A	Highland B	Highland C	Highland D	Highland E
8:00 a.m10:00 a.m.	JN	<b>1A:</b> Joint FiO/LS Plenary Session	n and Awards Ceremony, Part I:	OSA/APS Awards, Lilac Ballro	oom
8:00 a.m.–9:45 a.m.					
9:50 a.m10:20 a.m.			offee Break, Lilac Ballroom Fo and Ballroom G (starts at 9:45	-	
10:20 a.m11:10 a.m.	JMB: Joint FiO/LS Plenar	y Session and Awards Ceremony	, Part II: The Energy Problem a	nd What We Can Do about It, S	Steven Chu, <b>Lilac Ballroom</b>
10:30 a.m12:15 p.m.					
11:10 a.m12:00 p.m.	JMC: Joint FiO/LS Plena	ary Session and Awards Ceremon	ny, Part III: Optics Meets Alzheir Lilac Ballroom	mer's Disease: Seeing the Way t	o a Cure, Lee E. Goldstein,
12:00 p.m1:30 p.m.			Lunch Break (On Your Own)		
12:00 p.m2:00 p.m.		LMA: Symposium o	n Undergraduate Research Poste	ers, Riverside Court	
12:30 p.m2:00 p.m.		OFMC: OF&T Main Poster Sess	sion (Including Postdeadline Paj	pers), Hyatt Grand Ballroom	G
1:30 p.m3:15 p.m.	<b>FMA:</b> Photonic Metamaterials I	LMB: Symposium on Undergraduate Research I (starts at 2:00 p.m., ends at 3:30 p.m.)	<b>FMB:</b> Computational Imaging I	<b>FMC:</b> Diffractive Micro- and Nanostructures for Sensing and Information Processing I	<b>FMD:</b> Advanced Transmission and Impairments
3:15 p.m3:45 p.m.			ffee Break, <b>Highland Room Fo</b> fee Break, <b>Hyatt Grand Ballroo</b>		·

Continued on Pages 52–53.

Highland F	Highland G	Highland H	Highland J	Highland K	Hyatt Grand Ballroom E/F	Hyatt Regency Ballroom A/B
	JMA: Joi	nt FiO/LS Plenary Session	and Awards Ceremony, Par	t I: OSA/APS Awards, Lilac	Ballroom	
					<b>OFMA:</b> Space Optics: Fabrication Solutions for an Extreme Environment	
			fee Break, Lilac Ballroom nd Ballroom G (starts at 9	<b>Foyer</b> 45 a.m., ends at 10:30 a.m.	)	
JMB:	: Joint FiO/LS Plenary Session	on and Awards Ceremony, I	Part II: The Energy Probler	n and What We Can Do ab	out It, Steven Chu, <b>Lilac Ba</b>	llroom
					<b>OFMB:</b> Advances in Optics Fabrication	
JM	C: Joint FiO/LS Plenary Ses	sion and Awards Ceremony	, Part III: Optics Meets Alz Lilac Ballroom	heimer's Disease: Seeing the	e Way to a Cure, Lee E. Gold	stein,
			Lunch Break (On Your Ow	m)		
		LMA: Symposium on	Undergraduate Research P	osters, Riverside Court		
	OFMO	C: OF&T Main Poster Sessio	on (Including Postdeadline	Papers), Hyatt Grand Bal	Iroom G	
<b>FME:</b> Coherent and Quantum Optics in Fibers I (ends at 3:00 p.m.)	FMF: Image-Based Wavefront Sensing I	FMG: Advances in Instrumentation for High-Resolution Retinal Imaging I (starts at 1:00 p.m., ends at 3:30 p.m.)	LMC: Quantum Degenerate Gases I (ends at 3:30 p.m.)	LMD: Optics in Soft Condensed Matter Physics I	<b>OFMD:</b> Micro-Optics and Integrated Optics	OPMA: Light Emission I
	1		ee Break, <b>Highland Room</b> Break, <b>Hyatt Grand Ball</b>			

Continued on Pages 52–53.

# Agenda of Sessions — MONDAY, OCTOBER 9, 2006, continued

	Highland A	Highland B	Highland C	Highland D	Highland E		
3:45 p.m.–5:30 p.m. 4:45 p.m.–6:30 p.m.	<b>FMH:</b> Metamaterials and Negative Refraction I	LME: Symposium on Undergraduate Research II (starts at 3:30 p.m., ends at 6:30 p.m.)	<b>LMF:</b> Lasers, Amplifiers and Waveguides (ends at 6:15 p.m.)	<b>FMI:</b> Computational Imaging II	<b>FMJ:</b> Advanced Transmission and Quantum Communications (ends at 5:15 p.m.)		
4.45 p.m0.30 p.m.							
5:30 p.m6:30 p.m.		OSA's	Annual Business Meeting, <b>High</b>	land E			
5:45 p.m6:00 p.m.		OFMF: OF&T Poster Session Wrap-up, Hyatt Grand Ballroom G					
6:00 p.m8:30 p.m.		OSA Student Member W	elcome Reception, Saddle Ridg	e Entertainment Resort			

Highland F	Highland G	Highland H	Highland J	Highland K	Hyatt Grand Ballroom E/F	Hyatt Regency Ballroom A/B
FMK: Ceramic Lasers I	<b>FML:</b> Image-Based Wavefront Sensing II (ends at 5:45 p.m.)	<b>FMM:</b> Advances in Instrumentation for High-Resolution Retinal Imaging II (ends at 4:30 p.m.)	LMG: Quantum Degenerate Gases II (ends at 5:45 p.m.)	<b>LMH:</b> Optics in Soft Condensed Matter Physics II	<b>OFME:</b> Advances in Surface Finishing (ends at 5:45 p.m.)	<b>OPMB:</b> Light Emission II (ends at 5:45 p.m.)
		<b>FMN:</b> Advances in Understanding Accommodation and Presbyopia Correction				
		OSA's Ar	nnual Business Meeting, <b>Hi</b>	ghland E		
		OFMF: OF&T Post	er Session Wrap-up, <b>Hyatt</b>	Grand Ballroom G		
	(	DSA Student Member Welco	ome Reception, Saddle Ri	dge Entertainment Reso	rt	

# Agenda of Sessions — TUESDAY, OCTOBER 10, 2006

	Highland A	Highland B	Highland C	Highland D	Highland E		
8:00 a.m.–9:45 a.m.	<b>FTuA:</b> A Half Century of Holography, Optical Signal Processing, Diffractive Optics and Art I: A Tribute to Emmett Leith	FTuB: Photonic Metamaterials II	<b>FTuC:</b> Metamaterials and Negative Refraction II	FTuD: Photofluidics I	<b>FTuE:</b> Scattering and Tissue Properties		
9:45 a.m.		Ribbo	n-Cutting to Open Exhibit, <b>Emp</b> Exhibit Open 9:45 a.m.–5:00 p.1				
9:45 a.m.–10:15 a.m.		Со	Coffee Break, Empire Hall ffee Break, Hyatt Grand Ballro	om G			
10:15 a.m.–12:15 p.m.	<b>FTuH:</b> A Half Century of Holography, Optical Signal Processing, Diffractive Optics and Art II: A Tribute to Emmett Leith	<b>JTuA:</b> Molecules and Clusters in Strong Fields (ends at 12:00 p.m.)	<b>FTuI:</b> Metamaterial Structures: Photonic Band Engineering I (ends at 12:00 p.m.)	<b>FTuJ:</b> Photofluidics II (ends at 12:00 p.m.)	FTuK: Leveraging Spectroscopic Signatures I		
12:15 p.m2:00 p.m.		Ex	hibit-Only Time/Lunch Refreshr	nents			
2:00 p.m3:45 p.m.	<b>FTuN:</b> A Half Century of Holography, Optical Signal Processing, Diffractive Optics and Art III: A Tribute to Emmett Leith	<b>JTuB:</b> XUV Sources and Science	<b>FTuO:</b> Metamaterial Structures: Photonic Band Engineering II	FTuP: All-Optical Networks and Systems	<b>FTuQ:</b> Leveraging Spectroscopic Signatures II		
2:30 p.m3:30 p.m.		Building Your Future in Optics, Douglass Room, Clarion Rochester Hotel					
3:45 p.m.–4:15 p.m. 4:15 p.m.–5:45 p.m.		Coffee Break, <b>Empire Hall</b> Coffee Break, <b>Hyatt Grand Ballroom G</b>					
		OPTuD: C	PE Poster Session, Hyatt Grand	Ballroom G			

Continued on Pages 56–57.

Highland F	Highland G	Highland H	Highland J	Highland K	Hyatt Grand Ballroom E/F	Hyatt Regency Ballroom A/B
FTuF: Ultrafast Control of Laser/Matter Interactions I	<b>FTuG:</b> High-Power Optics: State-of-the- Art I	<b>LTuA:</b> Cold Rydberg Gases (ends at 10:00 a.m.)	<b>LTuB:</b> Ultracold Molecules I: Magneto- Association via Feshbach Resonances (ends at 9:30 a.m.)	<b>LTuC:</b> Spintronix and Quantum Information I	<b>OFTuA:</b> Fabrication and Testing of Aspheres	<b>OPTuA:</b> Light Emission III (ends at 9:30 a.m.)
			Cutting to Open Exhibit, <b>E</b> hibit Open 9:45 a.m.–5:00			
			Coffee Break, Empire Hall Break, Hyatt Grand Ballr			
<b>FTuL:</b> Ultrafast Control of Laser/ Matter Interactions II (ends at 12:00 p.m.)	<b>FTuM:</b> Consumer Optics	<b>LTuD:</b> Quantum Optics I (ends at 12:00 p.m.)	<b>LTuE:</b> Ultracold Molecules II: Photoassociative Spectroscopy and Ultracold Molecule Formation	<b>LTuF:</b> Carbon Nanotube Spectroscopy I (ends at 12:30 p.m.)	<b>OFTuB:</b> Absolute Testing of Aspheres	<b>OPTuB:</b> Organic Lasers and Charge Injection
	<u>I</u>	Exhib	it-Only Time/Lunch Refre	shments	11	
<b>FTuR:</b> Coherent and Quantum Optics in Fibers II	<b>FTuS:</b> High-Power Optics: State-of-the- Art II	<b>LTuG:</b> Quantum Optics II	<b>LTuH:</b> Ultracold Molecules III: New Approaches to Cold Molecules (ends at 4:00 p.m.)	<b>LTuI:</b> Spintronix and Quantum Information II (ends at 4:00 p.m.)	<b>OFTuC:</b> Materials and Material Properties	<b>OPTuC:</b> OLED Circuits, Solar Cells and Organic Memory
	+	Building Your Future in (	Optics, Douglass Room,	Clarion Rochester Hotel	1	
		Coffee	Coffee Break, <b>Empire Ha</b> e Break, <b>Hyatt Grand Ball</b>			
		OPTuD: OPE	Poster Session, Hyatt Gra	nd Ballroom G		

Continued on Pages 56–57.

# Agenda of Sessions — TUESDAY, OCTOBER 10, 2006, continued

	Highland A	Highland B	Highland C	Highland D	Highland E
4:15 p.m6:00 p.m.	<b>FTuT:</b> Diffractive Micro- and Nanostructures for Sensing and Information Processing II	<b>JTuC:</b> Atoms and Molecules in Laser Fields	<b>FTuU:</b> Disordered Structures: Coherence, Localization and Lasing I	<b>FTuV:</b> All-Optical Signal Processing Techniques	<b>FTuW:</b> Microscopy and Optical Trapping
5:45 p.m6:30 p.m.		<b>OPTuE:</b> OPE Post	tdeadline Papers, Hyatt Reger	ncy Ballroom A/B	
6:00 p.m7:00 p.m.		Division of Lase	r Science Annual Business Mee	ting, Highland B	
7:00 p.m9:00 p.m.		LS	Banquet, Hyatt Grand Ballro	oom D	

Highland F	Highland G	Highland H	Highland J	Highland K	Hyatt Grand Ballroom E/F	Hyatt Regency Ballroom A/B
<b>FTuX:</b> Quantum Optics in Micro- and Nanostructures I	<b>FTuY:</b> General Optical Design and Instrumentation I	<b>LTuJ:</b> Light Propagation in Atomic Ensembles (ends at 6:15 p.m.)	<b>LTuK:</b> Novel Cooling and Trapping Techniques (ends at 6:15 p.m.)	<b>LTuL:</b> Carbon Nanotube Spectroscopy II (ends at 6:30 p.m.)	<b>OFTuD:</b> Grinding and Polishing	
		<b>OPTuE:</b> OPE Postde	adline Papers, <b>Hyatt Rege</b>	ncy Ballroom A/B		
		Division of Laser S	Science Annual Business M	eeting, Highland B		
		LS Ba	inquet, Hyatt Grand Ballr	bom D		

# Agenda of Sessions — WEDNESDAY, OCTOBER 11, 2006

	Highland A	Highland B	Highland C	Highland D	Highland E
8:00 a.m9:45 a.m.	<b>JWA:</b> Attosecond Laser Science I	<b>FWA:</b> High-Power and Fiber Amplifiers	FWB: Optical Computing (ends at 10:00 a.m.)	<b>FWC:</b> Diffractive Micro- and Nanostructures for Sensing and Information Processing III	<b>FWD:</b> Ultrafast Lasers in Medicine and Biology I
9:45 a.m.–4:00 p.m.		Exhibit	Open 9:45 a.m.–4:00 p.m., <b>Em</b>	pire Hall	ł
9:45 a.m.–10:15 a.m.		Coff	Coffee Break, Empire Hall fee Break, Hyatt Grand Ballroo	om G	
10:15 a.m12:00 p.m.	<b>JWB:</b> Attosecond Laser Science II	FWG: Semiconductor and Raman Amplifiers	<b>FWH:</b> Computational Imaging III	<b>FWI:</b> Diffractive Micro- and Nanostructures for Sensing and Information Processing IV	<b>FWJ:</b> Ultrafast Lasers in Medicine and Biology II
12:00 p.m 1:30 p.m.		JWD: Joi	nt FiO/LS Poster Session II, <b>En</b>	pire Hall	
12:00 p.m1:30 p.m.		WOSA	Luncheon, Hyatt Grand Ball	room C	
1:30 p.m3:15 p.m.	<b>JWE:</b> Atoms in Strong and Ultrastrong Fields I	<b>FWM:</b> Microstructures and Waveguides	<b>FWN:</b> Computational Imaging IV	<b>FWO:</b> Silicon and III-V Based Optoelectronics for Optical Interconnects I	<b>FWP:</b> Advances in Macroscopic Optical Imaging I
3:15 p.m3:45 p.m.		Coff	Coffee Break, Empire Hall fee Break, Hyatt Grand Ballroo	om G	
3:45 p.m.–5:30 p.m.	<b>JWG:</b> Atoms in Strong and Ultrastrong Fields II	FWS: Slow Light and Photonic Structures	<b>FWT:</b> Computational Imaging V (ends at 5:45 p.m.)	<b>FWU:</b> Silicon and III-V Based Optoelectronics for Optical Interconnects II	<b>FWV:</b> Advances in Macroscopic Optical Imaging II
5:30 p.m7:00 p.m.		OSA Me	mber Reception, Hyatt Grand	Ballroom	1
7:00 p.m.–8:30 p.m.		FiO P	ostdeadline Papers, <b>Highland I</b>	Rooms	

Highland F	Highland G	Highland H	Highland J	Highland K	Hyatt Grand Ballroom E/F	Hyatt Regency Ballroom A/B
FWE: Nano- and Micro-Enhancement of NLO Effects I	<b>FWF:</b> Laser Guide Star Technology for Adaptive Optics I	<b>LWA:</b> Quantum Information I	<b>LWB:</b> Nonlinear Optics of Micro- and Nanoparticles (ends at 10:00 a.m.)	<b>LWC:</b> Quantum Optics in Photonic Materials I (ends at 10:00 a.m.)	<b>OFWA:</b> Uncommon Ideas and Often Missed Details: In Memory of Frank Cooke (ends at 10:00 a.m.)	<b>OPWA:</b> White OLEDs (ends at 10:00 a.m.)
		Exhibit O	pen 9:45 a.m.–4:00 p.m., <b>Em</b>	pire Hall		
		Coffe	Coffee Break, Empire Hall ee Break, Hyatt Grand Ballr			
FWK: Nano- and Micro-Enhancement of NLO Effects II (ends at 12:30 p.m.)	FWL: Laser Guide Star Technology for Adaptive Optics II (ends at 11:30 a.m.)	<b>LWD:</b> Quantum Information II	JWC: Spectroscopic Imaging for Disease Diagnostics (ends at 12:15 p.m.)	<b>LWE:</b> Quantum Dots (ends at 12:30 p.m.)	<b>OFWB:</b> Optics for Telescopes (starts at 10:30 a.m.)	<b>OPWB:</b> Infrared OLEDs and Quantum Dots (starts at 10:30 a.m., ends at 12:15 p.m.)
		JWD: Joir	nt FiO/LS Poster Session II,	mpire Hall		
		WOSA	Luncheon, Hyatt Grand Ba	llroom C		
<b>FWQ:</b> Quantum Optics in Micro- and Nanostructures II	<b>FWR:</b> General Optical Design and Instrumentation II	<b>LWF:</b> Quantum Measurement and Control	<b>JWF:</b> Novel Microscopies for Medicine and Biology I (ends at 3:00 p.m.)	<b>LWG:</b> Quantum Optics in Photonic Materials II	OFWC: Testing I	<b>OPWC:</b> Current Injection and Organic Thin Film Transistors (starts at 2:00 p.m., ends at 3:45 p.m)
		Coffe	Coffee Break, Empire Hall ee Break, Hyatt Grand Ballr			
FWW: Ceramic Lasers II	<b>FWX:</b> General Optical Design and Instrumentation III (ends at 5:45 p.m.)	<b>LWH:</b> Quantum Imaging	<b>JWH:</b> Novel Microscopies for Medicine and Biology II	<b>FWY:</b> Photonic Metamaterials III	<b>OFWD:</b> Testing II (ends at 5:15 p.m.)	<b>OPWD:</b> Organic Thin Film Transistors (starts at 4:15 p.m., ends at 5:15 p.m.)
		OSA Men	ber Reception, Hyatt Gran	d Ballroom		
		FiO Po	stdeadline Papers, Highland	Rooms		

# Agenda of Sessions — THURSDAY, OCTOBER 12, 2006

	Highland A	Highland B	Highland C	Highland D	Highland E
8:00 a.m.–9:45 a.m.	Commercialization of University and Orphan Technologies	Best of Topicals	<b>FThA:</b> Photonic Crystals and Solitons	<b>FThB:</b> Disordered Structures: Coherence, Localization and Lasing II	FThC: Photonic Crystals
9:45 a.m.–10:15 a.m.		C	offee Break, Highland Rooms I	Foyer	
10:15 a.m12:00 p.m.	Commercialization of University and Orphan Technologies	Best of Topicals	<b>FThF:</b> Photonic Metamaterials IV	FThG: General Optics I (ends at 12:15 p.m.)	<b>FThH:</b> Nanostructured Materials and Devices
12:00 p.m1:30 p.m.			Lunch Break (On Your Own)	)	
1:30 p.m3:15 p.m.	20 Years of CPA (starts at 1:00 p.m.)	<b>FThK:</b> Microstructured Waveguides and Devices	<b>FThL:</b> Optical Chip and Nonlinear Metamaterials	<b>FThM:</b> Single Cycle Pulses and Pulse Measurement (ends at 3:00 p.m.)	FThN: Novel Fibers and Fiber Lasers
3:15 p.m5:00 p.m.	20 Years of CPA (ends at 7:00 p.m.)				

Highland F	Highland G	Highland H	Highland J	Highland K	Lilac Ballroom
<b>FThD:</b> Nonlinear Propagation Effects (ends at 9:30 a.m.)	<b>FThE:</b> Spatially Variant Polarization Fields, Polarized Speckle Patterns, Polarized Vortices and Polarization Aberrations I	<b>LThA:</b> Precision and Quantum Enabled Measurements (ends at 10:00 a.m.)	<b>JThA:</b> Optical Imaging of Response to Therapy I	<b>JThB:</b> Laser Plasmas and Filaments	
		Coffee Break, <b>High</b>	land Rooms Foyer		
<b>FThI:</b> Coherent and Quantum Optics in Fibers III	<b>FThJ:</b> Spatially Variant Polarization Fields, Polarized Speckle Patterns, Polarized Vortices and Polarization Aberrations II	<b>LThB:</b> Precision and Quantum Enabled Measurements II (ends at 12:15 p.m.)	JThC: Optical Imaging of Response to Therapy II	<b>JThD:</b> Attosecond and High Harmonic Generation (ends at 12:15 p.m.)	
		Lunch Break (	On Your Own)		
<b>FThO:</b> Nano- and Micro-Enhancement of NLO Effects III	<b>FThP:</b> Spatially Variant Polarization Fields, Polarized Speckle Patterns, Polarized Vortices and Polarization Aberrations III			FThQ: General Optics II	
		Quantum Optics and Quantum Information Teaching Experiments			Science Educators' Day (ends at 9:00 p.m.)

# SESSIONS, SYMPOSIA AND INVITED SPEAKERS BY TOPIC

#### **FRONTIERS IN OPTICS**

DIVISION 1—OPTICAL DESIGN AND INSTRUMENTATION

#### ► Theme 1:

#### Spatially Variant Polarization Fields, Polarized Speckle Patterns, Polarized Vortices and Polarization Aberrations

#### Technical Sessions

- FThE, Spatially Variant Polarization Fields, Polarized Speckle Patterns, Polarized Vortices and Polarization Aberrations I, 10/12/2006 8:00 a.m.–9:45 a.m.
- FThJ, Spatially Variant Polarization Fields, Polarized Speckle Patterns, Polarized Vortices and Polarization Aberrations II, 10/12/2006 10:15 a.m.–12:00 p.m.
- FThP, Spatially Variant Polarization Fields, Polarized Speckle Patterns, Polarized Vortices and Polarization Aberrations III, 10/12/2006 1:30 p.m.–3:15 p.m.

#### Invited Speakers

- FThE2, **The Role of Jones Matrices in Critical Dimension Computation for Immersion Lithography,** Ronald L. Gordon, James P. McGuire, Matthew P. Rimmer; Optical Res. Associates, USA. 10/12/2006 8:45 a.m.–9:15 a.m.
- FThJ1, **Classification of Depolarizing Mueller Matrices**, Russell Chipman; Univ. of Arizona, USA. 10/12/2006 10:15 a.m.–10:45 a.m.
- FThJ2, **Space-Variant Birefringent Components,** Scott McEldowney, Jerry Zeiba, Kim Tan, Paul McKenzie; JDSU, USA. 10/12/2006 10:45 a.m.– 11:15 a.m.
- FThP1, Nanometrology Using Spatially-Variant Optical Polarization, Qiwen Zhan; Univ. of Dayton, USA. 10/12/2006 1:30 p.m.–2:00 p.m.
- FThP2, Polarization Vortices and Partial Coherence, Thomas G. Brown; Inst. of Optics, Univ. of Rochester, USA. 10/12/2006 2:00 p.m.– 2:30 p.m.

#### Tutorial Speaker

FThE1, Polarization Ray Tracing of Wave Fields, *Miguel Alonso; Univ. of Rochester, USA.* 10/12/2006 8:00 a.m.–8:45 a.m.

#### Short Course

SC274, **Polarization Engineering**, Russell Chipman; Univ. of Arizona, USA. 10/8/2006 1:30 p.m.–5:00 p.m.

#### Theme 2: Consumer Optics

#### Technical Session

FTuM, Consumer Optics, 10/10/2006 10:15 a.m.-12:15 p.m.

#### Invited Speaker

# FTuM1, **Design of an Aspheric Refractive Tip for Wide-Angle Immersed Applications,** John Tamkin<sup>1</sup>, Amar Kendale<sup>2</sup>; <sup>1</sup>Optical Res. Associates, USA,

<sup>2</sup>Guidant Systems, USA. 10/10/2006 10:15 a.m.-10:45 a.m.

#### Theme 3:

#### Laser Guide Star Technology for Adaptive Optics

#### Technical Session

FWL, Laser Guide Star Technology for Adaptive Optics II, 10/11/2006 10:15 a.m.–11:30 a.m.

#### Invited Speakers

- FWF2, Single Frequency Sodium Guidestar Excitation at the Starfire Optical Range, Craig A. Denman, Paul D. Hillman, Gerald T. Moore, John M. Telle, Jack D. Drummond, Steven J. Novotny, Mark L. Eickhoff, Robert Q. Fugate; AFRL, USA. 10/11/2006 8:45 a.m.–9:15 a.m.
- FWL1, **The Challenge of Laser Guide Stars Technology for Astronomy,** Edward Kibblewhite; Univ. of Chicago, USA. 10/11/2006 10:15 a.m.–10:45 a.m.
- FWL2, Advanced Sodium Guide Star Technology Development, Deanna M. Pennington, Jay W. Dawson, Alex Drobshoff, Scott Mitchell, Aaron Brown; Lawrence Livermore Natl. Lab, USA. 10/11/2006 10:45 a.m.-11:15 a.m.

#### Tutorial Speaker

FWF1, A Quarter Century of Adaptive Optics at the Starfire Optical Range, Robert Q. Fugate; NM Inst. of Mining and Technology, USA. 10/11/2006 8:00 a.m.-8:45 a.m.

#### ► Theme 4: Image-Based Wavefront Sensing and Control

#### Technical Sessions

- FMF, Image-Based Wavefront Sensing I, 10/9/2006 1:30 p.m.–2:45 p.m.
- FML, Image-Based Wavefront Sensing II, 10/9/2006 3:45 p.m.–5:45 p.m.
- FTuY, General Optical Design and Instrumentation I, 10/10/2006 4:15 p.m.– 6:00 p.m.

#### Invited Speakers

- FMF1, **Robust Wavefront Sensing and Control for Space-Borne Imaging Interferometry and Coronagraphy,** Richard Lyon; NASA Goddart Space Flight Ctr., USA. 10/9/2006 1:30 p.m.–2:00 p.m.
- FML2, Wave Front Sensing by Nonlinear Optimization, James R. Fienup; Univ. of Rochester, USA. 10/9/2006 4:30 p.m.–5:00 p.m.
- FML3, **Phase-Diverse Wavefront Sensing**, Richard Paxman; General Dynamics, USA. 10/9/2006 5:00 p.m.–5:30 p.m.

#### Tutorial Speaker

FML1, **Introduction to Focus-Diverse Phase Retrieval**, *Bruce H. Dean; NASA*, *Goddard Space Flight Ctr.*, USA. 10/9/2006 3:45 p.m.–4:30 p.m.

#### ► Theme 5:

#### High-Power Optics: State-of-the-Art

#### Technical Sessions

FTuG, **High-Power Optics: State-of-the-Art I,** 10/10/2006 8:00 a.m.–9:45 a.m. FTuS, **High-Power Optics: State-of-the-Art II,** 10/10/2006 2:00 p.m.–3:45 p.m.

#### Invited Speakers

- FTuG1, **The National Ignition Facility: Overview and Optical Engineering Challenges, J.** Nan Wong; Lawrence Livermore Natl. Lab, USA. 10/10/2006 8:00 a.m.–8:30 a.m.
- FTuG2, **High Average Power Optical Systems for the Jefferson Lab FEL,** Michelle D. Shinn; Thomas Jefferson Natl. Accelerator Facility, USA. 10/10/2006 8:30 a.m.–9:00 a.m.
- FTuG3, **Optics for X-Ray FEL**, John Arthur; SLAC-LCLS, USA. 10/10/2006 9:00 a.m.–9:30 a.m.
- FTuS1, **Ion Beam Sputtered Optical Coating for High Fluence Applications**, Gary DeBell; MLD Technologies, LLC, USA. 10/10/2006 2:00 p.m.–2:30 p.m.

# FTuS2, New and Improved Technologies for the OMEGA EP High-Energy

Petawatt Laser, Jonathan Zuegel, V. Bagnoud, S. W. Bahk, I. A. Begishev, J. Bromage, J. Bunkenburg, S. Dalton, C. Dorrer, L. Folnsbee, M. J. Guardalben, P. A. Jaanimagi, R. Jungquist, T. J. Kessler, J. H. Kelly, B. E. Kruschwitz, S. J. Loucks, D. N. Maywar, D. D. Meyerhofer, S. F. B. Morse, J. B. Oliver, J. Qiao, J. Puth, A. L. Rigatti, A. W. Schmid, M. J. Shoup; Lab for Laser Energetics, Univ. of Rochester, USA. 10/10/2006 2:30 p.m.–3:00 p.m.

#### ► Theme 6:

#### **General Optical Design and Instrumentation**

#### Technical Sessions

- FWF, Laser Guide Star Technology for Adaptive Optics I, 10/11/2006 8:00 a.m.– 9:45 a.m.
- FWR, General Optical Design and Instrumentation II, 10/11/2006 1:30 p.m.– 3:15 p.m.
- FWX, **General Optical Design and Instrumentation III**, 10/11/2006 3:45 p.m.– 5:45 p.m.

#### Invited Speakers

- FWF3, **The ESO Program and Activities on Laser Guide Stars for Adaptive Optics,** Domenico Bonaccini; ESO, Germany. 10/11/2006 9:15 a.m.– 9:45 a.m.
- FWR1, High Luminance Optical Film with Improved Cosmetic Appearance, Junwon Lee, Stephen Meissner, Ronald Sudol; Eastman Kodak Co., USA. 10/11/2006 1:30 p.m.–2:00 p.m.

#### Short Course

SC254, **Optimal Marriage of Wave and Ray Optics in Paraxial Imaging System Analysis,** William T. Rhodes; Georgia Tech, USA. 10/8/2006 1:30 p.m.– 5:00 p.m.

#### DIVISION 2-OPTICAL SCIENCES

#### ► Theme 1: Metamaterials and Negative Refraction

#### Technical Sessions

- FMA, Photonic Metamaterials I, 10/9/2006 1:30 p.m.-3:15 p.m.
- FMH, Metamaterials and Negative Refraction I, 10/9/2006 3:45 p.m.–5:30 p.m.
- FTuB, Photonic Metamaterials II, 10/10/2006 8:00 a.m.-9:45 a.m.
- FTuC, Metamaterials and Negative Refraction II, 10/10/2006 8:00 a.m.– 9:45 a.m.

Invited Speakers

- FMH1, Negative Refraction in Si-Based 2-D Photonic Crystal Structures, Won Park<sup>1</sup>, E. Schonbrun<sup>1</sup>, Q. Wu<sup>1</sup>, Y. Yamashita<sup>2</sup>, C. J. Summers<sup>2</sup>, M. Tinker<sup>3</sup>, Y. Cui<sup>3</sup>, J. B. Lee<sup>3</sup>; <sup>1</sup>Colorado Univ., USA, <sup>2</sup>Georgia Tech, USA, <sup>3</sup>Univ. of Texas at Dallas, USA. 10/9/2006 3:45 p.m.-4:15 p.m.
- FTuB1, **Multi-Wave Interaction in Nanostructured Materials**, Ildar R. Gabitov; Univ. of Arizona, USA. 10/10/2006 8:00 a.m.–8:30 a.m.

#### Tutorial Speaker

FMA1, Photonic Metamaterials: Optics Starts Walking on Two Feet, Martin Wegener; DFG-Ctr. for Functional Nanostructures, Univ. Karlsruhe (TH), Germany. 10/9/2006 1:30 p.m.–2:15 p.m.

#### ► Theme 2:

# Periodic Structures: Photonic Band Engineering, Nonlinearity and QED Effects

Technical Sessions

- FTuI, Metamaterial Structures: Photonic Band Engineering I, 10/10/2006 10:15 a.m.–12:00 p.m.
- FTuO, **Metamaterial Structures: Photonic Band Engineering II**, 10/10/2006 2:00 p.m.–3:45 p.m.
- FThA, Photonic Crystals and Solitons, 10/12/2006 8:00 a.m.–9:45 a.m.
- FThL, **Optical Chip and Nonlinear Metamaterials**, 10/12/2006 1:30 p.m.– 3:15 p.m.

#### Invited Speakers

- FTuI1, **Slow Light Engineering in Photonic Crystals,** Toshihiko Baba, D. Mori, S. Kubo, T. Kawasaki; Yokohama Nation. Univ., Japan. 10/10/2006 10:15 a.m.– 10:45 a.m.
- FTuI2, **Photonic Bands, Non-Reciprocity and Plasmons,** Shanhui Fan; Stanford Univ., USA. 10/10/2006 10:45 a.m.–11:15 a.m.
- FTuO1, **Manipulation of Photons by Photonic Crystals**, Susumu Noda; Kyoto Univ., Japan. 10/10/2006 2:00 p.m.–2:30 p.m.
- FThL1, Chip-Scale All-Optical Group Delay, Yurii Vlasov, Fengnian Xia, Lidija Sekaric, Erik Dulkeith, Solomon Assefa, William Green, Martin O'Boyle, Hendrik Hamann, Sharee McNab; IBM Thomas J. Watson Res. Ctr., USA. 10/12/2006 1:30 p.m.–2:00 p.m.

#### Short Course

SC235, Nanophotonics: Design, Fabrication and Characterization, Joseph W. Haus, Andrew Sarangan, Qiwen Zhan; Univ. of Dayton, USA. 10/8/2006 9:00 a.m.–12:30 p.m.

### ► Theme 3:

# Disordered Structures: Coherence, Localization, Lasing and Optical Chaos

#### Technical Sessions

- FTuU, **Disordered Structures: Coherence, Localization and Lasing I,** 10/10/2006 4:15 p.m.–6:00 p.m.
- FWY, Photonic Metamaterials III, 10/11/2006 3:45 p.m.–5:30 p.m.
- FThB, **Disordered Structures: Coherence, Localization and Lasing II,** 10/12/2006 8:00 a.m.–9:45 a.m.

#### Invited Speakers

- FTuU1, **Random Lasing**, Gregor Hackenbroich<sup>1</sup>, Carlos Viviescas<sup>2</sup>, Fritz Haake<sup>3</sup>; <sup>1</sup>SAP Res., SAP AG, Germany, <sup>2</sup>MPIPKS, Germany, <sup>3</sup>Univ. of Duisburg-Essen, Germany. 10/10/2006 4:15 p.m.–4:45 p.m.
- FWY1, Statistics of Resonances and Delay Times in High Dimensional Random Media, Tsampikos Kottos; Wesleyan Univ., USA. 10/11/2006 3:45 p.m.– 4:15 p.m.
- FThB1, **Dynamic Link between Mesoscopic Fluctuations and Photon Localization**, Azriel Genack<sup>1</sup>, Andrey A. Chabanov<sup>2</sup>, Bing Hu<sup>1</sup>, Sheng Zhang<sup>1</sup>; <sup>1</sup>Queens College of CUNY, USA, <sup>2</sup>Univ. of Texas at San Antonio, USA. 10/12/2006 8:00 a.m.–8:30 a.m.

#### FThB3, **Conquering Surface Plasmon Resonance Loss in Metallic Nanoparticles,** Mikhail A. Noginov; Norfolk State Univ., USA. 10/12/2006 8:45 a.m.–9:15 a.m.

# ► Theme 4:

#### 

#### Technical Sessions

- JTuB, XUV Sources and Science, 10/10/2006 2:00 p.m.–3:45 p.m.
- JWG, Atoms in Strong and Ultrastrong Fields II, 10/11/2006 3:45 p.m.– 5:30 p.m.

### Invited Speakers

- JWG1, **Relativistic Optics: A New Approach to Attosecond Physics**, Gerard Mourou; Univ. of Michigan, USA. 10/11/2006 3:45 p.m.–4:15 p.m.
- JThB1, GeV Laser-Plasma Electron Acceleration in a cm-Scale Capillary Waveguide, Kei Nakamura<sup>1</sup>, Csaba Toth<sup>1</sup>, Bob Nagler<sup>1</sup>, Cameron G. R. Geddes<sup>1</sup>, Carl B. Schroeder<sup>1</sup>, Eric H. Esarey<sup>1</sup>, Wim P. Leemans<sup>1</sup>, Anthony J. Gonsalves<sup>2</sup>, Simon M. Hooker<sup>2</sup>; <sup>1</sup>Lawrence Berkeley Natl. Lab, USA, <sup>2</sup>Univ. of Oxford, UK. 10/12/2006 8:00 a.m.–8:30 a.m.

10/11/2006 9:15 a.m.-9:45 a.m.

### JWE, Atoms in Strong and Ultrastrong Fields I, 10/11/2006 1:30 p.m.-3:15 p.m. Invited Speakers

► Theme 5:

Technical Sessions

12:00 p.m.

9:00 a.m.-9:30 a.m.

JTuC1, Observation of Intra-Molecular Vibrational Dynamics Using High-Harmonic Generation as a Probe, Margaret Murnane, Henry C. Kapteyn, Nicholas L. Wagner, Andrea Wuest, Ivan P. Christov; Univ. of Colorado at Boulder, USA. 10/10/2006 4:15 p.m.-4:45 p.m.

JThB4, High Repetition Rate Soft X-Ray Lasers: A Doorway to Coherent Soft X-

at Fort Collins, USA, <sup>2</sup>Univ. of California at Davis, USA. 10/12/2006

JTuA, Molecules and Clusters in Strong Fields, 10/10/2006 10:15 a.m.-

Atoms, Molecules and Dynamics in Strong Fields

**Ray Science on a Tabletop,** Jorge Rocca<sup>1</sup>, Yong Wang<sup>1</sup>, Miguel Larotonda<sup>1</sup>, Bradley Luther<sup>1</sup>, David Alessi<sup>1</sup>, Mark Berrill<sup>1</sup>, Scott Heinbuch<sup>1</sup>, Mario C.

Marconi<sup>1</sup>, Vyacheslav Shlyaptsev<sup>2</sup>, Carmen S. Menoni<sup>1</sup>; <sup>1</sup>Colorado State Univ.

- JWE1, Strong-Field In-Plane Triple Ionization: Model Atom Time-Dependence, Joseph Eberly, Phay J. Ho; Univ. of Rochester, USA. 10/11/2006 1:30 p.m.-2:00 p.m.
- JWE3, Correlated Electron Dynamics in Intense Fields, Zengxiu Zhao, Thomas Brabec; Univ. of Ottawa, Canada. 10/11/2006 2:30 p.m.-3:00 p.m.
- JTuA3, Spinning Tops in External Fields: Nonadiabatic Alignment in Complex Systems, Sesha Ramakrishna, Edward Hamilton, Adam Pelzer, Tamar Seideman; Northwestern Univ., USA. 10/10/2006 11:00 a.m.-11:30 a.m.

#### ► Theme 6: Attosecond Sciences and Coherent Control

#### Technical Sessions

JWA, Attosecond Laser Science I, 10/11/2006 8:00 a.m.-9:45 a.m.

JWB, Attosecond Laser Science II, 10/11/2006 10:15 a.m.-12:00 p.m.

#### Invited Speakers

JWA4, Attosecond Pulses for Probing the Time-Resolved Two-Electron Dynamics in Helium Atoms, Chii Dong Lin<sup>1</sup>, Toru Morishita<sup>2</sup>, Shin

Watanabe<sup>2</sup>; <sup>1</sup>Kansas State Univ., USA, <sup>2</sup>Univ. of Electrocommications, Japan.

- JWB2, Ultrafast Science with Attosecond Optical Pulses, Markus Drescher; Univ. Hamburg, Inst. für Experimentalphysik, Germany. 10/11/2006 10:45 a.m.-11:15 a.m.
- JWB4, Monitoring Electron Motion in Molecules on "Attosecond" Time Scales, Andre Bandrauk, Stefan Chelkowski, Gennady Yudin; Univ. de Sherbrooke, Canada. 10/11/2006 11:30 a.m.-12:00 p.m.

#### Tutorial Speaker

JWA1, The Physics of Attosecond Pulses: Generation, Characterization and Attosecond Science, Lou DiMauro; Ohio State Univ., USA. 10/11/2006 8:00 a.m.-8:45 a.m.

### ► Theme 7: **Ultrafast Laser Science**

## Technical Sessions

JTuC, Atoms and Molecules in Laser Fields, 10/10/2006 4:15 p.m.-6:00 p.m.

FThM, Single Cycle Pulses and Pulse Measurement, 10/12/2006 1:30 p.m.-3:00 p.m.

JThB, Laser Plasmas and Filaments, 10/12/2006 8:00 a.m.-9:45 a.m.

JThD, Attosecond and High Harmonic Generation, 10/12/2006 10:15 a.m.-12:15 p.m.

#### Invited Speaker

JTuC2, New Applications of Intense Femtosecond Laser Filamentation: Efficient Generation of Tunable Few Cycle Pulses and Remote Sensing of Chem-Bio Agents, See Leang Chin<sup>1</sup>, Francis Théberge<sup>1</sup>, Huailiang Xu<sup>1</sup>, Qi Luo<sup>1</sup>, Weiwei Liu<sup>1</sup>, S. Abbas Hosseini<sup>1</sup>, Mehdi Sharifi<sup>1</sup>, Jean-François Daigle<sup>1</sup>, Neset Akozbek<sup>2</sup>, Andreas Becker<sup>3</sup>, Gilles Roy<sup>4</sup>, Pierre Mathieu<sup>4</sup>; <sup>1</sup>Univ. Laval, Canada, <sup>2</sup>Time Domain Corp, USA, <sup>3</sup>Max Planck Inst. for the Physics of Complex Systems, Germany, <sup>4</sup>Defence Res. and Development Canada-Valcartier, Canada. 10/10/2006 4:45 p.m.-5:15 p.m.

### Short Course

#### SC155, The Measurement of Ultrashort Laser Pulses, Rick Trebino; Georgia Tech, USA. 10/8/2006 1:30 p.m.-5:00 p.m.

#### ► Theme 8: General Optical Sciences

#### Technical Sessions

FThF, **Photonic Metamaterials IV**, 10/12/2006 10:15 a.m.–12:00 p.m.

FThG, General Optics I, 10/12/2006 10:15 a.m.–12:15 p.m.

FThQ, General Optics II, 10/12/2006 1:30 p.m.–3:15 p.m.

#### Invited Speaker

FMA3, **Advanced Optical Negative Index Materials**, Richard Osgood, Nicolae Panoiu, Rohit Chatterjee, Kai Liu, Chee-Wei Wong; Columbia Univ., USA. 10/9/2006 2:30 p.m.–3:00 p.m.

DIVISION 3—OPTICS IN BIOLOGY AND MEDICINE

#### ► Theme 1: Ultrafast Lasers in Medicine and Biology

#### Technical Sessions

- FWD, **Ultrafast Lasers in Medicine and Biology I,** 10/11/2006 8:00 a.m.– 9:45 a.m.
- FWJ, Ultrafast Lasers in Medicine and Biology II, 10/11/2006 10:15 a.m.– 12:00 p.m.

#### Invited Speakers

- FWD2, **Cells, Tissues and CARS,** Vishnu V. Krishnamachari<sup>1</sup>, Esben R. Andresen<sup>2</sup>, Eric Olaf Potma<sup>1</sup>; <sup>1</sup>Univ. of California at Irvine, USA, <sup>2</sup>Univ. of Aarhus, Denmark. 10/11/2006 8:45 a.m.–9:15 a.m.
- FWJ4, Stroking the Synapse: Insight into Ischemic Damage and Recovery from in vivo 2-Photon Imaging of Individual Synapses, Timothy H. Murphy; Univ. of British Columbia, Canada. 10/11/2006 11:15 a.m.–11:45 a.m.

#### Tutorial Speaker

FWD1, **On the Versatility of Nonlinear Microscopy,** *Warren Zipfel; Cornell Univ., USA.* 10/11/2006 8:00 a.m.–8:45 a.m.

#### ► Theme 2: Advances in Macroscopic Optical Imaging

#### Technical Sessions

- FWP, Advances in Macroscopic Optical Imaging I, 10/11/2006 1:30 p.m.– 3:00 p.m.
- FWV, Advances in Macroscopic Optical Imaging II, 10/11/2006 3:45 p.m.– 5:30 p.m.

#### Invited Speakers

- FWP2, Diffuse Optical Imaging in Scattering Media with Highly Contrasted Absorption Coefficients: Application to Small Animal Imaging, Philippe Rizo<sup>1</sup>, Jean-Marc Dinten<sup>1</sup>, Philippe Peltié<sup>1</sup>, Jean-Luc Coll<sup>2</sup>, Anabela Da Silva<sup>1</sup>, Lionel Hervé<sup>1</sup>, Jerome Boutet<sup>1</sup>, Michel Berger<sup>1</sup>, Anne Koenig<sup>1</sup>, Véronique Josserand<sup>3</sup>; <sup>1</sup>CEA-DRT-Léti, France, <sup>2</sup>Inserm U578, France, <sup>3</sup>ANIMAGE, France. 10/11/2006 1:45 p.m.–2:15 p.m.
- FWP4, *In vivo* Applications of Diffuse Optical Imaging and Spectroscopy, Sergio Fantini<sup>1</sup>, Angelo Sassaroli<sup>1</sup>, Yunjie Tong<sup>1</sup>, Ning Liu<sup>1</sup>, Debbie Chen<sup>1</sup>, Yang Yu<sup>1</sup>, Jeffrey M. Martin<sup>1</sup>, Peter R. Bergethon<sup>2</sup>, Perry F. Renshaw<sup>3</sup>, Blaise deB. Frederick<sup>3</sup>, <sup>1</sup>Tufts Univ., USA, <sup>2</sup>Boston Univ. School of Medicine, USA, <sup>3</sup>McLean Hospital, USA. 10/11/2006 2:30 p.m.–3:00 p.m.
- FWV1, The Inverse Source Problem of the Equation of Radiative Transfer in Fluorescence and Bioluminescence Tomography, Alexander Klose; Columbia Univ., USA. 10/11/2006 3:45 p.m.–4:15 p.m.
- FWV2, **Optical Tomography with Large Data Sets**, John C. Schotland; Univ. of Pennsylvania, USA. 10/11/2006 4:15 p.m.–4:45 p.m.

#### Theme 3: Leveraging Spectroscopic Biosignatures

#### Technical Sessions

FTuK, Leveraging Spectroscopic Signatures I, 10/10/2006 10:15 a.m.–12:15 p.m. FTuQ, Leveraging Spectroscopic Signatures II, 10/10/2006 2:00 p.m.–3:45 p.m.

#### Invited Speakers

FTuK2, **Interpreting Light Scattering from Cells Subjected to Oxidative Stress**, Jeremy D. Wilson, Thomas H. Foster; Univ. of Rochester, USA. 10/10/2006 10:30 a.m.–11:00 a.m.

# FTuK4, **New Twists and Turns for Confocal Raman Microscopy,** Andrew J. Berger, Zachary J. Smith; Univ. of Rochester, USA. 10/10/2006 11:15 a.m.– 11:45 a.m.

- FTuQ2, **Single Cell Partial Wave Spectroscopy: Understanding Alterations of Intracellular Nanoarchitecture in Cancer,** Vadim Backman, Yang Liu, Prabhakar Pradhan, Young Kim, Xu Li, Allen Taflove, Hemant Roy, Randall Brand; Northwestern Univ., USA. 10/10/2006 2:15 p.m.–2:45 p.m.
- FTuQ3, **Cost Effective Evaluation of Cervical Cancer Using Reflectance and Fluorescence Spectroscopy**, Shabbir Bambot, Mark L. Faupel, David Mongin, Brenda Schultz, Roger Milliken, Rick Fowler; Guided Therapeutics Inc., USA. 10/10/2006 2:45 p.m.–3:15 p.m.

#### ► Theme 4: General Optics in Biology and Medicine

#### Technical Sessions

- FTuE, Scattering and Tissue Properties, 10/10/2006 8:00 a.m.–9:45 a.m.
- FTuW, Microscopy and Optical Trapping, 10/10/2006 4:15 p.m.–6:00 p.m.
- JWC, **Spectroscopic Imaging for Disease Diagnostics**, 10/11/2006 10:15 a.m.– 12:15 p.m.
- JWF, Novel Microscopies for Medicine and Biology I, 10/11/2006 1:30 p.m.– 3:00 p.m.
- JWH, Novel Microscopies for Medicine and Biology II, 10/11/2006 3:45 p.m.– 5:30 p.m.
- JThA, **Optical Imaging of Response to Therapy I,** 10/12/2006 8:00 a.m.– 9:45 a.m.
- JThC, **Optical Imaging of Response to Therapy II**, 10/12/2006 10:15 a.m.– 12:00 p.m.

#### Invited Speaker

FWJ1, Dissecting Tumor and Vascular Biology Using Multi-Photon Laser Scanning Microscopy, Dai Fukumura; Massachusetts General Hospital, USA. 10/11/2006 10:15 a.m.–10:45 a.m.

#### Short Course

SC253, **Medical Imaging and Beyond,** Arthur Gmitro; Univ. of Arizona, USA. 10/8/2006 9:00 a.m.–12:30 p.m.

#### DIVISION 4-OPTICS IN INFORMATION SCIENCE

#### ► Theme 1:

# A Half Century of Holography, Optical Signal Processing, Diffractive Optics and Art: A Tribute to Emmett Leith

#### Technical Sessions

- FTuA, A Half Century of Holography, Optical Signal Processing, Diffractive Optics and Art I: A Tribute to Emmett Leith, 10/10/2006 8:00 a.m.– 9:45 a.m.
- FTuH, A Half Century of Holography, Optical Signal Processing, Diffractive Optics and Art II: A Tribute to Emmett Leith, 10/10/2006 10:15 a.m.– 12:15 p.m.
- FTuN, A Half Century of Holography, Optical Signal Processing, Diffractive Optics and Art III: A Tribute to Emmett Leith, 10/10/2006 2:00 p.m.– 3:45 p.m.

#### Invited Speakers

- FTuA1, **Emmett Leith and the Solidification of a Communications Viewpoint in Optics,** Joseph W. Goodman; Stanford Univ., USA. 10/10/2006 8:00 a.m.– 8:30 a.m.
- FTuA2, **Emmett's Question,** Adolf Lohmann; Univ. Erlangen-Nuremberg, Germany. 10/10/2006 8:30 a.m.–9:00 a.m.
- FTuA3, **Profiting from Leith's Inventions,** Ken Haines; Consultant, USA. 10/10/2006 9:00 a.m.–9:30 a.m.
- FTuH1, **A History of the Optics Group at the Univ. of Michigan's Willow Run** Lab, Kim A. Winick; EECS Dept., Univ. of Michigan, USA. 10/10/2006 10:15 a.m.–10:45 a.m.
- FTuH2, **A Brief History of Holographic Interferometry,** Karl A. Stetson; HoloMetrology, LLC, USA. 10/10/2006 10:45 a.m.–11:15 a.m.
- FTuH3, **Planar Holographic Elements for Compact Displays**, A. A. Friesem; Weizmann Inst. of Science, Israel. 10/10/2006 11:15 a.m.–11:45 a.m.
- FTuN1, Diffractive Optics Meets Electro-Optics: A Review of Holography's Impact on Electro-Optic Devices, James R. Leger; Univ. of Minnesota, USA. 10/10/2006 2:00 p.m.–2:30 p.m.
- FTuN2, **Holography and Education**, Tung Jeong; Integraf LLC, USA. 10/10/2006 2:30 p.m.–3:00 p.m.

#### ► Theme 2:

# Diffractive Micro- and Nanostructures for Sensing and Information Processing

#### Technical Sessions

- FMC, Diffractive Micro- and Nanostructures for Sensing and Information Processing I, 10/9/2006 1:30 p.m.–3:15 p.m.
- FTuT, Diffractive Micro- and Nanostructures for Sensing and Information Processing II, 10/10/2006 4:15 p.m.–6:00 p.m.
- FWC, Diffractive Micro- and Nanostructures for Sensing and Information Processing III, 10/11/2006 8:00 a.m.–9:45 a.m.
- FWI, Diffractive Micro- and Nanostructures for Sensing and Information Processing IV, 10/11/2006 10:15 a.m.–12:00 p.m.

#### Invited Speakers

- FMC1, **Modulated Optical Crystals as Computer**-Generated Volume Holograms, Rafael Piestun; Univ. of Colorado at Boulder, USA. 10/9/2006 1:30 p.m.–2:00 p.m.
- FTuT1, **From Diffractive Optics to Nano-Optics**, Hans Peter Herzig, Iwan Marki, Toralf Scharf; Univ. Neuchatel, Switzerland. 10/10/2006 4:15 p.m.–4:45 p.m.
- FWC1, Fourier Modal Method for the Analysis of Optical Nano-Devices, Philippe Lalanne, Jean-Paul Hugonin; IOTA, France. 10/11/2006 8:00 a.m.– 8:30 a.m.
- FWI1, Subwavelength Optics: From Expanding Scalar Optics Limits to On-Chip Integration, Uriel Levy, Maxim Abashin, Kazuhiro Ikeda, Hyo-Chang Kim, Chia-Ho Tsai, Yeshaiahu Fainman; Univ. of California at San Diego, USA. 10/11/2006 10:15 a.m.–10:45 a.m.

#### Theme 3: Computational Imaging

#### Technical Sessions

- FMB, Computational Imaging I, 10/9/2006 1:30 p.m.–3:15 p.m.
- FMI, Computational Imaging II, 10/9/2006 3:45 p.m.–5:30 p.m.
- FWH, Computational Imaging III, 10/11/2006 10:15 a.m.-12:00 p.m.
- FWN, Computational Imaging IV, 10/11/2006 1:30 p.m.-3:15 p.m.
- FWT, Computational Imaging V, 10/11/2006 3:45 p.m.–5:45 p.m.

### Invited Speakers

FMB1, **Compressive Sampling in Spectral Imaging Systems**, David Brady; Duke Univ., USA. 10/9/2006 1:30 p.m.–2:00 p.m.

- FMI1, 3-D Information Retrieval Aided by Diffraction, Rafael Piestun, Adam Greengard; Univ. of Colorado at Boulder, USA. 10/9/2006 3:45 p.m.– 4:15 p.m.
- FWH1, **Integration of Sensing and Processing in Computational Imaging**, Dennis Healy; Univ. of Maryland, USA. 10/11/2006 10:15 a.m.–10:45 a.m.
- FWH2, **Computation Imaging: Old Wine in New Bottles?**, Ravindra Anant Athale<sup>1</sup>, Joseph N. Mait<sup>2</sup>, Gary W. Euliss<sup>1</sup>; <sup>1</sup>MITRE Corp., USA, <sup>2</sup>US ARLs, USA. 10/11/2006 10:45 a.m.–11:15 a.m.
- FWN1, **Recent Results of Integrated Sensing and Processing Using a Programmable Imaging Sensor,** Abhijit Mahalanobis, Robert Muise; Lockheed-Martin, USA. 10/11/2006 1:30 p.m.–2:00 p.m.
- FWT1, **3-D Nanophotonics for Computational Imaging,** George Barbastathis; MIT, USA. 10/11/2006 3:45 p.m.–4:15 p.m.
- FWT2, **Improved Performance in Miniature Cameras through Wavefront CodingTM,** Chris Linnen, Ed Dowski; CDM Optics Inc., USA. 10/11/2006 4:15 p.m.–4:45 p.m.

#### Short Course

SC273, **Superresolution Theory and Applications,** Charles L. Matson; AFRL, USA. 10/8/2006 9:00 a.m.–12:30 p.m.

#### ► Theme 4:

#### Silicon and III-V Based Optoelectronics for Optical Interconnects: Challenges and Solutions

#### Technical Sessions

- FWO, Silicon and III-V Based Optoelectronics for Optical Interconnects I, 10/11/2006 1:30 p.m.–3:15 p.m.
- FWU, Silicon and III-V Based Optoelectronics for Optical Interconnects II, 10/11/2006 3:45 p.m.–5:30 p.m.

#### Invited Speakers

- FWO1, Photonics in Computing: Interconnects and Beyond, Sadik Esener, Pengyue Wen; Univ. of California at San Diego, USA. 10/11/2006 1:30 p.m.– 2:00 p.m.
- FWO4, **CMOS Photonics™ Technology: Enabling Optical Interconnect,** Cary Gunn; Luxtera, USA. 10/11/2006 2:30 p.m.−3:00 p.m.
- FWU1, Silicon Microphotonics: Technology Elements and the Roadmap to Implementation, Lionel Kimerling; MIT, USA. 10/11/2006 3:45 p.m.– 4:15 p.m.

#### ► Theme 5:

#### **Optics for Multimedia and Immersive Environments**

#### Invited Speaker

FWB5, **To Be Announced**, Mohan Trivedi; Univ. of California at San Diego, USA. 10/11/2006 9:30 a.m.–10:00 a.m.

#### Theme 6: Optical Computing

#### Technical Session

FWB, Optical Computing, 10/11/2006 8:00 a.m.-10:00 a.m.

#### Invited Speakers

#### FWB3, Programmable Photonic Integrated Circuitry for Optical Signal

**Processing,** Duncan MacFarlane<sup>1</sup>, Jiang Tong<sup>1</sup>, L. Roberts Hunt<sup>1</sup>, Issa Panahi<sup>1</sup>, Kent Wade<sup>1</sup>, Manasi Peshave<sup>1</sup>, Gary A. Evans<sup>2</sup>, Marc P. Christensen<sup>2</sup>; <sup>1</sup>Univ. of Texas at Dallas, USA, <sup>2</sup>Southern Methodist Univ., USA. 10/11/2006 8:30 a.m.–9:00 a.m.

FWB4, Nonlinear Optics for Solving Problems in Fluid Dynamics, Demetri Psaltis; Caltech, USA. 10/11/2006 9:00 a.m.–9:30 a.m.

#### ► Theme 7:

#### **General Optics in Information Science**

#### Short Course

# SC252, Phase-Space Representations in Optics: Fundamentals and

**Applications,** Markus Testorf<sup>1</sup>, Jorge Ojeda-Castañeda<sup>2</sup>; <sup>1</sup>Dartmouth College, USA, <sup>2</sup>Univ. de las Americas, Mexico. 10/8/2006 9:00 a.m.–12:30 p.m.

**DIVISION 5—PHOTONICS** 

# ► Theme 1:

#### **Advanced Optical Amplifiers**

#### Technical Sessions

FWA, High-Power and Fiber Amplifiers, 10/11/2006 8:00 a.m.–9:45 a.m.

FWG, Semiconductor and Raman Amplifiers, 10/11/2006 10:15 a.m.–12:00 p.m.

#### Invited Speakers

FWA5, **Overcoming Nonlinearities in High-Power Fiber Amplifiers and Lasers,** Almantas Galvanauskas; Univ. of Michigan, USA. 10/11/2006 9:00 a.m.– 9:30 a.m. FWG4, Challenges of Raman Amplification, Yoshihiro Emori<sup>1</sup>, Shu Namiki<sup>2</sup>; <sup>1</sup>Furukawa Electric Co., Ltd., Japan, <sup>2</sup>Natl. Inst. of Advanced Industrial Science and Technology, Japan. 10/11/2006 11:15 a.m.–11:45 a.m.

### ► Theme 2: Novel Photonic Structures

Technical Sessions

- FWS, Slow Light and Photonic Structures, 10/11/2006 3:45 p.m.-5:30 p.m.
- FThC, Photonic Crystals, 10/12/2006 8:00 a.m.-9:45 a.m.
- FThH, Nanostructured Materials and Devices, 10/12/2006 10:15 a.m.– 12:00 p.m.
- FThK, Microstructured Waveguides and Devices, 10/12/2006 1:30 p.m.– 3:15 p.m.

#### Invited Speakers

- FWS3, Wide Band Slow Light Systems Based on Nonlinear Fibers, Gadi Eisenstein, Evgeny Shumakher, David Dahan, Amnon Willinger, Roy Blit, Nadav Orbach, Amir Nevet; Technion, Israel. 10/11/2006 4:15 p.m.-4:45 p.m.
- FThC3, Modified Spontaneous Emission and Disorder-Induced Optical Scattering in Photonic Crystal Slabs, Stephen Hughes; Queen's Univ., Canada. 10/12/2006 8:30 a.m.–9:00 a.m.
- FThH3, **Modeling and Optimization of Mode-Locked Vertical-External-Cavity Surface-Emitting Diode Lasers,** Josep Mulet, Salvador Balle; Univ. de Illes Balears, Spain. 10/12/2006 11:15 a.m.–11:45 a.m.
- FThK5, Micro-Ring Lasers in Digital Optical Signal Processing, Martin T. Hill; Technische Univ. Eindhoven, The Netherlands. 10/12/2006 2:30 p.m.– 3:00 p.m.

#### Tutorial Speaker

FThH1, **Optoelectronic Devices Based on Nanostructured Materials**, *Johann Peter Reithmaier; Univ. Kassel, Germany.* 10/12/2006 10:15 a.m.–11:00 a.m.

#### ► Theme 3:

# Advanced Optical Transmission: High Capacity and Coherent Systems and Techniques

#### Technical Sessions

- FMD, Advanced Transmission and Impairments, 10/9/2006 1:30 p.m.-3:15 p.m.
- FMJ, Advanced Transmission and Quantum Communications, 10/9/2006 3:45 p.m.–5:15 p.m.

Invited Speakers

- FMD2, Electronic Compensation of Linear and Nonlinear Impairments in Phase-Modulated Systems, Keang-Po Ho<sup>1</sup>, Joseph M. Kahn<sup>2</sup>; <sup>1</sup>SiBEAM, USA, <sup>2</sup>Stanford Univ., USA. 10/9/2006 1:45 p.m.-2:15 p.m.
- FMD3, **Synchronous Demodulation of Optical Phase Shift Keying in Coherent Systems with DFB Lasers,** Reinhold Noe, Timo Pfau; Univ. Paderborn, Germany. 10/9/2006 2:15 p.m.–2:45 p.m.
- FMJ1, Coherent Technologies for Analog Transmission with Enhanced Linearity, Willie Ng; HRL Labs, USA. 10/9/2006 3:45 p.m.–4:15 p.m.

#### Tutorial Speaker

FThI1, Coherent Optical Communications: Fundamentals and Future Prospects, Joseph Kahn, Leonid Kazovsky; Stanford Univ., USA. 10/12/2006 10:15 a.m.–11:00 a.m.

#### ► Theme 4: All-Optical Networks: Technologies and Systems

Technical Session

FTuV, All-Optical Signal Processing Techniques, 10/10/2006 4:15 p.m.–6:00 p.m.

#### Invited Speakers

- FTuP1, Architecture and Integration Technologies for LASOR: A Label Switched Optical Router, Daniel Blumenthal; Univ. of California at Santa Barbara, USA. 10/10/2006 2:00 p.m.–2:30 p.m.
- FTuV4, **Hybrid Integrated SOA-Based Devices for Optical Signal Processing,** Alistair Poustie; Ctr. for Integrated Photonics, UK. 10/10/2006 5:30 p.m.– 6:00 p.m.

#### Tutorial Speaker

FTuV1, All-Optical Processing of Novel Modulation Formats Using Semiconductor Optical Amplifiers, Wolfgang Freude, Juerg Leuthold, Philipp Vorreau, Andrej Marculescu, Jin Wang, Gunnar Böttger; Univ. of Karlsruhe, Germany. 10/10/2006 4:15 p.m.–5:00 p.m.

#### Theme 5: All-Optical Networks: Technologies and Systems

#### Technical Sessions

FTuD, Photofluidics I, 10/10/2006 8:00 a.m.-9:45 a.m.

FTuJ, Photofluidics II, 10/10/2006 10:15 a.m.-12:00 p.m.

#### Invited Speakers

- FTuD1, **Applications of Optical Resonance to Biological Sensing and Imaging,** Selim Unlu, Bennett Goldberg; Boston Univ., USA. 10/10/2006 8:00 a.m.– 8:30 a.m.
- FTuD4, **Optofluidics for Adaptive Optics and Sensing,** Yeshaiahu Fainman, Uriel Levy, Alex Groisman, Kyle Kampbell, Shayan Mookherjea, Lin Pang, Kevin Tetz; Univ. of California at San Diego, USA. 10/10/2006 9:00 a.m.–9:30 a.m.
- FTuJ1, **Micro- and Nanofluid Dynamics in Optofluidic and Nanophotonic Devices,** Sudeep Mandal, Allen Yang, David Erickson; Cornell Univ., USA. 10/10/2006 10:15 a.m.–10:45 a.m.
- FTuJ2, Where Optics and Fluidics Meet, Axel Scherer, Zhaoyu Zhang, Jiajing Xu, Xiaoliang Zhu; Caltech, USA. 10/10/2006 10:45 a.m.–11:15 a.m.

#### Theme 6: General Photonics

#### Technical Sessions

FTuP, **All-Optical Networks and Systems**, 10/10/2006 2:00 p.m.–3:45 p.m. FWM, **Microstructures and Waveguides**, 10/11/2006 1:30 p.m.–3:15 p.m. FThN, **Novel Fibers and Fiber Lasers**, 10/12/2006 1:30 p.m.–3:15 p.m.

#### Invited Speakers

- FTuP5, **Single Channel Transmission beyond 1 Tbit/s**, Reinhold Ludwig; Heinrich-Hertz-Inst., Germany. 10/10/2006 3:15 p.m.–3:45 p.m.
- FWG1, **High-Performance Quantum Dot Optoelectronic Devices**, Pallab Bhattacharya, Zetian Mi, Xiaohua Su; EECS Dept., Univ. of Michigan, USA. 10/11/2006 10:15 a.m.–10:45 a.m.

#### DIVISION 6-QUANTUM ELECTRONICS

#### ► Theme 1:

#### **Quantum Optics in Micro- and Nanostructures**

Technical Sessions

- FTuX, Quantum Optics in Micro- and Nanostructures I, 10/10/2006 4:15 p.m.– 6:00 p.m.
- FWQ, Quantum Optics in Micro- and Nanostructures II, 10/11/2006 1:30 p.m.– 3:15 p.m.

#### Invited Speakers

FTuX1, **Microphotonic Technologies for Chip-Scale Cavity QED,** Oskar Painter; Caltech, USA. 10/10/2006 4:15 p.m.–4:45 p.m.

- FTuX4, **Cavity QED with Nanocrystals and Silica Microresonators,** Hailin Wang, Young-Shin Park, Andrew K. Cook; Univ. of Oregon, USA. 10/10/2006 5:15 p.m.–5:45 p.m.
- FWQ1, Light Scattering with Entangled Photons, J. P. Woerdman, A. Aiello, G. Puentes, D. Voigt; Univ. Leiden, Netherlands. 10/11/2006 1:30 p.m.–2:00 p.m.
- FWQ2, Cavity QED with N-V Centers in Diamond, Charles Santori<sup>1</sup>, David Fattal<sup>1</sup>, Sean M. Spillane<sup>1</sup>, Marco Fiorentino<sup>1</sup>, Raymond G. Beausoleil<sup>1</sup>, James R. Rabeau<sup>2</sup>, Paolo Olivero<sup>2</sup>, Andrew D. Greentree<sup>2</sup>, Martin Draganski<sup>3</sup>, Patrick Reichart<sup>2</sup>, Brant C. Gibson<sup>2</sup>, Sergey Rubanov<sup>2</sup>, David N. Jamieson<sup>2</sup>, Steven Prawer<sup>2</sup>; <sup>1</sup>Hewlett-Packard Labs, USA, <sup>2</sup>Univ. of Melbourne, Australia, <sup>3</sup>RMIT Univ., Australia. 10/11/2006 2:00 p.m.–2:30 p.m.

#### ► Theme 2: Ultrafast Control of Laser/Matter Interactions

Technical Sessions

- FTuF, **Ultrafast Control of Laser/Matter Interactions I,** 10/10/2006 8:00 a.m.– 9:45 a.m.
- FTuL, Ultrafast Control of Laser/Matter Interactions II, 10/10/2006 10:15 a.m.– 12:00 p.m.

#### Invited Speakers

- FTuF1, Control of Quantum Phenomena with Cooperating Photonic and Material Reagents, Herschel Rabitz; Princeton Univ., USA. 10/10/2006 8:00 a.m.–8:30 a.m.
- FTuF2, **Understanding Strong Field Learning Control of Atomic and Molecular Dynamics,** Thomas Weinacht; SUNY Stony Brook, USA. 10/10/2006 8:30 a.m.–9:00 a.m.
- FTuL1, **Quantum Control by Ultrafast Dressed State Tailoring,** Matthias Wollenhaupt, Tim Bayer, Andreas Präkelt, C. Sarpe-Tudoran, Thomas Baumert; Univ. Kassel, Germany. 10/10/2006 10:15 a.m.–10:45 a.m.

# ► Theme 3:

# **Coherent and Quantum Optics in Fibers**

# Technical Sessions

FME, Coherent and Quantum Optics in Fibers I, 10/9/2006 1:30 p.m.–3:00 p.m. FTuR, Coherent and Quantum Optics in Fibers II, 10/10/2006 2:00 p.m.–

3:45 p.m.

FThI, Coherent and Quantum Optics in Fibers III, 10/12/2006 10:15 a.m.– 12:00 p.m.

### Invited Speakers

- FME3, **Coherent Optical Signal Processing in High-Confinement Fibers**, Stojan Radic; Univ. of California at San Diego, USA. 10/9/2006 2:30 p.m.–3:00 p.m.
- FTuR1, **Generation of Entangled Photons in Fiber and Their System Applications,** Kyo Inoue<sup>1</sup>,<sup>2</sup>,<sup>3</sup>, Hiroki Takesue<sup>2,3</sup>; <sup>1</sup>Osaka Univ., Japan, <sup>2</sup>NTT Basic Res. Labs, Japan, <sup>3</sup>JST-CREST, Japan. 10/10/2006 2:00 p.m.–2:30 p.m.
- FTuR5, Polarization Squeezing in Fibers, Ulrik Andersen<sup>1</sup>, Joel Heersink<sup>1</sup>, Vincent Josse<sup>1</sup>, Gerd Leuchs<sup>1</sup>, Joel Corney<sup>2</sup>, Peter Drummond<sup>2</sup>; <sup>1</sup>Univ. Erlangen, Germany, <sup>2</sup>Univ. of Queensland, Australia. 10/10/2006 3:15 p.m.– 3:45 p.m.
- FThI2, **Raman Scattering Noise in Phase-Insensitive and Phase-Sensitive Parametric Processes in Fibers,** Paul L. Voss<sup>1</sup>,<sup>2</sup>, Prem Kumar<sup>3</sup>; <sup>1</sup>Georgia Tech Lorraine, France, <sup>2</sup>Georgia Tech, USA, <sup>3</sup>Northwestern Univ., USA. 10/12/2006 11:00 a.m.–11:30 a.m.

# Tutorial Speaker

FME1, Introduction to Quantum Optics in Crystals and Fibers, Peter D. Drummond, J. Corney; ARC Ctr. for Quantum-Atom Optics, Univ. of Queensland, Australia. 10/9/2006 1:30 p.m.–2:15 p.m.

# ► Theme 4:

# Nano- and Micro- Enhancement of NLO Effects

# Technical Sessions

- FWE, Nano- and Micro-Enhancement of NLO Effects I, 10/11/2006 8:00 a.m.– 9:45 a.m.
- FWK, Nano- and Micro-Enhancement of NLO Effects II, 10/11/2006 10:15 a.m.–12:30 p.m.
- FThO, Nano- and Micro-Enhancement of NLO Effects III, 10/12/2006 1:30 p.m.–3:15 p.m.

# Invited Speakers

- FWE1, Enhanced Nonlinear Optical Response of Nano- and Micro-Scale Composite Materials, Robert Boyd; Univ. of Rochester, USA. 10/11/2006 8:00 a.m.–8:30 a.m.
- FWE4, Enhancement of Nonlinear Effects in Slow Light Photonic Structures: Figures of Merit, Jacob Khurgin; Johns Hopkins Univ., USA. 10/11/2006 9:00 a.m.–9:30 a.m.
- FWK4, Nonlinear Optics in 1D Polymer Structures, James S. Shirk<sup>1</sup>, R. S. Lepkowicz<sup>1</sup>, Guy Beadie<sup>1</sup>, A. Ranade<sup>2</sup>, E. Baer<sup>2</sup>, A. Hiltner<sup>2</sup>; <sup>1</sup>NRL, USA, <sup>2</sup>Case Western Reserve Univ., USA. 10/11/2006 11:30 a.m.–12:00 p.m.

- FWK5, **Structure-Property Relationships for Organic Nonlinear Optical Materials,** Seth Marder; Georgia Tech, USA. 10/11/2006 12:00 p.m.– 12:30 p.m.
- FThO1, **Photonic Metamaterials: From Linear to Nonlinear Optics,** Vladimir M. Shalaev<sup>1</sup>, Alexander V. Kildishev<sup>1</sup>, Thomas A. Klar<sup>2</sup>, Vladimir P. Drachev<sup>1</sup>, Alexander K. Popov<sup>3</sup>; <sup>1</sup>Purdue Univ., USA, <sup>2</sup>Maximilians-Univ., Germany, <sup>3</sup>Univ. of Wisconsin, USA. 10/12/2006 1:30 p.m.–2:00 p.m.

#### Tutorial Speaker

FWK1, Enhancement of NLO Effects in Photonic Crystals, *Marin Soljacic; MIT,* USA. 10/11/2006 10:15 a.m.–11:00 a.m.

#### ► Theme 5: Ceramic Lasers

#### Technical Sessions

FMK, Ceramic Lasers I, 10/9/2006 3:45 p.m.–5:30 p.m.

FWW, Ceramic Lasers II, 10/11/2006 3:45 p.m.-5:30 p.m.

#### Invited Speakers

- FMK1, **Temperature-Tuned Ceramic Lasers for IFE Drivers,** Ken-ichi Ueda; Univ. of Electro-Communications, Japan. 10/9/2006 3:45 p.m.–4:15 p.m.
- FMK4, Comparison of Optical, Mechanical and Thermo-Optical Properties of Oxide Polycrystalline Laser Gain Materials with Single Crystals, Gregory J. Quarles<sup>1</sup>, Vida K. Castillo<sup>1</sup>, John Q. Dumm<sup>2</sup>, Gary L. Messing<sup>3</sup>, Sang-Ho Lee<sup>3</sup>; <sup>1</sup>VLOC Inc., USA, <sup>2</sup>II-VI Inc., USA, <sup>3</sup>Pennsylvania State Univ., USA. 10/9/2006 4:45 p.m.–5:15 p.m.
- FWW2, Ceramic Laser Materials for the Solid-State Heat Capacity Laser, Thomas Soules; Lawrence Livermore Natl. Lab, USA. 10/11/2006 4:30 p.m.– 5:00 p.m.
- FWW3, Fabrication and Properties of Ceramic Laser Materials, Jasbinder Sanghera<sup>1</sup>, Guillermo Villalobos<sup>1</sup>, Woohong Kim<sup>2</sup>, Brian Sadowski<sup>2</sup>, Shyam Bayya<sup>1</sup>, Robert Miklos<sup>2</sup>, Ishwar Aggarwal<sup>1</sup>; <sup>1</sup>US NRL, USA, <sup>2</sup>SF Associates, USA. 10/11/2006 5:00 p.m.–5:30 p.m.

#### Tutorial Speaker

FWW1, **Transparent Polycrystalline Materials for Advanced Solid-State Lasers**, *Robert L. Byer; Stanford Univ., USA.* 10/11/2006 3:45 p.m.–4:30 p.m.

#### ► Theme 6:

#### **General Quantum Electronics**

#### Technical Session

FThD, Nonlinear Propagation Effects, 10/12/2006 8:00 a.m.-9:30 a.m.

#### DIVISION 7—VISION AND COLOR

#### ► Theme 1:

#### Advances in Understanding Accommodation and Presbyopia Correction

#### Technical Session

FMN, Advances in Understanding Accommodation and Presbyopia Correction, 10/9/2006 4:45 p.m.–6:30 p.m.

#### Invited Speakers

- FMN1, **Dynamics of Accommodation and the Mechanism of Presbyopia in the Primate Eye,** Adrian Glasser; College of Optometry, Univ. of Houston, USA. 10/9/2006 4:45 p.m.–5:15 p.m.
- FMN2, **Understanding Human Accommodation and Presbyopia by In Vivo Imaging of the Anterior Segment,** Jane Koretz; Biochemistry and Biophysics Program, Rensselaer Polytechnic Inst., USA. 10/9/2006 5:15 p.m.–5:45 p.m.

#### FMN3, Advances in the Design of Intra-Ocular Lenses for Presbyopia Correction, Alan Lang; ReVision Optics, USA. 10/9/2006 5:45 p.m.– 6:15 p.m.

## ► Theme 2:

### Advances in Instrumentation for High-Resolution Retinal Imaging

#### Technical Sessions

- FMG, Advances in Instrumentation for High-Resolution Retinal Imaging I, 10/9/2006 1:00 p.m.–3:30 p.m.
- FMM, Advances in Instrumentation for High-Resolution Retinal Imaging II, 10/9/2006 3:45 p.m.–4:30 p.m.

#### Invited Speakers

- FMG1, **MEMS-Based Adaptive-Optics Scanning Laser Ophthalmoscope**, Yuhua Zhang<sup>1</sup>, Jacque L. Duncan<sup>2</sup>, Brandon Lujan<sup>2</sup>, Austin Roorda<sup>1</sup>; <sup>1</sup>School of Optometry, Univ. of California, Berkeley, USA, <sup>2</sup>Ophthalmology Dept., Univ. of California,San Francisco, USA. 10/9/2006 1:00 p.m.–1:30 p.m.
- FMG2, **Adaptive Optics High-Resolution Retinal Imaging**, Donald T. Miller; School of Optometry, Indiana Univ., USA. 10/9/2006 1:30 p.m.–2:00 p.m.
- FMG3, **Ultrahigh Resolution, Functional Optical Coherence Tomography,** Wolfgang Drexler; Cardiff Univ., UK. 10/9/2006 2:00 p.m.–2:30 p.m.

#### LASER SCIENCE

Technical Sessions

For joint FiO/LS sessions, see FiO Division 1 (Themes 4–7) and Division 3 (Theme 4).

- LMA, **Symposium on Undergraduate Research Posters,** 10/9/2006 12:00 p.m.– 2:00 p.m.
- LMB, Symposium on Undergraduate Research I, 10/9/2006 1:30 p.m.–3:15 p.m.
- LMC, Quantum Degenerate Gases I, 10/9/2006 1:30 p.m.-3:30 p.m.
- LMD, Optics in Soft Condensed Matter Physics I, 10/9/2006 1:30 p.m.–3:15 p.m.
- LME, Symposium on Undergraduate Research II, 10/9/2006 3:45 p.m.-5:30 p.m.
- LMF, Lasers, Amplifiers and Waveguides, 10/9/2006 3:45 p.m.–6:15 p.m.
- LMG, Quantum Degenerate Gases II, 10/9/2006 3:45 p.m.–5:45 p.m.
- LMH, **Optics in Soft Condensed Matter Physics II**, 10/9/2006 3:45 p.m.– 5:30 p.m.
- LTuA, Cold Rydberg Gases, 10/10/2006 8:00 a.m.-10:00 a.m.
- LTuB, Ultracold Molecules I: Magneto-Association via Feshbach Resonances, 10/10/2006 8:00 a.m.–9:30 a.m.
- LTuC, Spintronix and Quantum Information I, 10/10/2006 8:00 a.m.–9:45 a.m.
- LTuD, Quantum Optics I, 10/10/2006 10:15 a.m.–12:00 p.m.
- LTuE, Ultracold Molecules II: Photoassociative Spectroscopy and Ultracold Molecule Formation, 10/10/2006 10:15 a.m.–12:15 p.m.
- LTuF, Carbon Nanotube Spectroscopy I, 10/10/2006 10:15 a.m.-12:30 p.m.
- LTuG, Quantum Optics II, 10/10/2006 2:00 p.m.-3:45 p.m.
- LTuH, **Ultracold Molecules III: New Approaches to Cold Molecules,** 10/10/2006 2:00 p.m.-4:00 p.m.
- LTuI, Spintronix and Quantum Information II, 10/10/2006 2:00 p.m.–4:00 p.m.
- LTuJ, Light Propagation in Atomic Ensembles, 10/10/2006 4:15 p.m.–6:15 p.m.
- LTuK, Novel Cooling and Trapping Techniques, 10/10/2006 4:15 p.m.-6:15 p.m.
- LTuL, Carbon Nanotube Spectroscopy II, 10/10/2006 4:15 p.m.–6:30 p.m.
- LWA, Quantum Information I, 10/11/2006 8:00 a.m.–9:45 a.m.
- LWB, Nonlinear Optics of Micro- and Nanoparticles, 10/11/2006 8:00 a.m.– 10:00 a.m.
- LWC, Quantum Optics in Photonic Materials I, 10/11/2006 8:00 a.m.-10:00 a.m.
- LWD, Quantum Information II, 10/11/2006 10:15 a.m.-12:00 p.m.
- LWE, Quantum Dots, 10/11/2006 10:15 a.m.-12:30 p.m.
- LWF, Quantum Measurement and Control, 10/11/2006 1:30 p.m.-3:15 p.m.
- LWG, Quantum Optics in Photonic Materials II, 10/11/2006 1:30 p.m.– 3:15 p.m.

- LWH, Quantum Imaging, 10/11/2006 3:45 p.m.–5:30 p.m.
- LThA, Precision and Quantum Enabled Measurements, 10/12/2006 8:00 a.m.– 10:00 a.m.
- LThB, **Precision and Quantum Enabled Measurements II,** 10/12/2006 10:15 a.m.–12:15 p.m.
- Invited Speakers
- LMC1, **Fermionic Superfluidity with Imbalanced Spin Populations,** Christian H. Schunck, Martin W. Zwierlein, André Schirotzek, Yong-il Shin, Wolfgang Ketterle; MIT, USA. 10/9/2006 1:30 p.m.–2:00 p.m.
- LMC2, **New States of Matter in Polarized Cold Fermi Atoms,** Joseph Carlson, Sanjay Reddy; Los Alamos Natl. Lab, USA. 10/9/2006 2:00 p.m.–2:30 p.m.
- LMC3, **Spatial Deformation in a Phase Separated Fermi Gas,** Guthrie B. Partridge, Wenhui Li, Yean-an Liao, Duong Nguyen, Ramsey I. Kamar, Randall G. Hulet; Rice Univ., USA. 10/9/2006 2:30 p.m.–3:00 p.m.
- LMD1, **Surmounting Barriers: The Benefit of Hydrodynamic Interactions,** Clemens Bechinger; Univ. Stuttgart, Germany. 10/9/2006 1:30 p.m.–2:00 p.m.
- LMD3, **Colloidal Interactions, Kinetics and Crystallization Due to DNA Hybridization,** John Crocker; Univ. of Pennsylvania, USA. 10/9/2006 2:15 p.m.–2:45 p.m.
- LMD4, **Using Confocal Microscopy to Explore Complex Fluids and Biological Materials**, Itai Cohen, Peter Schall, Thomas G. Mason, Frans Spaepen, David A. Weitz, Mark Buckley, Lawrence Bonassar; Cornell Univ., USA. 10/9/2006 2:45 p.m.–3:15 p.m.
- LMG1, **Cavity QED with Ultracold Atoms**, Subhadeep Gupta, Kevin L. Moore, Kater W. Murch, Dan M. Stamper-Kurn; Univ. of California at Berkeley, USA. 10/9/2006 3:45 p.m.–4:15 p.m.
- LMG2, Atomtronics: An Ultracold Analogue of Semiconductor Devices, Murray Holland, B. T. Seaman, M. Kraemer, D. Z. Anderson; JILA/Univ. of Colorado, USA. 10/9/2006 4:15 p.m.–4:45 p.m.
- LMG3, **Rotating a Bose-Einstein Condensate Using Photons with Orbital Angular Momentum,** Kristian Helmerson<sup>1</sup>, Mikkel Andersen<sup>1</sup>, Changhyun Ryu<sup>1</sup>, Pierre Cladé<sup>1</sup>, Vasant Natarajan<sup>1</sup>, Alipasha Vaziri<sup>2</sup>, William Phillips<sup>1</sup>; <sup>1</sup>NIST, USA, <sup>2</sup>Inst. für Experimentalphysik, Austria. 10/9/2006 4:45 p.m.– 5:15 p.m.
- LMH1, **Light Propagation in Colloidal Crystals and Glass: The Role of the Packing Geometry,** Anthony D. Dinsmore, Xiaotao Peng; Univ. of Massachusetts, USA. 10/9/2006 3:45 p.m.–4:15 p.m.
- LMH5, **Using Confocal Microscopy to Study the Colloidal Glass Transition,** Eric Weeks; Emory Univ., USA. 10/9/2006 5:00 p.m.–5:30 p.m.

42

- LTuA1, **Using Laser Cooling to Study Plasma Physics,** Steven Rolston, Robert Fletcher, Xianli Zhang; Univ. of Maryland, USA. 10/10/2006 8:00 a.m.– 8:30 a.m.
- LTuA2, **Interactions and Trapping of Cold Rydberg Atoms**, Georg Raithel; Univ. of Michigan, USA. 10/10/2006 8:30 a.m.–9:00 a.m.
- LTuA3, **Interaction between Cold Rydberg Atoms**, Daniel Comparat, Amodsen Chotia, Matthieu Viteau, Thibault Vogt, Jianming Zhao, Pierre Pillet; Lab Aimé Cotton, France. 10/10/2006 9:00 a.m.–9:30 a.m.
- LTuB1, **Production of Cold Molecules via Magnetically Tunable Feshbach Resonances,** Thorsten Köhler; Univ. of Oxford, UK. 10/10/2006 8:00 a.m.– 8:30 a.m.
- LTuB2, Raman-Induced Oscillation between an Atomic and a Molecular Quantum Gas, Daniel Heinzen; Univ. of Texas, USA. 10/10/2006 8:30 a.m.– 9:00 a.m.
- LTuB3, **Tuning the Interactions in an Atomic Fermi-Bose Mixture**, Giovanni Mondugno, Giacomo Roati, Chiara D'Errico, Francesca Ferlaino, Matteo Zaccanti, Massimo Inguscio; LENS/Univ. of Florence, Italy. 10/10/2006 9:00 a.m.–9:30 a.m.
- LTuC1, **Imaging and Manipulating Single Spins in Diamond**, David Awschalom, Ronald Hanson, Felix Mendoza, Ryan Epstein; Univ. of California at Santa Barbara, USA. 10/10/2006 8:00 a.m.–8:30 a.m.
- LTuC2, **Spin-Based Quantum Information Processing in Diamond,** Fedor Jelezko; Univ. of Stuttgart, Germany. 10/10/2006 8:30 a.m.–9:00 a.m.
- LTuC4, **Optical and Electrical Detection of Spin-Polarized Transport**, S. A. Crooker<sup>1</sup>, X. Lou<sup>2</sup>, M. Furis<sup>1</sup>, C. Adelmann<sup>2</sup>, D. L. Smith<sup>1</sup>, C. J. Palmstrom<sup>2</sup>, Paul Crowell<sup>2</sup>; <sup>1</sup>Los Alamos Natl. Lab, USA, <sup>2</sup>Univ. of Minnesota, USA. 10/10/2006 9:15 a.m.–9:45 a.m.
- LTuD1, Generation and Tomographic Analysis of Temporally-Delocalized Single Photons, Alessandro Zavatta, Valentina Parigi, Milena D'Angelo, Marco Bellini; LENS/Univ. of Florence, Italy. 10/10/2006 10:15 a.m.– 10:45 a.m.
- LTuD2, Schrödinger Kittens and Higher-Order Fock States: Generation and Detection of Propagating Light Fields with Negative Wigner Functions, Alexei Ourjoumtsev, Aurélien Dantan, Rosa Tualle-Brouri, Philippe Grangier; Lab Charles Fabry de l'Inst. d'Optique, France. 10/10/2006 10:45 a.m.–11:15 a.m.
- LTuE1, **Photoassociation Spectroscopy of Ultracold Atoms and the Study of "Physicist's Molecules," a Review,** Kevin Jones<sup>1</sup>, Eite Tiesinga<sup>2</sup>, Paul D. Lett<sup>2</sup>, Paul S. Julienne<sup>2</sup>; <sup>1</sup>Williams College, USA, <sup>2</sup>Atomic Physics Div., Natl. Inst. of Standards and Technology, USA. 10/10/2006 10:15 a.m.–10:45 a.m.

- LTuE2, **Production, Detection, Spectroscopy and Collisions of Ultracold KRb Molecules,** D. Wang, C. Ashbaugh, Y. Huang, H. K. Pechkis, J. T. Kim, E. E. Eyler, P. L. Gould, William C. Stwalley; Univ. of Connecticut, USA. 10/10/2006 10:45 a.m.-11:15 a.m.
- LTuE3, **Photoassociative Spectroscopy of Ultracold NaCs**, Christopher Haimberger, Jan Kleinert, Nicholas P. Bigelow; Univ. of Rochester, USA. 10/10/2006 11:15 a.m.–11:45 a.m.
- LTuF2, Recent Advances in the Photophysics of Carbon Nanotubes and Related Materials, Mildred S. Dresselhaus; MIT, USA. 10/10/2006 10:30 a.m.– 11:00 a.m.
- LTuF3, **Optical and Magnetic Anisotropy in Carbon Nanotubes**, Jay Kikkawa; Univ. of Pennsylvania, USA. 10/10/2006 11:00 a.m.–11:30 a.m.
- LTuF4, Nanotube Defects Studied with Near-Field Raman Scattering, Lukas Novotny<sup>1</sup>, Neil Anderson<sup>1</sup>, Achim Hartschuh<sup>2</sup>; <sup>1</sup>Inst. of Optics, Univ. of Rochester, USA, <sup>2</sup>Ludwig-Maximilians-Univ., Germany. 10/10/2006 11:30 a.m.–12:00 p.m.
- LTuF5, **Measurements of Electron-Phonon Coupling Strengths in Carbon Nanotubes,** Y. Yin<sup>1</sup>, A. Vamivakas<sup>1</sup>, A. Walsh<sup>1</sup>, S. Cronin<sup>2</sup>, M. S. Unlu<sup>1</sup>, B. B. Goldberg<sup>1</sup>, Anna Swan<sup>1</sup>; <sup>1</sup>Boston Univ., USA, <sup>2</sup>Univ. of Southern California, USA. 10/10/2006 12:00 p.m.–12:30 p.m.
- LTuH1, **Cold Free-Radical NH Molecules,** Heather Lewandowski, L. Paul Parazzoli, Daniel Lobser; JILA, USA. 10/10/2006 2:00 p.m.–2:30 p.m.
- LTuH2, Making Ultracold Molecules from Ultracold Atoms with Chirped Laser Pulses, Francoise Masnou-Seeuws; Orsay, France. 10/10/2006 2:30 p.m.– 3:00 p.m.
- LTuH3, **The Effect of Chirped Femtosecond Laser Pulses on the Formation of Ultracold Molecules in a Magneto-Optical Trap,** Ian Walmsley<sup>1</sup>, Alex Dicks<sup>1</sup>, Dave McCabe<sup>1</sup>, Antoine Monmayrant<sup>1</sup>, Ben Brown<sup>2</sup>; <sup>1</sup>Univ. of Oxford, UK, <sup>2</sup>NIST, USA. 10/10/2006 3:00 p.m.–3:30 p.m.
- LTuI1, **Restoring Coherence Lost in a Mesoscopic Bath**, L. J. Sham<sup>1</sup>, Wang Yao<sup>1</sup>, Ren-Bao Liu<sup>2</sup>; <sup>1</sup>Univ. of California San Diego, USA, <sup>2</sup>Chinese Univ. of Hong Kong, China. 10/10/2006 2:00 p.m.–2:30 p.m.
- LTuI3, **Spin Based Test-Beds for Quantum Information Processing,** David Cory; MIT, USA. 10/10/2006 2:45 p.m.–3:15 p.m.
- LTuI4, **Quantum Measurement and Feedback with Atomic Hyperfine Spins,** Hideo Mabuchi, John J. Stockton, Ramon van Handel, Anthony E. Miller; Caltech, USA. 10/10/2006 3:15 p.m.–3:45 p.m.
- LTuJ1, Large Group Delays and Long Storage Times for Optical Pulses in Atomic Vapor Cells, Irina Novikova, David F. Phillips, Ronald L. Walsworth; Harvard Smithsonian Ctr. for Astrophysics, USA. 10/10/2006 4:15 p.m.– 4:45 p.m.

- LTuJ2, **Quantum Control of Single Photons,** Mikhail Lukin; Harvard Univ., USA. 10/10/2006 4:45 p.m.–5:15 p.m.
- LTuK1, **Coherent Atoms in a Storage Ring,** Dan Stamper-Kurn; Univ. of California at Berkeley, USA. 10/10/2006 4:15 p.m.–4:45 p.m.
- LTuK2, **Precision Measurement Based on Ultracold Atoms and Cold Molecules,** Jun Ye, S. Blatt, M. M. Boyd, S. M. Foreman, E. R. Hudson, T. Ido, B. Lev, A. D. Ludlow, B. C. Sawyer, T. Zelevinsky; JILA/Univ. of Colorado, USA. 10/10/2006 4:45 p.m.–5:15 p.m.
- LTuL1, **Excited States and Electroluminescence of Carbon Nanotubes**, Phaedon Avouris; IBM, USA. 10/10/2006 4:15 p.m.–4:45 p.m.
- LTuL4, Exciton Dynamics in Bundled and Unbundled (6,5) Carbon Nanotubes, Tobias Hertel; Vanderbilt Univ., USA. 10/10/2006 5:15 p.m.– 5:45 p.m.
- LTuL5, **Single Carbon Nanotube Photonics and the Role of Excitons,** Todd Krauss, Libai Huang, Zhenjia Wang, Lewis Rothberg; Univ. of Rochester, USA. 10/10/2006 5:45 p.m.– 6:15 p.m.
- LWA1, **Scalable Generation of Graph-State Entanglement through Realistic Linear Optics,** Luming Duan, T. P. Bodiya; Univ. of Michigan, USA. 10/11/2006 8:00 a.m.–8:30 a.m.
- LWA2, **Light-Matter Interface for Quantum Information**, Brian Kennedy, Stewart Jenkins, O. A. Collins, D. N. Matsukevich, T. Chaneliere, S.-Yu. Lan, A. Kuzmich; Georgia Tech, USA. 10/11/2006 8:30 a.m.– 9:00 a.m.
- LWB1, **Equilibrium and Dynamics at Microparticle/Liquid Interfaces,** Kenneth B. Eisenthal; Dept. of Chemistry, Columbia Univ., USA. 10/11/2006 8:00 a.m.–8:30 a.m.
- LWB3, **Origin of the Second Harmonic Generation Process in Small Gold and Silver Metallic Particles,** Pierre-François Brevet; Lab de Spectrométrie Ionique et Moléculaire, France. 10/11/2006 8:45 a.m.–9:15 a.m.
- LWB4, **Optical Second-Harmonic Spectroscopy of Silicon Nano-Interfaces,** Michael Downer, P. Figliozzi, L. Sun, Jinhee Kwon; Physics Dept., Univ. of Texas, USA. 10/11/2006 9:15 a.m.–9:45 a.m.
- LWC1, **Photonic Band Gap Materials: Engineering the Fundamental Properties of Light,** Sajeev John; Dept. of Physics, Univ. of Toronto, Canada. 10/11/2006 8:00 a.m.–8:30 a.m.
- LWC3, **Tunable Microcavities in 3-D Photonic Crystals for Single-Photon Emission,** Minghao Qi; Purdue Univ., USA. 10/11/2006 8:45 a.m.–9:15 a.m.
- LWD1, **Quantum Simulations in Ion Traps,** Dana Berkeland<sup>1</sup>, Malcolm Boshier<sup>1</sup>, John Chiaverini<sup>1</sup>, D. Lizon<sup>1</sup>, Warren Lybarger<sup>1</sup>, Robert Scarlett<sup>1</sup>, Rolando Somma<sup>1</sup>, Kendra Vant<sup>1</sup>, Matt Blain<sup>2</sup>, B. Jokiel<sup>2</sup>, Chris Tigges<sup>2</sup>; <sup>1</sup>Los Alamos Natl. Lab, USA, <sup>2</sup>Sandia Natl. Labs, USA. 10/11/2006 10:15 a.m.–10:45 a.m.

- LWD2, **Single Photonics and Quantum Information,** Gerard Milburn; Univ. of Queensland, Australia. 10/11/2006 10:45 a.m.–11:15 a.m.
- LWE1, **Photophysical Pathology of Quantum Dots and Slinky Cornell Dots,** Watt Webb; Cornell Univ., USA. 10/11/2006 10:15 a.m.–10:45 a.m.
- LWE2, **Cavity QED with Semiconductor Nanocrystals**, Ulrike Woggon<sup>1</sup>, N. Le Thomas<sup>1</sup>, O. Schops<sup>1</sup>, M. V. Artemyev<sup>2</sup>, M. Kazes<sup>3</sup>, U. Banin<sup>3</sup>; <sup>1</sup>Fachbereich Physik der Univ. Dortmund, Germany, <sup>2</sup>Belarussian State Univ., Belarus, <sup>3</sup>Hebrew Univ. of Jerusalem, Israel. 10/11/2006 10:45 a.m.–11:15 a.m.
- LWF1, Efficient Quantum State Estimation by Continuous Weak Measurement and Dynamic Control, Andrew Silberfarb<sup>1</sup>, Greg A. Smith<sup>2</sup>, Ivan H. Deutsch<sup>1</sup>, Poul S. Jessen<sup>2</sup>; <sup>1</sup>Univ. of New Mexico, USA, <sup>2</sup>Univ. of Arizona, USA. 10/11/2006 1:30 p.m.–2:00 p.m.
- LWF2, **Discrimination between Optical Coherent States via a Closed-Loop Quantum Measurement,** J. M. Geremia; Univ. of New Mexico, USA. 10/11/2006 2:00 p.m.–2:30 p.m.
- LWG1, **Quantum and Nonlinear Optics with Few Photons: New Perspectives in Solids and Gases,** Gershon Kurizki; Dept. of Chemical Physics, Weizmann Inst. of Science, Israel. 10/11/2006 1:30 p.m.–2:00 p.m.
- LWG2, **Quantum Optics and Quantum Information Processing with Photonic Crystal Devices,** Jelena Vuckovic, Dirk Englund, Hatice Altug, Ilya Fushman, Andrei Faraon, Edo Waks; Edward L. Ginzton Lab, Stanford Univ., USA. 10/11/2006 2:00 p.m.–2:30 p.m.
- LWG3, **Controlled Photon Generation in Structured Nonlinear Optical Materials,** M. G. Raymer; Univ. of Oregon, USA. 10/11/2006 2:30 p.m.– 3:00 p.m.
- LWH1, Quantum Imaging and Precision Measurements with N00N States, Jonathan Dowling; Louisiana State Univ., USA. 10/11/2006 3:45 p.m.– 4:15 p.m.
- LWH2, **Multi-Photon Path-Entangled (e.g. "Noon") States: Issues in Preparation and Measurement,** Aephraim Steinberg; Univ. of Toronto, Canada. 10/11/2006 4:15 p.m.-4:45 p.m.
- LThA1, **Quantum Measurement in Gravitational-Wave Detectors,** Yanbei Chen; Max-Planck-Inst. für Gravitationsphysik, Germany. 10/12/2006 8:00 a.m.– 8:30 a.m.
- LThA2, **To Be Announced**, Mark Kasevich; Stanford Univ., USA. 10/12/2006 8:30 a.m.–9:00 a.m.
- LThB1, **Octave Spanning Ti:Sapphire Lasers and Carrier-Envelope Phase Control,** Oliver D. Muecke, Lia Matos, Richard Ell, Franz X. Kaertner; MIT, USA. 10/12/2006 10:15 a.m.–10:45 a.m.

- LThB2, **Optical Frequency Metrology and Beyond: New Directions with Femtosecond Frequency Combs,** Scott Diddams; NIST, USA. 10/12/2006 10:45 a.m.–11:15 a.m.
- JTuA1, Imaging Molecular Structure and Dynamics Using Laser Driven Recollisions, Jon Marangos<sup>1</sup>, S. Baker<sup>1</sup>, R. Torres<sup>1</sup>, N. Kajumba<sup>1</sup>, C. Haworth<sup>1</sup>, J. Robinson<sup>1</sup>, J. W. G. Tisch<sup>1</sup>, C. Vozzi<sup>2</sup>, F. Calegari<sup>2</sup>, E. Benedetti<sup>2</sup>, G. Sansone<sup>2</sup>, S. Stagira<sup>2</sup>, M. Nisoli<sup>2</sup>, C. Altucci<sup>3</sup>, C. Altucci<sup>4</sup>, R. Velotta<sup>4</sup>; <sup>1</sup>Imperial College, UK, <sup>2</sup>Politenico, Italy, <sup>3</sup>Univ. di Napoli, UK, <sup>4</sup>Univ. di Napoli, Italy. 10/10/2006 10:15 a.m.–10:45 a.m.
- JTuB3, **Pathways to Photo-Double-Ionization of Xe in Combined XUV and Infrared Laser Pulses,** Horst Rottke<sup>1</sup>, Martin Böttcher<sup>1</sup>, Nickolai Zhavoronkov<sup>1</sup>, Wolfgang Sandner<sup>1</sup>, Pierre Agostini<sup>2</sup>, Mathieu Gisselbrecht<sup>3</sup>, Alain Huetz<sup>3</sup>; <sup>1</sup>Max Born Inst., Germany, <sup>2</sup>Dept. of Physics, Ohio State Univ., USA, <sup>3</sup>LIXAM, Univ. Paris-Sud, France. 10/10/2006 3:00 p.m.–3:30 p.m.
- JTuC4, **Attosecond Double-Slit Experiment,** Garhard Paulus; Texas A M Univ., USA. 10/10/2006 5:30 p.m.–6:00 p.m.
- JWB1, Progress in Attosecond Technology-Application to Momentum Shearing Interferometry of Electron WavePackets, Thierry Ruchon<sup>1</sup>, Thomas Remetter<sup>1</sup>, Per Johnsson<sup>1</sup>, Katalin Varju<sup>1</sup>, Erik Gustafsson<sup>1</sup>, Johan Mauritsson<sup>1</sup>,<sup>2</sup>, Rodrigo López-Martens<sup>3</sup>, Matthias Kling<sup>4</sup>, Yongfeng Ni<sup>4</sup>, Franck Lépine<sup>4</sup>, Jafar Kahn<sup>4</sup>, Markus J. J. Vrakking<sup>4</sup>, Ken J. Schafer<sup>2</sup>, Anne L'Huillier<sup>1</sup>; <sup>1</sup>Lund Univ., Sweden, <sup>2</sup>Dept. of Physics and Astronomy, Louisiana State Univ., USA, <sup>3</sup>LOA, ENSTA, UMR CNRS 7639, France, <sup>4</sup>FOM-Inst. AMOLF, Netherlands. 10/11/2006 10:15 a.m.–10:45 a.m.
- JWC1, Physiologic, Metabolic and Structural Alterations in Breast Cancer: Assessment via Optical Technologies, Nimmi Ramanujam, J. Quincy Brown; Biomedical Engineering Dept., Duke Univ., USA. 10/11/2006 10:15 a.m.–10:45 a.m.
- JWC2, Plasmonics and Surface-Enhanced Raman Scattering (SERS) Nanoprobes for Biomedical Diagnostics, Tuan Vo Dinh; Ctr. for Advanced Biomedical Photonics, Oak Ridge Natl. Lab, USA. 10/11/2006 10:45 a.m.– 11:15 a.m.
- JWC5, Spectral Encoding: A Novel Platform for Endoscopy and Microscopy, Caroline Boudoux<sup>1</sup>, Dvir Yelin<sup>2</sup>, Jason T. Motz<sup>2</sup>, Brett E. Bouma<sup>2</sup>, Guillermo J. Tearney<sup>2</sup>; <sup>1</sup>Harvard-MIT Div. of HST and Wellman Ctr. for Photomedicine, USA, <sup>2</sup>Wellman Ctr. for Photomedicine, Harvard Medical School, USA. 10/11/2006 11:45 a.m.–12:15 p.m.
- JWE2, Rescattering across Shells and into Ultra-Strong Fields, S. Palaniyappan, I. Ghebregziabher, A. DiChiara, J. MacDonald, Barry Walker; Univ. of Delaware, USA. 10/11/2006 2:00 p.m.–2:30 p.m.

- JWF1, Far-Field Fluorescence Microscopy at the Macromolecular Scale, Stefan W. Hell, Katrin Willig, Michael Hofmann, Christian Eggeling, Volker Westphal; Max Planck Inst. for Biophysical Chemistry, Germany. 10/11/2006 1:30 p.m.–2:00 p.m.
- JWF2, **Pushing the Sensitivity Limit of CARS Microscopy,** Conor L. Evans, X. Sunney Xie; Harvard Univ., USA. 10/11/2006 2:00 p.m.–2:30 p.m.
- JWH1, Multimodality Microscopy for Structural and Functional Imaging of Three-Dimensional Cell Dynamics, Stephen A. Boppart; Beckman Inst., Univ. of Illinois at Urbana-Champaign, USA. 10/11/2006 3:45 p.m.– 4:15 p.m.
- JWH2, **Spectral Domain OCT and Optical Coherence Phase Microscopy**, Johannes F. de Boer; Massachusetts General Hospital, USA. 10/11/2006 4:15 p.m.–4:30 p.m.
- JWH3, **New Techniques in Confocal Microscopy,** Jerome Mertz; Boston Univ., USA. 10/11/2006 4:30 p.m.– 4:45 p.m.
- JThA1, **Imaging of Intrinsic Optical Stem Cell Changes in Engineered Tissues,** Irene Georgakoudi, William Rice, Shamaraz Firdous, Joshua Mauney, Vladimir Volloch, David Kaplan; Tufts Univ., USA. 10/12/2006 8:00 a.m.– 8:30 a.m.
- JThA2, Functional Imaging of Blood Flow in Brain and in Tumors during Therapy, Turgut Durduran, C. Zhou, G. Yu, U. Sunar, R. Choe, M. G. Burnett, J. Pluta, A. M. Hoang, E. Mahoney-Wilensky, S. A. Bloom, C. Pellegrini, S. Kasner, B. Cucchiara, S. Messe, Q. Shah, J. J. Wang, T. M. Busch, J. H. Greenberg, J. H. Greenberg, J. A. Detre, A. G. Yodh; Univ. of Pennsylvania, USA. 10/12/2006 8:30 a.m.–9:00 a.m.
- JThC1, **Photodynamic Tumor Vascular Targeting Enhances Cancer Chemotherapy,** Bin Chen<sup>1</sup>, Brian Pogue<sup>2</sup>, Jack Hoopes<sup>2</sup>, Tayyaba Hasan<sup>3</sup>; <sup>1</sup>Univ. of the Sciences in Philadelphia, USA, <sup>2</sup>Dartmouth College, USA, <sup>3</sup>Harvard Medical School, USA. 10/12/2006 10:15 a.m.–10:45 a.m.
- JThC2, **Interstitial Monitoring of Treatment-Induced Functional Tissue Changes,** Alex Vitkin, Beau Standish, Youxin Mao, Nigel Munce, Adrain Mariampillai, George Y. Liu, Heng Li, Daina Burnes, Stephanie E. Chiu, Victor X. D. Yang; Univ. of Toronto / Ontario Cancer Inst., Canada. 10/12/2006 10:45 a.m.–11:15 a.m.
- JThD1, **Generation of Attosecond Pulses in Molecules,** Pascal Salieres; Saclay, France. 10/12/2006 10:15 a.m.–10:45 a.m.
- JThD3, **High Harmonics Attochirp at Long Wavelength,** Pierre Agostini; Ohio State Univ., USA. 10/12/2006 11:00 a.m.–11:30 a.m.

JThD4, **Broadband Isolated Attosecond XUV Pulses**, Eric Mevel<sup>1</sup>, Inigo J. Sola<sup>1</sup>, Luc Elouga<sup>1</sup>, Eric Constant<sup>1</sup>, Vasily Strelkov<sup>2</sup>, Luigi Poletto<sup>3</sup>, Paolo Villoresi<sup>3</sup>, Giuseppe Sansone<sup>4</sup>, Enrico Benedetti<sup>4</sup>, Jean - Pascal Caumes<sup>4</sup>, Salvatore Stagira<sup>4</sup>, Catarina Vozzi<sup>4</sup>, Mauro Nisoli<sup>4</sup>; <sup>1</sup>CELIA Bordeaux, France, <sup>2</sup>Russian Acad. of Science, Russian Federation, <sup>3</sup>INFM-D.E.I. Univ. di Padova, Italy, <sup>4</sup>INFM, Politecnico, Italy. 10/12/2006 11:30 a.m.–12:00 p.m.

### **Tutorial Speakers**

- JTuB1, **Ultrafast X-Ray Sources and Science**, Linda Young; Argonne Natl. Lab, USA. 10/10/2006 2:00 p.m.–2:45 p.m.
- LTuG1, **Continuous Variable Teleportation of Gaussian and Non-Gaussian Light,** Howard Carmichael, Changsuk Noh; Univ. of Auckland, New Zealand. 10/10/2006 2:00 p.m.-2:45 p.m.

### JOINT FIO/LS POSTER SESSIONS

- JSuA, Welcome Reception and Joint FiO/LS Poster Session I, 10/8/2006 6:00 p.m.–7:30 p.m.
- JWD, Joint FiO/LS Poster Session II, 10/11/2006 12:00 p.m.-1:30 p.m.

### FIO/LS PLENARY SESSIONS AND FIO SPECIAL SYMPOSIA

- JMA, Joint FiO/LS Plenary Session and Awards Ceremony, Part I: OSA/APS Awards, 10/9/2006 8:00 a.m.–10:00 a.m. See Page 22 for details and speakers.
- JMB, Joint FiO/LS Plenary Session and Awards Ceremony, Part II: The Energy Problem and What We Can Do about It, Steven Chu, Lawrence Berkeley Natl. Lab, USA. 10/9/2006 10:30 a.m.–11:15 a.m.
- JMC, Joint FiO/LS Plenary Session and Awards Ceremony, Part III: Optics Meets Alzheimer's Disease: Seeing the Way to a Cure, *Lee E. Goldstein*, *Harvard Medical School*, USA. 10/9/2006 11:15 a.m.–12:00 p.m.
- A Half Century of Holography, Optical Signal Processing, Diffractive Optics and Art: A Tribute to Emmett Leith, 10/10/2006, 8:00 a.m.–3:45 p.m.
- Best of Topicals, 10/12/2006, 8:00 a.m.–12:00 p.m. See Page 12 for details and speakers.
- **Commercialization of University and Orphan Technologies,** 10/12/2006, 8:00 a.m.–12:00 p.m. See Page 13 for details and speakers.
- **20 Years of CPA,** 10/12/2006, 1:00 p.m.–7:00 p.m. See Page 14 for details and speakers.
- Quantum Optics and Quantum Information Teaching Experiments, 10/12/2006, 3:15 p.m.–5:00 p.m. See Page 15 for details and speakers.

### **OPTICAL FABRICATION AND TESTING**

### **Technical Sessions**

- OFMA, **Space Optics: Fabrication Solutions for an Extreme Environment,** 10/9/2006 8:00 a.m.–9:45 a.m.
- OFMB, Advances in Optics Fabrication, 10/9/2006 10:30 a.m.-12:15 p.m.
- OFMC, OF T Main Poster Session, 10/9/2006 12:30 p.m.-2:00 p.m.
- OFMD, Micro-Optics and Integrated Optics, 10/9/2006 1:30 p.m.-3:15 p.m.
- OFME, Advances in Surface Finishing, 10/9/2006 3:45 p.m.–5:45 p.m.
- OFMF, OF T Poster Session Wrap-up, 10/9/2006 5:45 p.m.-6:00 p.m.
- OFTuA, Fabrication and Testing of Aspheres, 10/10/2006 8:00 a.m.-9:45 a.m.
- OFTuB, Absolute Testing of Aspheres, 10/10/2006 10:15 a.m.-12:15 p.m.
- OFTuC, Materials and Material Properties, 10/10/2006 2:00 p.m.-3:45 p.m.
- OFTuD, Grinding and Polishing, 10/10/2006 4:15 p.m.-6:00 p.m.
- OFWA, Uncommon Ideas and Often Missed Details: In Memory of Frank Cooke, 10/11/2006 8:00 a.m.–10:00 a.m.
- OFWB, Optics for Telescopes, 10/11/2006 10:30 a.m.-12:00 p.m.
- OFWC, Testing I, 10/11/2006 1:30 p.m.-3:15 p.m.
- OFWD, Testing II, 10/11/2006 3:45 p.m.-5:15 p.m.

Invited Speakers

- OFMA1, **Fabrication of Extremely Lightweight Mirrors**, William Zhang; NASA Goddard Space Flight Ctr., USA. 10/9/2006 8:00 a.m.–8:30 a.m.
- OFMA2, **Optical Fabrication of the James Webb Space Telescope Primary Mirror**, Glen Cole<sup>1</sup>, Robert Garfield<sup>1</sup>, Tracy Peters<sup>1</sup>, Wendell Wolff<sup>1</sup>, Robert Bernier<sup>1</sup>, Craig Kiikka<sup>1</sup>, Taha Nassar<sup>1</sup>, John Kincade<sup>1</sup>, Tony Hull<sup>1</sup>, Ben Gallagher<sup>2</sup>, Robert J. Brown<sup>2</sup>, Andrew McKay<sup>3</sup>, Lester M. Cohen<sup>4</sup>; <sup>1</sup>Tinsley Labs Inc., USA, <sup>2</sup>Ball Aerospace Technologies, USA, <sup>3</sup>Northrop Grumman Space Technology, USA, <sup>4</sup>Smithsonian Astrophysical Observatory, USA. 10/9/2006 8:30 a.m.–9:00 a.m.
- OFMA3, Large Aspheric Mirror Fabrication and Testing at CIOMP, Xue-Jun Zhang; CIOMP, China. 10/9/2006 9:00 a.m.–9:30 a.m.
- OFMB1, **Reactive Atom Plasma Processing for Lightweight SiC Mirrors**, Peter Fiske, Yogesh Verma, Andrew Chang, Nick Lyford, Jude Kelley, Phil Sommer, Ning Li, Kurt Pang, George Gardopee, Tom Kyler, John Berrett; RAPT Industries, Inc., USA. 10/9/2006 10:30 a.m.–11:00 a.m.
- OFMB2, Elastic Emission Machining for the Fabrication of X-Ray and EUV Mirrors, Kazuto Yamauchi; Osaka Univ., Japan. 10/9/2006 11:00 a.m.– 11:30 a.m.

- OFMB3, New Lightweight, Low Cost, Replicated Glass Mirrors for Astronomical Telescopes, David Strafford; ITT, USA. 10/9/2006 11:30 a.m.– 12:00 p.m.
- OFMD1, **The European Network of Excellence in Micro-Optics (NEMO)**, Hugo Thienpont<sup>1</sup>, Jürgen Van Erps<sup>1</sup>, Malgorzata Kujawinska<sup>2</sup>, Jürgen Mohr<sup>3</sup>; <sup>1</sup>Vrije Univ. Brussel, Belgium, <sup>2</sup>Inst. of Micromechanics and Photonics, Warsaw Univ. of Technology, Poland, <sup>3</sup>Inst. fur Mikrostrukturtechnik, Forschungszentrum Karlsruhe, Germany. 10/9/2006 1:30 p.m.–2:00 p.m.
- OFMD5, Recent Advances in Fabrication of Micro-Optics Components and Assemblies, Jim Morris; Digital Optics Corp., USA. 10/9/2006 2:45 p.m.– 3:15 p.m.
- OFME1, **Material Response to Micro/Nano Abrasive Processes for Optical Mirrors,** Ling Yin<sup>1</sup>, Han Huang<sup>2</sup>; <sup>1</sup>School of Mechanical Engineering, Tianjin Univ., China, <sup>2</sup>School of Engineering, Univ. of Queensland, Australia. 10/9/2006 3:45 p.m.-4:15 p.m.
- OFME6, Advanced Surface Finishing through the Application of Novel CMP Enabling Technology, Kevin J. Moeggenborg, John Clark, Jeffrey Gilliland, Stanley Lesiak, Roman Salij, Tamara Vincer, Alicia Walters; Cabot Microelectronics Corp., USA. 10/9/2006 5:15 p.m.–5:45 p.m.
- OFTuA1, **Medium Precision Geometrical Test for Very Fast Aspheres**, Rufino Diaz-Uribe, Manuel Campos-Garcia; UNAM, Mexico. 10/10/2006 8:00 a.m.– 8:30 a.m.
- OFTuB1, **Absolute Testing of Aspheric Surfaces**, Christof Pruss; Univ. of Stuttgart, Germany. 10/10/2006 10:15 a.m.–10:45 a.m.
- OFTuB2, **Fabrication and Certification of High-Quality and Larger-Aperture CGHs for Optical Testing,** Victor Korolkov, A. G. Poleshchuk; Inst. of Automation and Electrometry, Russian Federation. 10/10/2006 10:45 a.m.– 11:15 a.m.
- OFTuB5, **Absolute Measurement of Rotationally Symmetric Aspheric Surfaces,** Michael Kuechel; Zygo, Germany. 10/10/2006 11:45 a.m.–12:15 p.m.
- OFTuC1, **High-Index Materials for UV Lithography Optics**, John Burnett; NIST, USA. 10/10/2006 2:00 p.m.–2:30 p.m.
- OFTuC5, **Birefringence Dispersion Measurement for Advanced Display Materials,** Yukitosho Otani, Toshitaka Wakayama; Tokyo Univ., Japan. 10/10/2006 3:15 p.m.–3:45 p.m.

- OFTuD1, Effect of Rogue Particles on the Sub-Surface Damage of Fused Silica during Grinding/Polishing, Tayyab Suratwala, R. Steele, M. D. Feit, L. Wong, P. Miller, J. Menapace, P. Davis; Lawrence Livermore Natl. Lab, USA. 10/10/2006 4:15 p.m.-4:45 p.m.
- OFTuD2, **Mechanics of Full Aperture Polishing Tools for Aspheres,** John Lambropoulos; Univ. of Rochester, USA. 10/10/2006 4:45 p.m.–5:15 p.m.
- OFTuD4, **Recent Nano-Precision Ductile Machining Technology for Advanced Optical Applications,** Jiwang Yan, Tsunemoto Kuriyagawa; Tohoku Univ., Japan. 10/10/2006 5:30 p.m.–6:00 p.m.
- OFWA1, **The Ronchi Test and the Use of Structured Gratings for Sharpening the Fringes,** Alejandro Cornejo-Rodriguez, Fermin Granados-Agustin, Yaoltzin Luna-Zayaz; Inst. Natl. de Astrofisica, Mexico. 10/11/2006 8:00 a.m.– 8:30 a.m.
- OFWA6, **Rapid Prototyping of Polymer Micro-Opto-Mechanical Components with Deep Proton Writing,** Jürgen Van Erps, Christof Debaes, Michael Vervaeke, Bart Volckaerts, Heidi Ottevaere, Pedro Vynck, Virginia Gomez, Lieven Desmet, Sara Van Overmeire, Alex Hermanne, Hugo Thienpont; Vrije Univ. Brussel, Belgium. 10/11/2006 9:30 a.m.–10:00 a.m.
- OFWB1, **Manufacturing Technology for a 1.1m Primary Mirror,** Yu Jing-Chi, Pei-ji Guo, Yao-ming Zhang; Soochow Univ., China. 10/11/2006 10:30 a.m.– 11:00 a.m.
- OFWB4, **Optical Metrology for the 8.4m Diameter Mirror Segments for the 25m Giant Magellan Telescope,** Jim Burge, L. B. Kot, H. M. Martin, R. Zehnder, C. Zhao; Univ. of Arizona, USA. 10/11/2006 11:30 a.m.–12:00 p.m.
- OFWC1, Advanced Metrology Tools Applied for Lithography Optics Fabrication and Testing, Masaru Ohtsuka; Canon, Inc., Japan. 10/11/2006 1:30 p.m.–2:00 p.m.
- OFWD1, Recent Advances in White-Light Interferometry: Speed Improvement and Transparent Film Profiling, Katsuichi Kitagawa; Toray Engineering Co., Japan. 10/11/2006 3:45 p.m.–4:15 p.m.

### **ORGANIC PHOTONICS AND ELECTRONICS**

**Technical Sessions** 

OPMA, Light Emission I, 10/9/2006 1:30 p.m.-3:15 p.m.

OPMB, Light Emission II, 10/9/2006 3:45 p.m.–5:45 p.m.

OPTuA, Light Emission III, 10/10/2006 8:00 a.m.-9:30 a.m.

OPTuB, Organic Lasers and Charge Injection, 10/10/2006 10:15 a.m.-12:15 p.m.

OPTuC, OLED Circuits, Solar Cells and Organic Memory, 10/10/2006

2:00 p.m.-3:45 p.m.

OPTuD, **OPE Poster Session**, 10/10/2006 4:15 p.m.–5:45 p.m.

OPTuE, **OPE Postdeadline Papers**, 10/10/2006 5:45 p.m.–6:30 p.m.

OPWA, White OLEDs, 10/11/2006 8:30 a.m.-10:00 a.m.

OPWB, Infrared OLEDs and Quantum Dots, 10/11/2006 10:30 a.m.-12:15 p.m.

OPWC, Current Injection and Organic Thin Film Transistors, 10/11/2006 2:00 p.m.–3:45 p.m.

OPWD, **Organic Thin Film Transistors**, 10/11/2006 4:15 p.m.–5:15 p.m.

Plenary Speakers

- OPMA1, **OLEDs/Organic Solar Cells**, Ching Tang; Kodak, USA. 10/9/2006 1:30 p.m.–2:15 p.m.
- OPTuB1, **Injection and Transport of Extremely High Current Densities in Organic Thin-Film Devices,** Chihaya Adachi, Toshinori Matsushima; Ctr. for Future Chemistry, Kyushu Univ., Japan. 10/10/2006 10:15 a.m.– 11:00 a.m.
- OPTuC1, **Design and Integration Challenges of Active Matrix Organic Light Emitting Diode Displays,** Arokia Nathan; London Ctr. for Nanotechnology, UK. 10/10/2006 2:00 p.m.–2:45 p.m.

### Plenary Speakers

- OPMA1, **OLEDs/Organic Solar Cells**, *Ching Tang; Kodak*, USA. 10/9/2006 1:30 p.m.–2:15 p.m.
- OPTuB1, **Injection and Transport of Extremely High Current Densities in Organic Thin-Film Devices,** *Chihaya Adachi, Toshinori Matsushima; Ctr. for Future Chemistry, Kyushu Univ., Japan.* 10/10/2006 10:15 a.m.–11:00 a.m.
- OPTuC1, **Design and Integration Challenges of Active Matrix Organic Light Emitting Diode Displays,** *Arokia Nathan; London Ctr. for Nanotechnology, UK.* 10/10/2006 2:00 p.m.–2:45 p.m.

### Invited Speakers

OPMA4, OLEDs, Hany Aziz; Xerox Labs, USA. 10/9/2006 2:45 p.m.-3:15 p.m.

- OPMB1, Energy Level Alignment and Engineering of Organic/Organic Heterojunctons, J. X. Tang, C. S. Lee, S. T. Lee; City Univ. of Hong Kong, Hong Kong. 10/9/2006 3:45 p.m.–4:30 p.m.
- OPTuA1, **Encapsulation of OLEDs**, Robert Jan Visser; Vitex Systems, USA. 10/10/2006 8:00 a.m.–8:30 a.m.
- OPWA1, **OLEDs for Lighting: New Approaches,** Joseph J. Shiang, Anil R. Duggal, James A. Cella, Jie Liu, Larry N. Lewis, Donald F. Foust; General Electric Co., USA. 10/11/2006 8:30 a.m.–9:00 a.m.
- OPWA2, **Advances in White OLED Technology,** T. K. Hatwar; Eastman Kodak Co., USA. 10/11/2006 9:00 a.m.–9:30 a.m.
- OPWA3, **Charge Transport in White Light-Emitting Polymer Devices**, Paul Blom, Andre J. Hof, H. T. Nicolai; Univ. of Groningen, Netherlands. 10/11/2006 9:30 a.m.–10:00 a.m.
- OPWB1, **Engineering Properties of Organic Materials for Near Infra-Red Applications,** Jian Li, Evan L. Williams, Kirsi Haavisto, Ghassan E. Jabbour; Arizona State Univ., USA. 10/11/2006 10:30 a.m.–11:00 a.m.
- OPWB2, **Taking a Visible Step Forward into the Non-Visible (Infrared) Region,** Kenneth Hanson<sup>1</sup>, Carsten Borek<sup>1</sup>, Peter Djurovich<sup>1</sup>, Mark E. Thompson<sup>1</sup>, Yiru Sun<sup>2</sup>, Stephen R. Forrest<sup>2</sup>, Anna Chwang<sup>3</sup>, Jason Brooks<sup>3</sup>, Julie Brown<sup>3</sup>; <sup>1</sup>Univ. of Southern California, USA, <sup>2</sup>Princeton Univ., USA, <sup>3</sup>Universal Display Corp., USA. 10/11/2006 11:00 a.m.–11:30 a.m.
- OPWB3, Devices, Vladmir Bulovic; MIT, USA. 10/11/2006 11:30 a.m.-12:00 p.m.
- OPWC1, **Vapor and Solution Deposited Organic Thin Film Transistors,** Tom Jackson; Pennsylvania State Univ., USA. 10/11/2006 2:00 p.m.–2:30 p.m.
- OPWC2, Interfacial Effects in Organic Thin-Film Transistors, Thokchom B. Singh<sup>1</sup>, Pinar Senkarabacack<sup>1</sup>, Philip Stadler<sup>1</sup>, Helmut Neugebauer<sup>1</sup>, Niyazi Serdar Sariciftci<sup>1</sup>, James Grote<sup>2</sup>; <sup>1</sup>Linz Inst. of Organic Solar Cells (LIOS), Austria, <sup>2</sup>AFRL, USA. 10/11/2006 2:30 p.m.–3:00 p.m.
- OPWC3, **Investigation of Charge-Injection Barriers in Finished PLEDs by Means of Non-Invasive Optical Probing,** Franco Cacialli<sup>1</sup>, T. M. Brown<sup>2</sup>, Vladimir Bodrozic<sup>1</sup>; <sup>1</sup>Univ. College London, UK, <sup>2</sup>Univ. of Rome, Italy. 10/11/2006 3:00 p.m.–3:30 p.m.

OPWD1, **Printed Organic Electronics,** Ana Claudia Arias; Xerox Corp. Palo Alto Res. Ctr. Inc., USA. 10/11/2006 4:15 p.m.–4:45 p.m.

OPWD2, **Morphological Basis for High Mobility of Poly(bithiophene thienothiophene)**, R. Joseph Kline<sup>1</sup>, Dean M. DeLongchamp<sup>1</sup>, Eric K. Lin<sup>1</sup>, Lee Richter<sup>1</sup>, Daniel A. Fischer<sup>1</sup>, Martin Heeney<sup>2</sup>, Iain McCulloch<sup>2</sup>; <sup>1</sup>NIST, USA, <sup>2</sup>Merck Chemical Ltd., UK. 10/11/2006 4:45 p.m.–5:15 p.m.

### 8:00 a.m.–2:00 p.m. Student Chapter Leadership Meeting, Douglass Room, Clarion Rochester Hotel

2:30 p.m.–5:30 p.m. Hands-On Optics Training, Hyatt Regency Ballroom

4:00 p.m.–6:00 p.m. Optics Overviews: What's Hot in Optics Today? Highland F

### Galleria Lobby

### Joint

6:00 p.m.–7:30 p.m.

JSuA • Welcome Reception and Joint FiO/LS Poster Session I

JSuA5

#### OPTICAL DESIGN AND INSTRUMENTATION POSTERS

#### JSuA1

Polarization-Controlled Switching in Cycloidal Nematic Liquid Crystals, Svetlana V. Serak<sup>1</sup>, Hakob Sarkissian<sup>1</sup>, Nelson Tabiryan<sup>1</sup>, Leon B. Glebov<sup>2</sup>, Vasile Rotar<sup>2</sup>, Boris Ya Zeldoviclr<sup>2</sup>; <sup>1</sup>BEAM Engineering for Advanced Measurements Co., USA, <sup>2</sup>College of Optics and Photonics<sup>1</sup> CREOL, Univ. of Central Florida, USA. Cycloidal nematic liquid crystal cells are capable of high diffraction efficiency in thin layers of materials comparable to the radiation wavelength. We demonstrate switching between diffraction orders of such grating using phase retarder.

Demonstration and Analysis of a Second Harmonic Generated Laser Used in Absolute Displacement Metrology, Ihab H. Naeint', M. Bahrawi', M. Nicklawy<sup>2</sup>, Yves Salvadé<sup>3</sup>, M. Amer'; 'Natl. Inst. of Standards, Egypt, <sup>2</sup>Faculty of Science, Helwan Univ., Egypt, <sup>3</sup>Inst. de Michrotechnique, Switzerland. Spectroscopic analysis of SHG laser used in superheterodyne interferometer are reported. The induced polarizations are mathematically described. The axial modes inter SHG laser cavity are illustrated. The refractive indices for the generated frequencies are computed.

#### JSuA3

JSuA2

#### General Formalism for the Treatment of Polarized Light Scattering, Camilo Reyes Sierra; Univ. del Valle, Colombia. An opti-

Sterra; Univ. del Valle, Colombia. An optical model of a material system for polarized light scattering is built; the formalism is related to time-space and spin procedures. Solutions require a new reference plane definition and geometrical approximations.

JSuA4

A-law/µ-law Dynamic Range Compression Deconvolution, Jed Khoury<sup>1</sup>, Charles L. Woods<sup>1</sup>, Bahareh Haji-saeed<sup>2</sup>, S. K. Sengupta<sup>2</sup>, William D. Goodhue<sup>3</sup>, John Kierstead<sup>3</sup>; 'AFRL / SNHC, Hanscom Air Force Base, USA, <sup>2</sup>Electrical and Computer Engineering Dept., Univ. of Massachusetts Lowell, USA, <sup>3</sup>Physics Dept., Univ. of Massachusetts at Lowell, USA, <sup>4</sup>Solid State Scientific Corp., USA. In this paper the A-law/ µ-law Dynamic Range Compression algorithm used in telecommunication systems is proposed for the first time for nonlinear Dynamic Range Compression image deconvolution.

Semi-Spherical Irradiance Profiles Detector, Margarita Tecpoyol-Torres', Jesus Escobedo-Alatorre', I. A. González-Román', Javier Sánchez-Mondragón<sup>1-2</sup>, E. E. Orozco-Guillén<sup>2</sup>; <sup>1</sup>Ctr. for Res. on Engineering and Applied Sciences UAEM, Mexico, <sup>2</sup>Photonics and Optical Physics Lab, Optics Dept. INAOE, Mexico. To bypass the non orthogonality of the corresponding spherical harmonics on a semisphere we map the detection data on a circle, were a good data fitting is provided by the Zernike Polynomilas.

#### JSuA6

Sharpness Metric Nonstationarity in Undersampled Systems, Donald R. McGaughey<sup>1</sup>, Larry P. Murray<sup>2</sup>, Chris Dainty<sup>2</sup>; <sup>1</sup>Royal Military College of Canada, Canada, <sup>2</sup>NUI Galway, Ireland. A sharpness metric based on the sum of the intensities squared will be non-stationary with respect to sub-pixel shifts, for under-sampled images. Sensorless AO systems must be sampled at the Nyquist frequency or higher.

#### JSuA7

Spectrum Modification of Diffractive Optical Lenses Generated by a Spatial Light Modulator, Zhao Liping, Bai Nan, Li Xiang, Fang Zhong Ping; Singapore Inst. of Manufacturing Technology, Singapore. For enhancing the resolving power of diffractive optical lenses generated by a Spatial Light Modulator, an apodization technique, frequency spectrum modification was proposed and investigated, and the experimental results were presented to demonstrate its effectiveness.

JSuA8

Dispersion Compensation in Metropolitan Networks Using Chirped Light Sources, Mohamed S. E. Hefeida, Moustafa H. Aly; Arab Acad. for Science and Technology, Egypt. Fiber dispersion is compensated in Metroplitan networks using chirped sources. Different sources are considered. Eye-closure penalty of the proposed system is calculated showing a negative penalty over different distances, bit rates and other affecting parameters.

#### JSuA9

Orthonormal Polynomials in Wavefront Analysis: Error Analysis, Guang-ming Dai', Virendra N. Mahajan<sup>2,3</sup>; VISX, Inc., A Subsidiary of Advanced Medical Optics, Inc., USA, 'Aerospace Corp., USA, <sup>3</sup>College of Optical Sciences, Univ. of Arizona, USA. This paper formulates the error arising when Zernike polynomials are used in wavefront analysis of non-circular pupils. Numerical examples illustrate how the error varies as the number of terms and shapes of the apertures vary.

#### JSuA10

Longwave Infrared (LWIR) Coded Aperture Dispersive Spectrometer, Christy A. Fernandez<sup>1</sup>, Bobby D. Guenther<sup>1</sup>, Micke E. Gehn<sup>1</sup>, David J. Brady<sup>1</sup>, Michael E. Sullivan<sup>2</sup>, <sup>1</sup>Duke Univ., USA, <sup>2</sup>Centice Corp., USA. We describe a static aperturecoded, dispersive longwave infrared (LWIR) spectrometer that uses a microbolometer array as the detector plane. We present experimental results of absorption spectroscopy for a variety of sources.

## Galleria Lobby

### Joint

JSuA • Welcome Reception and Joint FiO/LS Poster Session I—Continued

JSuA21

#### JSuA11

Gas Sensor Design Using a Fabry-Perot Interferometer with Long Cavity Length as a Modulator, Everardo Vargas-Rodriguez, Harvey N. Rutt; Optoelectronics Res. Ctr., Univ. of Southampton, UK. A gas sensor based on correlation spectroscopy using a FPI with long cavity length (>500 µm) as a modulator is presented. Eventually the FPI and the optical detector will be integrated within a MEMS structure.

#### **OPTICAL SCIENCES POSTERS**

#### JSuA12

Non-Linear Optical Behavior in Metallic Nano-Spheres, Miguel Torres-Cisneros<sup>1</sup>, Javier Sánchez-Mondragón<sup>2,3</sup>, Celso Velásquez-Ordóñez<sup>2</sup>, Marco Meneses-Nava<sup>4</sup>, Igor Sukhoivanov<sup>1</sup>, Alejandro Espinoza-Calderón<sup>1</sup>; <sup>1</sup>Univ. of Guanajuato, Mexico, <sup>2</sup>Photonics and Optical Physics Lab, Optics Dept. INAOE, Mexico, <sup>3</sup>Ctr. for Res. on Engineering and Applied Sciences UAEM, Mexico, <sup>4</sup>CIO, Mexico, In this work we study the linear and nonlinear characteristic of the metallic nano-spheres fixed on different substrates matrixes. The preliminary results of a z-scan analysis demonstrate a nonlinear dependence of these structures.

#### JSuA13

Characterization of Metal Dielectric Photonic Crystals, Alvaro Zamudio-Lara<sup>1</sup>, Javier Sánchez-Mondragón<sup>2,1</sup>, Miguel Torres-Cisneros<sup>3</sup>, Jesus Escobedo-Alatorre<sup>1</sup>, Celso Vásquez-Ordóñez<sup>2</sup>, Miguel Basurto-Pensado<sup>1</sup>, Oscar G. Ibarra-Manzano<sup>3,2</sup>; <sup>1</sup>Ctr. for Res. on Engineering and Applied Sciences UAEM, Mexico, <sup>2</sup>Photonics and Optical Physics Lab, Optics Dept. INAOE, Mexico, <sup>3</sup>Univ. of Guanajuato, Mexico. This work shows a microsphere analyses the dependence of the dielectric width  $\sigma_{\rm p}$  and the metallic width  $\sigma_{M}$  respectively, as functions of the refraction index difference and the metal thickness d.

#### JSuA14

Refraction and Diffraction by a Metal and Dielectric Multilayered Prism, Hisao Kikuta<sup>1</sup>, Yasutomo Ohta<sup>2</sup>, Shinji Kameda<sup>1</sup>; <sup>1</sup>College of Engineering, Osaka Prefecture Univ, Japan, <sup>2</sup>School of Engineering, The Univ. of Tokyo, Japan. A multilayered structure of metal and dielectric thinfilms has a cylindrical dispersion surface for TM polarized light. Refraction and diffraction of the light wave in a metal/ dielectric multilayered prism has been investigated.

#### JSuA15 Numerical Studies of 2D Photonic Crys-

tal Based Structures, Ivan Richter, Milan Šiňor, Adam Haiduk; Czech Technical Univ. in Prague, Faculty of Nuclear Sciences and Physical Engineering, Dept. of Physical Electronics, Czech Republic. We have implemented several numerical methods for PhC structure simulations. On several examples, the methods are compared. Consecutively, several interesting cases of PhC-structure simulations are shown and analyzed, including 2D PhC waveguides and filters.

#### JSuA16

#### Effects of Asymmetry on GaN Photonic Crystal Slabs, Michael W. Carter, A. Rosenberg, Mijin Kim, Ronald T. Holm, Richard L. Henry, Charles R. Eddy, M. A. Mastro, K. Bussman; NRL, USA. We demonstrate that the spectrum of an asym-

onstrate that the spectrum of an asymmetrical photonic crystal slab has regions of vanishing transmission. Measurements are performed on GaN photonic crystal slabs consisting of two-dimensional triangular lattices of holes on sapphire substrates. JSuA17

Overall Permutation Symmetry Breakdown in Nonlinear Optical Susceptibilities of One-Dimensional Periodic Systems, Minzhong Xu<sup>1</sup>, Shidong Jiang<sup>2</sup>; <sup>1</sup>New York Univ, USA, <sup>2</sup>New Jersey Inst. of Technology, USA. The overall permutation symmetry of the nonlinear susceptibilities is broken under the infinite one-dimensional single-electron dimerized Huckel model. Physical conditions to experimentally test such a symmetry break are discussed.

#### JSuA18

Coherence Controlled Soliton Interaction in Waveguide Array, Shao-Chuan Wang, Chih-Shiang Chou, Ming-Feng Shih, Natl. Taiwan Univ, Taiwan. We found that the interactions between two solitons in a waveguide array can be controlled by the total coherence of the soliton pair as well as their relative phase.

#### JSuA19

Efficient Picosecond Pulse Shaping by Programmable Bragg Grating, Chunbai Wu, Michael G. Raymer, Dept. of Physics, Univ. of Oregon, USA. We propose a method for picosecond pulse shaping in a programmable manner. A genetic algorithm is used for searching of control parameters, and more than 40% of theoretic maximum energy is achieved in shaped pulse.

#### JSuA20

Transport Mean-Free-Path in  $K_3Bi_1$ .  $_3Nd_x(MOQ)_4$  Laser Crystal Powders, M. Asuncion Illarramendi, Mohammad Al-Saleh, Ibon Aramburu, Rolindes Balda, Joaquin Fernandez; Univ. del Pais Vasco, Spain. The transport mean-free-paths in  $K_3Bi_1._3Nd_x(MOQ_4)_4$  laser crystal powders were determined by using the diffuse reflectance and transmittance of the powders and the absorption coefficient of the crystal materials. Similar results were obtained from both methods.

#### Ablation of Nanometer-Scale Features Using a Table-Top Soft X-ray Laser, Fernando Brizuela<sup>1</sup>, Herman Bravo<sup>1</sup>, Georgiy Vaschenko<sup>1</sup>, Carmen S. Menoni<sup>1</sup>, Jorge J. Rocca<sup>1</sup>, Oscar Hemberg<sup>2</sup>, Bradley Frazer<sup>2</sup>, Scott Bloom<sup>2</sup>, Weilun Chao<sup>3</sup>, Erik H. Anderson<sup>3</sup>, David T. Attwood<sup>3</sup>; <sup>1</sup>Colorado State Univ, USA, <sup>2</sup>JMAR Technologies, USA, <sup>3</sup>Lawrence Berkeley Natl. Lab, USA. Ablation holes 82 nm in diameter were obtained in polymethylmethacrylate. This was realized by using a freestanding zone plate to focus a Ne-like Ar 46.9 nm compact capillary-discharge laser beam onto PMMA-coated samples.

#### JSuA22

**Programmable Fabrication of Spatial** Structures in a Gas Jet by Laser Machining with Spatial Light Modulator, Yen-Mu Chen<sup>1,2</sup>, Ming-Wei Lin<sup>1</sup>, Chih-Hao Pai<sup>1,2</sup>, Cheng-Cheng Kuo<sup>1,3</sup>, Kan-Hwa Lee<sup>1</sup>, Jyhpyng Wang<sup>1,2,4</sup>, Szu-yuan Chen<sup>1,4</sup>, liunn-Yuan Lin<sup>5</sup>; <sup>1</sup>Inst. of Atomic and Molecular Sciences, Academia Sinica, Taiwan, <sup>2</sup>Dept. of Physics, Natl. Taiwan Univ., Taiwan, <sup>3</sup>Inst. of Electro-Optical Engineering, Natl. Taiwan Univ., Taiwan, 4 Dept. of Physics, Natl. Central Univ., Taiwan, 5Dept. of Physics, Natl. Chung Cheng Univ., Taiwan. Programmable fabrication of longitudinal spatial structures in gas jets was achieved using laser machining with a liquid-crystal spatial light modulator as pattern mask, taking high-field plasma photonic devices to a new level.

#### JSuA23

Atomic and Molecular Single Ionization in the Multiphoton Ionization Regime, Jian Wu, Heping Zeng, Chunlei Guo; Inst. of Optics, Univ. of Rochester, USA. We report, for the first time in the multiphoton ionization regime, a comparison study of single-electron ionization of diatomic molecules versus rare gas atoms with virtually the same ionization potentials.

#### JS

Modeling of Interaction between Polarized Femtosecond Laser Pulses and a Plant Light Harvesting Complex II, Margarita Kamenova<sup>1,2</sup>, Kolyo Dankov<sup>3</sup>, <sup>1</sup>Inst. of Solid State Physics, Bulgaria, <sup>2</sup>Physics Dept. of Sofia Univ., Bulgaria, <sup>3</sup>Inst. of Biophysics, Bulgaria. We investigate ultrafast spectral properties and energy transfer rates of light harvesting complex II (LHCII) by modeling the exciton migration and depopulation of excited states after interaction of LHCII with femtosecond light pulses.

#### JSuA25

JSuA24

Exploiting Directional Fields in the Few-Cycle Regime, Samuel B. P. Radnor, P. Kinsler, G. H. C. New; QOLS Group, Blackett Lab, Imperial College, UK. Directional field variables are used to investigate few-cycle pulse problems in nonlinear optics. Combined with Pseudo Spectral Spatial Domain techniques, they provide a powerful tool for studying carrier wave shocking and carrier-envelope phase offset effects.

#### JSuA26

Dependence of Optical Absorption of Metals on Ambient Pressure following Femtosecond Pulse Excitation, Dean P. Brown, Zhixun Ma, Chunlei Guo; Inst. of Optics, Univ. of Rochester, USA. This paper examines a change in the optical absorption in metals following femtosecond laser pulse excitation that is greatly dependent on ambient pressure.

#### JSuA27

THz-Field Induced Cross-Phase Modulation in ZnTe, Yuzhen Shen, Dario Arena, G. L. Carr, James Murphy, Thomas Y. Tsang, Takahiro Watanabe, Xijjie Wang; Brookhaven Natl. Lab, USA. We demonstrate spectral shift and broadening of 120fs, 800nm pulses in ZnTe with the presence of ~1ps, ~40uJ coherent terahertz pulses. This spectral modulation is attributed to cross-phase modulation induced by the strong THz field.

#### JSuA28

Propagation of Femtosecond Optical Pulses through a Photonic Crystal Fiber, Md. Aminul I. Talukder', Kouki Totsuka', Makoto Tomita'; 'Dhaka Univ., Bangladesh, 'Shizuoka Univ., Japan. We investigate the arbitrary optical pulse propagation through a photonic crystal fiber. Arrival times of centroid of energy both for coherent and incoherent pulses are measured and explained by the concept of net group delay.

#### JSuA29

Increasing the Mode-Locking Range of HSPS, Nuran Dogru; Univ. of Gaziantep, Turkey. Mode-locking range of hybrid soliton pulse source is extremely increased with the use of linearly chirp tanh apodized fiber Bragg grating giving a range of 1.6 GHz.

#### JSuA30

Helmholtz-Gauss Beams in Homogeneous Media with Complex Index of Refraction, Manuel Guizar-Sicairos<sup>1</sup>, Julio C. Gutiérrez-Vega<sup>2</sup>; <sup>1</sup>Inst. of Optics, Univ. of Rochester, USA, <sup>2</sup>Photonics and Mathematical Optics Group, Tecnológico de Monterrey, Mexico. Propagation characteristics of Helmholtz-Gauss beams through homogeneous gain and loss media are studied. General expressions for the propagated field, average power, nondiffracting distance, and beam centroid and spreading are obtained and discussed.

#### JSuA31

Making Sense of Optical Turbulence Measurements in the Spectral Domain,

Mark P. J. L. Chang; Univ. of Puerto Rico, Mayagüez, USA. The refractive index structure constant has defied accurate spectral characterization due to its nonlinear, non-stationary behavior. I introduce the marginal Hilbert spectrum as an improvement upon traditional methods and apply it to weak scintillation measurements.

#### JSuA32

Scattering of Three Dimensional Optical Radiation, Thomas Owens, Jeremy Ellis, Aristide Dogariu; CREOL, Univ. of Central Florida, USA. Scattered light contains information about the obstruction that scattered it. Using three dimensional polarimetry, we determine the shape anisotropy of scattering particles.

#### JSuA33

Random Phase Diffusers for Extending the Depth of Focus, Enrique E. García-Guerrero<sup>1</sup>, Eugenio R. Méndez<sup>1</sup>, Hector M. Escamilla<sup>12</sup>, Tamara A. Leskova<sup>2</sup>, Alexei A. Maradudin<sup>2</sup>; <sup>1</sup>CICESE, Div. de Fisica Aplicada, Mexico, <sup>2</sup>Univ. of California at Irvine, USA. We present a method for designing diffusers that, when illuminated by a converging beam, produce a specified intensity along the optical axis. Using this method we fabricate a diffuser for extending the depth of focus.

#### JSuA34

Characterization of Spherical Lenses Using X-Scan, Abdullatif Y. Hamad; Southern Illinois Univ. Edwardsville, USA. We developed a theoretical Model to determine the radius of curvature for spherical lenses using the x-scan technique. In addition, the size and type of the lens can be found directly from the results.

#### JSuA35

Reducing IFOV Errors in Microgrid Imaging Polarimeters, Rakesh Kumar<sup>1</sup>, J. S. Tyo<sup>1</sup>, Bradley M. Ratliff<sup>2</sup>, James K. Boger<sup>2</sup>; <sup>1</sup>Dept. of Electrical and Computer Engineering, Univ. of New Mexico, USA, <sup>2</sup>Applied Technology Associates, USA. Microgrid polarimeters suffer from IFOV error, as two different pixels are used to obtain the Stokes parameter at a given point in the scene. We study interpolation techniques and hardware solutions to minimize this error.

#### JSuA36

Near Field Diffraction of Hankel Beams, Marcelino Anguiano-Morales, M. Maribel Méndez-Otero, M. David Iturbe-Castillo, Sabino Chávez-Cerda; Inst. Nacional de Astrofisica, Óptica y Electrònica, Mexico. We investigate the diffraction of the two distinct Hankel beams by an obstruction placed at different positions of their symmetry axis. Due to their convex and concave conical phases the respective diffracted patterns differ substantially.

#### JSuA37

A Novel Approach to Generating Extended Depth of Focus Beams Using a Phase Mask, Farnaz Massoumian, Davoid a Shamsi, Hamid Bazargan; Sharif Univ. of Technology, Iran. We present a novel method in which a phase mask is used to modulate a laser beam in order to produce a large extension in the focal depth at the focus of a lens.

#### JSuA38

Characterization of Subwavelength-Scale Marginal Roughness from Far-Field Irradiance, Jyh-Long Chern, Shu-Chun Chu; Dept. of Photonics, IEO, Taiwan. A constructed-aperture approach is proposed to measure marginal roughness by far-field irradiance. It is numerically shown that spatial profile could be retrieved with an error less than 3%, even its variation is in subwavelength scale.

#### JSuA39

Speckle in a 4F Optical System, Nienan Chang, Nicholas George; Inst. of Optics, Univ. of Rochester, USA. We find that the space-invariant form of 4F processors makes it a convenient configuration to study various aspect of speckle. We show space, wavelength, and aperture-shape dependence of speckle generated by thin and thick diffusers.

#### JSuA40

Angular Spectrum Representation for Partially Coherent Beams in Turbulence, Greg Gbur<sup>3</sup>, Olga Korotkova<sup>2</sup>,<sup>1</sup>Univ. of North Carolina at Charlotte, USA, <sup>2</sup>Univ. of Rochester, USA. An angular spectrum representation is applied for a description of beamlike fields of arbitrary intensity profile and coherence properties propagating through atmospheric turbulence. The new method is illustrated by examples.

#### OPTICS IN BIOLOGY AND MEDICINE POSTERS

#### JSuA41

Schlieren Imaging of Salt Concentration Gradients around a KDP Crystal Growing from its Aqueous Solution, Krishnamurthy Muralidhar, Atul Srivastava, Pradipta K. Panigrahi; Indian Inst. of Technology Kanpur, India. Concentration gradients around a KDP crystal growing from its aqueous solution are measured using laser-schlieren technique. The 3D field is determined using an algebraic reconstruction algorithm. Gradients on crystal faces correlate with their growth rates.

#### JSuA42

Satellital Type Remote Sensing Detector, Javier Sánchez-Mondragón<sup>1,2</sup>, Kurt B. Wolf', Miguel Torres-Cisneros<sup>4</sup>, Margatin Tecpoyotl-Torres<sup>2</sup>, Jesue Escobedo-Alatorre<sup>2</sup>, Darío Gómez-García<sup>5</sup>, Aurelio A. Heredia-Jiménez<sup>6</sup>; <sup>1</sup>INAOE, Mexico, <sup>2</sup>UAEM, Mexico, <sup>3</sup>Ctr. de Ciencias Físicas, UNAM, Mexico, <sup>4</sup>Univ. of Guanajuato, Mexico <sup>5</sup>Univ. valle Mexico, Mexico, <sup>6</sup>Univ. Popular Autònoma del Estado de Puebla, Mexico. The equidistant detector distribution on a circular path is quite convenient for detection, but should be related with an spherical description and this is the object of this work.

#### OPTICS IN INFORMATION SCIENCE POSTERS

#### JSuA43

Galleria Lobby

Joint

JSuA • Welcome Reception and Joint FiO/LS Poster Session I—Continued

Generation of Hyperbolic Beam, Rijuparna Chakraborty<sup>1</sup>, Sendhil S. Raja<sup>2</sup>, Ajay Ghosh<sup>1</sup>; <sup>1</sup>Univ. of Calcutta, India, <sup>2</sup>Raja Ramanna Ctr. for Advanced Technology, India. Propagation invariant hyperbolic beam, with and without optical vortex, is produced using Fourier-transform holography, which keeps its shape unchanged up to 45cm. Bessel function with arguments having hyperbolic locus are used to generate the mask.

#### JSuA44

Precise Phase-Contrast Image Using In-Line Phase-Shifting Digital Holographic Microscopy, Jeon Woong Kang, Chung Ki Hong; Pohang Univ. of Science and Technology, Republic of Korea. An in-line phase-shifting digital holographic microscopy was used to measure the three dimensional shapes of living fibroblast cell and micro Fresnel lens. The lateral and axial resolutions of the system were superior to off-axis systems.

### JSuA45

Generation of Incomplete Annular Beam, Rijuparna Chakraborty, Ajay Ghosh; Univ. of Calcutta, India. Diffraction-free incomplete annular beam is produced using destructive interference between two modified and unmodified annular beams, where modification is done on its pitch using modulo operation. The holographically generated beam remains unchanged up to 1.5cm.

Dependent Secret Key Sharing Scheme for Optical Image Verification, Hsuan Ting Chang', Chao-Ching Chen<sup>1</sup>, Chia-Hung Yeh<sup>2</sup>; 'Dept. of Electrical Engineering, Natl. Yunlin Univ. of Science and Technology, Taiwan, <sup>2</sup>Dept. of Computer Science and Information Engineering, Natl. Don Hwa Univ., Taiwan. A novel scheme that three images can be independently reconstructed by any two of three determined two-dimensional signals is proposed. It can be referred to as a special case of the visual secret sharing method.

#### JSuA47

JSuA46

Real-Time Characterization of the Recording Processes in Self-Developing Photopolymer Materials, Milan Kvetori', Jan Mihalik', Pavel Fiala', Antonin Havranek'; 'Czech Technical Univ. in Prague, Czech Republic, <sup>2</sup>Charles Univ., Czech Republic, Self-developing ability of the photopolymer holographic recording materials allows real-time characterization of the recording processes running during exposition. Mechanisms of diffraction grating formation and photopolymerization are studied and optimum response is investigated.

#### JSuA48

Design of Rotationally Symmetric Diffractive Beam Shapers Using IFTA, Ondrej Komenda, Marek Skeren; Czech Technical Univ., Czech Republic. Design of rotationally symmetric synthetic diffractive elements is observed on the base of the iterative Fourier transform algorithm and discrete Hankel transform. New approaches to the iterative loop are presented with considerable improvement of quality.

#### JSuA49

Fiber Optic Temperature Sensor Based On Surface Plasmon Resonance, Banshi D. Gupta, Anuj K. Sharma; Dept. of Physics, Indian Inst. of Technology Delhi, India. A fiber optic temperature sensor based on surface plasmon resonance with gold as metallic layer and TiO<sub>2</sub> as sensing layer is proposed and analyzed theoretically. The effect of fiber parameters on its performance is studied.

#### JSuA50

Three-Dimensional Error Diffusion for Color Halftoning, Eugene K. Ressler, Wenli Huang, Barry L. Shoop; United States Military Acad, USA. The paper presents a three-dimensional interconnect scheme for color halftoning that performs four tasks simultaneously: the first three are to compute good halftones for each primaries and the fourth is to minimize frequency-weighted luminosity error.

#### JSuA51

Fast Algorithm for Computational Imaging with Partially Coherent Illumination, Andrey S. Ostrovsky; Univ. Autonoma de Puebla, Mexico. The fast algorithm for calculating the image in optical system with partially coherent illumination is proposed. The algorithm is based on the coherent-mode representation of crossspectral density of illumination. An example of computing is given.

#### JSuA52

Image Processing Using Nonlinear Transmission, Chandra S. Yelleswarapu, Devulapalli Vgln Rao; Univ. of Massachusetts at Boston, USA. We demonstrated novel all-optical self-adaptive continuous band-pass spatial filtering system which exploits any nonlinear transmission mechanism. As intensity is increased above threshold, low spatial frequencies are blocked resulting in edge-enhanced images containing high spatial frequencies.

### Galleria Lobby

### Joint

JSuA • Welcome Reception and Joint FiO/LS Poster Session I—Continued

JSuA62

#### JSuA53

Polarization-Sensitive Media for Holographic Data Storage, Barbara N. Kilosanidze, George A. Kakauridze; Inst. of Cybernetics, Georgia. The stable and dynamic polarization-sensitive media for holographic data storage that gives the possibility of obtaining big capacity (up to 1 Terabytes) of recorded and readed information, re-writable, with ultimately low noise are described.

#### JSuA54

Aberration Free Imaging via Speckle Pattern Encoding, Eyal Ben-Eliezer, Emanuel Marom, Naim Konforti; Tel Aviv Univ., Israel. Time varying speckle patterns are used to modulate input objects. Proper processing provides not only improved resolution, but also aberration correction, such as misfocus. Computer simulations as well as experimental results will be presented.

#### **PHOTONICS POSTERS**

#### JSuA55

Raman Amplification Applied to CWDM Systems, Meire Fugihara, Armando Nolasco Pinto; Inst. of Telecommunications, Univ. of Aveiro, Portugal. We model a Raman amplifier suitable for Coarse Wavelength Division Multiplexing (CWDM). Comparisons with laboratorial results show good agreement. Our model achieves an amplification window greater than 80nm, suitable for a four channel CWDM system.

#### JSuA56

Pattern-Dependence Suppression at 0.1 THz Repetition Rate Using the Two-Photon Absorption in Semiconductor Optical Amplifiers, Claudio Crognale', Stefano Caputo'; <sup>1</sup>TechnoLabs S.p.A., Italy, <sup>2</sup>SMD Elettronica, Italy. We numerically demonstrate that a proper management of the Two-Photon Absorption and the nonlinear optical gain saturation in a SOA-based pump-probe scheme can produce an inverted output probe pattern without any relevant pattern-dependence.

#### JSuA57

A Single-Frequency, 2-cm, Yb-doped Silica Fiber Laser, Weihua Guan, John R. Marciante; Lab for Laser Energetics and the Inst. of Optics, Univ. of Rochester, USA. A single-frequency, 2-cm, ytterbium-doped silica fiber laser has been demonstrated with an output power of 35 mW and sidemode suppression ratio greater than 25 dB. The optical signal-to-noise ratio is greater than 65 dB.

#### JSuA58

Ferroelectric Photonic Crystals Based on the Porous-Silicon Templates, Fedor Sychev, Irina Kolmychek, Tatyana Murzina, Oleg Aktsipetrov; Moscow State Univ, Russian Federation. One-dimensional photonic microcavities containing sodium nitrite are designed and studied by reflectance spectroscopy and secondharmonic generation spectroscopy. SHG enhancement and ferroelectric phase transition by the SHG method are observed.

#### JSuA59

Nonlinearity Cancellation: Experimental Demonstration of Two New Techniques Based on Optical Phase Conjugation, Paolo Minzioni<sup>1</sup>, Ilaria Cristiani<sup>1</sup>, Vittorio Degiorgio<sup>1</sup>, Lucia Marazzi<sup>2</sup>, Mario Martinelli<sup>2,3</sup>, Carsten Langrock<sup>4</sup>, Martin M. Fejer<sup>4</sup>; <sup>1</sup>CNISM and Univ. of Pavia, Italy, <sup>2</sup>CoreCom, Italy, <sup>3</sup>Politecnico di Milano, Italy, 4 Edward Ginzton Lab, Stanford Univ., USA. We experimentally demonstrate two simple techniques, based on a modified phase conjugation setup, that allow obtaining nonlinearity compensation even in an embedded link with asymmetrical power profiles. These techniques are particularly well-suited for system upgrade.

#### JSuA60

Particle Self-Organizing in Non-Diffracting Laser Beams, Vitězslav Karásek<sup>1</sup>, Veneranda Garcés-Chávez<sup>2</sup>, Tomáš Čižmár<sup>1</sup>, Kishan Dholakia<sup>2</sup>, Pavel Zemánek<sup>1</sup>; Inst. of Scientific Instruments, Czech Republic, <sup>2</sup>School of Physics and Astronomy, Univ. of St. Andrews, UK. We present results of numerical and experimental studies of the particles self-organizing in non-diffracting laser beams. We focus on two and more spheres placed even off-axis.

#### JSuA61

Flame Hydrolysis Deposition of Glass on Silicon with Porous Silicon Sacrificial Membranes, Jian Li, Hejun Yao, Zhixin Zhang; Natl. Inst. of Metrology (NIM), China. This paper shows how the partly-oxidized porous silicon sacrificial layer can be used to compensate the coefficient of thermal expansion difference between the SiO<sub>2</sub> layer and the Si substrate layer fabricated by the FHD method.

#### Compact, Simple Tuneable Mechanism for Fibre Lasers, Alejandro Martinez-Rios', R. Selvas-Aguilar', I. Torres-Gomez', D. A. May-Arrioja', G. Anzueto-Sanchez', J. J. Sánchez-Mondragron<sup>3</sup>; <sup>1</sup>Ctr. de Investigaciones en Optica, Mexico, <sup>2</sup>Facultad de Ciencias Físico Matemáticas, Mexico, <sup>3</sup>INAOE, Mexico. A simple tuning-mechanism for an ytterbium-doped fibre laser is implemented. Based on the wavelength-dependence of the re-imaging distance that occurs in multimode-fi-

ing distance that occurs in multimode-fibre, a fibre-gripper is fabricated to provide automatic-alignment of the multimode-fibre and a fibre-mirror.

#### QUANTUM ELECTRONICS POSTERS

#### JSuA63

Generating Entanglement via Interaction of Coupled Quantum Dots with a Quantized Field, Arnab Mitra<sup>1</sup>, Daniel Erensol<sup>2</sup>, Reeta Vyas<sup>1</sup>, <sup>1</sup>Univ. of Arkansas, USA, <sup>2</sup>Middle Tennessee State Univ., USA. We discuss the possibility of generating entanglement in coupled quantum dots interacting with a quantized field by studying the evolution of entanglement of formation when the dots are initially in a state with zero entanglement.

#### JSuA64

Controlling Two-Photon Excited Fluorescence in Perylene Derivatives via Femtosecond Pulses, Daniel L. da Silva, Lino Misoguti, Cleber R. Mendonça; Univ. de São Paulo, Brazil. We present results on the control of two-photon excited fluorescence with femtosecond pulses in perylene derivatives. The pulses were chirped and optimized via spectral shaping in a closed-loop evolutionary algorithm.

Study of Two-Photon Excited Fluorescence in MEH-PPV, Paulo H. D. Ferreira, Daniel L. Silva, Lino Misoguti, Cleber R. Mendonça; Inst. de Física de São Carlos, Brazil. The two-photon excited fluorescence of MEH-PPV was measured using femtosecond laser pulses. We carried out intensity and fluorescence spectrum measurements as a function of the ultrashort pulse shape.

#### JSuA66

JSuA65

Four-Wave Mixing in Colloidal Media, Carlos Lopez-Mariscal<sup>1</sup>, Julio C. Gutiérrez-Vega<sup>1</sup>, David McGloin<sup>2</sup>, Kishan Dholakia<sup>2</sup>; <sup>1</sup>Photonics and Mathematical Optics Group, Mexico, <sup>2</sup>Univ. of St Andrews, UK. Degenerate four wave mixing and phase conjugation in a colloidal crystal are demonstrated using an artificial structure formed by the ordered arrangement of dielectric particles in a colloidal suspension as the nonlinear medium

#### JSuA67

Second- and Third-Harmonic Generation Enhancement in Three-Dimensional Photonic Crystals, Irina V. Soboleva, Sergey A. Sergein, Andrey A. Fedyanin, Oleg A. Aktsipetrov; Quantum Electronic Div., Physics Dept., M.V. Lomonosov Moscow State Univ, Russian Federation. The second- and third-harmonics enhancement and nonlinear diffraction are detected in three-dimensional photonic crystals of artificial opals at the photonic band gap edge due to fulfillment of phase matching condition. cesses in Yb-Doped Sc<sub>2</sub>O<sub>3</sub> Transparent Ceramics, Voicu Lupei<sup>1</sup>, Aurelia Lupei<sup>1</sup>, Cristina Gheorghe<sup>1</sup>, Georges Boulon<sup>2</sup>, Anis Jouin<sup>2</sup>; <sup>1</sup>Inst. of Atomic Physics, Romania, <sup>2</sup>Universite Claude Bernard, France, <sup>3</sup>Univ Claude Bernard, France. High-resolution spectroscopic investigation and the cooperative absorption and emission at high concentrations of Yb doped Sc<sub>2</sub>O<sub>3</sub> transparent ceramics indicates that Yb<sup>3+</sup> ions occupy at random the sites of C<sub>2</sub> and C<sub>31</sub> symmetry without obvious clustering.

Single Ion and Cooperative Optical Pro-

#### JSuA69

JSuA68

Coherent Generation of Short Terahertz Pulses in Doped Optical Crystals, Elena A. Kuznetsova, Yuri V. Rostovtsev, Nikolai G. Kalugin, Roman L. Kolesov, Olga Kocharovskaya, Marlan O. Scully; Dept. of Physics, Texas A&M Univ., USA. We show that a coherently driven solid state medium can produce short pulses of THz radiation. Ruby can generate THz pulses with energy hundreds pJ - nJ at room temperature with ps pulse durations.

#### JSuA70

Evolution of Broadband Spectrum Generation and Stimulated Raman Scattering from Nanosecond Pump Pulses in Single-Mode Optical Fiber, Roberto Rojas-Laguna<sup>1</sup>, Julian Moises Estudillo-Ayala<sup>1</sup>, Jaime Gutiérrez-Gutiérrez<sup>2</sup>, Evgeny A. Kuzin<sup>2</sup>, Baldemar Ibarra-Escamilla<sup>2</sup>, Joseph W. Haus<sup>3</sup>; <sup>1</sup>Univ. de Guanajuato, Mexico, <sup>2</sup>Inst. Nacional de Astrofisica Optica y Electronica, Mexico, <sup>3</sup>Univ. of Dayton, USA. At pumping of a standard fiber by an amplified directly modulated DFB laser the leading part of the pulse generates a broadband spectrum while the plateau causes the Raman amplification resulting in flat spectrum.

## Galleria Lobby

### Joint

JSuA • Welcome Reception and Joint Fi0/LS Poster Session I—Continued

#### JSuA71

Coherence Transfer for the Polarization Dependent Four Wave Mixing Quantum Beats in Semiconductors, Wenfeng Wang<sup>1,2</sup>, Klaas Allaart<sup>1,2</sup>, Daan Lenstra<sup>1,2</sup>; <sup>1</sup>Vrije Univ. Amsterdam, Netherlands, <sup>2</sup>CO-BRA, Eindhoven Univ. of Technology, The Netherlands. We report an alternative explanation for the pump-probe polarization related quantum beats in a bulk semiconductor, which reproduces experimental observations well but without the requirement of bi-exciton states.

#### VISION AND COLOR POSTERS

#### JSuA72

A Mathematical and Experimental Simulation of Haidinger's Brushes, Mark D. Rothmayer', Wolfgang Dultz', Dennis A. Tierney', Heidrum Schmitzer'; 'Xavier Univ, USA, <sup>2</sup>Goethe Univ, Germany. Haidinger's brushes are the perception of polarized light with the unaided eye. We experimentally confirmed a computer model of Haidinger's brushes, extended the empirical findings, and modeled the percept using the Poincare sphere. Human Visual Sensitivity Curve Using a Diffraction Model, V. Vijayakumar, C. Eswaran; Multimedia Univ., Malaysia. In this paper we propose a diffraction-based model to explain the visual sensitivity curve in human vision. The model can also be extended to include color discrimination in the eve.

JSuA73

#### JSuA74

Equivalent Sine-Wave Response of Periodic Targets in Incoherent Light for Human Eye in the Presence of Stiles-Crawford Effect of the First Kind, Pronab Mondal, Sumit Ghosh; Indian Student Chapter of Optical Society of America (ISCOSA), India. The equivalent incoherent sine-wave response for other types of periodic targets for all transmitted spatial frequencies for human eye in the presence of Stiles-Crawford effect of the first kind have been determined analytically.

7:30 p.m.-8:30 p.m. OSA Division and Technical Group Meetings

NOTES

## Lilac Ballroom

### Joint

8:00 a.m.-9:50 a.m. JMA • Joint FiO/LS Plenary Session and Awards Ceremony, Part I: OSA/APS Awards

### Schawlow Prize Lecture:

Mapping Attosecond Science onto Electron Interferometry Paul Corkum, Natl. Res. Council, Canada

Ives Medal Address: Femtosecond Optics: More Than Just Really Fast Erich. P. Ippen, MIT, USA

## Hyatt Grand Ballroom E/F

### 0F&T

### 8:00 a.m.-9:45 a.m.

#### **OFMA • Space Optics: Fabrication Solutions for an Extreme Environment**

Howard J. Wood, III; NASA Goddard Space Flight Ctr., USA, Presider

### OFMA1 • 8:00 a.m. Invited

Fabrication of Extremely Lightweight Mirrors, William Zhang; NASA Goddard Space Flight Ctr., USA. I will report on the development of using a thermal glass forming technique to make extremely lightweight and extremely aspherical mirrors. I will speak on its applications for both space and ground based telescopes.

#### OFMA2 • 8:30 a.m. Invited

Optical Fabrication of the James Webb Space Telescope Primary Mirror, Glen Cole<sup>1</sup>, Robert Garfield<sup>1</sup>, Tracy Peters<sup>1</sup>, Wendell Wolff<sup>1</sup>, Robert Bernier<sup>1</sup>, Craig Kiikka<sup>1</sup>, Taha Nassar<sup>1</sup>, John Kincade<sup>1</sup>, Tony Hull<sup>1</sup>, Ben Gallagher<sup>2</sup>, Robert J. Brown<sup>2</sup>, Andrew McKay<sup>3</sup>, Lester M. Cohen<sup>4</sup>; <sup>1</sup>Tinsley Labs Inc., USA, <sup>2</sup>Ball Aerospace & Technologies, USA, <sup>3</sup>Northrop Grumman Space Technology, USA, <sup>4</sup>Smithsonian Astrophysical Observatory, USA. An overview of the JWST mirror segment fabrication at Tinsley will be presented. The 18 JWST primary mirror segments are lightweighted 1.3m flat-to-flat Beryllium hexagonal substrates.

### OFMA3 • 9:00 a.m. Invited

Large Aspheric Mirror Fabrication and Testing at CIOMP, Xue-Jun Zhang; CIOMP, China. The Intent of this paper is to review the technology developments regarding to large aspheric mirrors fabrication and testing at Changchun Institute of Optics and Fine Mechanics and Physics (CIOMP).

#### OFMA4 • 9:30 a.m.

Mirror Technology Roadmap, H. Philip Stahl; NASA, USA. NASA's Mirror Technology Roadmap identifies specific capabilities requiring significant advances in optical fabrication and testing to enable the next generation of large-aperture space telescopes for astronomy and Earth science missions ranging from x-ray to infrared.

### 9:50 a.m.-10:20 a.m. Coffee Break, Lilac Ballroom Foyer

9:45 a.m.-10:30 a.m. Coffee Break, Hyatt Grand Ballroom G

10:20 a.m.–11:10 a.m. JMB • Joint FiO/LS Plenary Session and Awards Ceremony, Part II: The Energy Problem and What We Can Do about It

Steven Chu, Lawrence Berkeley Natl. Lab, USA

### 11:10 a.m.-12:00 p.m. JMC • Joint FiO/LS Plenary Session and Awards Ceremony, Part III: Optics Meets Alzheimer's Disease: Seeing the Way to a Cure Lee E. Goldstein, Harvard Medical School, USA

### 10:30 a.m.–12:15 p.m. OFMB • Advances in Optics Fabrication

Oliver Fähnle; Fisba Optik AG, Switzerland, Presider

### OFMB1 • 10:30 a.m. Invited

Reactive Atom Plasma Processing for Lightweight SiC Mirrors, Peter Fiske, Yogesh Verma, Andrew Chang, Nick Lyford, Jude Kelley, Phil Sommer, Ning Li, Kurt Pang, George Gardopee, Tom Kyler, John Berrett; RAPT Industries, Inc., USA. Reactive Atom Plasma (RAP) is a plasma-based tool for rapid damage-free shaping of optical surfaces. We discuss our success rapidly shaping and finishing advanced lightweight SiC mirrors using an integrated manufacturing process that includes RAP.

### OFMB2 • 11:00 a.m. Invited

Elastic Emission Machining for the Fabrication of X-Ray and EUV Mirrors, Kazuto Yamauchi; Osaka Univ., Japan. No abstract available.

### OFMB3 • 11:30 a.m. Invited

New Lightweight, Low Cost, Replicated Glass Mirrors for Astronomical Telescopes, David Strafford; ITT, USA. Corrugated mirrors are a new technology for rapid fabrication large volumes of lightweight mirror segments at low cost. These mirrors have high performance, low mass and can produced with a replicated optical surface.

#### OFMB4 • 12:00 p.m.

Jet Finishing of Novel Optic Designs, Aric Shorey, William Kordonski, Justin Tracy, Marc Tricard; QED Technologies Inc, USA. Manufacturing challenges become great as optic designs trend towards increasing aspheric departure and freeform shapes. Magnetorheological Jet (MR Jet™) finishing provides a versatile polishing processes capable of achieving high precision on next generation optic designs.

## **Riverside Court**

### Laser Science

12:00 p.m.-2:00 p.m.

Interferometric Measurement of Glass-

Gel Boundary Reflectance, Shiguang

Wang, Maria Robinson, Michael Kuechel;

Zygo Corp., USA. Details are described for

measuring reflectance of Fused-Silica-

Sub-Lux-Gel boundary reflectance. Based

on two beam interference, the method is

sensitive yet easy to use. Average reflec-

LMA • Symposium on Undergraduate Research Posters

## Grand Ballroom G

### 0F&T

#### 12:30 p.m.-2:00 p.m. **OFMC** • OF&T Main Poster Session

OFMC8 Estimation of Numerical Aperture Effect on the Basis of Measured Pupil Function of Mirau-type Objective, Georgina Beltran, Juan Pablo Padilla-Martinez, Rodolfo Palomino-Merino, Juan Castillo Mixcóatl, Severino Muñoz Aguirre; FCFM-BUAP, Mexico. In the present work there is introduced the fabrication and characterization of a pH sensor based on a multimodal optical fiber that uses a sensing film deposited by the Sol-Gel

### technique. OFMC9

Interferometer Testing Using Subaperture Stitching Test for a 1.8 Meters Paraboloid Segmented Mirror, Maximino Avendaño-Aleio, Manuel Campos-Garcia, Rufino Díaz-Uribe; Univ. Nacional Autónoma de México, Mexico. We explore different tilted null screens for a better alignment and centroid evaluation in the test of an off-axis surface. Drop shaped spots are used, on both radial and rectangular arrays.

#### OFMC10

Optical Test System for Reflective Electro-Optical Adaptive Micro-Device Phase Measurement, Charles Klinger; Optimax Systems Inc., USA. The concept for polishing optical elements with a process called VIBE is presented. Application to non uniformly sloped optics such as aspheric shapes is detailed. A few technical challenges to be overcome are outlined.

#### OFMC11

Automated Hilger-Chance Refractometer for Index Measurement of Liquids,

Victor Genberg, Gregory Michels, Keith Doyle, Gary Bisson; Sigmadyne, Inc., USA. SigFit, a general tool for the design and analysis of stressed optic polishing is presented. SigFit will determine the number, location, and stroke magnitude for actuators for minimum surface error.

#### OFMC12

Optical Fiber pH Sensor Using Sol-Gel Deposited TiO<sub>2</sub> Film Doped with Organic Dyes, Robert E. Parks; Optical Perspectives Group, LLC, USA. The random ball test for calibrating interferometer transmission spheres1 was reported about 8 years ago but there did not appear to be an ideal ball. Now, nearly ideal balls are available.

#### OFMC13

Tilted Null Screens with Drop Shaped Spots: Radial and Square Arrays, Martin Amberg<sup>1</sup>, A. Oeder<sup>1</sup>, P. J. W. Hands<sup>2</sup>, G. Love<sup>2</sup>, S. Sinzinger<sup>1</sup>; <sup>1</sup>TU Ilmenau, Germany, <sup>2</sup>Univ. of Durham, United Kingdom. Planar optical systems are well suited for various applications, such as optical interconnects and security devices. We demonstrate dynamic or adaptive functionality of such microoptical systems through the integration of modal liquid crystal-devices.

OFMC2 Vibe: A New Process For High Speed Polishing Of Optical Elements, Juan J. Sánchez Escobar<sup>1</sup>, Javier Salinas Luna<sup>2</sup>; <sup>1</sup>Ceti, Mexico, <sup>2</sup>CCMC, Mexico. A method based on a hybrid genetic algorithm is proposed to obtain the wavefront aberrations of a real interferogram.

tance is 2.3E-05.

#### OFMC3

OFMC1

A General Tool for the Design and Analysis of Stressed Optic Polishing, Ulf Griesmann, Quandou Wang, Johannes Soons; NIST, USA. Three-flat tests are measurement procedures to separate errors in the interferometer reference wavefront from errors due to the test part surface. We present a comparison of several three-flat test algorithms.

#### OFMC4

A Practical Implementation of the Random Ball Test, Takuma Doi<sup>1</sup>, Tomizo Kurosawa<sup>2</sup>, Takeshi Hatsuzawa<sup>3</sup>; <sup>1</sup>Natl. Metrology Inst. of Japan(NMIJ), Natl. Inst. of Advanced Industrial Science and Technology (AIST), Japan, <sup>2</sup>Japan Quality Assurance Organization, Japan, <sup>3</sup>Precision and Intelligence Lab, Tokyo Inst. of Technology, Japan. Effect of numerical aperture is theoretically estimated on the basis of the measured pupil function of Mirau-type objective. The discrepancies of numerical aperture factor between theoretical calculations and measured values are less than 0.6%.

OFMC6

OFMC7

Obtaining the Phase of a Real Interfero-

gram by Use of a Hybrid Genetic Algo-

rithm, Dale E. Ewbank; Rochester Inst. of

Technology, USA. A system to measure

phase for reflective electro-optical micro-

devices at visible wavelengths was devel-

oped. Relative phase versus voltage is re-

quired for control design of devices

utilizing electro-optic materials such as

A Comparison of Three-Flat Tests, Bruce

M. Pixton, John E. Greivenkamp; Univ. of

Arizona, USA. A method for automating

refractive index measurements of liquids

has been implemented on a Hilger-

Chance refractometer. A beam angle sen-

sor using a position-sensitive detector

enables automated determination of

angles usually obtained by visual reading.

polymer dispersed liquid crystals.

#### OFMC5

Tuneable Planar Integrated Optical Systems, Adriana Nava-Vega<sup>1</sup>, Luis Salas<sup>2</sup>, Esteban Luna<sup>2</sup>, Alejandro Cornejo-Rodriguez3; 1 Univ. Autonoma de Baja California, Facultad de Ciencias Químicas e Ingenieria, Mexico, <sup>2</sup>Observatorio Astronomico Nacional de San Pedro Martir, Insituto de Astronomia, Univ. Nacional Autonoma de Mexico, Mexico, 3INAOE, Mexico. It is testing a paraboloid off axis surface with numerical simulations of interferograms, we proposed to apply a correlacion algorithm to recover the phase and evaluate the whole surface with sections by subaperture stitching test.

### 69

Highland A	Highland B	Highland C	Highland D	Highland E	Highland F
Frontiers in Optics	Laser Science		Frontiers	s in Optics	
1:30 p.m.–3:15 p.m. FMA • Photonic Metamaterials I Vladimir M. Shalaev; Purdue Univ., USA, Presider	2:00 p.m.–3:30 p.m. LMB • Symposium on Undergraduate Research I	1:30 p.m.–3:15 p.m. FMB • Computational Imaging I Joseph N. Mait; ARL, USA, Presider	1:30 p.m3:15 p.m. FMC • Diffractive Micro- and Nanostructures for Sensing and Information Processing I Thomas J. Suleski; Univ. of North Carolina at Charlotte, USA, Presider	1:30 p.m.–3:15 p.m. FMD • Advanced Transmission and Impairments Reinhold Ludwig; Heinrich- Hertz-Inst., Germany, Presider	<b>1:30 p.m.–3:00 p.m.</b> <b>FME • Coherent and</b> <b>Quantum Optics in Fibers I</b> <i>Colin J. McKinstrie; Lucent</i> <i>Technologies, USA, Presider</i>

70



quencies, the basis for negative-index materials. We review this emerging field.



Martin Wegener obtained his Ph.D. from the Johann Wolfgang Goethe Universität

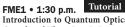
FMB1 • 1:30 p.m. Invited Compressive Sampling in Spectral Imaging Systems, David Brady; Duke Univ., USA. Optical prefilters shape the analogdigital interface in imaging systems to implement generalized spatio-spectral sampling. The Duke Imaging and Spectroscopy Program explores generalized sampling systems, this talk focuses specifically on spectral encoding for compressive spatial imaging.

FMC1 • 1:30 p.m. Invited Modulated Optical Crystals as Computer-Generated Volume Holograms, Rafael Piestun; Univ. of Colorado at Boulder, USA. The optical properties of modulated three-dimensional periodic structures are studied and different encoding techniques are proposed. The structures are fabricated using femtosecond laser pulses to modify the refractive index in the volume of dielectric materials.

#### FMD1 • 1:30 p.m.

Broadband Polarization Mode Dispersion Measurement via Spectral Polarimetry, Li Xu, Shawn X. Wang, Andrew M. Weiner; School of Electrical and Computer Engineering, Purdue Univ., USA. We demonstrate a technique for broadband Polarization Mode Dispersion (PMD) measurement via spectral polarimetry, which allows PMD monitoring on millisecond scale.

FMD2 • 1:45 p.m. Invited Electronic Compensation of Linear and Nonlinear Impairments in Phase-Modulated Systems, Keang-Po Ho1, Joseph M. Kahn2; 1SiBEAM, USA, 2Stanford Univ., USA. Chromatic dispersion and PMD can be compensated using linear feedforward equalizer with or without DFE. Correlated to the received intensity, nonlinear phase noise can be compensated by combining the received phase with the received intensity.



Introduction to Quantum Optics in Crystals and Fibers, Peter D. Drummond, J. Corney; ARC Ctr. for Quantum-Atom Optics, Univ. of Queensland, Australia. Experiments with lasers can explore quantum effects in radically new environments. This tutorial explains simple quantum theories and phase-space methods used to describe such nonlinear dispersive media, including optical waveguides, fibres and crystals.



Peter Dummond was educated at the Universities of Auckland and Waikato in

Highland G	Highland H	Highland J	Highland K	Hyatt Grand Ballroom E/F	Hyatt Regency Ballroom A/B
Frontiers	in Optics	Laser S	Science	OF&T	OPE
1:30 p.m.–2:45 p.m. FMF • Image-Based Wavefront Sensing I Bruce Dean; NASA, Goddard Space Flight Ctr., USA, Presider	1:00 p.m.–3:30 p.m. FMG • Advances in Instrumentation for High- Resolution Retinal Imaging I David Williams; Univ. of Rochester, USA, Presider	1:30 p.m.–3:15 p.m. LMC • Quantum Degenerate Gases I Kristian Helmerson; NIST, USA, Presider	1:30 p.m.–3:15 p.m. LMD • Optics in Soft Condensed Matter Physics I Arjun Yodh; Univ. of Pennsylvania, USA, Presider	<b>1:30 p.m.–3:15 p.m.</b> <b>OFMD • Micro-Optics and</b> <b>Integrated Optics</b> Angela Davies; Univ. of North Carolina at Charlotte, USA, Presider	<b>1:30 p.m.–3:15 p.m.</b> <b>OPMA • Light Emission I</b> <i>Presider to Be Announced</i>
	FMG1 • 1:00 p.m. Invited MEMS-Based Adaptive-Optics Scan- ning Laser Ophthalmoscope, Yuhua Zhang', Jacque L. Duncan <sup>2</sup> , Brandon Lujar <sup>2</sup> , Austin Roorda'; <sup>1</sup> School of Optom- etry, Univ. of California, Berkeley, USA, <sup>2</sup> Ophthalmology Dept., Univ. of California,San Francisco, USA. We devel- oped a clinically deployable adaptive op- tics (AO) scanning laser ophthalmoscope (AOSLO) using a micro-electro-mechani- cal (MEMS) deformable mirror and low coherent light sources. We investigated retina microstructure in retinal degenera- tion patients with high resolution.				
FMF1 • 1:30 p.m. Invited Robust Wavefront Sensing and Control for Space-Borne Imaging Interferom- etry and Coronagraphy, <i>Richard Lyon</i> ; <i>NASA Goddart Space Flight Ctr.</i> , USA. An overview of image-based wavefront sens- ing and control, relevant to NASA, from Hubble Space Telescope to the James Webb Space Telescope and future pro- posed imaging interferometry and coronagraphic missions is given.	FMG2 • 1:30 p.m. Invited Adaptive Optics High-Resolution Reti- nal Imaging, Donald T. Miller; School of Optometry, Indiana Univ., USA. Adaptive optics cameras based on flood illumina- tion and optical coherence tomography have been developed and applied to im- aging the cellular retina. The cameras have led to new insights into the optical prop- erties of photoreceptor cells.	LMC1 • 1:30 p.m. Invited Fermionic Superfluidity with Inbalanced Spin Populations, Christian H. Schunck, Martin W. Zwierlein, André Schirotzek, Yong-il Shin, Wolfgang Ketterle; MIT, USA. Superfluidity in a two-state mixture of ultracold fermionic atoms with imbalanced state populations is es- tablished. This relates to the long-stand- ing debate about the nature of the super- fluid state in Fermi systems.	<b>LMD1 • 1:30 p.m.</b> Invited Surmounting Barriers: The Benefit of Hydrodynamic Interactions, Clemens Bechinger; Univ. Stuttgart, Germany. We investigate the properties of colloidal par- ticles driven along a toroidal trap. Due to hydrodynamic interactions amongst the particles, this leads to a rather surprising collective behavior which is experimen- tally and theoretically investigated.	OFMD1 • 1:30 p.m. Invited The European Network of Excellence in Micro-Optics (NEMO), Hugo Thienpont <sup>1</sup> , Jürgen Van Erps <sup>1</sup> , Malgorzata Kujawinska <sup>2</sup> , Jürgen Mohr <sup>3</sup> , <sup>1</sup> Vrije Univ. Brussel, Belgium, <sup>2</sup> Inst. of Micromechanics and Photonics, Warsaw Univ. of Technol- ogy, Poland, <sup>3</sup> Inst. fur Mikrostruk- turtechnik, Forschungszentrum Karlsruhe, Germany. We highlight the joint strategy of 30 partners, who teamed up in a Euro- pean Network of Excellence to structure and integrate their efforts in the multidisciplinary domain of micro-op- tics, the key-link between photonics and nano-electronics.	OPMA1 • 1:30 p.m. Plenary OLEDs/Organic Solar Cells, Ching Tang; Kodak, USA. No abstract available.
				FIU/LS/OF&T/OPE	E 2006 Conference Program

Highland A	Highland B	Highland C	Highland D	Highland E	Highland F
Frontiers in Optics	Laser Science		Frontiers	in Optics	
FMA • Photonic Metamaterials I— Continued	LMB • Symposium on Undergraduate Research I—Continued	FMB • Computational Imaging I—Continued	FMC • Diffractive Micro- and Nanostructures for Sensing and Information Processing I—Continued	FMD • Advanced Transmission and Impairments—Continued	FME • Coherent and Quantum Optics in Fibers I—Continued
zu Frankfurt am Main in 1987. From 1988 to 1990 he was a postdoc at AT&T Bell Laboratories in New Jersey (USA) and from 1990 to 1995 C3 professor at the Universität Dortmund. Since 1995 he has been C4 professor at the Institut für Angewandte Physik of the Universität Karlsruhe (TH), and since 2001 he has also been a group leader at the Forschungszentrum Karlsruhe and the coordinator of the DFG-Center for Func- tional Nanostructures, one of six centers of excellence funded by the Deutsche Forschungsgemeinschaft (DFG) in Ger- many. His current research interests in- clude three-dimensional photonic crys- tals, optical near-field spectroscopy and microscopy, nano-photonics, bio- photonics, and photonic metamaterials. He has obtained various awards and hon- ors. For example, regarding photonic metamaterials, he was awarded the Euro- pean Union René Descartes Award 2005 for cooperative research (together with Ekmel Ozbay, John Pendry, David Smith, and Costas Soukoulis), the Research Award of the State of Baden- Württemberg 2005, and the international Carl Zeiss Research Award 2006 (together with Kurt Busch).		FMB2 • 2:00 p.m. Pushbroom Hyperspectral Imaging Michael E. Gehm, David J. Brady; Duke Univ., USA. We describe a hyperspectral camera which operates by translating a scene across the entrance of a coded aperture spectrometer. This ap- plies a sequence of unique codes to the image, allowing full reconstruction of the datacube.	FMC2 • 2:00 p.m. Distributed Bragg Reflector Design for GaN Based High Brightness LEDs, Dongxue M. Wang, Ian Ferguson, John Buck; Georgia Tech, USA. A model for dis- tributed Bragg Reflector (DBR) is devel- oped. A detailed refractive index calcula- tions for GaN, AIN, AIGaN and InGaN in embedded in this model. It can model and predict DBR performances.		New Zealand, and at Harvard Universit (Boston). He has worked at the Univer sity of Rochester, Auckland University IBM Laboratories (San Jose), NTT Basi Research Labs (Tokyo), and currently i Professor of Theoretical Physics at th University of Queensland (Australia), a well as Node Director of the Australia Centre of Excellence for Quantum-Aton Optics. Drummond developed the firs exact stochastic methods for dealing wit the quantum time-evolution of many body systems in quantum optics and BEC including: fundamental theorems, exac solutions, practical implementations, use ful approximations, numerical algo rithms, and comparisons with experi- ment. His research in quantum optic pioneered the theory of squeezing an EPR effects in parametric amplifiers and in optical fibers. Current work is in th fields of many-body theory as applied to ultra-cold bosons and fermions, as we as to novel features of solitons and quan tum information in atom and optical la sers. This is closely related to tests of quan tum theory, and is carried out i association with experimental groups Potential applications include advance communications, nano-technology, an precision measurements.
<b>FMA2 • 2:15 p.m.</b> Optical "Hyperlens": Imaging in the Far Field Beyond the Diffraction Limit, Zubin Jacob, Leonid V. Alekseyev, Evgenii Narimanov; Princeton Univ., USA. We propose a system for far-field optical im- aging below the diffraction limit. As op- posed to the "superlens" based on nega- tive index materials, our approach allows image magnification and is robust with respect to material losses.		FMB3 • 2:15 p.m. Dual-Disperser Design for Single-Shot Computational Spectral Imaging, Michael E. Gehm, Andrew D. Portnoy, David J. Brady; Duke Univ., USA. We de- scribe a dual-disperser approach to com- putational spectral imaging. This ap- proach enables flexible code design and avoids problems present in single-dis- perser systems. We will report on a pro- totype single-shot spectral imager based on these ideas.	FMC3 • 2:15 p.m. Integration of Eight Different-Period DBRs by Interference Exposure for In- tra-Board WDM Optical Interconnec- tion, Shogo Ura', Takuo Asada', Satoshi Yamaguchi', Kenzo Nishio', Atsushi Horii', Kenji Kintaka'; Kyoto Inst. of Technology, Japan, 'Natl. Inst. of Advanced Industrial Science and Technology, Japan. Partial ex- posure of chirped grating by two-beam interference using cylindrical mirror and multi-slit mask was discussed to integrate different-period DBRs of 0.6 mm length	FMD3 • 2:15 p.m. Invited Synchronous Demodulation of Optical Phase Shift Keying in Coherent Systems with DFB Lasers, <i>Reinhold Noe, Timo</i> <i>Pfau, Univ. Paderborn, Germany.</i> An 18Q digital coherent receiver with feedforward carrier recovery and clock recovery has been realized. QPSK data, currently 1.6 Gb/s over 63 km, is transmitted in real- time with FEC-compatible BER using standard commercial DFB lasers.	FME2 • 2:15 p.m. Demonstrations of Distant and Low Noise Wavelength Conversion by Brag Scattering in a Fiber, Alan H. Gnauck John D. Harvey <sup>7</sup> , Robert M. Jopson <sup>1</sup> , Coh J. McKinstrie <sup>1</sup> , David Méchin <sup>2</sup> , Stoja Radic <sup>2</sup> ; <sup>1</sup> Lucent Technologies, USA, <sup>2</sup> Uni of Auckland, New Zealand, <sup>3</sup> Univ. of Cal fornia at San Diego, USA. Four-wave-mip ing (Bragg scattering) in a fiber has th potential to wavelength-convert (WC signals without adding excess noise. th

different-period DBRs of 0.6 mm length and 80 % efficiency suitable for intraboard WDM optical interconnection.

report efficient WC, with less noise than the corresponding phase-conjugation process, and record WC by 180 nm.

72 FiO/LS/OF&T/OPE 2006 Conference Program

Highland G	Highland H	Highland J	Highland K	Hyatt Grand Ballroom E/F	Hyatt Regency Ballroom A/B
Frontiers	in Optics	Laser S	Science	OF&T	OPE
FMF • Image-Based Wavefront Sensing I— Continued	FMG • Advances in Instrumentation for High- Resolution Retinal Imaging I—Continued	LMC • Quantum Degenerate Gases I— Continued	LMD • Optics in Soft Condensed Matter Physics I—Continued	OFMD • Micro-Optics and Integrated Optics— Continued	OPMA • Light Emission I— Continued
FMF2 • 2:00 p.m. Comparison of Estimation Methods for Field-Dependent Phase Aberrations, Matthew R. Bolcar, James R. Fienup; Inst. of Optics, Univ. of Rochester, USA. Two techniques of multi-field phase retrieval are compared using digital simulations and Fisher Information theoretical meth- ods. Results show solving for phase coef- ficients with explicit field-dependence yields a lower estimation error in the phase retrieval process.	FMG3 • 2:00 p.m. Invited Ultrahigh Resolution, Functional Opti- cal Coherence Tomography, Wolfgang Drexler, Cardiff Univ, UK. Recent devel- opments of optical coherence tomogra- phy enable volumetric cellular level reso- lution, depth resolved functional imaging of the living retina as well as enhanced penetration into the choroid by employ- ing novel wavelength regions.	LMC2 • 2:00 p.m. Invited New States of Matter in Polarized Cold Fermi Atoms, Joseph Carlson, Sanjay Reddy; Los Alamos Natl. Lab, USA. Cold Fermi atoms enable the study of strongly- interacting Fermions where the superfluid gap is comparable to the Fermi energy. New phases of matter can appear when such systems are polarized; we compare calculations with experiments.	LMD2 • 2:00 p.m. Premelting at Defects within Bulk Col- loidal Crystals, Ahmed M. Alsayed, Mohammad F. Islam, Yilong Han, Peter J. Collings, Arjun G. Yodh; Univ. of Pennsyl- vania, USA. We observe premelting at grain boundaries and dislocations within bulk colloidal crystals using video micros- copy. The crystals are 3-D thermally re- sponsive microgel colloidal structures. Particle tracking reveals increased disor- der in crystalline regions bordering de- fects.	OFMD2 • 2:00 p.m. Measuring the Wavefront Distortion of a Microlens Array Using an Index Matching Liquid, Daryl Purcell, Amit Suratkar, Angela Davies, Faramarz Farahi; Univ. of North Carolina at Charlotte, USA. This paper describes a method in which the overall geometry and form errors of each lens in a microlens array are mea- sured simultaneously by the use of a pla- nar wave.	

#### FMF3 • 2:15 p.m.

Wavefront Sensor-Less Adaptive Optics—Image Correction through Sharpness Maximisation, Larry P. Murray<sup>1</sup>, Chris Dainty<sup>1,2</sup>, Donald McGaughey<sup>2</sup>, <sup>1</sup>Applied Optics Group, Ireland, <sup>2</sup>Royal Military College of Canada, Canada. Wavefront-sensorless image correction through sharpness maximisation is presented. An image sharpness metric is shown to relate to low wavefront-error as the sharpness is maximised. Various search algorithms are used to determine the conjugate DM shape.

#### LMD3 • 2:15 p.m. Invited Colloidal Interactions, Kinetics and Crystallization Due to DNA Hybridization, John Crocker; Univ. of Pennsylvania, USA. No abstract available.

#### OFMD3 • 2:15 p.m.

Planarized Multilayer Composite Microstructures for Optical Function Integration, Xuegong Deng, Jian Wang, Xiaoming Liu, Qihong Wu, Feng Liu; NanoOpto Co., USA. We realize microstructures of composite materials (MCMs) for polarization control. Transmission only polarizers and dielectrics diffractive optics are demonstrated with features spanning 50 nm to a few micrometers. We elucidate a paradigm for functional integration.

#### OPMA2 • 2:15 p.m.

Exciton Diffusion in Highly Doped Organic Films, Stefan Lochbrunner, Martin Schlosser, Lehrstuhl für BioMolekulare Optik, Germany. Energy transfer pathways are characterized by ultrafast absorption spectroscopy in thin PMMA films highly doped with perylene bisimide dyes. We find a high exciton mobility and a multistep mechanism for the transfer to acceptor units.

#### Highland A Highland B Highland C Highland D Highland E Highland F Frontiers in Optics Laser Science **Frontiers in Optics FMA** • Photonic LMB • Symposium on **FMB** • Computational **FMC** • Diffractive Micro-FMD • Advanced FME • Coherent and Metamaterials I-Undergraduate Imaging I—Continued **Transmission and Quantum Optics in** and Nanostructures for Continued **Research I—Continued Sensing and Information** Impairments—Continued Fibers I—Continued **Processing I—Continued** FME3 • 2:30 p.m. Invited FMA3 • 2:30 p.m. Invited FMB4 • 2:30 p.m. FMC4 • 2:30 p.m. Advanced Optical Negative Index Mate-Coherent Optical Signal Processing in Multiple Order Coded Aperture A Far-Field Implementation of Nearrials, Richard Osgood, Nicolae Panoiu, High-Confinement Fibers, Stojan Radic; Field Phase-Shift Lithography Using (MOCA) Spectrometer, Steven D. Feller<sup>1</sup>, Univ. of California at San Diego, USA. Rohit Chatterjee, Kai Liu, Chee-Wei Wong; Michael E. Gehm<sup>1</sup>, David I. Bradv<sup>1</sup>, Diffractive Optical Elements, Wei-Feng Multiple-pump parametric processing in Columbia Univ., USA, Optical negative Chaoray Hsieh<sup>2</sup>, Omid Momtahan<sup>2</sup>, Ali Hsu, Yuan-Hong Su; Dept. of Electro-Oprefractive-index materials are changing silica and non-silica fibers represents the Adibi<sup>2</sup>; <sup>1</sup>Duke Univ., USA, <sup>2</sup>Georgia Tech, tical Engineering, Natl. Taipei Univ. of basis of coherent, band mapping technolour approaches to manipulating light for USA. We introduce a Multiple Order Technology, Taiwan. We present a lithoogy. Recent results demonstrating distant filtering, signal processing, and imaging. graphic technique where a diffractive op-Coded Aperture (MOCA) spectrometer channel and band mapping from visible We describe new approaches to dealing that uses a cross-dispersive hologram and tical element of a Fourier system generwith their initial limitations including to infrared optical range are outlined. a coded aperture to achieve improved ated a diffractive pattern. It resembled the loss, limited acceptance angle, and design near-field pattern of a phase-shift mask spectral range over traditional dispersive complexity. spectrometers at comparable resolution. that has been used to create subwavelength features. FMB5 • 2:45 p.m. FMC5 • 2:45 p.m. FMD4 • 2:45 p.m. **Evaluation of Aperture Codes for High** New Overlay Technique for Fabrication Integrated Components for Optical Throughput Spectroscopy, Ashwin A. of 15nm Zone Plates, Weilun Chao<sup>1,2</sup>, **OPSK Transmission**, Reinhold Noé<sup>1</sup>, Wagadarikar, Michael E. Gehm, David J. Bruce Harteneck<sup>2</sup>, J. Alexander Liddle<sup>2</sup>, Erik Timo Pfau<sup>1</sup>, Yaakov Achiam<sup>2</sup>, Franz-Josef Brady; Duke Univ., USA. A coded aper-Anderson<sup>2</sup>, David Attwood<sup>1,2</sup>; <sup>1</sup>Univ. of Tegude<sup>3</sup>, Henri Porte<sup>4</sup>; <sup>1</sup>Univ. Paderborn, ture spectrometer maintains the spectral California at Berkeley, USA, <sup>2</sup>Lawrence Germany, 2CeLight Israel Ltd., Israel, 3Univ.

74

#### FMA4 • 3:00 p.m.

Reflectionless Evanescent Wave Amplification by Two Dielectric Slabs, Mankei Tsang, Demetri Psaltis; Caltech, USA. It is shown that evanescent waves can be amplified without any reflection simply by two dielectric slabs. This enables nonscanning near-field imaging without direct contact with the object, suitable for biological imaging applications.

FiO/LS/OF&T/OPE 2006 Conference Program

FMB6 • 3:00 p.m.

Throughput Improvement for Volume Holographic Spectrometer Using Shift-Multiplexing Techniques, Chaoray Hsieh, Omid Momtahan, Ali Adibi; Georgia Tech, USA. We show the throughput of the volume holographic spectrometer is considerably improved using shift-multiplexed holograms as the dispersion medium. We also show the resolution-throughput trade-off is solved by recording shiftmultiplexed holograms in a thicker material.

resolution of a traditional slit spectrom-

eter while dramatically increasing the

throughput. Here we evaluate the perfor-

mance of different aperture codes for

spectroscopy of weak, incoherent sources.

True-Color Imaging Using Synthetic Diffractive Structures, David Najdek, Pavel Fiala; Czech Technical Univ. in Prague, Czech Republic. Presented work provides a tool for true-color imaging, using additive color mixing of arbitrary sets of diffraction gratings. Equations for primaries proportions determination were derived and experimentaly verified for a set of available gratings.

#### FMC6 • 3:00 p.m.

sub-15 nm resolution.

Berkelev Natl, Lab, USA, Soft x-ray zone-

plate microscopy is a unique and power-

ful nano-imaging technique. Using our

internally developed nanofabrication

processes, Fresnel zone plates with 15-nm

zonewidth have been successfully fabri-

cated, enabling the microscopy to achieve

Duisburg-Essen, Germany, <sup>4</sup>Photline Tech-

nologies, France. LiNbO3 Z-cut QPSK

modulators, LiNbO<sub>3</sub> 90° hybrids co-pack-

aged with balanced photoreceiver OEICs

and SiGe/CMOS circuits for digital sig-

nal processing are being developed as key

components for a 40-Gb/s synchronous

QPSK polarization division multiplex

transmission testbed.

FMD5 • 3:00 p.m.

Timing Jitter in Optical Communication Systems, Armando N. Pinto; Inst. of Telecommunications, Univ. of Aveiro, Portugal. Timing jitter cubic growth limits the reach of high-speed optical communication systems. In this work we consider both linear and non-linear optical transmission systems and analyze the accumulation and mitigation of this unwanted effect.

### Highland G Highland H

### Highland J

## Highland K

LMD • Optics in Soft

**Physics I—Continued** 

**Condensed Matter** 

### Hyatt Grand Ballroom E/F

OF&T

## Hyatt Regency Ballroom A/B

## **Frontiers in Optics**

### FMF • Image-Based Wavefront Sensing I-Continued

#### FMF4 • 2:30 p.m.

Extending Wavefront Sensing Capture Range for Segmented Systems through Tip and Tilt Estimation, Thomas Zielinski, James R. Fienup; Inst. of Optics, Univ. of Rochester, USA. Once wavefront aberrations exceed a threshold value, phase retrieval algorithm convergence suffers greatly. We can overcome this problem by estimating segment tip and tilt values from differences between a computed PSF and the measured PSF.

FMG • Advances in Instrumentation for High-**Resolution Retinal** Imaging I—Continued

#### FMG4 • 2:30 p.m.

MEMS Based, Compact, Tracking Adaptive Optics SLO: Initial Subject Results, Stephen A. Burns<sup>1</sup>, Ann E. Elsner<sup>1</sup>, Xiaofeng Qi<sup>1</sup>, Hongxin Song<sup>1</sup>, Zhangyi Zhong<sup>1</sup>, Daniel Ferguson<sup>2</sup>, Daniel X. Hammer<sup>2</sup>; <sup>1</sup>Indiana Univ., USA, <sup>2</sup>Physical Sciences, Inc, USA. The Indiana AOSLO is a compact MEMS system, with a retinal tracker/stabilizer, and simultaneous low and high resolution imaging. The detection channel allows control of sampling and polarization properties of the detected light.

#### FMG5 • 2:45 p.m. Laser Scanning Digital Camera for Retinal Imaging with a 40 Degree Field of View, Yanming Zhao, Ann E. Elsner, Bryan P. Haggerty, Dean A. VanNasdale, Benno L. Petrig; School of Optometry, Indiana Univ., USA, A laser scanning digital camera designed for retinal imaging is described. This device features illumination with a scanned slit and imaging with a 40

degree field, and it could provide eve di-

agnostics to underserved populations.

#### FMG6 • 3:00 p.m.

Retinal Birefringence Changes Associated with Exudative Eye Disease, Ann E. Elsner<sup>1</sup>, Dean A. VanNasdale<sup>1</sup>, Bryan P. Haggerty<sup>1</sup>, Brian D. Hansel<sup>1</sup>, Yanming Zhao<sup>1</sup>, Masahiro Miura<sup>2</sup>, Anke Weber<sup>3</sup>; <sup>1</sup>Indiana Univ., USA, <sup>2</sup>Tokyo Medical Univ., Japan, <sup>3</sup>Univ. Eye Hospital, Germany. The phase and amplitude of retinal birefringence was imaged to investigate retinal diseases with fluid leakage. Besides mechanical changes, such as fringes around fluid and traction-related striae, focal phase or amplitude changes were common.

#### LMC4 • 3:00 p.m.

Effect of Spatial Dynamics on Spin Squeezing in Two-Component Bose-Einstein Condensates, Sulakshana N. Thanvanthri<sup>1</sup>, Zacharv Dutton<sup>2</sup>; <sup>1</sup>Univ. of Maryland, Baltimore County, USA, 2NRL, USA. We discuss the effect of spatial dynamics in two-component Bose-Einstein condensates on spin squeezing and transfer to squeezed light. We also present a general treatment of squeezing transfer from atomic spins to light fields.

### Laser Science

LMC • Quantum Degenerate Gases I— Continued

### LMC3 • 2:30 p.m. Invited Spatial Deformation in a Phase Sepa-

rated Fermi Gas, Guthrie B. Partridge, Wenhui Li, Yean-an Liao, Duong Nguyen, Ramsey I. Kamar, Randall G. Hulet; Rice Univ., USA. Phase separation between a uniformly paired core and excess unpaired atoms is observed in a two component strongly interacting ultra-cold gas of fermionic 6Li. Spatial deformations in the density distributions violate the local density approximation.

### LMD4 • 2:45 p.m. Invited

Using Confocal Microscopy to Explore Complex Fluids and Biological Materials, Itai Cohen, Peter Schall, Thomas G. Mason, Frans Spaepen, David A. Weitz, Mark Buckley, Lawrence Bonassar; Cornell Univ., USA, Fast confocal microscopy allows exploration of dynamic processes in sheared complex materials. I will show this technology can be used to study defect nucleation in colloidal crystals and the inhomogeneous response of sheared cartilage tissue.

**OFMD** • Micro-Optics and Integrated Optics— Continued

#### OFMD4 • 2:30 p.m.

**Ray-Trace Simulation of the Random** Ball Test to Improve Interferometric Microlens Metrology, Neil W. Gardner, Angela Davies; Univ. of North Carolina at Charlotte, USA. A comprehensive raytrace simulation of the random ball test was created to allow for further investigation into the relationship between test part curvature, misalignment and interferometer bias during the self-calibration of micro-refractive lens measurements.

### OFMD5 • 2:45 p.m. Invited

Recent Advances in Fabrication of Micro-Optics Components and Assemblies, Jim Morris; Digital Optics Corp., USA. No abstract available.

# **OPE**

**OPMA** • Light Emission I— Continued

### OPMA3 • 2:30 p.m.

Novel Organic Light-Emitting Materials Capable of Variable Charge Injection and Transport, Andrew C. A. Chen, Jason U. Wallace, Simon K. H. Wei, Lichang Zeng, Shaw H. Chen: Univ. of Rochester, USA. Novel organic materials were designed and synthesized by attaching monodisperse oligofluorenes to a hole- and an electron-conducting core through a flexible spacer. These material class holds promise for the realization of efficient and stable OLEDs.

### OPMA4 • 2:45 p.m. Invited

OLEDs, Hany Aziz; Xerox Labs, USA. No abstract available.

FiO/LS/OF&T/OPE 2006 Conference Program



3:15 p.m.-3:45 p.m. Coffee Break, Highland Room Foyer Monday, October 9 NOTES

Highland G	Highland H	Highland J	Highland K	Hyatt Grand Ballroom E/F	Hyatt Regency Ballroom A/B
Frontiers	Frontiers in Optics		Laser Science		OPE
	FMG • Advances in Instrumentation for High- Resolution Retinal Imaging I—Continued	LMC • Quantum Degenerate Gases I— Continued			
	FMG7 • 3:15 p.m. Application of One-Dimensional Wave- let Transformation in Retina Imaging of Optical Coherence Tomography, Yun Dai, Yu-dong Zhang, Guo-hua Shi; Inst. of Optics and Electronics, The Chinese Acad. of Sciences, China. One-dimensional Wavelet transformation is used to de- modulate the modulated interferometric signal and de-noising at the same time for optical coherence tomography in the time-domain. This method is more com- pact and efficient than traditional STFT.	LMC5 • 3:15 p.m. Matter Wave EIT in Raman Photo- association, Lincoln D. Turner, Adam T. Black, Eduardo Gomez, Eiter Tiesinga, Paul D. Lett; NIST, USA. Electromagnetically- induced transparency (EIT) underpins the phenomenon of slow light. We extend EIT to a Raman photoassociation system with controllable collision velocities, and investigate transparency windows and reduced group velocities for colliding ultracold atom clouds.		3:15 p.m.–3 Coffee Break, Hyatt	-

NOTES

Highland A	Highland B	Highland C	Highland D	Highland E	Highland F
Frontiers in Optics	Laser	Science		Frontiers in Optics	
3:45 p.m.–5:30 p.m. FMH • Metamaterials and Negative Refraction I Martin Wegener; Karlsruhe Univ., Germany, Presider	3:30 p.m.–6:30 p.m. LME • Symposium on Undergraduate Research II	3:45 p.m.–6:15 p.m. LMF • Lasers, Amplifiers and Waveguides Daniel Gauthier; Duke Univ., USA, Presider	3:45 p.m.–5:30 p.m. FMI • Computational Imaging II David Brady; Duke Univ., USA, Presider	<b>3:45 p.m.–5:15 p.m.</b> FMJ • Advanced Transmission and Quantum Communications Guifang Li; Univ. of Central Florida, USA, Presider	<b>3:45 p.m.–5:30 p.m.</b> <b>FMK • Ceramic Lasers I</b> Jason Eichenholz; Newport Corp., USA, Presider
FMH1 • 3:45 p.m. Invited Negative Refraction in Si-Based 2-D Photonic Crystal Structures, Won Park <sup>1</sup> , E. Schonbrun <sup>1</sup> , Q. Wu <sup>1</sup> , Y. Yamashira <sup>1</sup> , C. J. Summers <sup>3</sup> , M. Tinker <sup>9</sup> , Y. Cui <sup>3</sup> , J. B. Le <sup>3</sup> ; <sup>1</sup> Colorado Univ, USA, <sup>2</sup> Georgia Tech, USA, <sup>1</sup> Univ. of Texas at Dallas, USA. Si-based 2-dimensional slab photonic crystal structures were designed and fabricated for operation in the near-infrared region. Negative refraction was experimentally observed in the integrated device struc- tures including in- and out-coupling waveguides.		<ul> <li>LMF1 • 3:45 p.m.</li> <li>Q-Switched Yb: Lu,SiO, Laser with a SEAM, Yanrong Song', Jianghai Hu', Chengfeng Yan', Guangiun Zhao', Liaggi Su', Jun Xu', Kai Guo', Yonggang Wang', Zhigang Zhang<sup>1,4</sup>; 'College of Applied Science, Beijing Univ. of Technology, China, a'hanghai Inst. of Optics and Fine Mechanics, Chinese Acad. of Sciences, China, 'Inst. of Semiconductors, Chinese Acad. of Sciences, China, 'Inst. of Quantum Electronics, Peking Univ. China. A new Yb-doped crystal Yb<sup>3+</sup>: Lu,SiO, laser was demonstrated. The laser was Q-switched at 1058nm by an InGaAs saturable absorber above 25KHz. The slope efficiency were 4.6% and 3.0% for CW and Q-switched respectively.</li> <li>LMF2 • 4:OO p.m.</li> <li>Mode Selection in a Vertical-Cavity Surface-Emitting Laser Using Preferential Alignment of Optical Feedback, Yong Soo Lee, Tayyab Imran, Chang Hee Nam; Korea Advanced Inst. of Science and Technology (KAIST), Republic of Korea. Carrierenvelope phase (CEP) of a fentosecond Ti:S oscillator was stabilized using a direct locking method based on time-domin feedback. CEP variation during amplification in a kHz Ti:Slaser was measured using a spectral interferometry method.</li> </ul>	FMI.1 • 3:45 p.m. (Initial Control of Contro	FMJ1 • 3:45 p.m. Onice Coherent Technologies for Analog Transmission with Enhanced Linearity. Willie Ng: HRL Labs, USA. We describe the advantages of adopting coherent technologies for the high-fidelity trans- nision of microwave signals via photo- nic links. The resulting enhancement of the link's figures-of-merit such as its spur free dynamic range will be presented.	FMK1 • 3:45 p.m. Invited Temperature-Tuned Ceramic Lasers for IFE Drivers, <i>Ken-ichi Ueda</i> , <i>Univ. of</i> <i>Electro-Communications</i> , <i>Japan.</i> Ceramic Laser technique broke a scaling limit of solid state lasers. For the future IFE driver, a temperature tuning of Yb:YAG is pro- posed to adjust the emission cross section to the suitable parameter window for IFE driver. Low temperature operation of ce- ramic lasers gives us advantages in ther- mal conductivity and others.

FiO/LS/OF&T/OPE 2006 Conference Program

78

## Highland G

## Highland H

### Highland J

## Highland K

### Hyatt Grand Ballroom E/F

**0F&T** 

Peter Blake; NASA/GSFC, USA,

3:45 p.m.-5:45 p.m.

**OFME • Advances in** 

Surface Finishing

Presider

## Hyatt Regency Ballroom A/B

**OPE** 

**OPMB** • Light Emission II

Denis Kondakov; Eastman

Kodak Co., USA, Presider

3:45 p.m.-5:45 p.m.

## **Frontiers in Optics**

### 3:45 p.m.-5:45 p.m. FML • Image-Based Wavefront Sensing II Richard Lyon; NASA Goddart Space Flight Ctr., USA, Presider

FML1 • 3:45 p.m. Tutorial

Introduction to Focus-Diverse Phase Retrieval, Bruce H. Dean; NASA, Goddard Space Flight Ctr., USA. The fundamental physics of the image-based approach is discussed in addition to various applications of the image-based algorithms. Specification of the optimal amount of defocus diversity is solved by identification as a Talbot effect.



Bruce Dean is a senior optical physicist at the NASA Goddard Space Flight Center (GSFC) and is a wavefront sensing algorithm developer for the James Webb Space Telescope (JWST). He has worked as lead optical designer for COVIR and RIVMOS and is currently Group Leader for the NASA GSFC Wavefront Sensing and Control Group. Bruce has B.A. and Ph.D. degrees in theoretical physics as well as an M.S. in mathematics from West Virginia University.

3:45 p.m.-4:30 p.m. FMM • Advances in Instrumentation for High-**Resolution Retinal** Imaging II Stephen A. Burns; Indiana Univ., USA, Presider

#### FMM1 • 3:45 p.m.

Dual-Wavelength Focusing and Simultaneous Image Registration for In Vivo High-Resolution Retinal Imaging, Jessica I. Wolfing<sup>1,2</sup>, Alfredo Dubra<sup>2</sup>, Daniel C. Gray<sup>1,2</sup>, David R. Williams<sup>2</sup>; <sup>1</sup>Ctr. for Visual Science, Univ. of Rochester, USA, <sup>2</sup>Inst. of Optics, Univ. of Rochester, USA. We describe dual-wavelength, simultaneous retinal imaging with compensation for eve movements and monochromatic and chromatic aberrations. Using lipofuscin autofluorescence, we can resolve human retinal pigment epithelial cells in vivo.

FMM2 • 4:00 p.m. In Vivo High-Resolution Fluorescence Retinal Imaging with Adaptive Optics, Daniel C. Gray<sup>1,2</sup>, William Merigan<sup>1</sup>, Bernard P. Gee<sup>1</sup>, Jessica I. Wolfing<sup>1,2</sup>, Jason Porter<sup>1</sup>, Alfredo Dubra<sup>1</sup>, Ted H. Twietmeyer<sup>1</sup>, Kamran Ahmad<sup>1</sup>, David R. Williams<sup>1</sup>; <sup>1</sup>Ctr. for Visual Science, Univ. of Rochester, USA, <sup>2</sup>Inst. of Optics, Univ. of Rochester, USA. We describe a new instrument combining adaptive optics ophthalmoscopy and fluorescence imaging. The instrument is capable of imaging retrograde labeled ganglion cells, intrinsic fluorescence from retinal pigment epithelial cells, and intravenous fluorescein injections in vivo.

Laser Science 3:45 p.m.-5:45 p.m.

LMG • Quantum **Degenerate Gases II** Dan Stamper-Kurn; Univ. of California at Berkeley, USA, Presider

### LMG1 • 3:45 p.m. Invited

Cavity QED with Ultracold Atoms, Subhadeep Gupta, Kevin L. Moore, Kater W. Murch, Dan M. Stamper-Kurn; Univ. of California at Berkeley, USA. We have realized an apparatus for in-situ, strongcoupling optical cavity QED studies with ultracold atoms and Bose-Einstein Condensates. We will present the first results from this novel system.

3:45 p.m.-5:30 p.m. LMH • Optics in Soft **Condensed Matter** Physics II Arjun Yodh; Univ. of Pennsylvania, USA, Presider

#### LMH1 • 3:45 p.m. Invited Light Propagation in Colloidal Crystals

and Glass: The Role of the Packing Geometry, Anthony D. Dinsmore, Xiaotao Peng; Univ. of Massachusetts, USA. We study light propagation in films composed of random mixtures of stronglyand weakly-scattering spheres. The transport mean free path of photons, l\*, is enhanced when the coordination number of strong scatterers is ~ 4.

OFME1 • 3:45 p.m. Invited Material Response to Micro/Nano Abrasive Processes for Optical Mirrors, Ling Yin<sup>1</sup>, Han Huang<sup>2</sup>; <sup>1</sup>School of Mechanical Engineering, Tianjin Univ., China, 2School of Engineering, Univ. of Queensland, Australia. This paper reports on the response of the ceramic materials with single crystal, polycrystalline, and amorphous microstructures to micro/nano indentation, grinding and polishing processes for fabrication of optical mirrors using diamond tools.

OPMB1 • 3:45 p.m. Plenary Energy Level Alignment and Engineering of Organic/Organic Heterojunctons, J. X. Tang, C. S. Lee, S. T. Lee; City Univ. of Hong Kong, Hong Kong. The present work shows the breakdown of the traditional concept of vacuum level alignment at organic/organic heterojunctions due to the formation of interface dipole and band bending. Engineering the heterojunction through doping is performed.

#### Highland A Highland B Highland C Highland D Highland E Highland F **Frontiers in Optics** Laser Science **Frontiers in Optics** FMH • Metamaterials and LME • Symposium on LMF • Lasers, Amplifiers **FMI** • Computational FMJ • Advanced FMK • Ceramic Lasers I— **Negative Refraction I—** Undergraduate and Waveguides-Imaging II—Continued **Transmission and Quantum** Continued Continued **Research II—Continued** Continued Communications— Continued FMH2 • 4:15 p.m. LMF3 • 4:15 p.m. FMI2 • 4:15 p.m. FMJ2 • 4:15 p.m. FMK2 • 4:15 p.m. From Plasmonic Nanocircuit Elements Carrier-Envelope-Phase Stabilization of A Product-of-Convolutions Model for Spectral Shaping of High Power **Comparison of Thermal Conductivity** Three-Dimensional Microscopy, Comin YAG between Polycrystalline Ceramto Volumetric Photonic Negative-Rea kHz Ti:S Laser Based on a Direct Lock-Supercontinuum, Charu Kakkar<sup>1,2</sup>, K. fraction Metamaterials, Nader Engheta, ing Method, Andrey V. Okishev<sup>1</sup>, Lance D. parison to Born and Rytov Models, Thyagarajan<sup>1</sup>; <sup>1</sup>Indian Inst. of Technology ics and Single Crystals, Yoichi Sato, Andrea Alù, Alessandro Salandrino, Lund<sup>1</sup>, Jonathan D. Zuegel<sup>1</sup>, Frank DeWitt<sup>2</sup>; Heidy Sierra, Charles A. DiMarzio, Dana Delhi, India, <sup>2</sup>Dept. of Physics, Kirori Mal Takunori Taira; Laser Res. Ctr. for Molecu-Jingjing Li, Mário G. Silveirinha, Brian E. <sup>1</sup>Univ. of Rochester, Lab for Laser Energet-Brooks: Northeastern Univ., USA, Three-College, Univ. of Delhi, India. We propose lar Science, Inst. for Molecular Science, Ia-Edwards: Univ. of Pennsvlvania, USA, We ics, USA, <sup>2</sup>LBP Inc., USA. A new diodedimensional imaging by a microscope is an optimised design for obtaining a flatpan. We have evaluated the thermal congive an overview of our theoretical works pumped, highly-stable compact Nd:YLF ductivity ( $\kappa$ ) in polycrystalline YAG important in the study of three-dimentop, high power supercontinuum source that connect the concept of lumped regenerative amplifier of shaped 10-ns sional structures such as embryos. In this covering C+L band of optical communiceramics and crystalline YAG single crystals. The influence of Nd-doping on was nanocircuit elements using plasmonic pulses, which is insensitive to room temwork we present a three-dimensional forcation window and emphasise the role particles with ideas for 3-D photonic ward model and a comparison to Born played by various physical mechanisms discussed, and found a dependence of $\kappa$ perature variations, has been developed metamaterials with negative refraction. for the front-end laser system of the and Rytov models is presented. affecting spectral flatness of on fabrication methods. Analytical results and numerical simula-OMEGA EP facility. supercontinuum. tions are presented. FMH3 • 4:30 p.m. LMF4 • 4:30 p.m. FMI3 • 4:30 p.m. FMJ3 • 4:30 p.m. FMK3 • 4:30 p.m. Negative Refraction and Super-Highly-Stable, Long-Pulse, Diode-Non-Paraxial Solution to Inverse Scat-Single-Photon Source by Means of Four-Diode-Pumped Mode-Locked Ybresolution Using Transparent Metallo-Pumped Nd:YLF Regenerative Amplitering in Optical Coherence Tomogra-Wave Mixing Inside a Dispersion-Doped Sesquioxide Nanocrystalline Ce-Dielectric Stacks, Michael Scalora<sup>1</sup>, phy, Tyler S. Ralston, Daniel L. Marks, Shifted Optical Fiber, Paulo F. C. ramic Lasers, Masaki Tokurakawa<sup>1</sup>, fier, Daniel J. Gauthier<sup>1</sup>, Zhaoming Zhu<sup>1</sup>, Giuseppe D'Aguanno<sup>1</sup>, Neset Akozbek<sup>2</sup>, Andrew M. C. Dawes1, Lin Zhang2, Alan Stephen A. Boppart, Paul Scott Carney; Antunes<sup>1,2</sup>, Armando N. Pinto<sup>1,3</sup>, Paulo S. Kazunori Takaichi<sup>1</sup>, Akira Shirakawa<sup>1</sup>, Marco Centini<sup>3</sup>, Domenico De Ceglia<sup>1,4</sup>, E. Willner<sup>2</sup>; <sup>1</sup>Duke Univ., USA, <sup>2</sup>Univ. of Univ. of Illinois at Urbana-Champaign, B. André<sup>1,2</sup>; <sup>1</sup>Inst. of Telecommunications, Ken-ichi Ueda<sup>1</sup>, Hideki Yagi<sup>2</sup>, Shunsuke Mirko Cappeddu<sup>1,5</sup>, Nadia Mattiucci<sup>2</sup>, Jo-Southern California, USA. We describe USA. The analytic solution for inverse Portugal, <sup>2</sup>Dept, of Physics, Univ. of Aveiro, Hosokawa<sup>2</sup>, Takagimi Yanagitani<sup>2</sup>, seph W. Haus<sup>6</sup>, Mark J. Bloemer<sup>1</sup>; <sup>1</sup>Charles how to optimize slow-light via stimulated scattering in optical coherence tomogra-Portugal, 3Dept. of Electronics, Telecommu-Alexander A. Kaminskii3; 1Inst. for Laser M. Bowden Res. Ctr., USA, <sup>2</sup>Time Domain phy is formulated for fields that are nonnications and Informatics, Univ. of Aveiro, Science, Univ. of Electro-Communications, Brillouin scattering in a room tempera-Corp., USA, <sup>3</sup>Univ. of Rome, Italy, ture optical fiber that is pumped with a paraxial. Such a solution is important in Portugal. We show how an inexpensive Iapan, <sup>2</sup>Takuma Works, Konoshima

high numerical-aperture experiments

where the paraxial approximation may

not be valid.

and versatile single photon source can be

built using four-wave mixing inside a dis-

persion-shifted optical fiber. The average

number of generated photons per pulse

agrees well with theoretical predictions.

Chemical Co. Ltd., Japan, <sup>3</sup>Inst. of Crystal-

lography, Russian Acad. of Sciences, Rus-

sian Federation. Broad-stripe-laser-diode-

pumped, passively mode-locked

Yb3+:Y,O, and Yb3+:Lu,O, ceramic lasers have successfully generated >188fs pulses

with <352mW average power. To our

knowledge this is the shortest pulse gen-

eration from Yb-doped sesquioxide lasers and ceramic lasers ever reported.

spectrally broadened laser. Our recent

experimental results on broadband SBS

slow-light will be discussed.

80

<sup>4</sup>Politecnico di Bari, Italy, <sup>5</sup>Univ. of Catania,

Italy, 6Univ. of Dayton, USA. Negative re-

fraction occurs in materials that simulta-

neously possess a negative electric permit-

tivity and magnetic permeability. We

propose a new way of achieving negative

refraction with currently available technology, based on transparent, metallo-

dielectric multilayer structures.

FiO/LS/OF&T/OPE 2006 Conference Program

6

Highland G	Highland H	Highland J	Highland K	Hyatt Grand Ballroom E/F	Hyatt Regency Ballroom A/B
Frontiers in Optics		Laser S	Science	OF&T	OPE
FML • Image-Based Wavefront Sensing II— Continued	FMM • Advances in Instrumentation for High- Resolution Retinal Imaging II—Continued	LMG • Quantum Degenerate Gases II— Continued	LMH • Optics in Soft Condensed Matter Physics II—Continued	OFME • Advances in Surface Finishing— Continued	OPMB • Light Emission II— Continued
	FMM3 • 4:15 p.m. Inter-Photoreceptor Distance Cali- brated by Axial Length in Adaptive Op- tics Fundus Camera, Tatsuo Yamaguchi <sup>7</sup> , Naoki Nakazawa <sup>1</sup> , Toshifumi Mihashi <sup>1</sup> , Kenichiro Bassho <sup>2</sup> , Yoshiyuki Kitaguchi <sup>7</sup> , Naoyuki Maeda <sup>3</sup> , Takashi Fujikado <sup>2</sup> ; 'Res. Inst. Topcon Corp., Japan, <sup>3</sup> Ophthalmol- ogy, Osaka Univ., Japan. We measured the inter-photoreceptor distance (IPD) using an adaptive optics fundus camera. The IPD was correlated with the axial length and the IPD in the myopia group was sig-	LMG2 • 4:15 p.m. Invited Atomtronics: An Ultracold Analogue of Semiconductor Devices, Murray Hol- land, B. T. Seaman, M. Kraemer, D. Z. Anderson; JILA/Univ. of Colorado, USA. We report on progress in developing "atomtronics"; the atom analog of elec- tronics, for a strongly interacting ultracold Bose gas in an optical lattice.	LMH2 • 4:15 p.m. Brownian Motion of an Ellipsoid, Yilong Han, Ahmed Alsayed, Maurizio Nobili, J. Zhang, Tom C. Lubensky, Arjun G. Yodh; Univ. of Pennsylvania, USA. We measured the Brownian motion of isolated ellipsoi- dal particles with video microscopy. Non- Gaussian statistics, anisotropic to isotro- pic diffusion and translation-rotation coupling were observed for the first time and understood in theory and simula- tions.	<b>OFME2 • 4:15 p.m.</b> <b>Development of Numerically Con- trolled Local Wet Etching</b> , <i>Kazuya</i> <i>Yamamura; Osaka Univ., Japan.</i> Numeri- cally controlled local wet etching (NC- IWE) is a novel deterministic sub-aper- ture figuring method. We applied NC-IWE for finishing the photomask substrate made of quartz glass, and achieved 69 nm flatness with 0.15 nm rms roughness.	
FML2 • 4:30 p.m. Invited Wave Front Sensing by Nonlinear Opti- mization, James R. Fienup; Univ. of Roch- ster, USA. Both iterative transform algo- ithms (ITAs) and nonlinear optimization algorithms (NLOAs) have been widely used for image-based wavefront sensing op phase retrieval. ITAs are simpler to program, but the NLOAs offer greater lexibility and accuracy.	nificantly larger than that in the normal group.		LMH3 • 4:30 p.m. Fluctuations and Rheology of Active Bacterial Suspensions, Daniel T. N. Chen, Andy W. C. Lau, Larry Hough, Mohammad F. Islam, Mark Goulian, Tom Lubensky, Arjun Yodh; Univ. of Pennsylvania, USA. We present measurements of fluctuations and mechanical response in an active bac- terial suspension using optical micros- copy. Taken together, these measurements enable us to observe uniquely non-equi- librium effects such as Fluctuation-Dis- sipation theorem violation.	OFME3 • 4:30 p.m. Using Mechanics and Polishing Particle Properties to Model Material Removal for Magnetorheological Finishing (MRF) of Optical Glasses, Jessica E. DeGroate <sup>1,2</sup> , Anne E. Marino <sup>1</sup> , Amy L. Bishop <sup>1,2</sup> , Stephen D. Jacobs <sup>1,2</sup> , <sup>1</sup> Univ. of Rochester, Lab for Laser Energetics, USA, <sup>2</sup> Inst. of Optics, Univ. of Rochester, USA. A material removal rate model for Magnetorheological Finishing is intro- duced. Results show a strong linear de- pendence between material removal rates and drag force specific to glass type as re- moval rates increase with nanodiamond concentration.	<b>OPMB2 • 4:30 p.m.</b> High Performance Host Materials of Electrophosphorescence Blue Dopants Min-Fei Wu', Shi-Jay Yeh', Chin-Ti Chen' Hideyuki Murayama', Taiju Tsubor', Wan Sheung Li', Ito Chao', Shun-Wei Liu', Juen Kai Wang <sup>34</sup> , 'Inst. of Chemistry, Academic Sinica, Taiwan, 'Kyoto Sangyo Univ., Ja pan, <sup>3</sup> Ctr. for Condensed Matter Sciences Natl. Taiwan Univ., Taiwan, 'Inst. o Atomic and Molecular Science, Academic Sinica, Taiwan Univ., Taiwan, 'Inst. o Atomic and Molecular Science, Academic Sinica, Taiwan, SimCP is a superior hos material to mCP for phosphorescent blue dopant of OLEDs. Triphenylsilyl substitu- ent plays a critical role in preventing mol- ecules from aggregation and hence main- taining high triplet-state energy in condense phase.

Highland A	Highland B	Highland C	Highland D	Highland E	Highland F
Frontiers in Optics	Laser	Science		Frontiers in Optics	
FMH • Metamaterials and Negative Refraction I— Continued	LME • Symposium on Undergraduate Research II—Continued	LMF • Lasers, Amplifiers and Waveguides— Continued	FMI • Computational Imaging II—Continued	FMJ • Advanced Transmission and Quantum Communications— Continued	FMK • Ceramic Lasers I— Continued
FMH4 • 4:45 p.m. Lattice Resonance Inside Photonic Crys- tal Slab with Negative Refraction, <i>Guilin</i> <i>Sun, Andrew G. Kirk; McGill Univ,</i> <i>Canada.</i> We report that the standing wave pattern inside the photonic crystal slab with negative effective index of refraction is not a Fabri-Perot effect, instead it is due to the resonance of the lattice periodic- ity.		<b>LMF5</b> • 4:45 p.m. Optimizing Broadband SBS Slow Light in an Optical Fiber, Andy Chong, Joel R. Buckley, Frank W. Wise; Cornell Univ., USA. A dispersion-managed soliton fiber laser generates doubly-peaked temporal and spectral profiles at large anomalous net dispersion. The emitted pulse is con- sistent with an antisymmetric soliton, which was not observed previously in a laser.	FM14 • 4:45 p.m. Strong Probe Scattering in NSOM, Jin Sun', Paul S. Carney', John C. Schotland'; 'Driv. of Illinois at Urbana-Champaign, USA, <sup>2</sup> Univ. of Pennsylvania, USA. A strongly scattering probe tip is considered in near-field scanning optical microscopy assuming a weakly scattering sample. An effective tip strength is defined to charac- terize the tip scattering effect. Numerical and experimental results are shown.	FMJ4 • 4:45 p.m. Theoretical and Practical Limits of Large Alphabet Energy-Time Quantum Key Distribution, Curtis Broadbent <sup>1</sup> , Irfan Ali Khan <sup>1</sup> , Alexis Toulouse <sup>1,2</sup> , Paul A. Lopata <sup>3</sup> , Thomas B. Bahden <sup>3,4</sup> , John C. Howell <sup>1</sup> ; <sup>1</sup> Univ. of Rochester, USA, <sup>2</sup> Lehigh Univ., USA, <sup>3</sup> U. S. A.R., USA, <sup>4</sup> Weapons Sciences Directorate, USA. We show that with current technology, large alphabet energy-time quantum key distribution will easily allow for the transmission of quantum key qubytes, photonic quantum states which transmit 8 random key bits per sifted photon.	FMK4 • 4:45 p.m. Invited Comparison of Optical, Mechanical and Thermo-Optical Properties of Oxide Polycrystalline Laser Gain Materials with Single Crystals, Gregory J. Quarles', Vida K. Castillo', John Q. Dumn', Gary L. Messing', Sang-Ho Lee', 'VLOC Inc, USA, 'II-VI Inc, USA, 'Pennsylvania State Univ., USA. Comparisons of the spectro- scopic, mechanical, thermo-optic, and laser performance properties between single crystal and ceramic oxide gain ma- terials will be presented. Inaccuracies and myths regarding these ceramics will be dispelled by presentation of statistically- significant data.
FMH5 • 5:00 p.m. Slow Light Modes in Non-Magnetic Negative Refractive Index Waveguides, Leonid V. Alekseyev, Evgenii E. Narimanov; Princeton Univ, USA. We demonstrate the possibility of slow light in strongly aniso- tropic dielectric waveguides with negative transverse permittivity.		<b>LMF6 • 5:00 p.m.</b> Antisymmetric Soliton in a Dispersion- Managed Fiber Laser, Luming Zhao <sup>1</sup> , Dingyuan Tang <sup>1</sup> , Tee Hiang Cheng <sup>1</sup> , Chao Lu <sup>2</sup> ; <sup>1</sup> School of Electrical and Electronic Engineering, Nanyang Technological Univ, Singapore, <sup>2</sup> Dept. of Electronic and Infor- mation Engineering, Hong Kong Polytech- nic Univ., Hong Kong. Period-doubling of multiple solitons in a passively mode- locked Erbium-doped fiber laser is ob- served numerically and experimentally. Each soliton in a multiple-soliton train can experience period-doubling bifurca- tions under existence of laser gain com- petition.	FM15 • 5:00 p.m. Multi-Spectral Intensity Diffraction To- mography, Mark A. Anastasio', Daxin Shi', Greg Gbur <sup>2</sup> ; 'Illinois Inst. of Tech., USA, <sup>2</sup> Univ. of North Carolina at Charlotte, USA. A theory of multi-spectral intensity diffraction tomography (I-DT) is de- scribed. Unlike conventional 1-DT that requires intensity measurements on a pair of detector planes, this method uses mea- surements on a single detector plane at two frequencies.	FMJ5 • 5:00 p.m. Achieving Secure Stealth Transmission via a Public Fiber-Optical Network, Ber- nard Wu, Evgenii Narimanov; Princeton Univ., USA. A spread spectrum based method is developed for performing se- cure stealth transmission over a public fi- ber-optical network. Secure channel is encrypted and hidden under the noise floor, hence providing enhanced crypto- graphic and steganographic security.	sguurcant data.

Highland G	Highland H	Highland J	Highland K	Hyatt Grand Ballroom E/F	Hyatt Regency Ballroom A/B
Frontiers	in Optics	Laser S	Science	OF&T	OPE
FML • Image-Based Wavefront Sensing II— Continued	4:45 p.m.–6:15 p.m. FMN • Advances in Understanding Accommodation and Presbyopia Correction Ian Cox; Bausch & Lomb, USA, Presider	LMG • Quantum Degenerate Gases II— Continued	LMH • Optics in Soft Condensed Matter Physics II—Continued	OFME • Advances in Surface Finishing— Continued	OPMB • Light Emission II— Continued
	FMN1 • 4:45 p.m. Invited Dynamics of Accommodation and the Mechanism of Presbyopia in the Pri- mate Eye, Adrian Glasser; College of Op- tometry, Univ. of Houston, USA. Accom- modation is the process whereby the eye changes focus for objects at near. Dy- namic analysis of accommodation pro- vides insight into the accommodative mechanism and age changes that lead to the loss of accommodation with presbyo- pia.	LMG3 • 4:45 p.m. Invited Rotating a Bose-Einstein Condensate Using Photons with Orbital Angular Momentum, Kristian Helmerson <sup>1</sup> , Mikkel Andersen <sup>1</sup> , Changhyun Ryu <sup>1</sup> , Pierre Cladé <sup>1</sup> , Vasant Natarajan <sup>2</sup> , Alipasha Vaziri <sup>2</sup> , Will- iam Phillips <sup>1</sup> ; 'NIST, USA, <sup>2</sup> Inst. five Experimentalphysik, Austria. We demon- strate the coherent transfer of the orbital angular momentum of photons to atoms using a stimulated 2-photon Raman pro- cess with Laguerre-Gaussian beams. The process is used to create superpositions of rotational (vortex) atomic states.	LMH4 • 4:45 p.m. Optical Artifacts in Digital Video Mi- croscopy, Kevin B. Aptowicz', Ahmed M. Alsayed', Yilong L. Har <sup>2</sup> , Arjun G. Yodlr'; 'West Chester Univ., USA, <sup>2</sup> Univ. of Penn- sylvania, USA. The limits of digital video microscopy due to optical artifacts are explored. In particular, the contribution of out-of-focus layers in a bulk crystal to the optical image of an in-focus mono- layer was investigated.	<b>OFME4 • 4:45 p.m.</b> Contact Mechanics Models and Algorithms for UltraForm Finishing (UFF), <i>Christophe Bouvier, Sheryl M. Gracewski,</i> <i>Stephen J. Burns; Univ. of Rochester, USA.</i> Algorithms are developed for UltraForm Finishing to predict tool velocity for form correction, create the tool path, and handle metrology data. Contact mechan- ics and Preston's equation are used to pre- dict the tool removal function.	<b>OPMB3 • 4:45 p.m.</b> Synthesis and Photophysical Character- ization of Boron-Modified Thiophene Polymers, <i>Frieder Jackle, Kshitij Parab,</i> <i>Anand Sundararaman; Rutgers Univ.,</i> <i>USA.</i> The functionalization of oligo- and polythiophene derivatives with Lewis acidic boron moieties is reported. These new materials are of interest for device and sensor applications due to their un- usual photophysical properties.
FML3 • 5:00 p.m. Invited Phase-Diverse Wavefront Sensing, Rich- ard Paxman; General Dynamics, USA. No abstract available.			<b>LMH5 • 5:00 p.m.</b> Invited Wing Confocal Microscopy to Study the Colloidal Glass Transition, <i>Eric Weeks;</i> <i>Emory Univ, USA.</i> We study concentrated colloidal suspensions, a model system which has a glass transition. We view the motion of the colloidal particles using a confocal microscope, and quantify this motion as a function of the concentra- tion.	OFME5 • 5:00 p.m. Adding Chemistry and Glass Composi- tion Data into a Mechanical Material Removal Model for Magnetorheological Finishing (MRF), Jessica E. DeGroote <sup>1,2</sup> , John P. Wilson <sup>1,2</sup> , Thresa M. Pfuntner <sup>1</sup> , Stephen D. Jacobs <sup>1,2</sup> , 'Univ. of Rochester, Lab for Laser Energetics, USA, <sup>2</sup> Inst. of Optics, Univ. of Rochester, USA. Chemical durability and glass composition terms were developed for the MRF material re- moval process. Results indicate that chemistry plays a significant role in the MRF process with nanodiamond fluid.	OPMB4 • 5:00 p.m. Emitting Color Controllable Novel PPV Polymers, Minyoung Choi', Sangyup Song', Zhiajang Liu', Bing Chen', Michael R. Wang'; 'Univ. of Miami, USA, 'New Span Opto-Technology Inc., USA. Novel PV emitters having conjugation limited atoms in their polymer backbone have been synthesized to control their emitting color through the control of conjugation length. White light emitters have been re- alized.

Highland A	Highland B	Highland C	Highland D	Highland E	Highland F
Frontiers in Optics	Laser Symposium on	Science LMF • Lasers, Amplifiers	FMI • Computational	Frontiers in Optics	FMK • Ceramic Lasers I—
Negative Refraction I— Continued	Undergraduate Research II—Continued	and Waveguides— Continued	Imaging II—Continued		Continued
FMH6 • 5:15 p.m. Second Harmonic Generation at Angu- lar Incidence in a Negative/Positive In- dex Photonic Band Gap Structure, <i>Giuseppe D'Aguanno', Nadia Mattiucci',</i> <i>Michael Scalora', Mark J. Bloemer';</i> <i>'Charles M. Bowden Res. Facility, USA,</i> <sup>2</sup> <i>Time Domain Corp., USA.</i> We exploit the unique properties of the band-edge reso- nances in a NIM/PIM photonic band gap structure for applications to nonlinear frequency conversion, second harmonic generation in particular.		LMF7 • 5:15 p.m. Group Period-Doubling of Solitons in a Fiber Ring Laser, Jay E. Sharping <sup>1</sup> , Mark A. Foster <sup>2</sup> , Alexander L. Gaeta <sup>1</sup> , Jacob Lasr <sup>2</sup> , Ove Lyngnes <sup>2</sup> , Kurt Voge <sup>2</sup> ; <sup>1</sup> Cornell Univ, USA, <sup>2</sup> Precision Photonics Corp., USA. We demonstrate an optical para- metric oscillator based on a short piece of microstructure fiber that generates sub-picosecond pulses with record aver- age output power (50 mW) and >200 nm of wavelength tunability (yellow to near- IR).	FMI6 • 5:15 p.m. Complex Valued Object Reconstruction from Extrapolated Intensity Measure- ments, Manuel Guizar-Sicairos, James R. Fienup; Inst. of Optics, Univ. of Rochester, USA. Image reconstruction of an object by detecting the non-imaged speckle in- tensity pattern is addressed. The problem arising from incomplete intensity mea- surement is solved by an algorithm that allows analytic continuation in the Fou- rier transform domain.		FMK5 • 5:15 p.m. Comparative Spectroscopic, Structural and Distribution Characteristics of La- ser Transparent Ceramics and Crystals, Voicu Lupei', Aurelia Lupei', Akio Ikesue'; <sup>1</sup> Inst. of Atomic Physics, Romania, <sup>2</sup> Poly- Techno Co. Ltd., Japan. Comparative high- resolution spectroscopic and emission decay investigation indicates the similar- ity of the spectroscopic, dynamic, struc- tural and statistic distribution character- istics of doping centers in rare earth activated garnet and sesquioxide laser crystals and transparent ceramics.
		LMF8 • 5:30 p.m. Fiber-Based Optical Parametric Oscilla- tor with 50-mW Average Output Power and 200 nm of Wavelength Tunability, <i>Ronald R. Willey</i> ; Willey Optical, Consult- ants, USA. A new design approach is de- scribed to achieve spectral blocking filters for narrow blocking bands of any spec- tral width or optical density. This ap- proach can be useful for laser line block- ing, night vision filters, etc.			

5:30 p.m.-6:30 p.m. OSA's Annual Business Meeting, Highland E

NOTES

CS				
	Laser S	cience	OF&T	OPE
anding [	0		OFME • Advances in Surface Finishing— Continued	OPMB • Light Emission II– Continued
ding Human Accommoda- esbyopia by <i>in vivo</i> Imaging prior Segment, Jane Koretz; yr and Biophysics Program, Polytechnic Inst., USA. g photography, high-resolu- nd other non-invasive meth- nu used to characterize accom- id presbyopia development in It human eyes. The resultant tides a framework for accom- DL design and testing.	Dynamics of a BEC Colliding with a Cime-Dependent Dipole Barrier, Mirco Siercke, Chris W. Ellenor, Rockson Chang, Matthew J. Partlow, Aephraim M. Steinberg; Univ. of Toronto, Canada. We eport on the progress of experiments to tudy the interaction of a BEC with a di- boole barrier. Goals include observation of ransitory enhancement of high momen- um components and realization of a SPI- DER-like tomographical technique.		OFME6 • 5:15 p.m. Invited Advanced Surface Finishing through the Application of Novel CMP Enabling Technology, Kevin J. Moeggenborg, John Clark, Jeffrey Gilliland, Stanley Lesiak, Roman Salij, Tamara Vincer, Alicia Walters; Cabot Microelectronics Corp., USA. Chemical-Mechanical Polishing (CMP) was developed for semiconductor manufacturing to allow rapid, reproduc- ible polishing of varied materials. This paper discusses benefits and challenges of CMP for optics manufacturing using alu- minum mirror polishing as a case study.	<b>OPMB5 • 5:15 p.m.</b> Temporal Stability of Blue OLEDs: I fect of Hole Mobility through the Emi sive Layer, Sean W. Culligan', Andrew A. Chen', Jason U. Wallace', Shaw Chen', Kevin P. Klubek', Ching W. Tan 'Univ. of Rochester, USA, 'Eastman Kod Company, USA. Anthracene-containi model compounds were synthesized investigate causes of instability in bl OLEDs. Transient OLED measuremer revealed that an emissive layer with high hole mobility resulted in a longer lifetir at the expense of efficiency.
C H J I t t t t r r	Center of Mass Motion in Atom Lasers, Peter D. Drummond, Timothy Vaughan, oel Corney; Univ. of Queensland, Austra- ia. Center-of-mass motion fundamen- ally limits atom laser coherence proper- ies. We analyse the quantum properties of center of mass motion, calculate COM emperatures in evaporative cooling, and relate this to the condensate fraction and			OPMB6 • 5:30 p.m. Light-Emitting Electrochemical Cell Direct Probing of Doping Progressic and Emission, Ludvig Edman', Joon-I Shin', Nathaniel D. Robinson', Magn Berggren', Steven Xiao'; 'Dept. of Physi Umad Univ, Sweden, <sup>2</sup> Dept. of Science an Technology, Linköpings Universitet, Sw den, <sup>3</sup> Organic Vision Inc., Canada. By c rectly probing the doping progression an the emission zone in a large number different wide-gap light-emitting electr chemical cells, we are able to establish k criteria for the optimized operation such devices.
	and ation and pia Correction— ed :15 p.m. Invited ling Human Accommoda- esbyopia by <i>in vivo</i> Imaging <i>rior Segment, Jane Koretz;</i> <i>y and Biophysics Program,</i> <i>Polytechnic Inst., USA.</i> g photography, high-resolu- nd other non-invasive meth- nused to characterize accom- id presbyopia development in thuman eyes. The resultant tides a framework for accom- DL design and testing.	And AliceContinuedbigCorrection—ContinuedcistContinuedContinuedcist <td< td=""><td>And and pia Correction—edContinuededContinuedets p.m. InvitedLMG4 • 5:15 p.m.ling Human Accommoda- esbyopia by <i>in vivo</i> Imaging rior Segment, Jane Koretz, y and Biophysics Program, Polytechnic Inst., USA. g photography, high-resolu- do ther non-invasive meth- nu used to characterize accom- do presbyopia development in th thuman eyes. The resultant des a framework for accom- DL design and testing.LMG5 • 5:30 p.m. Center of Mass Motion in Atom Lasers, Peter D. Drummond, Timothy Vaughan, Joel Corney; Univ. of Queensland, Austra- lia. Center of mass motion fundamen- tally limits atom laser coherence proper- ties. We analyse the quantum properties of center of mass motion, calculate COM temperatures in evaporative cooling, and relate this to the condensate fraction and</td><td>nodation and pia Correction— edContinuedContinued15 p.m. Invited ting Human Accommoda tiss byopia by in vivo Imaging ry and Biophysics Program, Polytechnic Inst., USA; g photography, high-resolu- do de resolution of a BEC Colliding with a di- mused to characterize accommoda do persolypia development in the thermostry. Caber Micro of a BEC with a di- program and testing.OFME6 + 5:15 p.m. Invited Advanced Surface Finishing through the Application of Novel CMP Enabling Technology, Kevin J. Moegenbrag, Join Matthew J. Partlow, Aephraim M. Sterke, Chris W. Elleon, Rockson Chang, Matthew J. Partlow, Aephraim M. Study the interaction of a BEC with a di- propt of the progress of experiments to study the interaction of a BEC with a di- propt of the progress of experiments to study the interaction of a BEC with a di- propt acvelopment in the therma eves. The resultant des a framework for accom- D. I design and testing.CIMG5 + 5:30 p.m. Cark, JETRE Oncomparison of the progress of comparison of the progress of</td></td<>	And and pia Correction—edContinuededContinuedets p.m. InvitedLMG4 • 5:15 p.m.ling Human Accommoda- esbyopia by <i>in vivo</i> Imaging rior Segment, Jane Koretz, y and Biophysics Program, Polytechnic Inst., USA. g photography, high-resolu- do ther non-invasive meth- nu used to characterize accom- do presbyopia development in th thuman eyes. The resultant des a framework for accom- DL design and testing.LMG5 • 5:30 p.m. Center of Mass Motion in Atom Lasers, Peter D. Drummond, Timothy Vaughan, Joel Corney; Univ. of Queensland, Austra- lia. Center of mass motion fundamen- tally limits atom laser coherence proper- ties. We analyse the quantum properties of center of mass motion, calculate COM temperatures in evaporative cooling, and relate this to the condensate fraction and	nodation and pia Correction— edContinuedContinued15 p.m. Invited ting Human Accommoda tiss byopia by in vivo Imaging ry and Biophysics Program, Polytechnic Inst., USA; g photography, high-resolu- do de resolution of a BEC Colliding with a di- mused to characterize accommoda do persolypia development in the thermostry. Caber Micro of a BEC with a di- program and testing.OFME6 + 5:15 p.m. Invited Advanced Surface Finishing through the Application of Novel CMP Enabling Technology, Kevin J. Moegenbrag, Join Matthew J. Partlow, Aephraim M. Sterke, Chris W. Elleon, Rockson Chang, Matthew J. Partlow, Aephraim M. Study the interaction of a BEC with a di- propt of the progress of experiments to study the interaction of a BEC with a di- propt of the progress of experiments to study the interaction of a BEC with a di- propt acvelopment in the therma eves. The resultant des a framework for accom- D. I design and testing.CIMG5 + 5:30 p.m. Cark, JETRE Oncomparison of the progress of comparison of the progress of

Highland A	Highland B	Highland C	Highland D	Highland E	Highland F
Frontiers in Optics	Laser	Science		Frontiers in Optics	
	LME • Symposium on Undergraduate Research II—Continued	LMF • Lasers, Amplifiers and Waveguides— Continued			
		<ul> <li>LMF9 • 5:45 p.m.</li> <li>Improved Narrow Wavelength Band Blocking Filters, Zhenshan Yang', Philip Chak', Rajiv Iyer', J. Stewart Aitchisor', John E. Sipe'; 'Dept. of Physics, Univ. of Toronto, Canada, 'Dept. of Electrical and Computer Engineering, Univ. of Toronto, Canada. We show that parametric ampli- fication can be greatly enhanced in microring resonator structures even in the presence of material and modal disper- sion, without the need for artificially structuring the nonlinear properties of the waveguides.</li> <li>LMFL0 • 6:00 p.m.</li> <li>Enhanced Parametric Amplification in AlGaAS Microring Resonators, Hong Lin, Htay M. Hlaing; Bates College, USA. Transverse-mode vertical-cavity surfac- emitting laser (VCSEL) by adjusting algnment of the feedback mirror. When the feedback is strong, single transverse mode is obtained in a wide current range.</li> </ul>			

5:45 p.m.-6:00 p.m. OFMF • OF&T Poster Session Wrap-up, Hyatt Grand Ballroom G

6:00 p.m.-8:30 p.m. OSA Student Member Welcome Reception, Saddle Ridge Entertainment Resort

NOTES

Highland G	Highland H	Highland J	Highland K	Hyatt Grand Ballroom E/F	Hyatt Regency Ballroom A/B
Frontiers in Optics		Laser S	cience	OF&T	OPE
	FMN • Advances in Understanding Accommodation and Presbyopia Correction— Continued				
	FMN3 • 5:45 p.m. Invited Advances in the Design of Intra-Ocular Lenses for Presbyopia Correction, Alan Lang; ReVision Optics, USA. FDA ap- proved intraocular lens optical designs demonstrate improved intermediate or near visual function. Full restoration of accommodation has yet to be achieved. Current designs under development are described and the degree of presbyopic correction summarized.				

5:45 p.m.-6:00 p.m. OFMF • OF&T Poster Session Wrap-up, Hyatt Grand Ballroom G

6:00 p.m.-8:30 p.m. OSA Student Member Welcome Reception, Saddle Ridge Entertainment Resort

NOTES

Highland A	Highland B	Highland C	Highland D	Highland E	Highland F
		Frontiers	in Optics		
8:00 a.m.–9:45 a.m. FTuA • A Half Century of Holography, Optical Signal Processing, Diffractive Optics and Art I: A Tribute to Emmett Leith James R. Fienup; Inst. of Optics, Univ. of Rochester, USA, Presider	8:00 a.m.–9:45 a.m. FTuB • Photonic Metamaterials II Martin Wegener; Karlsruhe Univ., Germany, Presider	8:00 a.m.–9:45 a.m. FTuC • Metamaterials and Negative Refraction II Presider to Be Announced	8:00 a.m.–9:45 a.m. FTuD • Photofluidics I Presider to Be Announced	8:00 a.m.–9:45 a.m. FTuE • Scattering and Tissue Properties Gregory Faris; SRI Intl., USA, Presider	8:00 a.m.–9:45 a.m. FTuF • Ultrafast Control of Laser/Matter Interactions I David H. Reitze; Univ. of Florida, USA, Presider
FTuA1 • 8:00 a.m. Invited Emmett Leith and the Solidification of a Communications Viewpoint in Optics, Joseph W. Goodman; Stanford Univ., USA. The invention of the carrier frequency hologram by Emmett Leith and his col- leagues energized a remarkable influx of communications ideas into optics, and helped solidify the role of optics in elec- trical engineering.	FTuB1 • 8:00 a.m. Invited Multi-Wave Interaction in Nanostruct- ured Materials, <i>Ildar R. Gabitov; Univ. of</i> <i>Arizona, USA.</i> We investigated paramet- ric amplification and second-harmonic generation arising from three-wave inter- action in nanocomposite materials with negative refractive index. The sign of the refractive index is assumed to change with the frequencies of the interacting waves.	FTuC1 • 8:00 a.m. Counter-Propagating Pulses in a NIM Cavity, Domenico de Ceglia', Antonella D'Orazio', Michael Scalora'; 'Politecnico di Bari, Italy, <sup>2</sup> Charles M. Bowden Res. Ctr., USA. We study second harmonic genera- tion in a metamaterial cavity. We show that both SHG and linear material losses may be controlled by exciting the cavity using counter-propagation pulses.	FruD1 • 8:00 a.m. Invited Applications of Optical Resonance to Biological Sensing and Imaging, <i>Selim</i> <i>Unlu, Bennett Goldberg; Boston Univ,</i> <i>USA</i> . Optical resonators designed for bio- logical sensing and imaging are demon- strated to yield sub-nanometer position accuracy in DNA conformation, high- sensitivity in ring-resonators for biosensing, and massively parallel, non- labeled detection in a Resonant Cavity Imaging Biosensor.	FTUE1 • 8:00 a.m. Red Blood Cell Fluctuations During Osmolarity Changes, Gabriel Popescu', YongKeun Park', Catherine A. Best- Popescu', Kamran Badizadegan', Ramachandra R. Dasari', Michael S. Feld'; 'MIT, USA, <sup>2</sup> Harvard Medical School and Massachusetts General Hospital, USA. Us- ing optical interferometry, we quantified the volumetry and nanoscale thermal fluctuations of red blood cells. We found that the mean squared displacement of the cell membranes correlate with both cell morphology and osmolarity-induced volume changes.	FTuF1 • 8:00 a.m. Invited Control of Quantum Phenomena with Cooperating Photonic and Material Re- agents, Herschel Rabitz; Princeton Univ., USA. A high degree of control over broad classes of quantum dynamics phenomena can be achieved by suitably tailored pho- tonic reagent laser pulses working coop- eratively with tailored material reagents.
		FTuC2 • 8:15 a.m. Coupled Resonances to Increase Band- widths of Metamaterial Antennas, An-		FTuE2 • 8:15 a.m. Modeling of the Internal Optical Struc- ture of the Nuclei of B-Cells, <i>R. Scott</i>	

Brock<sup>1</sup>, Huafeng Ding<sup>1</sup>, Douglas A. Weidner<sup>1</sup>, Thomas J. McConnell<sup>1</sup>, Xin-Hua

Hu<sup>1</sup>, Judith R. Mourant<sup>2</sup>, Jun Q. Lu<sup>1</sup>; <sup>1</sup>East

Carolina Univ., USA, <sup>2</sup>Los Alamos Natl.

Lab, USA. Inhomogeneity within B-cell

nuclei is modeled according to the fea-

ture of intensity distribution in images of

B-cells stained with a DNA-binding dye for light scattering simulations. Results from FDTD simulations are compared

with experiment results.

Coupled Resonances to Increase Bandwidths of Metamaterial Antennas, Andrea Alù, Nader Engheta; Univ. of Pennosylvania, USA. Metamaterial or plasmonic nanoparticles employed as scatterers may represent new elements for nanoantenna devices. We explore how coupling closely packed plasmonic nanoparticles may provide an increase in the bandwidth of such radiators.

Highland G	Highland H	Highland J	Highland K	Hyatt Grand Ballroom E/F	Hyatt Regency Ballroom A/B
Frontiers in Optics		Laser Science		OF&T	OPE
8:00 a.m.–9:45 a.m. FTuG • High-Power Optics: State-of-the-Art I Lahsen Assoufid; Argonne Natl. Lab, USA, Presider	8:00 a.m.–10:00 a.m. LTuA • Cold Rydberg Gases Steven L. Rolston; Univ. of Maryland, USA, Presider	8:00 a.m.–9:30 a.m. LTuB • Ultracold Molecules I: Magneto- Association via Feshbach Resonances William Stwalley; Univ. of Connecticut, USA, Presider	8:00 a.m.–9:45 a.m. LTuC • Spintronix and Quantum Information I Jeremy Levy; Univ. of Pittsburgh, USA, Presider	8:00 a.m9:45 a.m. OFTuA • Fabrication and Testing of Aspheres Christof Pruss; Univ. of Stuttgart, Germany, Presider	8:00 a.m.–9:30 a.m. OPTuA • Light Emission III Presider to Be Announced
FTuG1 • 8:00 a.m. Invited The National Ignition Facility: Over- view and Optical Engineering Chal- lenges, J. Nan Wong: Lawrence Livermore Natl. Lab, USA. The National Ignition Facility at LLNL when complete will be the world's largest and most energetic la- ser system. This talk will overview the NIF Laser system's architecture, from the re- generative amplifier to the target cham- ber.	LTuA1 • 8:00 a.m. Invited Using Laser Cooling to Study Plasma Physics, Steven Rolston, Robert Fletcher, Xianli Zhang; Univ. of Maryland, USA. Ultracold neutral plasmas are formed by photoionizing laser-cooled atoms. The resulting plasmas are the coldest neutral plasmas ever formed, exhibiting a rich variety of behavior, including Rydberg atom formation, driven expansion, and plasma instabilities.	LTuB1 • 8:00 a.m. Invited Production of Cold Molecules via Mag- netically Tunable Feshbach Resonances, <i>Thorsten Köhler; Univ. of Oxford, UK. Di-</i> atomic molecules have been produced in cold gases using magnetically tunable Feshbach resonances. Based on an intro- duction to the technique of linear mag- netic field sweeps, we discuss the associa- tion of clusters consisting of three atoms.	LTuC1 • 8:00 a.m. Invited Imaging and Manipulating Single Spins in Diamond, David Awschalom, Ronald Hanson, Felix Mendoza, Ryan Epstein; Univ. of California at Santa Barbara, USA. We describe an angle-resolved magneto- photoluminescence microscope used to investigate electron spin interactions of single nitrogen-vacancy centers in dia- mond. Spatially-resolved spectroscopy and electron spin resonance measure- ments reveal single and coupled coherent spin dynamics at room temperature.	OFTUA1 • 8:00 a.m. Invited Medium Precision Geometrical Test for Very Fast Aspheres, <i>Rufino Diaz-Uribe</i> , <i>Manuel Campos-Garcia; UNAM, Mexico</i> . Null screens producing a perfect square array of points after reflection on a test surface are proposed. They are useful for concave, convex and off axis surfaces with F/#<1 and do not require null lenses.	<b>OPTUA1 • 8:00 a.m.</b> Invited Encapsulation of OLEDs, <i>Robert Jan</i> Visser, Vitex Systems, USA. No abstract available.

NOTES

Highland A	Highland B	Highland C	Highland D	Highland E	Highland F
		Frontiers	in Optics		
FTuA • A Half Century of Holography, Optical Signal Processing, Diffractive Optics and Art I: A Tribute to Emmett Leith—Continued	FTuB • Photonic Metamaterials II— Continued	FTuC • Metamaterials and Negative Refraction II— Continued	FTuD • Photofluidics I— Continued	FTuE • Scattering and Tissue Properties— Continued	FTuF • Ultrafast Control of Laser/Matter Interactions I—Continued
FTuA2 • 8:30 a.m. Invited Emmett's Question, Adolf Lohmann; Univ. Erlangen-Nuremberg, Germany. The contribution reflects on a conversation with Emmett Leith on the Wigner func- tion.	<b>FTuB2 • 8:30 a.m.</b> Giant Transmission and Dissipation in Perforated Films Mediated by Surface Phonon Polaritons, <i>Gennady Shvets</i> , <i>Dmitriy Korobkin, Yaroslav Urzhumov</i> , <i>Burton Neuner III; Univ. of Texas at Aus-</i> <i>tin, USA.</i> Measurements of mid-IR light transmission through optically thin SiC membranes perforated by an array of sub- wavelength holes reveal giant transmis- sion/absorption, explained in terms of the effective permittivity $\varepsilon_{\text{eff}}(\omega)$ of the perfo- rated film.	FTuC3 • 8:30 a.m. Optical Magnetic Dipole Interactions for Dielectric Metamaterials, Samuel L. Oliveira, Stephen C. Rand; Univ. of Michi- gan, USA. An intense magneto-optic ef- fect, magnetic dipole radiation, is pre- dicted and observed in a dielectric liquid. The results suggest magnetic resonant response at optical frequencies can be obtained leading to the development of unstructured metamaterials.	FTuD2 • 8:30 a.m. Fluorescence Correlation Spectroscopy of Single Molecules on a Chip, Dongliang Yin', John P. Barber', Aaron R. Hawkins', Holger Schmidt'; 'Univ. of California at Santa Cruz, USA, 'Brigham Young Univ., USA. We demonstrate fluorescence cor- relation spectroscopy with single mol- ecule sensitivity using planar integrated optofluidics. An analytic model to de- scribe the diffusion characteristics inside liquid-core waveguides is developed and used to determine molecule concentra- tion and mobility.	FTuE3 • 8:30 a.m. Live Cell Refractometry Using Microfluidic Devices, Gabriel Popescu, Niyom Lue, Kamran Badizadegan, Ramachandra R. Dasari, Michael S. Feld; MIT, USA. Using quantitative phase im- aging, we measured the average refractive index associated with live cells. We used microchannels to decouple the contribu- tions to the phase signal of the cell refrac- tive index and thickness.	FTuF2 • 8:30 a.m. Invited Understanding Strong Field Learnin Control of Atomic and Molecular D namics, Thomas Weinacht; SUNY Sto Brook, USA. This talk will focus on un covering mechanism in closed loop of herent control experiments. The exper ments, which use shaped ultrafast las pulses, range from strong field populatio transfer in atoms to fragmentation of polyatomic molecules.
	FTuB3 • 8:45 a.m. SHG in Lithium Niobate Based Bragg Reflection Waveguides, <i>Ritwick Das</i> , <i>Krishna Thyagarajan</i> ; <i>Indian Inst. of Tech- nology, Delhi, India.</i> A novel design for second harmonic generation using quasi phase-matching in Bragg reflection waveguides is proposed. The structure exhibits very large bandwidth for the sec- ond harmonic generation with high effi- ciency as compared to conventional waveguides.	<b>FTuC4 • 8:45 a.m.</b> Imaging of Photonic Crystal with Absolute Value of Effective Refractive Index Less than Unity, <i>Guilin Sun, Andrew G.</i> <i>Kirk; McGill Univ., Canada.</i> We investi- gate the imaging properties of photonic crystal slab with an effective refractive index n <sub>eff</sub> of -0.8. the resulting larger im- age distances are advantageous for some applications such as bio-medical imaging and bio-sensing.	FTuD3 • 8:45 a.m. Evanescent Coupling of Fluorescence Emission into Waveguide Modes for In- tegrated Biochemical Sensors, Lirong Wang <sup>1</sup> , Nasser Peyghambarian <sup>1</sup> , Sergio B. Mendes <sup>1,2</sup> ; <sup>1</sup> College of Optical Sciences, Univ. of Arizona, USA. <sup>2</sup> Dept. of Chemis- try, Univ. of Arizona, USA. Fluorescence emission of radiating-molecules in close proximity to bound waveguide modes is investigated. Electromagnetic power coupled into guided, radiation, and sub- strate modes are calculated; waveguide geometries that maximize power coupling into guided modes are analyzed.	FTuE4 • 8:45 a.m. Improved Simulations for Measuring Microbicidal Gel Thickness Using Low- Coherence Interferometry, Kelly E. Braun, Adam Wax; Duke Univ., USA. Spectral-domain low coherence interfer- ometry is used to measure the thickness of microbicidal gels as applied to realistic tissue phantoms. Reflections originating between the gel and phantom are ana- lyzed to give thickness measurements.	
FTuA3 • 9:00 a.m. Invited	FTuB4 • 9:00 a.m. Confirmation of the Validity of the	FTuC5 • 9:00 a.m. Singularity Statistics in Quasi-1D Ran-	FTuD4 • 9:00 a.m. Invited	FTuE5 • 9:00 a.m. Diffraction Phase and Fluorescence Mi-	FTuF3 • 9:00 a.m. Control and Selective Addressing

Profiting from Leith's Inventions, Ken Haines; Consultant, USA. Holography's evolution from Leith's inventions to commercial success is examined. Twenty years elapsed before holograms were applied to credit cards, the first major profitable venture. Their presence on the euro represents holography's greatest commercial success.

Tuesday, October 10

Confirmation of the Validity of the Rayleigh Hypothesis in a Concave Metal Grating, Alexander V. Tishchenko; Univ. Jean Monnet, France. The Rayleigh hypothesis is unexpectedly confirmed in a metal grating having concave anvil shape grooves. The reference method is the exact modal method. Singularity Statistics in Quasi-1D Random Systems, Sheng Zhang<sup>1</sup>, Bing Hu<sup>1</sup>, Patrick Sebbah<sup>2</sup>, Azriel Genack<sup>1</sup>; 'Queens College of City Univ. of New York, USA, <sup>2</sup>CNRS and Univ. de Nice-Sophia Antipolis, France. Phase Singularities and their topological charges and screening are measured at the output surface of quasi-1D random systems. Statistics of singularities<sup>2</sup> displacement with frequency shift for diffusive and strongly correlated waves are compared.

Sensing, Yeshaiahu Fainman, Uriel Levy, Alex Groisman, Kyle Kampbell, Shayan Mookherjea, Lin Pang, Kevin Tetz; Univ. of California at San Diego, USA. We present a 2X2 optofluidic switch (1 dB insertion loss, 20 dB extinction ratio operating at 20 msec); an optofluidic adaptive lens, a tunable cladding microring resonator (extinction ratio 37 dB); and plasmonic optofluidic sensor.

croscopy, Gabriel Popescu<sup>1</sup>, YongKeun Park<sup>1</sup>, Kamran Badizadegan<sup>2</sup>, Ramachandra R. Dasari<sup>1</sup>, Michael S. Feld<sup>1</sup>; <sup>1</sup>MIT, USA, <sup>2</sup>Dept. of Pathology, Harvard Medical School and Massachusetts General Hospital, USA. We developed simultaneous quantitative phase and epi-fluorescence microscopy of live cells. The sub-nanometer path-length stability is demonstrated by studying cell membrane fluctuations,

while the composite phase-fluorescence imaging mode is exemplified with mitotic

kidney cells.

Control and Selective Addressing of Molecular Rotational Wave Packets by Femtosecond Pulses, Sharly Fleischer, Ilya Sh. Averbukh, Yehiam Prior; Weizmann Inst. of Science, Israel. Selective alignment by femtosecond pulses of molecules in multi-component mixtures is shown to be a powerful tool for the detection, identification, and separation of chemically close species.

Highland G	Highland H	Highland J	Highland K	Hyatt Grand Ballroom E/F	Hyatt Regency Ballroom A/B
Frontiers in Optics		Laser Science		OF&T	OPE
FTuG • High-Power Optics: State-of-the-Art I— Continued	LTuA • Cold Rydberg Gases—Continued	LTuB • Ultracold Molecules I: Magneto- Association via Feshbach Resonances—Continued	LTuC • Spintronix and Quantum Information I— Continued	OFTuA • Fabrication and Testing of Aspheres— Continued	OPTuA • Light Emission III—Continued
FTuG2 • 8:30 a.m. Invited High Average Power Optical Systems for the Jefferson Lab FEL, Michelle D. Shinn; Thomas Jefferson Natl. Accelerator Facil- ity, USA. High average power free-elec- tron lasers based on energy-recovering accelerators challenges the laser designer to deliver stable output over a long pe- riod of time. This talk discusses our ex- periences at the FEL User Facility.	LTuA2 • 8:30 a.m. Invited Interactions and Trapping of Cold Rydberg Atoms, Georg Raithel; Univ. of Michigan, USA. Collision-induced inter- actions of cold Rydberg atoms and the magnetic trapping of diamagnetic Rydberg atoms will be described. The ef- fect of an excitation blockade on the sta- tistics of the Rydberg-atom excitation number will also be discussed.	LTUB2 • 8:30 a.m. Invited Raman-Induced Oscillation between an Atomic and a Molecular Quantum Gas, Daniel Heinzen; Univ. of Texas, USA. We drive stimulated Raman photoassociation transitions of pairs of Rb atoms in a Mott insulator state of an optical lattice. Revers- ible oscillations between an atomic and molecular gas are observed.	LTUC2 • 8:30 a.m. Invited Spin-Based Quantum Information Pro- cessing in Diamond, Fedor Jelezko; Univ. of Stuttgart, Germany. Defects in diamond may have a large impact on solid state quantum physics in general and quantum information processing and communica- tion in particular. This contribution will highlight recent results on the nitrogen vacancy center.	<b>OFTuA2 • 8:30 a.m.</b> AsphERO5: Using Advanced Tactile Surface Analysis for Economic Fabrica- tion of Precision Optics, Helge Thiess <sup>1</sup> , V. Giggel <sup>2</sup> , R. Börret <sup>2</sup> , U. Birnbaum <sup>4</sup> , M. Haag-Pichl <sup>3</sup> ; <sup>1</sup> Carl Zeiss AG, Germany, <sup>2</sup> Carl Zeiss Jena GmbH, Germany, <sup>3</sup> FH Aalen, Germany, <sup>4</sup> Jenoptik AG, Germany, <sup>3</sup> Schneider OM, Germany, Asphero5 is a funded research project aiming for ad- vances in the economic fabrication of high precision aspheres. Presentation fo- high precision aspheres. Presentation fo- cuses on the PSD analysis for mid spatial frequency errors of the classical process chain.	<b>OPTUA2 • 8:30 a.m.</b> Triplet-Polaron Quenching in Conju- gated Polymers, Dirk Hertel, Klaus Meerholz; Inst. of Physical Chemistry, Univ. of Cologne, Germany. The influence of polaron quenching on phosphorescence of PtOEP doped poly-spirobifluorene is investigated. We are able to derived a trip- let polaron quenching constant of 10 <sup>-13</sup> cm x s <sup>1</sup> , showing the importance of this decay mechanism.
				<b>OFTUA3 • 8:45 a.m.</b> Measurement the Profile of a Non -Symmetric Lens, by One-Dimensional Integration of the Irradiance Transport Equation, Luis Rodríguez-Castillo <sup>1</sup> , Fermin S. Granados-Agustín <sup>1</sup> , Eva Acosta-Plaza <sup>2</sup> , Alejandro Cornejo-Rodríguez <sup>1</sup> ; <sup>1</sup> INAOE, Mexico, <sup>2</sup> Area de Optica, Departemento de Optica Aplicada, Spain. The hyperbolic shape of a lens was found, using the irradiance measurement made along a slit. This measurement was considered one-dimensional irradiance distribution, and the Irradiance Transport Equation (ITE) was used by direct integration.	<b>OPTUA3 • 8:45 a.m.</b> Effects of External Physical Parameters on Light Emission from Alq <sub>3</sub> Films, <i>Giuseppe Baldacchini', Piero Chiacchia-</i> retta <sup>1</sup> , Qian-Ming Wang <sup>1</sup> , Tommaso Baldacchini', Ramchandra Balaji Pode <sup>2</sup> ; <sup>1</sup> ENEA, Italy, <sup>2</sup> Harvard Univ., USA, <sup>3</sup> Nagpur Univ, India. Photoluminescence from Alq, films is described by four com- ponents with different spectral and time features, which depend markedly on en- vironmental conditions. In particular, spectra evolve through activation-like processes towards more stable shapes with increasing temperature.
FTuG3 • 9:00 a.m. Invited Optics for X-Ray FEL, John Arthur; SLAC-LCLS, USA. The novel properties of X-ray free-electron lasers will present unique challenges to the optical systems which will condition their radiation. Careful design, new materials, and preci- sion construction will be needed.	LTuA3 • 9:00 a.m. Invited Interaction between Cold Rydberg At- oms, Daniel Comparat, Amodsen Chotia, Matthieu Viteau, Thibault Vogt, Jianming Zhao, Pierre Pillet; Lab Aimé Cotton, France. Van der Waals or dipole-dipole long range interactions lead to exciting phenomenon in cold Rydberg sample: formation and recombination of ultracold plasmas and observation of the dipole blockade effect with possible use for quantum information.	<b>LTUB3 • 9:00 a.m. Invited</b> <b>Tuning the Interactions in an Atomic</b> <b>Fermi-Bose Mixture</b> , <i>Giovanni</i> <i>Mondugno</i> , <i>Giacomo Roati</i> , <i>Chiara</i> <i>D'Errico</i> , <i>Francesca Ferlaino</i> , <i>Matteo</i> <i>Zaccanti</i> , <i>Massimo Inguscio</i> ; <i>LENS/Univ</i> . <i>of Florence</i> , <i>Italy</i> . We investigate an ultracold <sup>40</sup> K- <sup>57</sup> Rb Fermi-Bose quantum gas with tunable interaction via Feshbach resonances. This realizes a system where to study phenomena such as formation of polar molecules and exotic quantum phases.	<b>LTUC3 • 9:00 a.m.</b> <b>Hidden Geometric Phases and</b> <b>Holonomies of Four Level System,</b> <i>Dmitry Uskov, Ravi Rau; Louisiana State</i> <i>Univ,, USA.</i> We derive a set of new geo- metric phases in a four-level system ex- ploiting accidental isomorphism between SU(4) and Spin(6) groups. Higher dimen- sional generalization of the Bloch sphere, visualizing quantum geometry of 4-level system, is described.	OFTUA4 • 9:00 a.m. Off-Axis Mirror Manufacturing, Chris- tian du Jeu <sup>1</sup> , Hélène Ducollet <sup>1</sup> , Maryline Davi <sup>1</sup> , Philippe Cheroutre <sup>2</sup> , Trevor B. Winstone <sup>2</sup> ; Société Européenne de Systèmes Optiques, France, <sup>2</sup> Alcatel Alenia Space, France, <sup>2</sup> CCLRC Rutherford Appleton Lab, UK. Discussion on large off-axis mirror manufacturing is presented with ex- amples, including lightweighted mirror, direct off-axis polishing or parent mirror and very large departure. Also compari- son between processes was made.	<b>OPTUA4 • 9:00 a.m.</b> Charge Carriers and Triplets in OLED Devices Studied by Electrically Detected Magnetic Resonance, Thomas D. Pawlik, Denis Kondakov, Ralph Young, Marina Kondakova; Eastman Kodak Company, USA. Organic light-emitting diodes were investigated with electron paramagnetic resonance using the device conductivity as the detection channel. This type of spectroscopy provides information about triplet energy transfer and the location of the recombination zone.

91

Tuesday, October 10

Highland A	Highland B	Highland C	Highland D	Highland E	Highland F
		Frontiers	in Optics		
FTuA • A Half Century of Holography, Optical Signal Processing, Diffractive Optics and Art I: A Tribute to Emmett Leith—Continued	FTuB • Photonic Metamaterials II— Continued	FTuC • Metamaterials and Negative Refraction II— Continued	FTuD • Photofluidics I— Continued	FTuE • Scattering and Tissue Properties— Continued	FTuF • Ultrafast Control of Laser/Matter Interactions I—Continued
	FTuB5 • 9:15 a.m. Coherence Length for Second Harmonic Generation in Generic, One-Dimen- sional Structures, Nadia Mattiucci <sup>1</sup> , Giuseppe D'Aguanna <sup>2</sup> , Michael Scalora <sup>2</sup> , Mark J. Bloemer <sup>2</sup> ; <sup>1</sup> Time Domain Corp, USA, <sup>2</sup> Charles M. Bowden Res. Facility, USA. We find an analytic expression for second harmonic conversion efficiency in generic, one-dimensional structures, and define a coherence length for the process in an unambiguous way. We provide nu- merical examples that confirm the ana- lytical results.	FTuC6 • 9:15 a.m. Quasi-Modes in Disordered Waveguide with Gain, Alexey G. Yamilov; Univ. of Missouri-Rolla, USA. Disorder realiza- tions that contribute to bulk of conduc- tance distribution in passive system are shown to strongly contribute to large-g tail of the distribution in system with gain. Explanation in terms of waveguide quasi- modes is given.		FTuE6 • 9:15 a.m. Biomechanical Studies of Living Cells Using the Optical Stretcher, Carolyn L. Posey, Meg M. Marquardt, Russell P. Wolfe, Michael G. Nichols; Creighton Univ, USA. The optical stretcher is a novel biophotonic device capable of trapping and stretching individual biological cells. A geometrical optics model of force gen- eration is used to determine cellular elas- ticity. Laser induced heating is carefully considered.	FTuF4 • 9:15 a.m. Femtosecond Coherent Control of Two- Photon Absorption in Cesium, Charlie Barnes <sup>1</sup> , Matt E. Anderson <sup>2</sup> ; <sup>1</sup> Del Mar Photonics, USA, <sup>2</sup> San Diego State Univ., USA. Shaped, amplified pulses from a Tissapphire laser were used to excite two- photon transitions in atomic cesium. Both amplitude and phase shaping were used to coherently manipulate the two- photon absorption.
FTuA4 • 9:30 a.m. Long-Wave Infrared Holography Using a Microbolometer Array, Nicholas George, Kedar Khare, Wanli Chi; Inst. of Optics, Univ. of Rochester, USA. Infrared holographic diffraction gratings and other simple objects have been recorded on sensitive microbolometer arrays. We describe useful recording setups and play- back for these infrared electronic holo- grams. Research dedicated to Professor Leith, beloved colleague.	<b>FTuB6 • 9:30 a.m.</b> Observation of Light Propagation via Whispering Gallery Modes in 3D Net- works of Coupled Spherical Cavities, Vasily N. Astratov, Shashanka P. Ashili, Andrey M. Kapitonov; Univ. of North Caro- lina at Charlotte, USA. We present spec- troscopic evidence for efficient optical transport via coupled whispering gallery modes in 3D networks of slightly disor- dered spherical cavities with attenuation length in excess of 50 μm.	<b>FTuC7 • 9:30 a.m.</b> Nonlinear Photonic Quasicrystals for General $\chi^{(2)}$ Processes, Alon Bahabad, Noa Voloch, Ady Arie, Ron Lifshitz; Tel- Aviv Univ., Israel. A nonlinear photonic quasicrystal accommodating any set of arbitrary $\chi^{(2)}$ processes can be designed using a known quasi-crystallographic al- gorithm. We demonstrate the design of multiple second harmonic generation and of cascaded polarization rotation.	<b>FTuD5 • 9:30 a.m.</b> Heavy Water Detection Using Ultra- High-Q Microcavities, Andrea M. Armani, Kerry J. Vahala; Caltech, USA. Ultra-high Q resonators immersed in H <sub>2</sub> O have a lower Q than those in D <sub>2</sub> O due to the higher optical absorption. By monitoring the cavity-Q, concentrations of .0001% (1ppmv) of D <sub>2</sub> O in H <sub>2</sub> O have been detected.	FTuE7 • 9:30 a.m. Simulation of a Theta Line-Scanning Confocal Microscope, Blair K. Simon, Charles A. DiMarzio; Northeastern Univ., USA. A 2D FDTD computational model of optical propagation in human skin was used to evaluate a confocal reflectance theta microscope. The model improved our understanding of the performance of this microscope.	FTuF5 • 9:30 a.m. Dark State Resonances in a Ca Hollow Cathode Lamp, Luis de Araujo <sup>1</sup> , Silvânia A. de Carvalho <sup>1</sup> , Luciano S. Cruz <sup>1</sup> , Armando Mirage <sup>2</sup> , Daniel Pereira <sup>1</sup> , Flávio Cruz <sup>1</sup> ; 'Univ. Estadual de Campinas, Bra- zil, <sup>2</sup> Inst. de Pesquisas Energéticas e Nucleares, Brazil. We observed dark state resonances in Ca vapor from a hollow cathode lamp. Detection via the optogalvanic signal from the lamp was found to be much more sensitive than via a standard optical detection.

9:45 a.m. Ribbon-Cutting to Open Exhibit, Empire Hall

9:45 a.m.-10:15 a.m. Coffee Break, Empire Hall 9:45 a.m.-10:15 a.m. Coffee Break, Hyatt Grand Ballroom G

Tuesday, October 10

Highland G	Highland H	Highland J	Highland K	Hyatt Grand Ballroom E/F	Hyatt Regency Ballroom A/B	
Frontiers in Optics		Laser Science		OF&T	OPE	
FTuG • High-Power Optics: State-of-the-Art I— Continued	LTuA • Cold Rydberg Gases—Continued		LTuC • Spintronix and Quantum Information I— Continued	OFTuA • Fabrication and Testing of Aspheres— Continued	OPTuA • Light Emission III—Continued	
			LTUC4 • 9:15 a.m. Invited Optical and Electrical Detection of Spin- Polarized Transport, S. A. Crooker <sup>1</sup> , X. Lou <sup>2</sup> , M. Furis <sup>1</sup> , C. Adelmann <sup>2</sup> , D. L. Smith <sup>1</sup> , C. J. Palmstron <sup>2</sup> , Paul Crowel <sup>2</sup> , 'Los Alamos Natl. Lab, USA, <sup>2</sup> Univ. of Min- nesota, USA. Spin transport in lateral fer- romagnet-semiconductor-ferromagnet devices is studied using magneto-optical Kerr microscopy and electrical transport. Spin polarization images are obtained near the source and drain. Spin accumu- lation at the drain is detected electrically.	<b>OFTuA5 • 9:15 a.m.</b> High-Precision Measurements of the LMJ's Reflectors, Sébastien Petitrenaud, Philippe Voarino, Hervé Piombini, Frédéric Sabary, Daniel Marteau, CEA, France. The reflectors specifications of amplifying sec- tion of LMJ need to have spectral reflec- tance measurements more accurate. The innovative solution proposes to increase the precision of reflectance measurements and to detect heterogeneities in reflec- tance.	<b>OPTuA5</b> • <b>9:15</b> a.m. Tuning of the Emission of Organoboron Quinolate Polymers, <i>Frieder Jaekle, Yang</i> <i>Qin; Rutgers Univ., USA.</i> A new class of organoboron quinolate polymers have been prepared and their luminescence properties have been studied.	
FTuG4 • 9:30 a.m. Arbitrary Optical Pulse Generation by Chirped Pulse Stacking, Lin Honghuan, Sui Zhan, Wang Jianjun, Zhang Rui, Li Mingzhong; Res. Ctr. of Laser Fusion, China. A novel way to produce synchro- nized shaped ns pulse and compressible 100-psec pulse is demonstrated, this pulse shaping method has the potential use in Fast Ignition.	LTuA4 • 9:30 a.m. Inelastic Collisions in an Ultracold Cs Rydberg Gas, <i>Kim R. Overstreet, Arne</i> <i>Schwettmann, Jonathan Tallant, James P.</i> <i>Shaffer; Univ. of Oklahoma, USA.</i> We present measurements of inelastic colli- sions between ultracold Cs Rydberg at- oms using time-of-flight velocity distri- butions. The collision mechanism is identified by comparison to Rydberg atom pair potentials calculated using ma- trix diagonalization.			<b>OFTuAG • 9:30 a.m.</b> Measuring a Nanometer-Precision Asphere with Subaperture Stitching In- terferometry, Jon F. Fleig, Paul E. Murphy; QED Technologies, USA. An aspheric mir- ror with rms figure error of ~5 nm rms was measured using the SSI-A <sup>TM</sup> system. The measurements agreed well with null measurements of the same surface, and have improved lateral resolution as well.		
	LTuA5 • 9:45 a.m. Electric Quadrupole Transitions to Rydberg States and Anomalous Fine Structure Ratios in Ultracold <sup>85</sup> Rb, David Tong <sup>1</sup> , S. M. Farooqi <sup>1</sup> , E. G. M. van Kempen <sup>1,2</sup> , E. E. Eyler <sup>1</sup> , P. L. Gould <sup>1</sup> ; <sup>1</sup> Univ. of Connecticut, USA, <sup>2</sup> Eindhoven Univ. of Technology, Netherlands. Unexpectedly strong 55—>nd electric quadrupole tran- sitions have been observed in a <sup>85</sup> Rb MOT. We also report on the nonstatistical ratio of the fine-structure components of the dipole-allowed 55—>np transitions.					
9:45 a.m. Ribbon-Cutting to Open Exhibit, Empire Hall						
9:45 a.m.–10:15 a.m. Coffee Break, Empire Hall 9:45 a.m.–10:15 a.m. Coffee Break, Hyatt Grand Ballroom G						

Highland A	Highland B	Highland C	Highland D	Highland E	Highland F
Frontiers in Optics	Joint		Frontiers	in Optics	
10:15 a.m.–12:15 p.m. FTuH • A Half Century of Holography, Optical Signal Processing, Diffractive Optics and Art II: A Tribute to Emmett Leith Rod Alferness; Bell Labs, Lucent Technologies, USA, Presider	<b>10:15 a.m.–12:00 p.m.</b> JTuA • Molecules and Clusters in Strong Fields Presider to Be Announced	<b>10:15 a.m.–12:00 p.m.</b> FTul • Metamaterial Structures: Photonic Band Engineering I Presider to Be Announced	<b>10:15 a.m.–12:00 p.m.</b> <b>FTuJ • Photofluidics II</b> <i>Presider to Be Announced</i>	<b>10:15 a.m.–12:15 p.m.</b> FTuK • Leveraging Spectroscopic Signatures I Presider to Be Announced	10:15 a.m.–12:00 p.m. FTuL • Ultrafast Control of Laser/Matter Interactions II Presider to Be Announced
FuH1 • 10:15 a.m. Invited A History of the Optics Group at the Univ. of Michigan's Willow Run Lab, Kim A. Winick; EECS Dept., Univ. of Michigan, USA. The early history of the Optics Group at the University of Michigan's Willow Run Laboratory is presented and the seminal contributions of Emmett Leith to the fields of synthetic aperture radar and holography are highlighted.	JTUA1 • 10:15 a.m. Invited Imaging Molecular Structure and Dy- namics Using Laser Driven Recollisions, Jon Marangos', S. Baker', R. Torres', N. Kajumba', C. Haworth', J. Robinson', J. W. G. Tisch', C. Vozzi', F. Calegari', E. Benedetti', G. Sansone', S. Stagira', M. Nisoli', C. Altucci', C. Altucci', R. Velotta'; 'Imperial College, UK, 'Politenico, Italy, 'Univ. di Napoli, UK, 'Univ. di Napoli, Italy. Laser driven electron recollision pro- vides a unique tool for measuring the structure and dynamics of matter. We il- lustrate this with experiments that use HHG to measure molecular structure with sub-Angstrom spatial and sub- femtosecond temporal resolution.	FTul1 • 10:15 a.m. Invited Slow Light Engineering in Photonic Crystals, Toshihiko Baba, D. Mori, S. Kubo, T. Kawasaki; Yokohama Natl. Univ., Japan. Narrow bandwidth and strong dis- persion are crucial issues for slowlight. We discuss wideband dispersion-compen- sated slowlight in photonic crystal waveguides. An average group velocity of c/40 is experimentally demonstrated in a 6 THz bandwidth.	FTuJ1 • 10:15 a.m. Invited Micro- and Nanofluid Dynamics in Optofluidic and Nanophotonic Devices, Sudeep Mandal, Allen Yang, David Erickson; Cornell Univ., USA. Optofluidics represents the fusion of nanophotonics and microfluidics. Here we will discuss the coupling of nanoscale fluid dynamics with electromagnetics and how it can be exploited to create unique optical and bio- medical analysis devices.	FTuK1 • 10:15 a.m. Sensitivity Analysis of Detecting Plasmon Resonance Spectral Shifts for Nanoparticle Based Biosensors, Adam C. Curry, Adam Wax; Dept. of Biomedical Eng., Duke Univ., USA. Shifts in the plas- mon resonance of single nanoparticles are being investigated for biosensing applica- tions. A systematic analysis of the factors which influence uncertainties in the spec- tral data and a method for optimizing acquisition are presented.	Full • 10:15 a.m. Invited Quantum Control by Ultrafast Dressed State Tailoring, Matthias Wollenhaupt, Tim Bayer, Andreas Präkelt, C. Sarpe- Tudoran, Thomas Baumert; Univ. Kassel, Germany. Strong field quantum control using shaped intense femtosecond laser pulses is investigated. The physical mechanism relies on Selective Population Of Dressed States (SPODS). Ultrafast switching, high selectivity and tunability is demonstrated experimentally on atoms.
				FTuK2 • 10:30 a.m. Invited Interpreting Light Scattering from Cells Subjected to Oxidative Stress, Jeremy D. Wilson, Thomas H. Foster; Univ. of Roch- ester, USA. Scattering from cells subjected to oxidative stress reveals subtle changes in organelle morphology, including mi- tochondrial swelling induced by direct and indirect perturbation. Scattering from cells loaded with organelle-specific absorbers imposes constraints on or- ganelle refractive index.	

				Hyatt Grand	Hyatt Regency
Highland G	Highland H	Highland J	Highland K	Ballroom E/F	Ballroom A/B
Frontiers in Optics		Laser Science		OF&T	OPE
<b>10:15 a.m.–12:15 p.m.</b> <b>FTuM • Consumer Optics</b> <i>Scott A. Lerner; Hewlett</i> <i>Packard, USA, Presider</i>	<b>10:15 a.m.–12:00 p.m.</b> <b>LTuD • Quantum Optics I</b> Olivier Pfister; Univ. of Virginia, USA, Presider	10:15 a.m.–12:15 p.m. LTuE • Ultracold Molecules II: Photoassociative Spectroscopy and Ultracold Molecule Formation Nicholas Bigelow; Univ. of Rochester, USA, Presider	10:15 a.m.–12:30 p.m. LTuF • Carbon Nanotube Spectroscopy I Tony Heinz; Columbia Univ., USA, Presider	10:15 a.m.–12:15 p.m. OFTuB • Absolute Testing of Aspheres John Greivenkamp; Univ. of Arizona, USA, Presider	<b>10:15 a.m.–12:15 p.m.</b> <b>OPTuB • Organic Lasers</b> <b>and Charge Injection</b> <i>Presider to Be Announced</i>
FruM1 • 10:15 a.m. (nvited) Design of an Aspheric Refractive Tip for Wide-Angle Immersed Applications, John Tamkin <sup>1</sup> , Amar Kendale <sup>2</sup> ; <sup>1</sup> Optical Res. Associates, USA, <sup>2</sup> Guidant Systems, USA. This paper explores conformal op- tics solutions for applications such as dis- posable endoscope windows. While me- chanical and optical performance is important, surface reflections from typi- cal ring-illumination sources must also be considered in the optimization process.	<b>FuD1 • 10:15 a.m.</b> Invited Generation and Tomographic Analysis of Temporally-Delocalized Single Pho- tons, Alessandro Zavatta, Valentina Parigi, Milena D'Angelo, Marco Bellini; LENS/ Univ. of Florence, Italy. We report the ex- primental coherent delocalization of a single photon between two distinct tem- poral modes. Dual-mode quantum homodyne tomography is used to analyze the state and test for the violation of a Bell's-type inequality.	LUE1 • 10:15 a.m. Invited Photoassociation Spectroscopy of Ultracold Atoms and the Study of "Physicist's Molecules," a Review, Kevin Jones', Eite Tiesinga', Paul D. Lett', Paul S. Julienne'; 'Williams College, USA, 'Atomic Physics Div., Natl. Inst. of Standards and Technology, USA. Photoassociation is the process where two colliding atoms absorb a photon to form molecule. When the initial gas sample is <1mK the technique achieves "atomic" spectral resolution per- mitting one to extract atomic and mo- lecular properties.	<b>LUF1 • 10:15 a.m.</b> Spectroscopy of the Electronic Transitions of Individual Carbon Nanotubes of Defined Crystal Structure, Matthew Y. Sréir <sup>1,2</sup> , Tobias Beetz <sup>2</sup> , Feng Wang <sup>1</sup> , Limin Huang <sup>1</sup> , Henry X. M. Huang <sup>2</sup> , Mingyuan Huang <sup>2</sup> , James Hone <sup>1</sup> , Stephen O'Brien <sup>1</sup> , Jipme X. M. Huang <sup>2</sup> , Mingyuan Huang <sup>2</sup> , James Hone <sup>1</sup> , Stephen O'Brien <sup>1</sup> , Jipme X. M. Stephen O'Brien <sup>1</sup> , Stephen O'Brien <sup>1</sup> , Jipme X. M. Stephen O'Brien <sup>1</sup> , Jipme X. M. Stephen St	OFTUB1 • 10:15 a.m. Invited Absolute Testing of Aspheric Surfaces, <i>Christof Pruss, Univ. of Stuttgart, Germany,</i> Absolute interferometric testing methods for aspheric surfaces based on computer- generated holograms (CGHs) are re- viewed. Limiting factors and critical issues such as parasitic diffraction orders and the setup alignment are discussed and mea- surement results are given.	<b>OPTUB1 • 10:15 a.m. Plenary</b> Injection and Transport of Extremely High Current Densities in Organic Thin-Film Devices, <i>Chilaya Adachi</i> , <i>Toshinori Matsushima; Ctr. for Future</i> <i>Chemistry, Kyushu Univ, Japan.</i> We dem- onstrate an extremely high breakdown current density of $J_{MAX}$ = 6.35MA/cm <sup>2</sup> us- ing the smallest organic active device area of S=0.04µm <sup>2</sup> . We discuss on the detailed mechanism and the prospect of organic laser diodes.

Highland A	Highland B	Highland C	Highland D	Highland E	Highland F
Frontiers in Optics	Joint		Frontiers	in Optics	
FTuH • A Half Century of Holography, Optical Signal Processing, Diffractive Optics and Art II: A Tribute to Emmett Leith—Continued	JTuA • Molecules and Clusters in Strong Fields— Continued	FTul • Metamaterial Structures: Photonic Band Engineering I—Continued	FTuJ • Photofluidics II— Continued	FTuK • Leveraging Spectroscopic Signatures I—Continued	FTuL • Ultrafast Control of Laser/Matter Interactions II—Continued
FTuH2 • 10:45 a.m. Invited A Brief History of Holographic Interfer- ometry, Karl A. Stetson; HoloMetrology, LLC, USA. This paper presents the his- tory of holographic interferometry from its first observation at the Willow Run Laboratories of the Institute of Science and Technology at the University of Michigan to the present day.	JTuA2 • 10:45 a.m. Single Shot Measurement of Field-Free Rotational Revivals with Spectral Inter- ferometry, Klaus K. Hartinger, Randy A. Bartels; Colorado State Univ., USA. We demonstrate single-shot measurement of rotational revivals in CO <sub>2</sub> with spectral interferometry. In contrast to other single-shot techniques available, it allows measurement and reconstruction of ro- tational wave packets without the require- ment of birefringence.	FTul2 • 10:45 a.m. Invited Photonic Bands, Non-Reciprocity and Plasmons, Shanhui Fan; Stanford Univ., USA. We report our recent works on en- gineering photonic band structures to enable new optical effects. Examples in- clude dynamic photonic crystals, non-re- ciprocal effects, as well as band structures in plasmonic systems.	FTuJ2 • 10:45 a.m. Invited Where Optics and Fluidics Meet, Axel Scherer, Zhaoyu Zhang, Jiajing Xu, Xiaoliang Zhu; Caltech, USA. Optic and fluidic devices have traditionally met in the field of spectroscopy. Both have been radically miniaturized within the past two decades. Here we show some micro- fabricated lasers and microfluidics with applications in medical analysis.		FTuL2 • 10:45 a.m. Quantum Control of Rhodamine 6G in Solution, Daniel G. Kuroda, Valeria D. Kleiman; Dept. of Chemistry, Univ. of Florida, USA. We present coherent con- trol of dye photoluminescence in solution obtained with a novel, compact, and high- resolution phase modulator in reflective mode. Analysis of the populations used in the optimization process is also pre- sented.
	JTuA3 • 11:00 a.m. Invited Spinning Tops in External Fields: Nona- diabatic Alignment in Complex Sys- tems, Sesha Ramakrishna, Edward Hamilton, Adam Pelzer, Tamar Seideman; Northwestern Univ., USA. Short, intense laser pulses can be used to excite rotationally-broad, aligned wavepackets with fascinating properties. We extend the alignment concept to dissipative media and propose applications in quantum in- formation, molecular switches, and guided molecular assembly.			FTuK3 • 11:00 a.m. Protein Crystal Detection and Charac- terization Using Polarization Interfer- ometry, Joshua D. Borneman <sup>1</sup> , Vladimir P. Drachev <sup>1</sup> , Alexander V. Kildishev <sup>1</sup> , Petr G. Leiman <sup>2</sup> , Vladimir M. Shalaev <sup>1</sup> ; <sup>1</sup> School of Electrical and Computer Engineering; Purdue Univ., USA, <sup>2</sup> Dept. of Biological Sciences, Purdue Univ., USA. Protein crys- tals down to 30um in size have been de- tected using a scanning polarization in- terferometer with a 568nm laser source. The size and anisotropy of the crystals have been retrieved from the phase anisotropy measurements.	<b>FTuL3 • 11:00 a.m.</b> Discrete Optical Solitons in Frequency Space and Trains of Short Pulses in a Raman Medium, Dmitry Skryabin, Andrey Gorbach, Chris Benton; Univ. of Bath, UK. We report new type of optical solitons - discrete optical solitons in fre- quency space. These solutions are found in equations describing interaction of multiple Raman sidebands and physically correspond to trains of ultrashort pulses.
NOTES					

Highland G	Highland H	Highland J	Highland K	Hyatt Grand Ballroom E/F	Hyatt Regency Ballroom A/B
Frontiers in Optics		Laser Science		0F&T	OPE
FTuM • Consumer Optics— Continued	LTuD • Quantum Optics I— Continued	LTuE • Ultracold Molecules II: Photoassociative Spectroscopy and Ultracold Molecule Formation— Continued	LTuF • Carbon Nanotube Spectroscopy I—Continued	OFTuB • Absolute Testing of Aspheres—Continued	OPTuB • Organic Lasers and Charge Injection— Continued
FTuM2 • 10:45 a.m. Diffraction of Partially-Coherent Light Beams by Micro-Lens Arrays, Nikolai I. Petrov <sup>1</sup> , Jin-Jong Kim <sup>2</sup> , Ho-Seop Jeong <sup>2</sup> , Dong Ho Shin <sup>2</sup> ; <sup>1</sup> Samsung Electronics Co., Ltd., Russian Federation, <sup>2</sup> Samsung Electromechanics Company, Republic of Korea. The synthesis method including wave-optics and ray-tracing is developed for the acceleration of simulation of mi- cro-optical systems. Effects of partially coherence and polarization of light source, randomization of micro-lens ar- ray parameters and non-paraxiality are considered.	LTuD2 • 10:45 a.m. Invited Schrödinger Kittens and Higher-Order Fock States: Generation and Detection of Propagating Light Fields with Nega- tive Wigner Functions, Alexei Ourjoumtsev, Aurélien Dantan, Rosa Tualle-Brouri, Philippe Grangier; Lab Charles Fabry de l'Inst. d'Optique, France. We describe the experimental realization of propagating light fields with negative Wigner functions, measured by pulsed homodyne quantum tomography. This includes Schroedinger cat states with small amplitudes ("Schroedinger kit- tens"), and n=2 Fock states.	LTUE2 • 10:45 a.m. Invited Production, Detection, Spectroscopy and Collisions of Ultracold KRb Mol- ecules, D. Wang, C. Ashbaugh, Y. Huang, H. K. Pechkis, J. T. Kim, E. E. Eyler, P. L. Gould, William C. Stwalley; Univ. of Con- necticut, USA. The production, detection, spectroscopy, Raman transfer and reac- tive and nonreactive collisions of ultracold KRb molecules will be surveyed and discussed.	LTuF3 • 11:00 a.m. Invited	OFTuB2 • 10:45 a.m. Invited Fabrication and Certification of High- Quality and Larger-Aperture CGHs for Optical Testing, Victor Korolkov, A. G. Poleshchuk; Inst of Automation and Electrometry, Russian Federation. Laser- writing systems operated in polar coor- dinates and direct writing technologies for fabrication of large size (up to 300mm) and high precision (50nm) CGHs are described. Methods for certi- fying fabrication process are developed and experimentally validated.	OPTuB2 • 11:00 a.m.
Local Cell Gap Variations and Visible Defects in LCD Panels, Arash Mafi, Michal Mlejnek, Min Shen, William Wood, Yihong Mauro, Kevin Sparks; Corning Inc., USA. We relate local cell gap variations to visible defects in TN LCD devices using psychophysical methods of human eye perception of intensity variation.			Optical and Magnetic Anisotropy in Carbon Nanotubes, Jay Kikkawa; Univ. of Pennsylvania, USA. We use optical anisot- ropy to study the magnetism of single walled carbon nanotubes (SWNTs) in suspension. Alignment of nanotubes in a magnetic field is used to infer their in- trinsic and extrinsic magnetic properties.		Optical Losses in Injection- and Contac Layers for Organic Laser Devices, Torstee Rabe, Patrick Görrn, Jens Meyer, Sam Hamwi, Thomas Riedl, Wolfgan, Kowalsky; Inst. für Hochfrequenztechnik Germany. The VSL method is used to in vestigate the optical losses of injection and contact layers suitable for electrically driven organic lasers. For aluminiun doped zinc oxide optical losses of 150 cm could be observed.
NOTES					

Highland A	Highland B	Highland C	Highland D	Highland E	Highland F
Frontiers in Optics	Joint		Frontiers	in Optics	
FTuH • A Half Century of Holography, Optical Signal Processing, Diffractive Optics and Art II: A Tribute to Emmett Leith—Continued	JTuA • Molecules and Clusters in Strong Fields— Continued	FTul • Metamaterial Structures: Photonic Band Engineering I—Continued	FTuJ • Photofluidics II— Continued	FTuK • Leveraging Spectroscopic Signatures I—Continued	FTuL • Ultrafast Control of Laser/Matter Interactions II—Continued
FTuH3 • 11:15 a.m. Invited Planar Holographic Elements for Com- pact Displays, A. A. Friesen; Weizmann Inst. of Science, Israel. The principles, de- sign and recording of holographic opti- cal elements in planar optics configura- tions, and their successful incorporation into head-mounted and head-up displays will be presented.		<b>FIul3 • 11:15 a.m.</b> UV Lasing near the First ΓL-Pseudogap of ZnO Inverse Opals, Michael Scharrer <sup>1</sup> , Xiaohua Wu <sup>1</sup> , Alexey Yamilov <sup>1,2</sup> , Hui Cao <sup>1</sup> , Robert P. H. Chang <sup>1</sup> ; <sup>1</sup> Northwestern Univ., USA, <sup>2</sup> Dept. of Physics, Univ. of Missouri- Rolla, USA. We demonstrate room tem- perature UV lasing of ZnO photonic crys- tals. Tuning the first Γ-L pseudogap to the gain spectrum leads to a five-fold reduc- tion in lasing threshold due to the en- hanced confinement of light.	FIUJ3 • 11:15 a.m. Two-Beam Interference Light-Fields as a Tool for Confinement, Delivery and Sorting of Micro-Objects, Tomas Cizmar <sup>1</sup> , Martin Siler <sup>1</sup> , Mojmir Sery <sup>1</sup> , Veneranda Garcés-Chávez <sup>2</sup> , Vera Kollárová <sup>3</sup> , Kishan Dholakia <sup>2</sup> , Zdenek Bouchal <sup>9</sup> , Pavel Zemánek <sup>1</sup> ; <sup>1</sup> Inst. of Scien- tific Instruments, Czech Republic, <sup>2</sup> School of Physics and Astronomy, Univ. of St. Andrews, UK, <sup>3</sup> Dept. of Optics, Palacky Univ, Czech Republic. We present how sta- tionary and motional two-beam interfer- ence light structures can be efficiently used for confinement, precise delivery or sorting of micro-objects and nano-ob- jects in a "washboard potential land- scape"- a periodical system of optical traps.	Fuk4 • 11:15 a.m. Invited New Twists and Turns for Confocal Raman Microscopy, Andrew J. Berger, Zachary J. Smith; Univ. of Rochester, USA. Confocal Raman microscopes usually re- ject elastically scattered light. This light, however, carries information about the target's angular scattering properties. Im- aging this rejected beam creates a multimodal microscope with chemical (Raman) and structural (elastic scatter) capabilities.	FTuL4 • 11:15 a.m. Current-Induced Second-Harmonic Generation in Silicon, Vladimir O. Bessonov, Andrey A. Fedyanin, Oleg A. Aktsipetrov; M.V. Lomonosov Moscow State Univ, Dept. of Physics, Russian Fed- eration. The contribution to the optical second-harmonic generation resulting from the dynamic influence of the direct electric current flowing along the silicon (100) surface on the electron distribution anisotropy in the surface region is ob- served.
	JUA4 • 11:30 a.m. Two-Dimensional Infrared Spectrom- eter, Matthew F. DeCamp <sup>1,2</sup> , Kevin C. Jones <sup>1</sup> , Andrei Tokmakoff <sup>1</sup> ; <sup>1</sup> MIT, USA, <sup>2</sup> Univ. of Delaware, USA. An apparatus for acquiring two-dimensional infrared cor- relation spectra is presented. The spec- trometer has the potential of acquiring a full 2DIR spectra using a single laser pulse.	FTul4 • 11:30 a.m. Conical Diffraction and Gap Solitons in Honeycomb Photonic Lattices, Or Peleg', Guy Bartal', Barak Freedman', Ofer Manela', Mordechai Segev', Demetrios Christodoulides', 'Technion, Israel, 'Univ. of Central Florida, USA. We present the first experimental study of nonlinear wave dynamics in honeycomb photonic lat- tices, and demonstrate unique phenom- ena such as 'honeycomb gap solitons' and "zero mass" conical diffraction arising from the special honeycomb symmetry.	FluJ4 • 11:30 a.m. Brownian Surfer and Swimmer in Standing Wave Optical Traps, Martin Siler, Tomáš Cizmár, Pavel Zemánek; Inst. of Scientific Instruments, Acad. of Sciences of the Czech Republic, Czech Republic. We analyze theoretically and experimentally influence of the velocity of the motional array of optical traps on Brownian dy- namics of confined beads. We consider influence of weak traps on the rectifica- tion of the random motion.		FTuL5 • 11:30 a.m. A New High-Resolution Pulsed Laser Technique: CHAPS - Coherent Hetero- dyne-Assisted Pulsed Spectroscopy, Ken- neth G. Baldwin <sup>1</sup> , Mitsuhiko Kono <sup>1</sup> , Yabai He <sup>2</sup> , Richard T. White <sup>2</sup> , Brian J. Orr <sup>2</sup> ; <sup>1</sup> Aus- tralian Natl. Univ, Australia, <sup>2</sup> Macquarie Univ, Australia. A new precision pulsed laser technique, Coherent Heterodyne- Assisted Pulsed Spectroscopy (CHAPS), employs optical heterodyne detection for high-resolution measurement using a ns- pulsed optical parametric oscillator/am- plifier whose ~18MHz bandwidth is very close to the Fourier transform limit.

Highland G	Highland H	Highland J	Highland K	Hyatt Grand Ballroom E/F	Hyatt Regency Ballroom A/B
Frontiers in Optics		Laser Science		OF&T	OPE
FTuM • Consumer Optics— Continued	LTuD • Quantum Optics I— Continued	LTuE • Ultracold Molecules II: Photoassociative Spectroscopy and Ultracold Molecule Formation— Continued	LTuF • Carbon Nanotube Spectroscopy I—Continued	OFTuB • Absolute Testing of Aspheres—Continued	<b>OPTuB • Organic Lasers and Charge Injection— Continued</b>
FUM4 • 11:15 a.m. An Accurate <i>in vitro</i> SPF Evaluation Method for Sunscreens, Yoshimasa Miura <sup>1</sup> , Yoshihiro Takiguchi <sup>2</sup> , Masayuki Shirao <sup>1</sup> , Sadaki Takata <sup>1</sup> , Takeshi Yanagida <sup>1</sup> , Hiroshi Fukui <sup>1</sup> , <sup>1</sup> Shiseido Co,Ltd., Japan, <sup>2</sup> Hamamatsu Photonics K.K., Japan, A sen- sitive UV spectroscopy system has been developed to evaluate sun protection fac- tor (SPF) values of sunscreen materials. With the system, excellent correlations between the <i>in vitro</i> SPF measured values and skin tests were realized.	<b>LTUD3 • 11:15 a.m.</b> Multipartite Entanglement in Cavity QED, James P. Clemens, Perry Rice; Mi- ami Univ., USA. For an atom in a driven cavity with an external potential, we ex- amine nonclassical correlations and en- tanglement. We consider entanglement by examining various bipartite splits.	LTuE3 • 11:15 a.m. Invited Photoassociative Spectroscopy of Ultracold NaCs, Christopher Haimberger, Jan Kleinert, Nicholas P. Bigelow; Univ. of Rochester, USA. We present photo- association spectroscopy of ultracold NaCs below the cesium D-line. Vibra- tional progressions are assigned to long range Hund case (c) states based on diabatic potentials with spin-orbit inter- action included in a perturbative ap- proach.		<b>OFTuB3 • 11:15 a.m.</b> Combined Diffractive Optical Elements for Quasi-Absolute Testing of Aspherics, <i>Gufran Sayeed Khan, Klaus Mantel,</i> <i>Norbert Lindlein, Johannes Schwider, Inst.</i> <i>of Optics, Information and Photonics, Univ.</i> <i>of Erlangen-Nuremberg, Germany.</i> Three position quasi-absolute test for aspherics by using combined-diffractive optical el- ements is presented. We discuss the effects of substrate quality of DOE on the pro- posed calibration procedure and present an optimised design of the DOE.	<b>OPTUB3 • 11:15 a.m.</b> Emission Characteristics of a DCJTB/ PVK Composite Thin-Film Distributed Feedback Laser, <i>Sidney S. Yang, Yun-</i> <i>Ching Chang, Inst. of Photonics Technolo-</i> <i>gis, Natl. Tsing Hua Univ,, Taiwan.</i> We demonstrate the emission behaviors of a composite thin-film organic laser. The active layer consisted of PVK and DCJTB was spin-casted on a distributed feedback structure. Experimental results show good agreement with the simulated data.
FTuM5 • 11:30 a.m. Optical System for Ultra-Thin Projec- tion Display, Sergey M. Shamaev; Moscow State Technical Univ. n.a. N.E. Bauman (MSTU), Russian Federation. A rear pro- jection optical system that performs en- larged projection from the primary im- age plane on the reduction side to the scoord image plane on the enlargement side without forming an intermediate real image.	LTUD4 • 11:30 a.m. Entanglement in a Cavity QED System with a Multi-Level Atom in a Weakly Driven Two-Mode Cavity, James P. Clemens <sup>1</sup> , Perry Rice <sup>1</sup> , Rebecca Olson <sup>2</sup> , Matthew P. Terraciano <sup>2</sup> , Luis A. Orozco <sup>2</sup> ; <sup>1</sup> Miami Univ., USA, <sup>2</sup> Univ. of Maryland, USA. For a 4-level atom in a weakly driven 2-mode cavity, we explore the entangle- ment between the atom, and the field modes. We explore the relation between various cross-correlation functions and the usual measures of entanglement.		<b>LTUF4 • 11:30 a.m.</b> Invited Nanotube Defects Studied with Near- Field Raman Scattering, Lukas Novotny', Neil Anderson', Achim Hartschulrè; 'Inst. of Optics, Univ. of Rochester, USA, 'Ludwig-Maximilians-Univ, Germany. We use an optical antenna to localize laser radiation to a spot of 10nm. The local- ized field is used as a excitation source and is guided point-by-point over the surface of a carbon nanotube sample.	OFTuB4 • 11:30 a.m. Absolute High-Accuracy Testing of Large Aspheres Using Twin Computer- Generated Holograms (CGHs), Proteep C. V. Mallik, Rene Zehnder, James H. Burge; College of Optical Sciences, Univ. of Arizona, USA. We present a method for a cascading null test using twin computer- generated holograms to calibrate errors in null correctors. This will allow us to test large aspheres an order of magnitude better than current limits.	<b>OPTuB4 • 11:30 a.m.</b> Organic DFB Laser with Threshold in the Nanojoule Range in a Guest-Host Polymeric Waveguide, Naoto Tsittsuni, Arata Fujihara, Makoto Takeuchi; Kyoto Inst. of Technology, Japan. Organic guest- host polymeric DFB laser waveguide was performed using holographic dynamic gratings. Both emissions of TE <sub>0</sub> and TM <sub>0</sub> modes were measured. Effective energy transfer from PVCz to DCM through Alq reduced the threshold of lasing.

Highland A	Highland B	Highland C	Highland D	Highland E	Highland F
Frontiers in Optics	Joint		Frontiers	in Optics	
FTuH • A Half Century of Holography, Optical Signal Processing, Diffractive Optics and Art II: A Tribute to Emmett Leith—Continued	JTuA • Molecules and Clusters in Strong Fields— Continued	FTul • Metamaterial Structures: Photonic Band Engineering I—Continued	FTuJ • Photofluidics II— Continued	FTuK • Leveraging Spectroscopic Signatures I—Continued	FTuL • Ultrafast Control of Laser/Matter Interactions II—Continued
<section-header>FulH4 • 11:45 a.m.Motion-Compensation and Noise Tolerance in Phase-Shifting Digital In-LineHolography, Michael D. Stenner, Mark A.Neifeld; Univ. of Arizona, USA. We presenta technique to compensate for objectmotion in phase-shifting digital in-lineholography. We also present a general in-version technique for arbitrary referencephases and amplitudes, including analysisso for noise and error.Multiplex Holography, Yih-ShyangCheng, Chuan-Jeh Lin, Chih-Hung Chen;Inst. of Optical Sciences, Natl. CentralUniv., Taiwan. By shifting the referenceuorce points off the axis of holographidist and swapping or rotating the original 2D objects, real and virtual images canbe generated from opposite half circle ofthe holograph.</section-header>	JTuA5 • 11:45 a.m. Single-Shot Femtosecond CARS Spec- troscopy, Yuri Paskover, Ilya Sh. Averbukh, Yehiam Prior; Weizmann Inst. of Science, Israel. We demonstrate single shot re- trieval of coherent molecular field-free evolution by geometric space-time map- ping combined with non-linear signal imaging.	FTul5 • 11:45 a.m. Visible Planar Photonic Crystal Laser, Zhaoyu Zhang <sup>1</sup> , Tomoyuki Yoshie <sup>2</sup> , Xiaoliang Zhu <sup>1</sup> , Jiajing Xu <sup>1</sup> , Axel Scherer <sup>1</sup> ; 'Catlech, USA, <sup>2</sup> Duke Univ, USA. Visible planar photonic crystal lasers were fabri- cated within membranes of InGaP / InGaAIP quantum well material. These red photonic crystal lasers with ultra- small mode volumes (~ 0.01µm <sup>3</sup> ) are ide- ally useful for spectroscopic sources.	FIuJ5 • 11:45 a.m. Dynamic Control of Optically-Driven Rotation of Micro-Particles via Trans- ferring of Angular Momentum of Light, Gang Wang: Indiana Univ., Purdue Univ., USA. We report an experimental ap- proach to transfer, and to linearly super- impose the angular momentum in vari- ous laser modes into optically-bound microscopic colloidal particles, thereby allowing a dynamic-configurable rotation of the particle assemblies via optically- manipulation.	FIuK5 • 11:45 a.m. Coded-Excitation Rama Spectroscopy for Ethanol Chemometrics of Tissue, Scott T. McCain, Rebecca Willett, David J. Brady; Duke Univ., USA. Raman spectros- ory of bulk tissue is challenging due to sample auto-fluorescence and weak Raman cross-sections of most molecules. We investigate the use of coded-excitation arguing the sector of the sector of the sector and spectroscopy coupled with an it- erative algorithm for Raman signal esti- mation. <b>Store State State</b>	FTuL6 • 11:45 a.m. Dynamics of EIT-Enhanced Refractive- Kerr Nonlinearities: Prospects for Quantum Nonlinear Optics, Michael V. Pack, Praveen K. V. Setu, Ryan M. Camacho, John C. Howell; Univ. of Roch- ester, USA. For CW-EIT and pulsed sig- nal fields, we observe that the rise-times of the EIT-Kerr optical nonlinearity are proportional to the product of optical- pumping rate and medium optical-thick- ness. A slow-light signal field overcomes some rise-time limitations.
		12:15 p.m.–2:00 p.m. Exhibit-	Only Time/Lunch Refreshments	3	
NOTES					

Frontiers in Optics     Laser Science     OF&1     OPE       FUM - Consumer Optics- Continued     ITuB - Quantum Optics I- Continued     ITuB - Ultracold Molecules II: Photoassociative Spectroscopy I—Continued     ITuF - Carbon Nanotube Spectroscopy I—Continued     OFUB - Absolute Testing of Aspheres—Continued     OFUB - 11:45 a.m.       EDB Unimitation with a Conduction Sphere, Wind Chi, Nieloda Comprise Optics, Wind Chi, Nieloda Comprise on obstative Spectroscopy I—Continued     ITuF - Carbon Nanotube Spectroscopy I—Continued     OFUB - 11:45 a.m.     OFUB + 11:45 a.m.       Matturn Niesgenio Ruddar (Wind Comprise and efficient Illumination with wind medical diperturbing dota. The optics wind the Absolute Spectroscopy I—Continued     OFUB + 11:45 a.m.     OFUB + 11:45 a.m.       FUM - 2:200 pm.     TEd + 11:25 a.m.     The 4 - 11:25 a.m.     The 4 - 11:25 a.m.     OFUB + 11:45 a.m.       FUM - 2:200 pm.     Tiste + 11:25 a.m.     The 4 - 11:25 a.m.     The 4 - 11:25 a.m.     OFUB + 11:45 a.m.       State Selection State Spectroscopy in and Illication of trice wing the acting the comprise of a 4 wave shape resonance in enduming the protocopy resonance in a data the factors of the acting the comprise of a 4 wave shape resonance in enduming the spectroscopy in a distance wing the acting the factorscopy of a 4 wave shape resonance in enduming the protocopy of the base shape resonance in the protocopy of a 4 wave shape resonance in the protocopy of a sear of the	Fund • Consumer Optics- Continued       LTuB • Quantum Optics I- Continued       LTuB • Ultracold Molecules II: Photoassociative Spectroscopy and Ultracold Molecule Formation— continued       LTuB • Carbon Nanotube Spectroscopy I—Continued       OFTuB • Absolute Testing of Aspheres—Continued       OPTuB • Organization and Charge II and Continued         FUM6 • 11:45 a.m. LID Itemaniation with a Condensitie Sphere with Alarn cuts at he edge and meddedlight multity defected.       Tubb • 11:45 a.m. Optica 1:45 a.m. And Time Testing and the Properties of Cavity with schedule of the properties of Cavity with schedule at the defection of the condinates spice stratutes formed in nonlina- proteical schedule in the properties of Cavity with schedule at the defection of the condinates spice stratutes formed in nonlina- proteical schedule at the properties of Cavity with schedule at the defection of the condinates styze at the form or otally internally reflected.       OFTuB • 12:45 a.m. Tubb • 12:45 a.	Highland G	Highland H	Highland J	Highland K	Hyatt Grand Ballroom E/F	Hyatt Regency Ballroom A/B
Continued       Continued       I: Photoassociative Spectroscopy and Ultracold Molecule Formation— Continued       Spectroscopy and Ultracold Molecule Formation— Continued       of Aspheres—Continued       and Charge Injection— Continued         Fulfs + 11:45 a.m.       LPUB + 11:45 a.m.       Tube + 11:45 a.m.       Tube + 11:45 a.m.       Tube + 11:45 a.m.       Spectroscopy and Ultracold Molecule Formation— Continued       OFIUB > 11:45 a.m.       OPIUB > 11:45 a.m.       Definition for the context of the con	Continued       Continued       II: Photoassociative Spectroscopy and Ultracold Molecule Formation— Continued       Spectroscopy I—Continued       of Aspheres—Continued       and Charge Inj Continued         FUM6 • 11:45 a.m.       LUD5 • 11:45 a.m.       LUD5 • 11:45 a.m.       Intel + 11:45 a.m.       Intel + 11:45 a.m.       OFTUB5 • 11:45 a.m.       Defta: 0: 0: 0: 0: 0: 0: 0: 0: 0: 0: 0: 0: 0:	Frontiers in Optics		Laser Science		OF&T	OPE
LED Illmination with a Condensing Sphere, Wanfi Chi, Nickolas Gorge Indi Gorpics, Univ of Rochester, USA. Nove compact and efficient illumination sys- tems are described whick comprised which which here which which here which which which which which which here which whic	LED Illumination with a Condensing Sphere, Wanii Chi, Nicholas George, Inst. Organic Vertical-Ca Sphere, Wanii Chi, Nicholas George, Inst. Organic Vertical-Ca sociation, Eduardo Gomez, Adam T. Bitors, Isabel Perez-Arjonai, Germán, I. Organic Vertical-Ca sociation, Eduardo Gomez, Adam T. Bitors, Isabel Perez-Arjonai, Germán, I. Organic Vertical-Ca sociation, Eduardo Gomez, Adam T. Bitors, Isabel Perez-Arjonai, Germán, I. Organic Vertical-Ca sociation, Eduardo Gomez, Adam T. Bitors, Isabel Perez-Arjonai, Germán, I. Organic Vertical-Ca sociation, Eduardo Gomez, Adam T. Bitors, Isabel Perez-Arjonai, Germán, I. Organic Vertical-Ca sociation, Eduardo Gomez, Adam T. Bitors, Isabel Perez-Arjonai, Germán, I. Organic Vertical-Ca sociation, Eduardo Gomez, Adam T. Bitors, Isabel Perez-Arjonai, Germán, I. Ditercina de Valencia - ESPG, Spain, "Univ de Valencia, Spain, General method for istabili structures formed in nonlinear or totally internally reflected. FulfY + 12:00 p.m. FulfY + 12:00 p.m. FulfY + 12:00 p.m. FulfY + 12:00 p.m. FulfY + 12:00 p.m. Staticits, Spreasented. Application interferometric system for measurement of diffraction patterns based on the inci- interferometric system for measurement of diffraction patterns based on the inci- interferometric system for measurement of diffraction patterns based on the inci- interferometric system for measurement of diffraction patterns based on the inci- measurement for the detection of asym- vides a na cceptable qualitation is present recent progress towards selective detection of utracold Rb, and Optical Trapping Using a CO, Laser, H. K. Pechold, W.C. Stwalley; Physics Dept., Univ of Counterci- cat, USA. We report formation association Resonance-enhanced ionization was used for the detection of asym- also present recent progress towards also present recent progress towards also present recent progress towards also present recent progress towards and Rhamonic Oth, the in- bian Cambon annotubes by correlating in carbon nanotubes by correlating in carbon nanotubes by corr	-		II: Photoassociative Spectroscopy and Ultracold Molecule Formation—			and Charge Injection—
FTuM7 • 12:00 p.m.LTuE5 • 12:00 p.m.ITuE5 • 12:00 p.m.OPTuB6 • 12:00 p.m.Fast Detection of Single Sided Diffracted Defects in Display Glass, Vitor M. Schneider, Michal Meljnek, Kevin T. Gahagar, Corning, Inc, USA. A fast non- interferometric system for measurement of diffraction patterns based on the inci- dence of partially coherent light in dis- play glass is assembled. The system pro- vides an acceptable qualitative measurement for the detection of asym- metric defects.LTuE5 • 12:00 p.m.ITuF5 • 12:00 p.m.High Performance Dye-Doped Choles teric Liquid Crystal Lasers, <i>Ying Thana</i> Nanotubes, <i>Y. Yin', A. Vamivakas', A.</i> Goldberg', Anna Swan'; 'Boston Univ, USA, <sup>2</sup> Univ. of Southern California, USA. We measure the electron-phonon cou- play glass is assembled. The system pro- vides an acceptable qualitative measurement for the detection of asym- metric defects.UTuE5 • 12:00 p.m.High Performance Dye-Doped Choles teric Liquid Crystal Lasers, <i>Ying Zhana</i> Schneider, <i>X. Weing Distance</i> Defection of ultracold Rb, band Optical Trapping Using a CO2 taser.Measurements of Electron-Phonon Coupling Strengths in Carbon Nanotubes, <i>Y. Yin', A. Vamivakas', A.</i> We measure the electron-phonon cou- play glass is assembled. The system pro- vides an acceptable qualitative measurement for the detection of asym- metric defects.UTuE5 • 12:00 p.m.High Performance Dye-Doped Choles teric Liquid Crystal Lasers, <i>Ying Zhana</i> Wike/ S. Cronin <sup>2</sup> , M. S. Univ. of Southern California, USA. We measure the electron-phonon cou- play glass is assembled. The system pro- vides an acceptable qualitative measure the detection of asym- metric defects.Concent in first and second harmonic of the reso- nant Raman excitation profile. The results are in good a	FTuM7 • 12:00 p.m.LTuE5 • 12:00 p.m.InvitedOPTuB6 • 12:00Fast Detection of Single Sided Diffracted Defects in Display Glass, Vitor M.State-Selective Detection of Ultracold Rb, and Optical Trapping Using a CO Laser, H. K. Pechkis, Y. Huang, D. Wang, Gahagan; Corning, Inc, USA. A fast non- interferometric system for measurement of diffraction patterns based on the inci- dence of partially coherent light in dis- play glass is assembled. The system pro- vides an a cceptable qualitative measurement for the detection of asym-LTuE5 • 12:00 p.m.Invited Measurements of Electron-Phonon Coupling Strengths in Carbon Nanotubes, Y. Yin', A. Vamivakas', A. Walsh', S. Cronin', M. S. Unlu', B. B. USA, 'Univ. of Connecti- of diffraction patterns based on the inci- dence of partially coherent light in dis- play glass is assembled. The system pro- vides an a cceptable qualitative measurement for the detection of asym-DPTuB6 • 12:00Measurements of Electron-Phonon Coupling Strengths in Carbon Nanotubes, Y. Yin', A. Vamivakas', A. Walsh', S. Cronin', M. S. Unlu', B. B. USA, 'Univ. of Southern California, USA. We measure the electron-phonon cou- pling in carbon nanotubes by correlating the first and second harmonic of the reso- coupling in carbon nanotubes by correlating the first and second harmonic of the reso- coupling in carbon manotubes by correlating the first and second harmonic of the reso- coupling in carbon mant Raman excitation profile. The resultsOPTuB6 • 12:00	ED Illumination with a Condensing ohere, Wanli Chi, Nicholas George; Inst. Optics, Univ. of Rochester, USA. Novel impact and efficient illumination sys- ms are described which comprise dielec- ic spheres with planar cuts at the edges id imbedded light emitting diodes. The ys are refracted to the forward direction	Quantum Noise Properties of Cavity Solitons, Isabel Pérez-Arjona', Germán J. de Valcárcel <sup>7</sup> , Eugenio Roldán <sup>2</sup> ; 'Univ. Politecnica de Valencia - ESPG, Spain, 'Univ. de Valencia, Spain. General method for studying quantum fluctuations of dis- sipative structures formed in nonlinear optical cavities is presented. Application to cavity soliton supported by degener- ate optical parametric oscillator is pre- sented. Squeezing and intensity fluctua-	Light Forces in Ultracold Photo- association, Eduardo Gomez, Adam T. Black, Lincoln D. Turner, Eite Tiesinga, Paul D. Lett; NIST, USA. We study the light forces present during high intensity photoassociation. The signal reveals the motion of the atoms induced by the photoassociation laser and the presence		Absolute Measurement of Rotationally Symmetric Aspheric Surfaces, Michael Kuechel; Zygo, Germany. The surface is scanned along its symmetry axis in a Fizeau cavity with spherical reference sur- face. The coordinates x,y,z at the (mov- ing) zone of normal incidence are derived from simultaneous phase-measurements	Organic Vertical-Cavity Distributed Feedback Lasers Using Dye-Dopec Bragg Reflectors, Hajime Sakata, Hidek Takeuchi, Kazutoshi Natsume, Shunpe Suzuki; Shizuoka Univ., Japan. Optically pumped surface-emitting lasers were fab ricated by stacking thin-film polymers We observed a single-mode laser opera tion by doping dye into the whole layer The lasing threshold was lower than tha
		st Detection of Single Sided Diffracted efects in Display Glass, Vitor M. chneider, Michal Meljnek, Kevin T. ahagan; Corning, Inc, USA. A fast non- terferometric system for measurement diffraction patterns based on the inci- ence of partially coherent light in dia- ay glass is assembled. The system pro- des an acceptable qualitative easurement for the detection of asym-		State-Selective Detection of Ultracold Rb <sub>2</sub> and Optical Trapping Using a CO <sub>2</sub> Laser, H. K. Pechkis, Y. Huang, D. Wang, C. Ashbaugh, E. E. Eyler, P. L. Gould, W. C. Stwalley; Physics Dept, Univ. of Connecti- cut, USA. We report formation and state- selective detection of ultracold Rb <sub>2</sub> by photoassociation. Resonance-enhanced ionization was used for the detection. We also present recent progress towards forming ultracold Rb <sub>2</sub> in an optical trap	Measurements of Electron-Phonon Coupling Strengths in Carbon Nanotubes, Y. Yin <sup>1</sup> , A. Vamivakas <sup>1</sup> , A. Walsh <sup>1</sup> , S. Cronin <sup>2</sup> , M. S. Unlu <sup>1</sup> , B. B. Goldberg <sup>1</sup> , Anna Swan <sup>1</sup> ; 'Boston Univ., USA, <sup>2</sup> Univ. of Southern California, USA. We measure the electron-phonon cou- pling in carbon nanotubes by correlating the first and second harmonic of the reso- nant Raman excitation profile. The results are in good agreement with the chirality		High Performance Dye-Doped Choles teric Liquid Crystal Lasers, Ving Zhou Yuhua Huang, Shin-Tson Wu, College o Optics and Photonics/CREOL, USA. A high performance dye-doped cholesteri liquid crystal (CLC) laser pumped by sec ond harmonic Nd-YAG laser is demon strated. By incorporating external passiv CLC reflectors, the light efficiency is en hanced while the beam divergence is re
12:15 p.m2:00 p.m. Exhibit-Only Time/Lunch Refreshments	12:15 p.m2:00 p.m. Exhibit-Only Time/Lunch Refreshments			12:15 p.m2:00 p.m. Exhibit-	Only Time/Lunch Refreshments	3	

Highland A	Highland B	Highland C	Highland D	Highland E	Highland F
Frontiers in Optics	Joint		Frontiers	in Optics	
2:00 p.m.–3:45 p.m. FTuN • A Half Century of Holography, Optical Signal Processing, Diffractive Optics and Art III: A Tribute to Emmett Leith Joseph N. Mait; ARL, USA, Presider	2:00 p.m.–3:45 p.m. JTuB • XUV Sources and Science Presider to Be Announced	2:00 p.m.–3:45 p.m. FTuO • Metamaterial Structures: Photonic Band Engineering II Tsampikos Kottos; Wesleyan Univ., USA, Presider	2:00 p.m.–3:45 p.m. FTuP • All-Optical Networks and Systems Alistair J. Poustie; Ctr. for Integrated Photonics, UK, Presider	2:00 p.m.–3:45 p.m. FTuQ • Leveraging Spectroscopic Signatures II Andrew J. Berger; Inst. of Optics, Univ. of Rochester, USA, Presider	2:00 p.m.–3:45 p.m. FTuR • Coherent and Quantum Optics in Fibers II Govind Agrawal; Univ. of Rochester, USA, Presider
FuN1 • 2:00 p.m. Invited Diffractive Optics Meets Electro-Optics: A Review of Holography's Impact on Electro-Optic Devices, James R. Leger; Univ. of Minnesota, USA. This talk reviews several applications of holography in la- ser system design. Among these are Bragg reflectors in fiber lasers, intra-cavity mode selecting and mode shaping elements, in- tegrated lenses, and beam samplers and homogenizers.	JUB1 • 2:00 p.m. Tutorial Urafast X-Ray Sources and Science, <i>Linda Young: Argome Natl. Lab, USA. X-</i> ray science is entering the ultrafast and ultraintense era - spurred by develop- ments in coherent, short-wavelength sources that range from tabletop to ac- celerator-based. These revolutionary X- ray sources and their scientific applica- tions will be reviewed.	Fu01 • 2:00 p.m. Invited Manipulation of Photons by Photonic Crystals, Susumu Noda; Kyoto Univ., Ja- pan. Photonic crystals provide an excit- ing new tool for the manipulation of pho- tons. In this presentation, I will describe the recent progresses of manipulation of photons based on various types of engi- neering in photonic crystals.	FTuP1 • 2:00 p.m. Invited Architecture and Integration Technolo- gies for LASOR: A Label Switched Opti- cal Router, Daniel Blumenthal; Univ. of California at Santa Barbara, USA. No ab- stract available.	FTuQ1 • 2:00 p.m. Determination of Intracellular Distributions of Refractive Index of B-Cells and HL60 cells at 442, 633 and 850nm, Huafeng Ding, Jun Q. Lu, R. Scott Brock, Lillian Burke, Douglas A. Weidner, Tho- mas J. McConnell, Xin-Hua Hu; East Caro- lina Univ., USA. Mueller matrix elements of B-cell and HL60 cell suspensions were measured and compared to FDTD calcu- lated results with 3D reconstructed struc- tures. The intracellular distributions of refractive index were determined for the two types of cells.	FTUR1 • 2:00 p.m. Invited Generation of Entangled Photons in F ber and Their System Applications, K Inoue <sup>1,2,3</sup> , Hiroki Takesue <sup>2,3</sup> , <sup>1</sup> Osaka Unii Japan, <sup>2</sup> NTT Basic Res. Labs, Japan, <sup>3</sup> JST CREST, Japan. Quantum entangled pho tons, which are usually created via opt cal nonlinearity, have a unique correlatio between them. This paper describes er tangled-photon generation using spontu- neous four-wave mixing in fiber and i application to quantum cryptography.
	JEC.				

Young Kim, Xu Li, Allen Taflove, Hemant Roy, Randall Brand; Northwestern Univ., USA. We developed a novel microscopic technique, single-cell partial-wave spectroscopic (PWS) microscopy, which pro-

vides insights into the nanoarchitecture

of living cells. We demonstrated that PWS

enables diagnosis of colon carcinogenesis

by analysis of histologically normal-ap-

pearing cells.

Linda Young is currently group leader for Atomic, Molecular and Optical Physics at Argonne National Laboratory. The AMO group studies dynamical processes with X-ray radiation. Her current research centers on ultrafast X-ray probes of strongfield processes in atoms and molecules. She received an S.B. from the Massachusetts Institute of Technology, Ph.D. from the University of California at Berkeley and held a postdoctoral appointment at the University of Chicago, before employment at Argonne National Laboratory.

Highland G	Highland H	Highland J	Highland K	Hyatt Grand Ballroom E/F	Hyatt Regency Ballroom A/B
Frontiers in Optics		Laser Science		OF&T	OPE
2:00 p.m.–3:45 p.m. FTuS • High-Power Optics: State-of-the-Art II Michelle Shinn; Jefferson Lab, USA, Presider	2:00 p.m.–3:45 p.m. LTuG • Quantum Optics II Olivier Pfister; Univ. of Virginia, USA, Presider	2:00 p.m.–4:00 p.m. LTuH • Ultracold Molecules III: New Approaches to Cold Molecules Kevin M. Jones; Williams College, USA, Presider	2:00 p.m.–4:00 p.m. LTul • Spintronix and Quantum Information II Jeremy Levy; Univ. of Pittsburgh, USA, Presider	2:00 p.m.–3:45 p.m. OFTuC • Materials and Material Properties Don Golini; QED Technologies Inc., USA, Presider	2:00 p.m.–3:45 p.m. OPTuC • OLED Circuits, Solar Cells and Organic Memory Presider to Be Announced

FTuS1 • 2:00 p.m. Invited Ion Beam Sputtered Optical Coating for High Fluence Applications, Gary DeBell; MLD Technologies, LLC, USA. Ion beam sputtered optical coatings are a crucial part of many high fluence optical systems. The high packing density and very low absorption and scatter of these films is reviewed, application examples are given. LTuG1 • 2:00 p.m. Tutorial Continuous Variable Teleportation of Gaussian and Non-Gaussian Light, Howard Carmichael, Changsuk Noh; Univ. of Auckland, New Zealand. The continuous variable quantum teleportation of an optical field is reviewed, contrasting three different points of view: those of stochastic electrodynamics, quantum trajectory theory, and an operator-based treatment of the classical channel.

#### LTuH1 • 2:00 p.m. Invited Cold Free-Radical NH Molecules, Heather Lewandowski, L. Paul Parazzoli, Daniel Lobser, JILA, USA. The advent of laser cooling and trapping has transformed atomic physics. Cold molecules, with their richer internal structure, offer many new exciting research opportunities. We create cold molecules by supersonic expansion coupled with Stark deceleration.

LTul1 • 2:00 p.m. Invited Restoring Coherence Lost in a Mesoscopic Bath, L. J. Sham', Wang Yao', Ren-Bao Liu<sup>2</sup>; <sup>1</sup>Univ. of California at San Diego, USA, <sup>2</sup>Chinese Univ. of Hong Kong, China. Dynamics of entanglement of a two state system with a bath of a large but finite number of interacting particles is used to show how the two state coherence is lost and can be recovered. OFTuC1 • 2:00 p.m. Invited High-Index Materials for UV Lithography Optics, John Burnett; NIST, USA. A survey of candidate high-index lens materials for UV lithography optics is presented. These materials may enable extension of 193 nm immersion lithography to smaller features sizes, while reducing lens system sizes.

OPTuC1 • 2:00 p.m. Plenary Design and Integration Challenges of Active Matrix Organic Light Emitting Diode Displays, Arokia Nathan; London Ctr. for Nanotechnology, UK. Design of active matrix organic light emitting diode (AMOLED) displays comes with significant challenges associated with material degradation. This talk will review pertinent design considerations and compensation schemes to manage backplane instability and OLED degradation.

Howard Carmichael earned an M.Sc. from the University of Auckland in 1973 and a Ph.D. from the University of Waikato in 1977. He was a member of the physics faculty of the University of Arkansas from 1983 to 1989. In 1989 he moved to the University of Oregon, where he was Professor of Physics from 1991 to 2001. He currently holds the Dan Walls Chair in Theoretical Physics at the University of Auckland. Howard Carmichael is a Fellow of the American Physical Society and the Optical Society of America, and recipient of the Optical Society's Max Born Award in 2003.

Highland A	Highland B	Highland C	Highland D	Highland E	Highland F
Frontiers in Optics	Joint		Frontiers	in Optics	
FTuN • A Half Century of Holography, Optical Signal Processing, Diffractive Optics and Art III: A Tribute to Emmett Leith— Continued	JTuB • XUV Sources and Science—Continued	FTuO • Metamaterial Structures: Photonic Band Engineering II—Continued	FTuP • All-Optical Networks and Systems— Continued	FTuQ • Leveraging Spectroscopic Signatures II—Continued	FTuR • Coherent and Quantum Optics in Fibers II—Continued
FUN2 • 2:30 p.m. Invited Holography and Education, <i>Tung Jeong;</i> <i>Integraf LLC, USA.</i> Holography can be taught to anyone in context as art, craft, or science using safe and low cost equip- ment. Leith gave me a hologram in 1965 that started my career in holography to this day.		FTuO2 • 2:30 p.m. Spin-Dependent Ultrafast Optical Nonlinearities in Bragg-Spaced Quan- tum Wells, Wesley J. Johnston <sup>1</sup> , John P. Prineas <sup>1</sup> , Arthur L. Smirl <sup>1</sup> , Hyatt M. Gibbs <sup>2</sup> , Galina Khitrova <sup>2</sup> ; <sup>1</sup> Univ. of Iowa, USA, <sup>2</sup> Univ. of Arizona, USA. We observe spin- dependent ultrafast blue shifts, transient gain, and the opening of spectral trans- mission windows in the forbidden gap of the photonic band structure of Bragg- spaced InGaAs/GaAs quantum wells.	<b>FTuP2 • 2:30 p.m.</b> Polarization-Independent Cross-Phase Modulation Using Nonlinear Birefrin- gent Fiber, Anthony S. Lenihan <sup>1,2</sup> , Reza Salem <sup>3</sup> , Gary M. Carter <sup>1</sup> , Thomas E. Murphy <sup>3</sup> ; <sup>1</sup> Univ. of Maryland Baltimore County, USA, <sup>2</sup> Lab for Physical Sciences, Univ. of Maryland at College Park, USA. <sup>3</sup> Univ. of Maryland at College Park, USA. We report a new method for polarization- independent cross-phase modulation in nonlinear fiber. The technique utilizes fi- ber birefringence to eliminate polariza- tion dependence. We successfully applied the technique for polarization indepen- dent demultiplexing at 80 Gb/s.		FTuR2 • 2:30 p.m. Quantum Entangled States Generation in Three Coupled Kerr Nonlinear Waveguides, Bakhram Umarov <sup>1,2</sup> , Ridza Wahiddin <sup>1,2</sup> ; 'Cyberspace Security Lab, Malaysia, 'Faculty of Science, Intl. Islamic Univ. Malaysia, Malaysia. The paper is devoted to the investigation of nonclassi- cal states of the continuous light beams in three coupled Kerr nonlinear waveguides. It is shown that spatially separated entangled beams can be gener- ated in this system.

#### 2:30 p.m.-3:30 p.m. Building Your Future in Optics, Douglass Room, Clarion Rochester Hotel

#### JTuB2 • 2:45 p.m.

The Application of High-Order Harmonics to Extreme Ultraviolet Polarimetry, Nicole Brimhall, John C. Painter, Matt Turner, R. Steven Turley, Michael Ware, Justin Peatross; Brigham Young Univ., USA. We report on the construction of an extreme-ultraviolet polarimeter based on laser-generated high-order harmonics.

#### FTu03 • 2:45 p.m.

Real-Time Spectral Phase Measurement in Nanoscale Optical Waveguides Using Spectral Interferometry, Aliakbar Jafarpour, Jiandong Huang, Murtaza Askari, Ali Adibi; Georgia Tech, USA. High-speed, high-resolution, and wideband spectral phase measurement of photonic crystal waveguides at optical communications wavelengths has been demonstrated. The technique is especially important in the study of fast dynamics and in sensing applications.

#### FTuP3 • 2:45 p.m.

Optically Addressed MEMS Deformable Mirrors Driven via an Array of Photodetectors, Bahareh Haji-saeed<sup>1</sup>, Sandip K. Sengupta<sup>1</sup>, Craig Armiento<sup>1</sup>, William D. Goodhue<sup>2</sup>, Jed Khoury<sup>3</sup>, Kenneth Vaccaro<sup>3</sup>, Charles L. Woods<sup>3</sup>, John Kierstead<sup>4</sup>, Andrew Davis<sup>4</sup>, William Clark<sup>5</sup>; <sup>1</sup>Electrical and Computer Engineering Dept., Univ. of Massachusetts at Lowell, USA, <sup>2</sup>Physics Dept., Univ. of Massachusetts at Lowell, USA, <sup>3</sup>AFRL / SNHC, Hanscom Air Force Base, USA, <sup>4</sup>Solid State Scientific Corp., USA, <sup>5</sup>Auteon Corp., USA. This paper presents fabrication of all-optically-addressed-deformable-mirror-MEMS driven via an array of photodetectors. Each deformable mirror is suspended over a PIN photodetector structure. It was possible to drive the MEMS optically and this was demonstrated experimentally.

#### FTuQ3 • 2:45 p.m. Invited

Cost Effective Evaluation of Cervical Cancer Using Reflectance and Fluorescence Spectroscopy, Shabbir Bambot, Mark L. Faupel, David Mongin, Brenda Schultz, Roger Milliken, Rick Fowler; Guided Therapeutics Inc., USA. Quantitative spectroscopy is a powerful and economically viable method for real time tissue diagnosis with the potential to reduce healthcare costs and improve patient care. We demonstrate this in a device for cervical cancer diagnosis.

#### FTuR3 • 2:45 p.m.

Secure Communication by Low-Photon-Number Pathlength Modulation, William T. Rhodes; Florida Atlantic Univ, USA. Pathlength modulation interferometers operating at the single-photon level allow the transmission of conventionally encrypted messages with greatly increased security. By modulating pathlength differences, Alice and Bob can prevent Eve from having access to the ciphertext.

Highland G	Highland H	Highland J	Highland K	Hyatt Grand Ballroom E/F	Hyatt Regency Ballroom A/B
Frontiers in Optics		Laser Science		OF&T	OPE
FTuS • High-Power Optics: State-of-the-Art II— Continued	LTuG • Quantum Optics II— Continued	LTuH • Ultracold Molecules III: New Approaches to Cold Molecules—Continued	LTul • Spintronix and Quantum Information II— Continued	OFTuC • Materials and Material Properties— Continued	OPTuC • OLED Circuits, Solar Cells and Organic Memory—Continued
FruS2 • 2:30 p.m. Invited New and Improved Technologies for the OMEGA EP High-Energy Petawatt La- ser, Jonathan Zuegel, V. Bagnoud, S. W. Bahk, I. A. Begishev, J. Bromage, J. Bunkenburg, S. Dalton, C. Dorrer, L. Folnsbee, M. J. Guardalben, P. A. Jaanimagi, R. Jungquist, T. J. Kessler, J. H. Kelly, B. E. Kruschwitz, S. J. Loucks, D. N. Maywar, D. D. Meyerhofer, S. F. B. Morse, J. B. Oliver, J. Qiao, J. Puth, A. L. Rigatti, A. W. Schmid, M. J. Shoup; Lab for Laser Energetics, Univ. of Rochester, USA. OMEGA EP (extended performance) is a petawatt-class laser under construction at the University of Rochester. This paper reviews both the OMEGA EP perfor- mance objectives and the enabling tech- nologies required to meet these goals.		LTuH2 • 2:30 p.m. Invited Making Ultracold Molecules from Ultracold Atoms with Chirped Laser Pulses, Francoise Masnou-Seeuws; Orsay, France. No abstract available.	LTul2 • 2:30 p.m. Decoherence in Quantum Information Systems: Kraus Operator Approach, <i>Ting Yu, J. H. Eberly; Univ. of Rochester,</i> <i>USA.</i> We extend previous work by show- ing that disentanglement of two-qubit open systems can be described in a uni- fied way by Kraus operators. Our discus- sion includes many examples such as vacuum noise and thermal noise.	OFTuC2 • 2:30 p.m. Dual Interferometer System for Measur- ing Index of Refraction, Eric P. Goodwin, John J. Sullivan, Daniel G. Smith, John E. Greivenkamp; Univ. of Arizona, USA. Geo- metrical limitations can sometimes pre- clude the accurate measurement of the bulk index of refraction. A novel dual in- terferometer system for measuring the bulk index of thin transparent optical materials is presented.	

#### 2:30 p.m.-3:30 p.m. Building Your Future in Optics, Douglass Room, Clarion Rochester Hotel

#### LTuG2 • 2:45 p.m.

Generating Scalable Multipartite Entanglement and Non-Gaussian States of Light Using Nonlinear Concurrences and Cascades, Raphael C. Pooser, Olivier Pfister; Univ. of Virginia, USA. Scalable multipartite entanglement and non-Gaussian states are essential for quantum computing. Second order concurrent nonlinearities can aid with scalability, while cascaded nonlinearities can be used to produce an effective third-order Hamiltonian resulting in non-Gaussian states.

#### LTul3 • 2:45 p.m. Invited

Spin Based Test-Beds for Quantum Information Processing, David Cory; MIT, USA. We will discuss three spin-based test-beds for quantum information processing: Liquid state NMR - universal control, 10+ qubits Solid state NMR - coherent multi-spin dynamics, 40+ spins. Coherent control of the electron/nuclear hyperfine interaction.

#### OFTuC3 • 2:45 p.m.

Subsurface Damage Depth Determination for Precision Microground Tungsten Carbides, Shai N. Shafrir<sup>1,2</sup>, John C. Lambropoulos<sup>1,2</sup>, Stephen D. Jacobs<sup>2</sup>; <sup>1</sup>Mechanical Engineering, Materials Science Program, Univ. of Rochester, USA, <sup>2</sup>Lab for Laser Energetics, Univ. of Rochester, USA. We demonstrate the use of a magnetorheological finishing based approach to study subsurface damage depth of microground tungsten carbides. This work expands previous results on glasses, and single crystals.

#### OPTuC2 • 2:45 p.m.

Chemically Amplified Refractive Index Recording in Solid Polymers, Douglas R. Robello<sup>1</sup>, Samir Y. Farid<sup>1</sup>, Joseph P. Dinnocenzo<sup>2</sup>, Thomas G. Brown<sup>2</sup>; <sup>1</sup>Eastman Kodak Company, USA, <sup>2</sup>Dept. of Chemistry, Univ. of Rochester, USA, <sup>3</sup>Inst. of Optics, Univ. of Rochester, USA. We describe a new, highly sensitive photochemical imaging medium that exhibits a refractive index contrast of >0.02, and very low dimensional changes on recording. Holograms and other photonic structures can be written in the polymer.

#### 105

Highland A	Highland B	Highland C	Highland D	Highland E	Highland F
Frontiers in Optics	Joint		Frontiers	in Optics	
FTuN • A Half Century of Holography, Optical Signal Processing, Diffractive Optics and Art III: A Tribute to Emmett Leith— Continued	JTuB • XUV Sources and Science—Continued	FTuO • Metamaterial Structures: Photonic Band Engineering II—Continued	FTuP • All-Optical Networks and Systems— Continued	FTuQ • Leveraging Spectroscopic Signatures II—Continued	FTuR • Coherent and Quantum Optics in Fibers II—Continued
FTuN3 • 3:00 p.m. Diffractive and Micro-Optics for Spa- tial, Spectral, and Polarization Modifi- cation, <i>Eric Johnson, A. Mehta, R. Rumpf,</i> <i>Z. Roth, K. Buhl; Univ. of Central Florida,</i> <i>USA.</i> This paper summarizes applications of micro-optics and nano-optics for spa- tial and spectral beam control. Methods of fabrication will be summarized with specific examples in beam conditioning, imaging, and filtering.	JTuB3 • 3:00 p.m. Invited Pathways to Photo-Double-Ionization of Xe in Combined XUV and Infrared Laser Pulses, Horst Rottke <sup>1</sup> , Martin Böttcher <sup>1</sup> , Nickolai Zhavoronkov <sup>1</sup> , Wolfgang Sandne <sup>1</sup> , Pierre Agostini <sup>2</sup> , Mathieu Gisselbrech <sup>2</sup> , Alain Huetz <sup>3</sup> ; Max Born Inst, Germany, <sup>2</sup> Dept. of Physics, Ohio State Univ, USA, <sup>3</sup> LIXAM, Universite Paris-Sud, France. 2-color Xe photo- double-ionization is investigated after absorption of one XUV high order har- monic photon and few infrared Ti:Sapphire laser photons. Double ioniza- tion is found to happen predominantly step wise via intermediate excited Xe <sup>4</sup> states.	FTu04 • 3:00 p.m. 3D Photonic Crystals Fabrication in Lithium Niobate: Towards Nonlinearity and Functionality, <i>Guangyong Zhou, Min</i> <i>Gu; Ctr. for Micro-Photonics, Australia.</i> We report the fabrication of three-dimen- sional photonic crystals in a high refrac- tive index lithium niobate by using a femtosecond laser-induced micro- explosion method. Photonic bandgaps with ~30% suppression rate for an FCC structure have been observed.	FTuP4 • 3:00 p.m. High-Speed Transparent Switch via Fre- quency Up-Conversion, Aaron P. VanDevender, Paul G. Kviat; Univ. of Illi- nois at Urbana-Champaign, USA. We present a novel mechanism to realize high-speed, transparent, low-loss phase-, intensity-, and polarization-modulators using frequency up-conversion in a non- linear crystal.		FTuR4 • 3:00 p.m. Generation of Cross-Polarized Deger ate Photon Pairs in Dispersion-Shif Fiber, Jun Chen, Kim Fook Lee, Chu Liang, Prem Kumar; Northwestern Uh USA. We generate degenerate-frequen cross-polarized photon pairs for the 1 time in dispersion-shifted fiber us dual-frequency, orthogonally-polari pump pulses. A ratio of coincidence accidental-coincidence counts near 2 obtained.
<b>FTuN4 • 3:15 p.m.</b> Beamshaping Generation of Hermite, Laguerre, and Ince Gaussian Beams with a Liquid Crystal Display, Jeffrey A. Davis <sup>1</sup> , Joel B. Bentley <sup>1</sup> , Miguel A. Bandres <sup>2</sup> , Julio C. Gutiérrez-Vega <sup>2</sup> ; <sup>1</sup> San Diego State Univ., USA, <sup>2</sup> Technologico de Monterrey, Mexico. We show how to generate the three types of Gaussian beams by encoding ampli- tude and phase patterns onto a single phase-only liquid crystal display.		FTu05 • 3:15 p.m. Theory of Luminescence of One-Di- mensional Resonant Photonic Crystals, Lev I. Deych <sup>1</sup> , Mikhail Erementchouk <sup>2</sup> , Alexander Lisyansky <sup>1</sup> ; <sup>1</sup> Dept. of Physics, Queens College, USA, <sup>2</sup> Dept. of Physics, Northwestern Univ., USA. We develop a general transfer-matrix based theoretical approach to describing the role of pho- tonic environment on the luminescent properties of one-dimensional resonant photonic crystals. The approach is applied to Bragg multiple quantum well struc- tures.	FuP5 • 3:15 p.m. Invited Single Channel Transmission beyond 1 Tbit/s, <i>Reinhold Ludwig; Heinrich-Hertz-</i> <i>Inst., Germany:</i> We report on components and techniques for transmission beyond 1 Tbit/s. In particular, signal generation using advanced modulation formats, transmission over appropriate fiber spans and ultrafast demultiplexing are dis- cussed.	FTuQ4 • 3:15 p.m. Scattering Spectroscopy with Novel Darkfield Microscope Instrumentation, William J. Cottrell <sup>1</sup> , Jeremy D. Wilson <sup>2</sup> , Thomas H. Foster <sup>1,23</sup> , <sup>1</sup> Inst. of Optics, Univ. of Rochester, USA, <sup>3</sup> Dept. of Imaging Sci- ence, Univ. of Rochester, USA. A retrofit- ted scattering spectroscopy system ex- pands capabilities of a commercial inverted darkfield microscope. It mea- sures wavelength- and angularly-resolved scattering using a spectrometer and the Fourier plane, respectively, and allows di- rect imaging of the target region.	FTuR5 • 3:15 p.m. Invited Polarization Squeezing in Fibers, U Andersen <sup>1</sup> , Joel Heersink <sup>1</sup> , Vincent Jo. Gerd Leuchs <sup>1</sup> , Joel Corney <sup>2</sup> , P. Drummond <sup>2</sup> ; <sup>1</sup> Univ. Erlangen, Germu <sup>2</sup> Univ. of Queensland, Australia. We rep on a source of polarization squeez (5.1±0.3dB) based on a single p through an optical fiber. Using a rig ous model for pulse propagation in fil quantitative agreement between exp ment and theory is found.

Highland H	Highland J	Highland K	Hyatt Grand Ballroom E/F	Hyatt Regency Ballroom A/B
	Laser Science		OF&T	OPE
LTuG • Quantum Optics II— Continued	LTuH • Ultracold Molecules III: New Approaches to Cold Molecules—Continued	LTul • Spintronix and Quantum Information II— Continued	OFTuC • Materials and Material Properties— Continued	OPTuC • OLED Circuits, Solar Cells and Organic Memory—Continued
LTuG3 • 3:00 p.m. Measurement of Conditional Squeezing for Non-Gaussian Fields, Justin Vines, Reeta Vyas, Surendra Singh; Univ. of Ar- kansas, USA. A scheme based on homodyne detection for measuring con- ditional quadrature fluctuations for non- Gaussian fields is proposed. Results for light from parametric oscillators and fluo- rescence from an atom in a high-Q cavity are discussed.	LTuH3 • 3:00 p.m. Invited The Effect of Chirped Femtosecond La- ser Pulses on the Formation of Ultracold Molecules in a Magneto-Optical Trap, Ian Walmsley', Alex Dicks', Dave McCabe', Antoine Monmayrant', Ben Browr?; 'Univ. of Oxford, UK, <sup>2</sup> NIST, USA. We discuss recent experiments on the use of shaped broadband optical pulses to effect photoassociation of ultracold atoms into ultracold molecules in bound states of the ground electronic potential.		OFTuC4 • 3:00 p.m. Computer-Aided Design and <i>in vitro</i> Intra-Oral Finishing of Bioceramics in Dentistry, Ling Yin', Jia Li', Yali Song', Xiaofei Song', Yigang Han', Ping Gao <sup>2</sup> ; 'School of Mechanical Engineering, Tianjin Univ., China, <sup>2</sup> Dental Hospital, Tianjin Medical Univ., China. This paper de- scribes the research challenges in dental CAD/CAM and <i>in vitro</i> oral finishing of dental bioceramics for restorations. Some progress made on computer-aided crown design and <i>in vitro</i> dental finishing test- ing methodology are described.	OPTuC3 • 3:00 p.m. Charge Transport and Recombination in Bulk-Heterojunction Solar Cells, Almantas Pivrikas <sup>1,2</sup> , Gytis Juška <sup>1</sup> , Markus Scharbe <sup>4</sup> , Niyazi Serdar Saricifte <sup>7</sup> , Ronald Österbacka <sup>1</sup> ; <sup>1</sup> Dept. of Physics and Ctr. for Functional Materials, Åbo Akademi Univ., Finland, <sup>2</sup> Graduate School of Materials Res., Turku Univ., Finland, <sup>3</sup> Vilnius Univ., Dept. of Solid State Electronics, Lithuania, <sup>4</sup> Konarka Austria, Austria, <sup>3</sup> Linzer Inst. für organische Solarzellen (LIOS), Physika- lische Chemie, Johannes Kepler Univ. Linz, Austria. Charge carrier transport and re- combination are measured in polymer/ fullerene bulk-heterojunction solar cells using novel opto-electrical techniques. The impact of nanomorphology on car- rier transport and recombination as well as on solar cell performance is discussed.
<b>LTuG4 • 3:15 p.m.</b> Entanglement Propagation in Photon Pairs Created by Spontaneous Paramet- ric Down-Conversion, Malcolm N. O'Sullivan-Hale, Kam Wai Chan, Robert W. Boyd; Inst. of Optics, USA. We experi- mentally observe the apparent loss and recovery of spatial entanglement during the propagation of photon pairs created in SPDC and understand it as a migra- tion of the entanglement from the inten- sity to the phase.		<b>LTUI4 • 3:15 p.m.</b> Invited Quantum Measurement and Feedback with Atomic Hyperfine Spins, Hideo Mabuchi, John J. Stockton, Ramon van Handel, Anthony E. Miller; Caltech, USA. I will review our ongoing research on con- tinuous non-demolition measurement of collective hyperfine spin in a dilute cloud of laser-cooled Cesium atoms. Connec- tions with quantum filtering, parameter estimation and quantum information theory will be highlighted.	OFTuC5 • 3:15 p.m. Invited Birefringence Dispersion Measurement for Advanced Display Materials, Yukitosho Otani, Toshitaka Wakayama; Tokyo Univ., Japan. A fast two-dimen- sional measurement system of birefrin- gence dispersion is developed for inspec- tion of LCD retardation films using a Xenon flash lamp and a line type of im- aging spectrometer.	OPTuC4 • 3:15 p.m. Resonant Tunneling and Room Tem- perature Negative Differential Resis- tance in TiO <sub>2</sub> /MEH-PPV Junctions for Quantum Functional Circuits, Woo-Jun Yoon', Andrew P. Bonifa <sup>3</sup> , Richard L. McCreery <sup>2</sup> , Paul R. Berger <sup>13</sup> , 'Dept. of Elec- trical and Computer Engineering, Ohio State Univ., USA, 'Dept. of Chemistry, Ohio State Univ., USA, 'Dept. of Physics, Ohio State Univ., USA. We demonstrate robust room temperature negative differential resistance and logic circuit operations using polymer tunnel diodes (ITO/TiO <sub>2</sub> / MEH-PPV/AI). Resonant tunneling is believed to occur through localized de- fect levels in the TiO <sub>2</sub> characterized by ultraviolet/visible absorption spectrom- etry.
	LTuG • Quantum Optics II— Continued         LTuG3 • 3:00 p.m.         Measurement of Conditional Squeezing for Non-Gaussian Fields, Justin Vines, Reeta Vyas, Surendra Singh; Univ. of Ar- kansas, USA. A scheme based on homodyne detection for measuring con- ditional quadrature fluctuations for non- Gaussian fields is proposed. Results for light from parametric oscillators and fluo- rescence from an atom in a high-Q cavity are discussed.         LTuG4 • 3:15 p.m.         Entanglement Propagation in Photon Pairs Created by Spontaneous Paramet- ric Down-Conversion, Malcolm N. O'Sullivan-Hale, Kam Wai Chan, Robert W. Boyd; Inst. of Optics, USA. We experi- mentally observe the apparent loss and recovery of spatial entanglement during the propagation of photon pairs created in SPDC and understand it as a migra- tion of the entanglement from the inten-	Laser Science         Lude - Quantum Optics II- Continued       Lude - Ultracold Molecules II: New Approaches to Cold Molecules—Continued         Duble - Continued       Lude - Continued         Duble - Continue       Lude - Continue         Duble - Continue       Lude - Continue <td>Funder Schemen       Funder Schemen         Funder Schemen       Funder Sch</td> <td>Highlichter Highlichter Sieher     Highlichter Sieher       Luser Science     OF&amp;T       Luser Science     OF&amp;T       Und - Quantum Optics II- Continued     Lud + Ultracold Molecules Molecules—Continued     Lud + Spintronix and Quantum Information II- Continued     OFLu - Materials and Material Properties— Continued       Utid - Spintronix and Quantum Information II- Continued     ITul + Spintronix and Quantum Information II- Continued     OFLu - Materials and Material Properties— Continued       Utids - 3:00 p.m.     ITul - Spintronix and Quantum Information II- Continued     OFLu - Materials and Material Properties— Continued       Utids - 3:00 p.m.     ITul - Spintronix and Quantum Information II- Continued     OFLu - Soo p.m. Computer-Aided Design and in viro Information IPA, Alex Dieb Josen Material Properties— In View Material Properties in Amaterial Properties In View Material Properties in Amaterial Properties In View Material Properties in Amaterial Properties In View Material Properties In Material Properties In View Material Properties In View Material Properties In View Material Properties In View Intervence In</td>	Funder Schemen       Funder Schemen         Funder Schemen       Funder Sch	Highlichter Highlichter Sieher     Highlichter Sieher       Luser Science     OF&T       Luser Science     OF&T       Und - Quantum Optics II- Continued     Lud + Ultracold Molecules Molecules—Continued     Lud + Spintronix and Quantum Information II- Continued     OFLu - Materials and Material Properties— Continued       Utid - Spintronix and Quantum Information II- Continued     ITul + Spintronix and Quantum Information II- Continued     OFLu - Materials and Material Properties— Continued       Utids - 3:00 p.m.     ITul - Spintronix and Quantum Information II- Continued     OFLu - Materials and Material Properties— Continued       Utids - 3:00 p.m.     ITul - Spintronix and Quantum Information II- Continued     OFLu - Soo p.m. Computer-Aided Design and in viro Information IPA, Alex Dieb Josen Material Properties— In View Material Properties in Amaterial Properties In View Material Properties in Amaterial Properties In View Material Properties in Amaterial Properties In View Material Properties In Material Properties In View Material Properties In View Material Properties In View Material Properties In View Intervence In

Highland A	Highland B	Highland C	Highland D	Highland E	Highland F
Frontiers in Optics	Joint		Frontiers	s in Optics	
TuN • A Half Century of Holography, Optical Signal Processing, Diffractive Optics and Art III: A Tribute to Emmett Leith— Continued	JTuB • XUV Sources and Science—Continued	FTuO • Metamaterial Structures: Photonic Band Engineering II—Continued		FTuQ • Leveraging Spectroscopic Signatures II—Continued	
<b>TuN5 • 3:30 p.m.</b> Bow-Tie Effect: Differential Operator, orge Ojeda-Castañeda', Albertina Castro <sup>2</sup> , Molf W. Lohmann <sup>3</sup> ; <sup>1</sup> Univ. of the Ameri- as, Mexico, <sup>2</sup> INAOE, Mexico, <sup>3</sup> Lehrsthul ür Multimediakommunikation und ügnalverarbeitung, Univ. Erlangen- Vürnberg, Germany. We propose a differ- ntial operator for representing the influ- nce of phase-only filters on the lefocused MTF. We apply this result for resenting a phase-only filter that opti- ally implements Taylor's theorem in ohase-space.	<ul> <li>JTuB4 • 3:30 p.m.</li> <li>Towards Photoelectron Spectroscopy with Shaped High Harmonic Radiation, Alexander Paulus, Carsten Winterfeldt, Thomas Pfeifer, Dominik Walter, Sebastian Jung, Nico Franke, Christian Spielmann; Physikalisches Inst., Germany. Single high- harmonic orders selected by adaptive con- trol of the driving laser pulses are suit- able for time-resolved electron spectroscopy. An optimized time-of-flight electron spectrometer for efficient detec- tion of photoelectrons in this energy re- gime is used.</li> <li>JTuB5 • 3:45 p.m.</li> <li>Maging with Sub-38nm Spatial Resolu- tion Using a Tabletop 13nm Wavelength Laser, Fernando Brizuela', Courtney Brewer', Georgiy Vaschenko', Yong Wang', Miguel Larotonda', Bradley Luther', Mario C. Marconi', Jorge J. Rocca', Carmen S. Menoni', Weilun Chao', J. Alexander Liddle', Yanwei Liu', Erik H. Anderson', David T. Attwood; 'Colorado State Univ., USA, 'Lawrence Berkeley Natl. Lab, USA. Images with sub-38nm spatial resolution were obtained with a tabletop microscope based on a high repetition rate tabletop 13nm wavelength laser and zone-plate optics.</li> </ul>	Fru06 • 3:30 p.m. Surface Gap Solitons in LiNbO, Waveguide Arrays, Christian R. Rosberg <sup>1</sup> , Dragomir N. Neshev <sup>1</sup> , Wieslaw Z. Krolikowski <sup>1</sup> , Arnan Mitchell <sup>2</sup> , Rodrigo A. Vicencio <sup>3</sup> , Mario I. Molina <sup>4</sup> , Yuri S. Kivsha <sup>1</sup> ; <sup>1</sup> Australian Natl. Univ., Austra- lia, <sup>2</sup> MIT Univ., Australia, <sup>3</sup> Max-Planck- Inst. für Physik komplexer Systeme, Ger- many, <sup>4</sup> Univ. de Chile, Chile. We experimentally demonstrate the existence of surface gap solitons in a semi-infinite array of LiNbO, waveguides with defocusing nonlinearity. Power threshold dynamics and the staggered phase struc- ture of the self-localized beam are stud- ied in detail.		FTuQ5 • 3:30 p.m. Studies of Absorption and Scattering of Light on a Model Coral, Eugenio R. Méndez <sup>1</sup> , Emiliano Terán-Bobadilla <sup>1</sup> , Susana Enríquez <sup>2</sup> , Roberto Iglesias-Prieto <sup>2</sup> ; <sup>1</sup> CICESE, Div. de Fisica Aplicada, Mexico, <sup>2</sup> Unidad Academica Puerto Morelos, ICMyL - UNAM, Mexico. Based on a sim- plified optical model of a coral and Monte Carlo simulations that employ the esti- antological properties of the media involded, we study the light environment in which the symbiotic algae are im- mersed.	
		3:45 p.m4:15 p.m. Co 3:45 p.m4:15 p.m. Coffee Bi			

Highland G	Highland H	Highland J	Highland K	Hyatt Grand Ballroom E/F	Hyatt Regency Ballroom A/B
Frontiers in Optics		Laser Science		0F&T	OPE
FTuS • High-Power Optics: State-of-the-Art II— Continued	LTuG • Quantum Optics II— Continued	LTuH • Ultracold Molecules III: New Approaches to Cold Molecules—Continued	LTul • Spintronix and Quantum Information II— Continued		OPTuC • OLED Circuits, Solar Cells and Organic Memory—Continued
FIuS5 • 3:30 p.m. Three Techniques to Improve High Power Optics, George Dubé', Arthur J. Braundmeier <sup>2</sup> , Steve Chelli <sup>2</sup> , J. Daniel Kelley <sup>1</sup> , Anthony Webb <sup>1</sup> , Roland Juhala <sup>1</sup> ; <sup>1</sup> MetaStable Instruments, Inc., USA, <sup>2</sup> Southern Illinois UnivEdwardsville, USA, <sup>3</sup> Deposition Res. Lab, Inc., USA, This paper describes recently developed techniques for; (1) measuring very low absorption in certain thin film coatings, (2) reducing both thermal distortion and depolarization from a window auf (3) laser cleaning polished window surfaces.	LTuG5 • 3:30 p.m. Experimental Demonstration of Con- tinuous-Variable Entanglement of Phase-Locked Bright Beams, Jietai Jing', Sheng Feng', Russell Bloomer', Olivier Pfister', 'Dept. of Physics, Univ. of Virginia, USA, 'Ctr. for Photonic Communication and Computing, Northwestern Univ., USA. We observed continuous-variable en- tanglement between two bright beams emitted above threshold by a phase-dif- ference-locked ultrastable optical para- metric oscillator. The squeezing about HWHM is -3 dB for amplitude-difference and -1.35 dB for phase-sum.	LTUH4 • 3:30 p.m. Totationally-Resolved Depletion Spectroscopy of Ultracold KRb Molecules, Dajun Wang <sup>1</sup> , Court Ashbaugh <sup>1</sup> , Jin-Tae Kim <sup>1,2</sup> , Edward E. Eyler <sup>1</sup> , Phillip L. Gould <sup>1</sup> , William C. Stwalley <sup>1</sup> , <sup>1</sup> Univ. of Connecticat, USA, <sup>2</sup> Dept. of Photonic Engineering, Chosun Univ., Republic of Korea. We report on the use of depletion spectroscopy to detect ultracold ground-state KRb molecules with rotational resolution. Biology is the semolecules and possible intermediate rovibrational levels for Raman transfer are also explored. DIMEAT State States of the URA State of the State State State State State States State States State States Stat	LTul5 • 3:45 p.m. Generation of Entangled Photon-States in a Quantum Dot, Christoph F. Wildfeuer, Jonathan P. Dowling: Louisiana State Univ., USA. A quantum dot in a microcavity is a promising device to gen- erate entangled photon pairs. We show an efficient scheme to obtain entangled two- mode N-photon states based on a two- mode Jaynes-Cummings model.		OPTuC5 • 3:30 p.m. Generalized Model of Photopolymer Behavior for Use in Optimized Holo- graphic Data Storage Scheduling Algo- rithms, John V. Kelly, Michael R. Gleeson, Ciara E. Close, Feidhlim T. O'Neill, John T. Sheridan; Univ. College Dublin, Ireland. A generalized model of photo-polymer- ization in free radical chainforming poly- mers has been developed. Applying this model to data storage, optimized sched- uling algorithms are developed for the multiplexing of multiple data pages of uniform diffraction efficiency.

3:45 p.m.–4:15 p.m. Coffee Break, Empire Hall 3:45 p.m.–4:15 p.m. Coffee Break, Hyatt Grand Ballroom G NOTES

### Hyatt Grand Ballroom G

### **OPE**

#### 4:15 p.m.-5:45 p.m. **OPTuD** • **OPE** Poster Session

#### OPTuD1

Characterization of Long-Range Surface Plasmon-Polariton in Polymer-Metal Stripe Waveguides by Scanning Near-Field Optical Microscopy, Ildar Salakhutdinov<sup>1</sup>, Kristjan Leosson<sup>2</sup>, Thomas Nikolajsen<sup>3</sup>, Sergey I. Bozhevolnyi<sup>4</sup>; <sup>1</sup>Wayne State Univ., USA, 2Science Inst., Univ. of Reykjavik, Iceland, 3 Crystal Fibre A/S, Denmark, 4Dept. of Physics and Nanotechnology, Univ. Ålborg, Denmark. The propagation of long-range surface plasmon polariton (LRSPP) guiding along thin gold stripes embedded in polymer cover layer up to 10µm by scanning near-field optical microscopy (SNOM) has been investigated.

#### 0PTuD2

Nanomorphology Evolution of Poly[3alkylthiophene] Based Polymer/ Fullerene Bulk Heterojunction Solar Cells, Harald Hoppe<sup>1</sup>, Le Huong Nguyen<sup>2</sup>, Tobias Erb1, Serap Günes2, Gerhard Gobsch<sup>1</sup>, N. Serdar Sariciftci<sup>2</sup>; <sup>1</sup>Inst. of Physics: Dept. of Experimental Physics I: Technical Univ. Ilmenau, Germany, <sup>2</sup>Linz Inst. for Organic Solar Cells (LIOS), Physical Chemistry, Johannes Kepler Univ. Linz, Austria. We report on nanomorphology evolution within different poly[3alkylthiophene]/phenyl C61-butyric acid methyl ester (P3AT/PCBM) blends upon film formation and subsequent thermal annealing. A correlation between achievable solar cell performance and corresponding nanomorphology is drawn in conclusion.

#### Deposition of PEDOT:PSS Films by IR Laser Vaporization, Stephen L. Johnson<sup>1</sup>, Richard F. Haglund<sup>1</sup>, Hee Park<sup>2</sup>; <sup>1</sup>Vanderbilt Univ., USA, <sup>2</sup>AppliFlex LLC, USA. Thin films of poly(3,4ethylenedioxythiophene):poly(styrenesulfonate)

(PEDOT:PSS) have been grown by infrared laser vaporization (IR-LVD) at room temperature. The deposited films are continuous and exhibit structural and electrical properties comparable to spin cast films.

#### **OPTuD4**

**OPTuD3** 

3,4-Diphenylmaleimide Copolymers for Red Polymer Light-Emitting Diodes, Li-Hsin Chan<sup>1,2</sup>, Yu-Der Lee<sup>2</sup>, Chin-Ti Chen<sup>1</sup>; <sup>1</sup>Inst. of Chemistry, Taiwan, <sup>2</sup>Dept. of Chemical Engineering, Natl. Tsing Hua Univ., Taiwan. A series of newly designed 3,4-diphenylmaleimide-based  $\pi$ -conjugated copolymers that exhibit red fluorescence were synthesized and characterized. Bright and efficient red fluorescence was achieved by varying the structural combination of thiophene and/or fluorene with 3,4-diphenylmaleimide fluorophore.

#### **OPTuD5**

Photoalignment of Glassy-Nematic Oligofluorenes on Coumarin-Containing Polymer Films, Anita Traikovska, Chunki Kim, Kenneth Marshall, Shaw H. Chen; Univ. of Rochester, USA. Orientation of a series of nematic oligofluorenes was investigated on coumarin-containing photoalignment films. Cross-over behavior in liquid crystal alignment was observed and interpreted with a kinetic model. The spectroscopic analyses revealed no evidence of photodegradation.

#### OPTuD6

Synthesis and Nonlinear Optical Properties of Fulleropyrrolidine Derivatives, He-Ping Zeng; Inst. of Functional Molecular Faculty of Chemistry, South China Univ. of Technology, China. We have synthesized a series of fulleropyrrolidines and investigated their third-order NLO. The measured value for 3 is the largest in these compounds (1-11).

#### **OPTuD7**

Progress Toward a Solution-Imidized, UV-Curable NLO-Pendent Model Compound, Marvin L. Illingsworth, Joseph J. Peterson, Bradford P. Loesch, Robert M. Pasquarelli; Rochester Inst. of Technology, USA. The goal of this research is to prepare a nonlinear optical polymer with extended useful life. Progress toward the preparation of a soluble, solutionimidized, UV-curable, NLO pendent model compound with be presented.

#### **OPTuD8**

Effects of Mechanical Polishing on Dot-Nickel Embedded Indium Tin Oxide Anodes of an Organic Light-Emitting Diode, Ching-Ming Hsu, Yu-Sheng Chen, Wen-Tuan Wu; Southern Taiwan Univ. of Technology, Taiwan. A lift-off method and mechanical polishing are employed to form a dot-nickel-embedded indium tin oxide anode for an organic light-emitting diode. A 10 sec polishing can improve nickel surface morphology and enhance the device characteristics.

#### OPTuD9

Development of an Interferometric Gas Sensor to Detect Organic Volatile Compounds, Severino Muñoz-Aguirre, Carlos Martínez-Hipatl, Gilberto Camacho-Basilio, Juan Castillo-Mixcóatl, Georgina Beltrán-Pérez: Benemerita Univ. Autonoma de Puebla, Mexico. The swelling of polysiloxane films provoked by their interaction with organic vapors causes an interference fringes shift. Such shift was used to detect ethanol (among other vapors) in a concentration range of 0-24,000 ppm.

#### 0PTuD10

**Blue Electroluminescent Copolymers** Containing Fluorene and Flexible Segments, Songting Tan, Zhuliang Yuan; College of Chemistry, Xiangtan Univ., China. Syntheses and luminescent properites of two novel alternating copolymers containing fluorene and flexible segments was reported. PLED devices with the configuration as ITO/PEDOT/copolymer/Ca/Al emitted blue light with the EL maximum brightness of 1190 cd/m<sup>2</sup>.

#### 0PTuD11

Ellipsometric Analysis and Functionalization of a Photoinduced Chiral Material, Hiroshi Sumimura<sup>1</sup>, Takashi Fukuda<sup>2,3</sup>, Jun Y. Kim<sup>2</sup>, Daisuke Barada<sup>1,2</sup>, Masahide Itoh<sup>1</sup>, Toyohiko Yatagai<sup>1,3</sup>; <sup>1</sup>Inst. of Applied Physics, Univ. of Tsukuba, Japan, <sup>2</sup>Photonics Res. Inst., Natl. Inst. of Advanced Industrial Science and Technology, Japan, <sup>3</sup>Special Res. Project on Nanoscience, Univ. of Tsukuba, Japan. Applying Invariant ellipticity states and Invariant azimuth states, we achieved an optimization of the condition for an incident probe light, which can optically functionalize photoinduced chiral materials. The theory and some experimental results are described.

#### OPTuD12

Comparison of Methods of Forming Dot-Nickel Embedded Indium Tin Oxide Anodes of an Organic Light-Emitting Diode, Ching-Ming Hsu, Yu-Sheng Chen, Chung-Lin Tsai, Wen-Tuan Wu; Southern Taiwan Univ. of Technology, Taiwan. Formation of a dot-nickel-embedded indium tin oxide anode using lift-off and planar polishing are compared. Results show planar polishing produces bump surface profiles of Ni/ITO anodes, leading to superior OLED device performances over lift-off method.

#### OPTuD13

Photo-Induced Refractive Index Change in Organic Single Crystal due to Excited State Intramolecular Proton Transfer, Hwan Hong Lim<sup>1</sup>, Myoungsik Cha<sup>1</sup>, Sanghyuk Park<sup>2</sup>, Soo Young Park<sup>2</sup>; <sup>1</sup>Pusan Natl. Univ., Republic of Korea, <sup>2</sup>Seoul Natl. Univ., Republic of Korea. Photo-induced refractive index change was investigated in organic single crystals with excitedstate intramolecular protontransfer molecules. The relaxation dynamics associated with the keto-enol transition could be monitored by pump-probe method.

#### OPTuD14

Factors Governing Crossover in Liquid **Crystal Orientation on Photoalignment** Films, Chunki Kim, Anita Traikovska, Jason U. Wallace, Shaw H. Chen; Univ. of Rochester, USA. A new interpretation of liquid crystal orientation on photoalignment films was presented in terms of monomer conversion in the context of a kinetic model, thereby permitting an assessment of key factors governing the crossover behavior.

#### OPTuD15

The Approximate Model for Holographic Grating Formation in Photopolymers, Ciara E. Close, Michael Gleeson, John Kelly, John Sheridan; Univ. College Dublin, Ireland. Nonlocal Polymerisation Driven Diffusion model describes grating formation in photopolymer materials and gives valuable insight into the processes taking place during formation. For weak exposures, NPDD reduces to a simple approximate model describing polymer concentration.

#### OPTuD16

OPTuD17

Cholesteric Liquid Crystal Laser Using an Oligofluorene for High Performance and Spectral Purity, Ku-Hsien Wei1, Ksenia Dolgaleva<sup>2</sup>, Anita Traikovska<sup>1</sup>, Svetlana Lukishova<sup>2</sup>, Robert W. Boyd<sup>2</sup>, Shaw H. Chen1; 1Chemical Engineering Dept., Univ. of Rochester, USA, <sup>2</sup>Inst. of Optics, Univ. of Rochester, USA. We have compared laser behaviors of a cholesteric liquid crystal doped with DCM and a rodlike oligofluorene. The results indicate that the highly oriented oligofluorene dopant yields better lasing efficiency and lasing spectral purity.

A Study of Variable Fiber-Polymer Op-

tical Attenuator for Simple Frame, Xiao-

Kang Zhang, Xiao-Jing Ye; South China

Univ. of Technology, China. A fiber-poly-

mer VOA design for simple frame was

proposed. The theory and experiment

demonstrated that the range of attenua-

tions can reach about 30 dB if the tem-

perature of device has a change of 5°C.

#### 111

Highland A	Highland B	Highland C	Highland D	Highland E	Highland F
Frontiers in Optics	Joint		Frontiers	in Optics	
4:15 p.m.–6:00 p.m. FTuT • Diffractive Micro- and Nanostructures for Sensing and Information Processing II Rafael Piestun; Univ. of Colorado, USA, Presider	4:15 p.m.–6:00 p.m. JTuC • Atoms and Molecules in Laser Fields Chunlei Guo; Inst. of Optics, Univ. of Rochester, USA, Presider	4:15 p.m.–6:00 p.m. FTuU • Disordered Structures: Coherence, Localization and Lasing I Mikhail Noginov; Norfolk State Univ., USA, Presider	<b>4:15 p.m.–6:00 p.m.</b> <b>FTuV • All-Optical Signal</b> <b>Processing Techniques</b> <i>Jay Wiesenfeld; Bell Labs,</i> <i>Lucent Technologies, USA,</i> <i>Presider</i>	4:15 p.m.–6:00 p.m. FTuW • Microscopy and Optical Trapping Chris Schaffer; Univ. of California at San Diego, USA, Presider	4:15 p.m.–6:00 p.m. FTuX • Quantum Optics in Micro- and Nanostructures I Prem Kumar; Northwestern Univ., USA, Presider
FTuT1 • 4:15 p.m. Invited From Diffractive Optics to Nano-Optics, Hans Peter Herzig, Iwan Marki, Toralf Scharf; Univ. Neuchatel, Switzerland. The progress in diffractive optics is driven by microfabrication. Recent research inves- tigates structures with subwavelength and nanoscale dimensions. Photonic crystals are natural descendants of diffractive el- ements. Smaller are nanoparticles en-	JTuC1 • 4:15 p.m. Invited Observation of Intra-Molecular Vibra- tional Dynamics Using High-Harmonic Generation as a Probe, Margaret Murnane, Henry C. Kapteyn, Nicholas L. Wagner, Andrea Wuest, Ivan P. Christov; Univ. of Colorado at Boulder, USA. Intra- molecular vibrational dynamics in SF <sub>6</sub> are observed, using electrons rescattered dur- ing the process of high-order harmonic	FTuU1 • 4:15 p.m. Invited Random Lasing, Gregor Hackenbroich <sup>1</sup> , Carlos Viviescas <sup>2</sup> , Fritz Haake <sup>1</sup> , <sup>1</sup> SAP Res., SAP AG, Germany, <sup>2</sup> MPIPKS, Germany, <sup>3</sup> Univ. of Duisburg-Essen, Germany. Ran- dom lasers with disordered active media have wave chaotic field modes with spec- tral overlaps. Their output displays fluc- tuations in excess of those of standard la- sers. In particular, the number of lasing	FTuV1 • 4:15 p.m. Tutorial All-Optical Processing of Novel Modu- lation Formats Using Semiconductor Optical Amplifiers, Wolfgang Freude, Juerg Leuthold, Philipp Vorreau, Andrej Marculescu, Jin Wang, Gunnar Böttger; Univ. of Karlsruhe, Germany. Transmis sion formats for next generation systems encode data in the phase and in the am- plitude of an optical carrier using a bi-	FTuW1 • 4:15 p.m. Color Video Imaging with a Scanning Fiber Endoscope, <i>Richard S. Johnston</i> , <i>Eric J. Seibel; Univ. of Washington, USA</i> . Scanning fiber endoscope (SFE) devices have been reported that produce high resolution images within a thin, flexible package required for minimally invasive medical procedures. Current SFE proto- types are capable of <i>in-vivo</i> color video	FTuX1 • 4:15 p.m. Invited Microphotonic Technologies for Chip- Scale Cavity QED, Oskar Painter; Caltech, USA. No abstract available.

nary or M-ary scheme. Highly nonlinear

fast semiconductor optical amplifiers pro-

Wolfgang Freude received the diploma and Ph.D. degrees in electrical engineering from the University of Karlsruhe for works related to microwave oscillator noise. Currently, he is Professor at the Institute of High-Frequency and Quantum Electronics, University of Karlsruhe. His present research activities are in optical communication systems, in the design and fabrication of high-density integrated-optics devices, and in photonic crystals. He has published more than 90 papers in refereed journals and international conferences, co-authored a book on Optical Communications, and authored and co-authored two book chapters on

cess these signals all-optically.

imaging.

FTuW2 • 4:30 p.m.

emitters was measured.

4Pi Spectral Self-Interference Fluorescence Microscopy, Mehmet Dogan,

Bennett B. Goldberg, Anna K. Swan, M. Selim Unlu; Boston Univ., USA. Spectral Self-interference Fluorescence Microscopy using two opposing high numerical aperture objectives is proposed to precisely measure the axial position of fluorescent emitters. 5 nm change in the position of monolayer of fluorescent

abling the realization of new materials.

generation. All of the Raman-active

modes of SF6 are observed, as well as vi-

brational relaxation.

modes becomes random.

Highland G	Highland H	Highland J	Highland K	Hyatt Grand Ballroom E/F	NOTES
Frontiers in Optics		Laser Science		OF&T	
4:15 p.m.–6:00 p.m. FTuY • General Optical Design and Instrumentation I Virendra Mahajan; Aerospace Corp, USA, Presider	4:15 p.m.–6:15 p.m. LTuJ • Light Propagation in Atomic Ensembles George Welch; Texas A & M Univ., USA, Presider	4:15 p.m.–6:15 p.m. LTuK • Novel Cooling and Trapping Techniques Georg Raithel; Univ. of Michigan, USA, Presider	4:15 p.m.–6:30 p.m. LTuL • Carbon Nanotube Spectroscopy II Tony Heinz; Columbia Univ., USA, Presider	4:15 p.m.–6:00 p.m. OFTuD • Grinding and Polishing Stephen D. Jacobs; Univ. of Rochester, USA, Presider	
FTuY1 • 4:15 p.m. Polarization-Holographic Element for Complete Analysis of Light, Barbara N. Kilosanidze, Georgia. Polarization-Holo- graphic Element on the basis of diffrac- tion gratings with different profile of anisotropy for complete analysis of light, namely definition of all parameters of polarization ellipse is described. FTuY2 • 4:30 p.m. Polarimetric Imaging of Retinal Arter- ies and Veins in Diabetic Retinopathy,	<b>LTUJ1 • 4:15 p.m.</b> Invited Large Group Delays and Long Storage Times for Optical Pulses in Atomic Va- por Cells, Irina Novikova, David F. Phillips, Ronald L. Walsworth; Harvard Smithsonian Ctr. for Astrophysics, USA. We achieved large fractional delays in slow and stored light in atomic vapors using temporally shaped control fields. Com- bined with amplification, temporal con- trol allows for pulse transmission with pulse bandwidth preservation and mini- mal distortion.	LTuk1 • 4:15 p.m. Invited Coherent Atoms in a Storage Ring, Dan Stamper-Kurn; Univ. of California at Ber- keley, USA. Bose condensates were loaded into and guided within a millimeter-scale magnetic storage ring. I will discuss ob- servations of betatron resonances and dis- persion management, measurements of the quantum state of propagating atomic beams, and future prospects.	<b>LTuL1 • 4:15 p.m. Invited</b> Excited States and Electroluminescence of Carbon Nanotubes, <i>Phaedon Avouris;</i> <i>IBM, USA.</i> I will discuss the electronic structure, nature of the excited states and optical properties of carbon nanotubes. Single nanotube electrically-excited light emitters and photodetectors and the mechanism of their operation will be pre- sented.	OFTuD1 • 4:15 p.m. Invited Effect of Rogue Particles on the Sub-Sur- face Damage of Fused Silica during Grinding/Polishing, Tayyab Suratwala, R. Steele, M. D. Feit, L. Wong, P. Miller, J. Menapace, P. Davis; Lawrence Livermore Natl. Lab, USA. The sub-surface damage formed during the grinding/polishing of silica glass with rogue particle additions to the slurry has been characterized. The damage depth was found to increase with even small amounts of rogue particle ad- ditions.	
Benno L. Petrig <sup>1</sup> , Ann E. Elsner <sup>1</sup> , Dean A. VanNasdale <sup>1</sup> , Bryan P. Haggerty <sup>1</sup> , Brian					
Hansel', Masahiro Miura <sup>2</sup> , Anke Weber <sup>3</sup> ; <sup>1</sup> Indiana Univ. School of Optometry, USA, <sup>2</sup> Tokyo Medical Univ., Japan, <sup>3</sup> Univ. Hos- pital, Germany. The arteries and veins in retinas of patients with diabetic retinopa- thy were readily imaged using near infra- red light. For larger vessels, Michaelson contrasts were significantly higher for depolarized light images than reflectance images.	NOTES				

### Highland A

## Highland B

### Frontiers in Optics

#### FTuT • Diffractive Microand Nanostructures for Sensing and Information Processing II—Continued

#### FTuT2 • 4:45 p.m.

Beam Propagation Design of Diffractive Element for Linearizing Sinusoidal Scanning: Experimental Verification, Bahareh Haji-saeed<sup>1</sup>, Sandip K. Sengupta<sup>1</sup>, Ied Khourv<sup>2</sup>, Charles L. Woods<sup>2</sup>, William Bailey<sup>3</sup>, John Kierstead<sup>3</sup>; <sup>1</sup>Electrical and Computer Engineering Dept., Univ. of Massachusetts at Lowell, USA, <sup>2</sup>AFRL / SNHC, Hanscom Air Force Base, USA, <sup>3</sup>Solid State Scientific Corp., USA. This paper demonstrates the design, fabrication and testing of a diffractive element that converts the sinusoidal into linear scanning. The design approach is based on the beam propagation in inhomogeneous media.

#### FTuT3 • 5:00 p.m.

Nanophotonics Based Matched Spectroscopy, Markus E. Testorf; Dartmouth College, USA. Enhanced spectroscopy based on resonant nanophotonic structures is investigated. The concept of matched spectroscopy is exploited to improve the performance of passive spectroscopic devices for identifying optical signals with a characteristic discrete line spectrum.

# Joint

#### JTuC • Atoms and Molecules in Laser Fields— Continued

#### JTuC2 • 4:45 p.m. Invited

New Applications of Intense Femtosecond Laser Filamentation: Efficient Generation of Tunable Few Cycle Pulses and Remote Sensing of Chem-Bio Agents, See Leang Chin<sup>1</sup>, Francis Théberge<sup>1</sup>, Huailiang Xu<sup>1</sup>, Qi Luo<sup>1</sup>, Weiwei Liu<sup>1</sup>, S. Abbas Hosseini<sup>1</sup>, Mehdi Sharifi<sup>1</sup>, Jean-François Daigle<sup>1</sup>, Neset Akozbek<sup>2</sup>, Andreas Becker<sup>3</sup>, Gilles Roy<sup>4</sup>, Pierre Mathieu4; <sup>1</sup>Univ. Laval, Canada, <sup>2</sup>Time Domain Corp., USA, <sup>3</sup>Max Planck Inst. for the Physics of Complex Systems, Germany, <sup>4</sup>Defence Res. and Development Canada-Valcartier, Canada, Inside a 800nm fs laser filament in air: 1) tunable few cycle visible pulses (M<sup>2</sup><1.01) are generated; 2) fingerprint fluorescence of chem.-bio agents are remotely detected using a LI-DAR.

#### FTuU • Disordered Structures: Coherence, Localization and Lasing I— Continued

Highland C

#### FTuU2 • 4:45 p.m.

A Simple Criterion for Improving the Impedance Matching in Photonic Crystal Waveguides, Javad Zarbakhsh', Abbas Mohtashami', Lasha Tkeshelashvili<sup>2</sup>, Kurt Hingerl', Kurt Busch<sup>2</sup>; Inst. für Halbleiter und Festkörperphysik, Austria, <sup>2</sup>Inst. für theoretische Festkörperphysik, Germany. By employing certain degrees of geometrical freedom, we demonstrate how to keep the group-velocity constant along the non-uniform photonic crystal structures. Moreover, we show how this may improve impedance matching between different photonic devices.

#### FTuU3 • 5:00 p.m.

Infrared Filters Based on Photomodification of Semicontinuous Metal Films, Piotr Nyga, Mark D. Thoreson, Vashista de Silva, Hsiao-Kuan Yuan, Vladimir P. Drachev, Vladimir M. Shalaev; Purdue Univ., USA. Broadband infrared long-pass filters were fabricated using semicontinuous silver films and subsequent photomodification with a pulsed CO<sub>2</sub> laser operating at 10.6µm. This technique allows the creation of filters for wavelengths in the visible to mid-IR.

#### FTuV • All-Optical Signal Processing Techniques— Continued

Highland D

Multimode Fibres and Microwave Modelling of Photonic Crystals. He is an honorary doctor of the Kharkov National University of Radioelectronics, Kharkov, Ukraine. Presently, he is serving as a Vice Chair of the IEEE German LEOS Chapter.

#### FTuW • Microscopy and Optical Trapping— Continued

Highland E

#### FTuW3 • 4:45 p.m.

**Frontiers in Optics** 

Off Axis Fresnel Zone Plates for White Light 3D Microscopy, Ruby Raheem<sup>1</sup>, K. C. A. Raheem<sup>2</sup>, Alistair Elfick<sup>1</sup>; <sup>1</sup>Univ. of Edinburgh, UK, <sup>2</sup>Retired Fellow, Indian Inst. of Astrophysics, India. Paraxial thin lens ray model of white light imaging using Fresnel zone plates indicates that axial chromatic aberrations can be reduced and off-axis zone plates can be designed for high-speed 3D microscopy applications.

#### FTuX • Quantum Optics in Micro- and Nanostructures I— Continued

#### FTuX2 • 4:45 p.m.

Spontaneous Emission in Multiple Coupled Resonators, David P. Fussell, Marc M. Dignam; Queen's Univ, Canada. We demonstrate that spontaneous emission in an arbitrary system of multiple coupled resonators can be accurately modeled by calculating the Green tensor using a tight-binding approach, greatly simplifying the treatment of large, complicated structures.

#### FTuW4 • 5:00 p.m.

2-Dimensional Optical Trap and Lattices Generated by DMD—ALP, Seungrag Lee, Youngiae Won, Junki Kim, K. Oh; Gwangju Inst. of Science and Technology, Republic of Korea. We propose a new optical trap lattices, and optical trapping using digital-micromirror-device (DMD) along with accessory-lightmodulator-package (ALP). The proposed device provides flexible digital control of trap intensity profile, array dimension, and steering within optical lattices.

#### FTuX3 • 5:00 p.m.

Probing the Mesoscopic Environment of a Single Electron Spin: Long Coherence Times Enabled by Quantum Backaction, M V Gurudev Dutti, Lilian Childress<sup>1</sup>, Jacob M. Taylor<sup>1</sup>, Mikhail D. Lukin<sup>1</sup>, Philip R. Hemmer<sup>2</sup>, Fedor Jelezko<sup>3</sup>; <sup>1</sup>Harvard Univ., USA, <sup>2</sup>Dept. of Electrical and Computer Engineering, Texas A&M Univ., USA, <sup>3</sup>. Physikalisches Inst., Germany. We demonstrate how spin-echo spectroscopy on a single electron solid-state quantum bit can be used to experimentally characterize its local environment.

FTuV2 • 5:00 p.m. Single-Photon All-Optical Switching by Use of Coupled Microring Resonators, Wenge Yang', Holger Schmidt<sup>1</sup>, Amitabh Josh<sup>2</sup>, Min Xiao<sup>2</sup>; <sup>1</sup>Univ. of California at Santa Cruz, USA, <sup>2</sup>Univ. of Arkansa, USA. We demonstrate exponential reduction of optical switching threshold in a Mach-Zehnder interferometer by using coupled microring resonators. With only few microring resonators, the switching power can reach attowart level - ideal for single-photon all-optical devices.

### Highland F

Highland G	Highland H	Highland J	Highland K	Hyatt Grand Ballroom E/F	NOTES
Frontiers in Optics		Laser Science		OF&T	
FTuY • General Optical Design and Instrumentation I— Continued	LTuJ • Light Propagation in Atomic Ensembles— Continued	LTuK • Novel Cooling and Trapping Techniques— Continued	LTuL • Carbon Nanotube Spectroscopy II—Continued	OFTuD • Grinding and Polishing—Continued	
FTuY3 • 4:45 p.m. A Sensorless Adaptive Optics Scanning Laser Ophthalmoscope for Mice, David P. Biss <sup>1</sup> , Robert H. Webb <sup>1</sup> , Yaopeng Zhou <sup>2</sup> , Thomas G. Bifano <sup>3</sup> , Charles Lin <sup>4</sup> ; <sup>1</sup> Schepens Eye Res. Inst., USA, <sup>2</sup> Dept. of Aerospace and Mechanical Engineering, Boston Univ., USA, <sup>3</sup> Dept. of Manufacturing Engineer- ing, Boston Univ., USA, <sup>4</sup> Wellman Ctr. for Photomedicine, Massachusetts General Hospital, USA. Wavefront correction in ophthalmology is achieved with the use of image data to correct for aberrations introduced by the mouse eye in an adap- tive optics scanning laser ophthalmo- scope.	LTUJ2 • 4:45 p.m. Invited Quantum Control of Single Photons, Mikhail Lukin; Harvard Univ., USA. No abstract available.	LTuK2 • 4:45 p.m. Invited Precision Measurement Based on Ultracold Atoms and Cold Molecules, Jun Ye, S. Blatt, M. M. Boyd, S. M. Fore- man, E. R. Hudson, T. Ido, B. Lev, A. D. Ludlow, B. C. Sawyer, T. Zelevinsky, JILA/ Univ. of Colorado, USA. We report our group's recent research efforts on preci- sion test of fundamental physics using ultracold atoms and cold molecules.	<b>LTUL2 • 4:45 p.m.</b> Probing the Mechanical Properties of Individual Single-Walled Carbon Nanotubes, Yang Wu, Feng Wang, Mingyuan Huang, Henry X. M. Huang, Limin Huang, Hugen Yan, Stephen O'Brien, James Hone, Tony F. Heinz, Co- lumbia Univ., USA. The physical displace- ment of individual single-walled carbon nanotubes is measured by Rayleigh light scattering. Each nanotube's Young's modulus is determined by an applied Lorentz force.	<b>OFTUD2 • 4:45 p.m.</b> Invited Mechanics of Full Aperture Polishing Tools for Aspheres, John Lambropoulos; Univ. of Rochester, USA. We discuss issues related to mechanical optimization of full aperture polishing tools. We propose an approximate optimization of the tool/ work contact pressure for given work sur- face profile (or error to be removed).	
FTuY4 • 5:00 p.m. Systematic Phase Retrieval Error due to Signal Bias, Samuel T. Thurman, James R. Fienup; Inst. of Optics, Univ. of Rochester, USA. Signal bias in measured PSFs can cause systematic errors in the retrieved phase for the generalized pupil function of an optical system. We discuss the na- ture of these errors and compensation methods.			<b>LTuL3 • 5:00 p.m.</b> Single Wall Carbon Nanotube Aerogels, Mateusz B. Bryning <sup>1</sup> , Dan M. Milkie <sup>1</sup> , Mohammad F. Islam <sup>2</sup> , Lawrence A. Hough <sup>3</sup> , James M. Kikkawa <sup>1</sup> , Arjun G. Yodh <sup>1</sup> ; <sup>1</sup> Univ. of Pennsylvania, USA, <sup>2</sup> Carnegie Mellon Univ., USA, <sup>3</sup> Rhodia, USA. Novel aerogels made from single wall carbon nanotubes were created by freeze drying and critical point drying of aqueous SWNT suspensions. The electri- cal and physical properties of the aerogels are explored.		

### Highland A

### Highland B

### Frontiers in Optics

#### FTuT • Diffractive Microand Nanostructures for **Sensing and Information Processing II—Continued**

#### FTuT4 • 5:15 p.m.

Control of Emitted Fields from Apertureless NSOM Probes through Structuring of Metal Coating Layer, Wataru Nakagawa<sup>1</sup>, Luciana Vaccaro<sup>1</sup>, Hans Peter Herzig<sup>1</sup>, Christian Hafner<sup>2</sup>; <sup>1</sup>Inst. of Microtechnology, Switzerland, <sup>2</sup>Swiss Federal Inst. of Technology Zürich (ETHZ), Switzerland. We investigate polarization mode conversion due to metallayer structuring in apertureless microfabricated near-field scanning optical microscopy (NSOM) probes using rigorous modeling techniques in order to enhance the emitted optical near-field characteristics.

#### FTuT5 • 5:30 p.m.

# Joint

#### JTuC • Atoms and Molecules in Laser Fields-Continued

#### JTuC3 • 5:15 p.m.

Self-Guiding of the Laser in High Harmonic Generation, John C. Painter, Nichole Brimhall, Gavin Giraud, Nathan Powers, Matthew Turner, Michael Ware, Justin B. Peatross: Dept. of Physics and Astronomy, Brigham Young Univ., USA. We measure the spatial evolution of a laser pulse used to generate high harmonics in a helium-filled cell. Best phase matching occurs in the region between double foci, associated with laser filamentation.

#### JTuC4 • 5:30 p.m. Invited Attosecond Double-Slit Experiment,

Garhard Paulus; Texas A&M Univ., USA. Taking advantage of the unique properties of phase-controlled few-cycle pulses, a close analogue of the double-slit scheme has been realized in the time domain. The briefness of the temporal slits suggest applications in attosecond physics.

FTuU • Disordered Structures: Coherence, Localization and Lasing I-Continued

Highland C

#### FTuU4 • 5:15 p.m.

Experimental Evidence of X-Shaped Spatiotemporal Coherence of Superfluorescence Radiation, Ottavia Jedrkiewicz<sup>1</sup>, Matteo Clerici<sup>1</sup>, Daniele Faccio<sup>1</sup>, Antonio Picozzi<sup>2</sup>, Paolo Di Trapani<sup>3</sup>; <sup>1</sup>Dept, of Physics and Mathematics, Univ. of Insubria, Italy, <sup>2</sup>Lab de Physique de l'Univ. de Bourgogne, France, <sup>3</sup>Dept. of Ouantum Electronics, Vilnius Univ., Lithuania. Considering the parametric generation process in a quadratic nonlinear crystal, we report the experimental observation of optical waves characterized by a X-shaped spatiotemporal coherence, i.e. a coherence skewed along spatiotemporal trajectories.

### FTuU5 • 5:30 p.m.

Invariance and Non-Invariance of the Spectra of Stochastic Electromagnetic Beams on Propagation, Olga Korotkova<sup>1</sup>, Jixiong Pu<sup>2</sup>, Emil Wolf<sup>1,3,4</sup>; <sup>1</sup>Dept. of Physics and Astronomy, Univ. of Rochester, USA, <sup>2</sup>Dept. of Physics, Huaaiao Univ., China, <sup>3</sup>College of Optics, CREOL and FPCE, Univ. of Central Florida, USA, 4Inst. of Optics, Univ. of Rochester, USA. A generalization from random scalar fields to random electromagnetic fields is obtained, of the phenomenon of correlation-induced spectral changes generating, for example, spectral shifts. An electromagnetic version of the scaling law is also obtained.

#### FTuV • All-Optical Signal Processing Techniques— Continued

Highland D

#### FTuV3 • 5:15 p.m.

High Speed 2x2 GaAs-GaAlAs Electro-Optic Switches Based on Multi-Mode Interference Couplers, Shaochun Cao, Julian Noad, Liping Sun, Robert James, David Coulas, Glendon Lovell, Erle Higgins; Communications Res. Ctr. Canada, Canada. We have designed and fabricated 2x2 GaAs-GaAlAs electro-optic switches using multi-mode interference couplers. Prototype switches have demonstrated almost the same insertionloss as straight waveguides, typically 0.3dB/cm, and small channel-to-channel cross-talk better than - 22dB.

FTuV4 • 5:30 p.m. Invited Hybrid Integrated SOA-Based Devices for Optical Signal Processing, Alistair Poustie; Ctr. for Integrated Photonics, UK. Recent advances in photonic hybrid integration technology have realised highperformance optical signal processing modules based on SOAs. I describe the hybrid technology platform and exciting applications of these modules in highspeed optical regeneration and logic.

#### FTuW • Microscopy and **Optical Trapping**— Continued

Highland E

#### FTuW5 • 5:15 p.m.

**Frontiers in Optics** 

3D Drag-and-Drop Multi-Beam Particle Manipulation, Jesper Glückstad, Peter J. Rodrigo, Ivan P. Nielsen; Risø Natl. Lab, Denmark. A fully user-interactive 3D drag-and-drop optical manipulation system is presented. Materials-scientist or biologists can directly interact and observe a 3D microscopic world consisting of a plurality of dividing cells, particles or micro-fabricated structures with nanofeatures

FTuW6 • 5:30 p.m. Characterization of Sub-10-fs Pulses for Nonlinear Optical Microscopy, Adam M. Larson, Alvin T. Yeh; Texas A&M Univ., USA. Dispersion-compensation within a custom nonlinear optical microscope is achieved using chirped mirrors. Characterization of sub-10-fs pulses is achieved by interferometric autocorrelation in mouse tail tendon and simultaneous twophoton excited fluorescence of common fluorescent dves.

#### FTuX • Quantum Optics in Micro- and Nanostructures I-Continued

FTuX4 • 5:15 p.m. Invited Cavity QED with Nanocrystals and Silica Microresonators, Hailin Wang, Young-Shin Park, Andrew K. Cook; Univ. of Oregon, USA. We report recent progress on achieving strong-coupling in a cavity QED system, in which nitrogen vacancy centers in diamond nanocrystals are coupled to whispering gallery modes in a silica microsphere.



### Highland F

Highland G	Highland H	Highland J	Highland K	Hyatt Grand Ballroom E/F	NOTES
Frontiers in Optics		Laser Science		OF&T	
FTuY • General Optical Design and Instrumentation I— Continued	LTuJ • Light Propagation in Atomic Ensembles— Continued	LTuK • Novel Cooling and Trapping Techniques— Continued	LTuL • Carbon Nanotube Spectroscopy II—Continued	<b>OFTuD • Grinding and</b> Polishing—Continued	
FTuY5 • 5:15 p.m. Vortex Structure Induced by m-Fold Symmetric Stress Birefringence, Alexis K. Spilman, Thomas G. Brown; Inst. of Optics, Univ. of Rochester, USA. Symmet- ric stress gradients produce intriguing space-variant birefringence patterns in circular windows. When illuminated with circularly polarized light, vortices appear in equally spaced rings. We describe the implementation of these vortices and their use in imaging.	LTuJ3 • 5:15 p.m. Why Do Coherent Population Oscilla- tions (CPOs) Lead to Slow Light When the Laser Linewidth Exceeds the Width of the CPO Transparency Window? <i>Giovanni Piredda, Robert W. Boyd; Inst. of</i> <i>Optics, USA.</i> We derive coherent popula- tion oscillations (CPO) from the rate equations, showing that it is possible to slow down light using CPO even if the laser linewidth exceeds the width of the CPO transparency window.	LTuK3 • 5:15 p.m. Evanescent Field Atom Optics Using Micro-Tapered Fibres, Sile Nic Chormaic <sup>12</sup> , Michael Morrissey <sup>12</sup> , Kieran Deasy <sup>1,2</sup> , Thejesh Bandi Nagabhushan <sup>1,2</sup> , Jonathan Ward <sup>1,2</sup> , Brian Shortt <sup>1,2</sup> ; <sup>1</sup> Cork Inst. of Technology, Ireland, <sup>2</sup> Tyndall Natl. Inst., Ireland. We present initial results obtained using an evanescent field of a tapered optical fibre for trapping and guiding cold, neutral atoms. Losses through the fibre are monitored in order to detect atom-light coupling.	<b>LTUL4 • 5:15 p.m. Invited</b> Exciton Dynamics in Bundled and Un- bundled (6,5) Carbon Nanotubes, <i>Tobias</i> <i>Hertel; Vanderbilt Univ., USA.</i> We present a pump-probe study of exciton dynam- ics in semiconducting (6,5) single-wall carbon nanotubes (SWNTs). Optical transients from individual tubes and small bundles (n<8) shed new light onto the dynamics of singlet and triplet exci- tons.	<b>OFTUD3 • 5:15 p.m.</b> Finishing of Optical Materials with Bound and Loose Abrasives Utilizing the Ultraform 5-Axis Computer Controlled System, David E. Mohring <sup>1</sup> , Michael Bechtold <sup>1</sup> , Ed Fess <sup>2</sup> ; 'OptiPro Systems, USA, <sup>2</sup> Univ. of Rochester, USA. Finishing using bound and loose abrasives, requires con- sistent static environmental conditions and deterministic control over the dy- namic variables. Experimental analysis of these variables is used to determine their influence on resultant surface form and finish.	
FTuY6 • 5:30 p.m. Sub-Wavelength Grating Induced Wavefront Aberrations: A Case Study, Karlton Crabtree, Russell A. Chipman; College of Optical Sciences, USA. The on- axis polarization aberration function of a one-dimensional sub-wavelength grat- ing anti-reflection coating on a f/1.7 lens surface is analyzed. 0.02 waves of a stig- matism are induced and the retardance aberration (astigmatism+defocus) is less than 0.02 waves.	LTuJ4 • 5:30 p.m. Slow-Light Based Control of Interfer- ometer Sensitivity, Selim M. Shahriar, Gour Pati, Mary Messall, Kenneth Salit; Northwestern Univ., USA. A slow-light medium placed inside any interferometer can be used to reduce drastically its sen- sitivity. This can enhance the dynamic range of the interferometer, as well as in- crease the robustness of a servo system.	LTuK4 • 5:30 p.m. Monolithically Integrated Atomic Vapor Cell for Quantum Optics on a Chip, Wenge Yang', Dongliang Yin', Bin Wu', Holger Schmidt', Donald B. Conkey', Evan J. Lunt', Aaron R. Hawkins'; 'Univ. of Cali- fornia at Santa Cruz, USA, 'Brigham Young Univ., USA. We report the first monolithically integrated rubidium vapor cell on a chip. Hollow-core ARROW waveguides are used to create cell volumes of 500 picoliters and mode areas of 30µm <sup>2</sup> - ideal for low-level nonlinear optics.		OFTuD4 • 5:30 p.m. Invited Recent Nano-Precision Ductile Machin- ing Technology for Advanced Optical Applications, Jiwang Yan, Tsunemoto Kuriyagawa; Tohoku Univ., Japan. Recent research and development work in the ductile machining technology for semi- conductors and crystalline materials is reviewed. The latest applications of duc- tile machining to the fabrication of infra- red optical elements and semiconductor substrates are introduced.	

Highland A	Highland B	Highland C	Highland D	Highland E	Highland F
Frontiers in Optics	Joint		Frontiers	in Optics	
FTuT • Diffractive Micro- and Nanostructures for Sensing and Information Processing II—Continued		FTuU • Disordered Structures: Coherence, Localization and Lasing I— Continued		FTuW • Microscopy and Optical Trapping— Continued	FTuX • Quantum Optics in Micro- and Nanostructures I— Continued
FUT6 • 5:45 p.m. Range Measurements through Turbu- lent Atmosphere Based on Laguerre Gaussian Modes, Markus E. Testorf, Canh Ly <sup>2</sup> , Joseph N. Mait <sup>2</sup> ; 'Dartmouth College, USA, <sup>2</sup> ARL, USA. Coherent super- positions of Laguerre-Gaussian beams are used for range measurements. The impact of atmospheric turbulence is investigated. A scheme is introduced to synthesize beams which are robust against a speci- fied class of perturbations.		FTuUG • 5:45 p.m. Near-Field Characterization of Effective Optical Interfaces, Adela Apostol, David Haefner, Aristide Dogariu; College of Op- tics and Photonics, USA. The properties of heterogeneous media depend on both surface roughness and local variations of the permeability. Using approaches of near-field optics, the two influences are decoupled and a quantitative assessment of their contributions is obtained.		FTuW7 • 5:45 p.m. Optical Tweezers: Test of Absolute Calibration, Nathan B. Viana <sup>1</sup> , Alexander Mazolli <sup>1</sup> , Paulo Américo M. Neto <sup>1</sup> , Herch M. Nussenzveig <sup>1</sup> , Marcio S. Rocha <sup>2</sup> , Oscar N. Mesquita <sup>2</sup> ; <sup>1</sup> UFRJ, Brazil, <sup>2</sup> UFMG, Bra- zil. A first-principles theory of trapping forces of optical tweezers with no adjust- able parameters is experimentally tested. We find generally very good agreement for transverse stiffness, trapping thresh- old, peak position, sample depth variation and other effects	FTuX5 • 5:45 p.m. Probing Fermi Degeneracy in Neutra Atomic <sup>®</sup> K on an Atom Chip, Marcius F <i>T. Extavour, Seth Aubin, Lindsay J. LeBlan</i> <i>Stefan Myrskog, Thorsten Schumm, Davi</i> <i>McKay, Barbara Cieslak, A. Stummer, Ja</i> <i>seph H. Thywissen; Dept. of Physics, Uni</i> <i>of Toronto, Canada.</i> We present recent re- sults on achieving a degenerate Fermi ga (DFG) of neutral <sup>®</sup> K via rapid <sup>87</sup> Rb sym pathetic cooling on an atom chip. W outline current work on interference an density-density correlation measure ments in DFGs.
	<b>5</b> :45 nm-6	30 p.m. OPTuE • OPE Postdead	ing Paners Hyatt Paganay I	Pallroom A/P	

6:00 p.m.-7:00 p.m. Division of Laser Science Annual Business Meeting, Highland B

7:00 p.m.-9:00 p.m. LS Banquet, Hyatt Grand Ballroom D

#### Highland G Highland H Highland J **Frontiers in Optics** Laser Science

FTuY • General Optical **Design and** Instrumentation I— Continued

#### FTuY7 • 5:45 p.m.

New Developments at NASA's Instrument Synthesis and Analysis Laboratory, Howard J. Wood, Ellen L. Herring, Tammy L. Brown; NASA Goddard Space Flight Ctr., USA. NASA's Instrument Synthesis & Analysis Laboratory (ISAL) has developed methods to provide an instrument study in one week's engineering time. The final product is recorded oral presentations, models and analyses which underlie the models.

LTuJ • Light Propagation in Atomic Ensembles— Continued

#### LTuJ5 • 5:45 p.m.

Competition between Electromagnetically Induced Transparency and Raman Processes, Tarak N. Dey<sup>1</sup>, G. S. Agarwal<sup>1</sup>, D. J. Gauthier<sup>2</sup>; <sup>1</sup>Oklahoma State Univ., USA, <sup>2</sup>Dept. of Physics, Duke Univ., USA, We discuss the competition between electromagnetically induced transparency and Raman processes in a  $\Lambda$  system due to the cross talk among optical transitions. We compare theory with recent experimental work of Harada et al.

#### LTuJ6 • 6:00 p.m.

Phase-Dependent Nonlinear Optics in Resonant Atomic Systems, Sarah Kajari-Schroeder<sup>1</sup>, Giovanna Morigi<sup>2</sup>, Sonia Franke-Arnold<sup>3</sup>, Gian-Luca Oppo<sup>4</sup>; <sup>1</sup>Abteilung Quantenphysik, Univ. of Ûlm, Germany, <sup>2</sup>Grup d'Optica, Dept. de Fisica, Univ. Autonoma de Barcelona, Spain, <sup>3</sup>Dept. of Physics and Astronomy, UK, <sup>4</sup>Dept. of Physics, Univ. of Strathclyde, UK. Light fields propagating in atomic media with diamond level configuration exhibit two metastable behaviors of their relative phase. These behaviours are associated with separate types of atomic coherence and minimize dissipation.

LTuK • Novel Cooling and Trapping Techniques— Continued

#### LTuK5 • 5:45 p.m.

Generation of a Spatial Superposition of a Single Atom Using a Multi-Trap System, Sile Nic Chormaic<sup>1,2</sup>, Thomas Busch<sup>3</sup>, Kieran Deasy<sup>1,2</sup>, Yueping Niu<sup>4</sup>, Shangqing Gong4, Shiqi Jin4; 1 Cork Inst. of Technology, Ireland, <sup>2</sup>Tyndall Natl. Inst., Ireland, <sup>3</sup>Univ. College Cork, Ireland, <sup>4</sup>Shanghai Inst. of Optics and Fine Mechanics, China. We present an atom optics analogue to the generation of a superposition of atomic states using a STIRAP type process with a twofold final state. We show that two orthogonal superposition states can be created.

#### LTuK6 • 6:00 p.m.

Time Dependent Light Dynamics in Ultracold Atomic 87 Rb, Salim Balik<sup>1</sup>, Oguz Er<sup>1</sup>, C. I. Sukenik<sup>1</sup>, M. D. Havev<sup>1,2</sup>, V. Datsyuk<sup>2</sup>, I. M. Sokolov<sup>2</sup>, D. V. Kupriyanov<sup>2</sup>; <sup>1</sup>Old Dominion Univ., USA, <sup>2</sup>State Polvtechnic Univ., Russian Federation, Proximity of the light localization threshold can be detected through time evolution of forward or diffusely scattered light. We report experimental and theoretical results of time-dependent light scattering (F=1 - F'=0) in dense, ultracold 87Rb.

LTuL • Carbon Nanotube Spectroscopy II—Continued

Highland K

#### LTuL5 • 5:45 p.m. Invited Single Carbon Nanotube Photonics and

the Role of Excitons, Todd Krauss, Libai Huang, Zhenija Wang, Lewis Rothberg; Univ. of Rochester, USA. Ultrafast optical measurements determined that Auger recombination in isolated single-walled carbon nanotubes (SWNTs) involves excitons and not free electrons, while Raman spectra of SWNTs under electrochemical bias allows for a determination of exciton binding energies.

#### LTuL6 • 6:15 p.m.

Probing Interactions between Individual Carbon Nanotubes by Rayleigh Scattering Spectroscopy, Feng Wang, Matthew Y. Sfeir, Limin Huang, Henry X. M. Huang, Yang Wu, Jaehee Kim, James Hone, Stephen O'Brien, Louis E. Brus, Tony F. Heinz; Columbia Univ., USA. Optical transitions of individual single-walled carbon nanotubes are measured in their isolated and bundled forms. The observed inter-tube coupling effects attributed to dielectric screening.

5:45 p.m.-6:30 p.m. OPTUE • OPE Postdeadline Papers, Hyatt Regency Ballroom A/B

6:00 p.m.-7:00 p.m. Division of Laser Science Annual Business Meeting, Highland B

7:00 p.m.-9:00 p.m. LS Banquet, Hyatt Grand Ballroom D



Hyatt Grand

Ballroom E/F

NOTES

### Highland A

### Highland B

Highland C

### Highland D

Frontiers in Optics

8:00 a.m.-9:45 a.m.

Processing III

metallic devices.

**FWC** • Diffractive Micro-

and Nanostructures for

**Sensing and Information** 

Markus Testorf; Dartmouth College, USA, Presider

FWC1 • 8:00 a.m. Invited

Fourier Modal Method for the Analysis

of Optical Nano-Devices, Philippe

Lalanne, Jean-Paul Hugonin; IOTA,

France. The Fourier modal method, also

known as the RCWA, has been used for

grating analysis for many years. We de-

scribe its generalization for analysing

non-periodic systems. Examples include

photonic-crystal microcavities and SPP-

Highland E

### Highland F

8:00 a.m.-9:45 a.m.

Effects I

FWE • Nano- and Micro-Enhancement of NLO

David Hagan; USA, Presider

### Joint

8:00 a.m.–9:45 a.m. JWA • Attosecond Laser Science I Barry C. Walker; Univ. of Delaware, USA, Presider

JWA1 • 8:00 a.m. Tutorial

The Physics of Attosecond Pulses: Generation, Characterization and Attosecond Science, Lou DiMauro; Ohio State Univ., USA. The genesis of attosecond pulses signifies a new frontier in time-domain science providing light bursts equivalent to the electronic timescale. This tutorial will examine the fundamental principles, recent advances and challenges from these sources.



Louis DiMauro is Professor of Physics and holds the Edward and Sylvia Hagenlocker Chair at The Ohio State University. He received his Ph.D. from the University of Connecticut in 1980. He is a fellow of the OSA, APS and AAAS and recipient of the 2004 Brookhaven Science and Technology award. His general interests are in experimental atomic, chemical, and ultrafast optical physics. 8:00 a.m.–9:45 a.m. FWA • High-Power and Fiber Amplifiers Shu Namiki; Furukawa Elect. Co. Ltd., Japan., Presider

#### FWA1 • 8:00 a.m.

EDFA Gain Clamping with a Self-Tuning All-Optical Feedback Loop, Hao Li, Ying Zhang, Shaw Wei Kok, Yeng Chai Soh; Singapore Inst. of Manufacturing Technology, Singapore. Using automatic control theory, this paper presents a scheme of using a self-tuning all-optical feedback loop to clamp the gain of erbium-doped fiber amplifiers while the relaxation oscillation in gain clamping is reduced as specified.

#### FWA2 • 8:15 a.m.

Gain Controlled EDFA with Extended Dynamic Gain Range, Júlio C. R.f. de Oliveira', João B. Rosolem', Ronaldo F. da Silva', Aldário C. Bordonalli'; 'Telecom Network Div., CPqD - Telecom and IT Solutions, Brazil, <sup>2</sup>Univ. of Campinas— Unicamp, Brazil. A new approach for a hybrid gain-controlled EDFA with a maximum dynamic gain range of 33 dB is presented, where gain variations are kept below 0.5 dB after add/drop of 31 out of 32 channels.

#### FWA3 • 8:30 a.m.

Loss Measurements for Optimization of Large-Mode-Area Helical-Core Fibers, Zhuo Jiang, John R. Marciante; Univ. of Rochester, USA. Helical-core fibers with various values of pitch have been fabricated. Modal loss measurements are presented and compared to our improved bend-loss model for validation in designing large-mode-area helical-core fibers for high-power lasers and amplifiers. 8:00 a.m.-10:00 a.m. FWB • Optical Computing Ravindra A. Athale; MITRE Corp., USA, Presider

#### FWB1 • 8:00 a.m.

Relativistic Quantum Cryptography, Evan Jeffrey, Joseph Altepeter, Paul Kwiat; Univ. of Illinois at Urbana-Champaign, USA. Using entangled photons and a lowloss optical delay, we implement a novel quantum cryptography protocol in which every photon contributes to the key, yielding enhanced efficiency, and an advantage for six- versus four-basis state protocols.

#### FWB2 • 8:15 a.m.

Quantum Random Walk of Two Entangled Qubits, Pradyumna K. Pathak, Girish S. Agarwal; Oklahoma State Univ, USA. We discuss random walk of two entangled qubits using linear optical elements. The joint probability of detecting two photons at a given site shows remarkable dependence on the quantum nature of the initial states.

FWB3 • 8:30 a.m. Invited

Programmable Photonic Integrated Circuitry for Optical Signal Processing, Duncan MacFarlane<sup>1</sup>, Jiang Tong<sup>1</sup>, L. Roberts Hunt<sup>1</sup>, Issa Panahi<sup>1</sup>, Kent Wade<sup>1</sup>, Manasi Peshave<sup>1</sup>, Gary A. Evans<sup>2</sup>, Marc P. Christensen<sup>2</sup>; <sup>1</sup>Univ. of Texas at Dallas, USA, <sup>2</sup>Southern Methodist Univ., USA. An integrated optical architecture based on nanoscale photonic couplers is introduced and used to realize optical filters with a high density of integration. Experimental and theoretical results will be presented.

FWC2 • 8:30 a.m.

All Dielectric Unidirectional Grating Output Coupler, Andrew Greenwell, Sakoolkan Boonruang, M. G. Moharam; College of Optics and Photonics, CREOL, USA. A novel design for an all-dielectric unidirectional output double-grating coupler is proposed and rigorously analyzed. It is shown that virtually all the energy is output coupled into the substrate region. 8:00 a.m.-9:45 a.m. FWD • Ultrafast Lasers in Medicine and Biology I Presider to Be Announced

FWD1 • 8:00 a.m. Tutorial

On the Versatility of Nonlinear Microscopy, Warren Zipfel; Cornell Univ., USA. Nonlinear laser-scanning microscopy has become a valuable tool for biological and biomedical research. This tutorial reviews its strengths and areas of development needed to further advance the technology for future biomedical applications.

Warren R. Zipfel is an associate professor in the Department of Biomedical Engineering at Cornell University in Ithaca, NY. Zipfel also serves as the associate director of the Developmental Resource for Biophysical Imaging and Optoelectronics (DRBIO), an NIH/NIBIB P41 Research Resource which focuses the development and enhancement of new forms of optical microscopy, spectroscopy and fluorescence detection. His primary research interest is on the development of optical techniques for biological and biomedical imaging with a strong focus on nonlinear or multiphoton microscopy. Within the framework of the DRBIO center, Zipfel has long been involved in all aspects of the development of multiphoton microscopy, a form of laser scanning microscopy that has since become an indispensable imaging tool for investigations requiring high resolution optical imaging in highly scattering specimens.

FWE1 • 8:00 a.m. Invited

Enhanced Nonlinear Optical Response of Nano- and Micro-Scale Composite Materials, Robert Boyd; Univ. of Rochester, USA. We review research aimed at developing new photonic materials based on the use of composite architectures.

#### FWE2 • 8:30 a.m.

Polarization-Dependent Nonlinear Refraction in GaAs/AlAs Superlattice Waveguides, Sean J. Wagner<sup>1</sup>, Joachim Meier<sup>1</sup>, Amr S. Helmy<sup>1</sup>, J. Stewart Aitchison<sup>1</sup>, Daniele Modotto<sup>2</sup>, Marc Sorel<sup>3</sup>, David C. Hutchings<sup>3</sup>; <sup>1</sup>Univ. of Toronto, Canada, <sup>2</sup>Univ. di Brescia, Italy, <sup>3</sup>Univ. of Glasgow, UK. Third-order nonlinear coefficients are studied in GaAs/AlAs superlattice waveguides between 1505nm and 1625nm. Nonlinear refractive index coefficients (n<sub>2</sub>) measured for the TE mode are about two-times greater than for the TM mode at shorter wavelengths.

Highland G	Highland H	Highland J	Highland K	Hyatt Grand Ballroom E/F	Hyatt Regency Ballroom A/B
Frontiers in Optics		Laser Science		OF&T	OPE
8:00 a.m.–9:45 a.m. FWF • Laser Guide Star Technology for Adaptive Optics I Presider to Be Announced	8:00 a.m.–9:45 a.m. LWA • Quantum Information I Alexander Kuzmich; Georgia Tech, USA, Presider	8:00 a.m.–10:00 a.m. LWB • Nonlinear Optics of Micro- and Nanoparticles Hai-Lung Dai; Univ. of Pennsylvania, USA, Presider	8:00 a.m.–10:00 a.m. LWC • Quantum Optics in Photonic Materials I Gershon Kurizki; Weizmann Inst. of Science, Israel, Presider	8:00 a.m10:00 a.m. OFWA • Uncommon Ideas and Often Missed Details: In Memory of Frank Cooke Robert E. Parks; Optical Perspectives Group, LLC, USA, Presider	8:30 a.m.–10:00 a.m. OPWA • White OLEDs Presider to Be Announced
<b>FWF1 • 8:00 a.m. Tutorial</b> A Quarter Century of Adaptive Optics at the Starfire Optical Range, <i>Robert Q.</i> <i>Fugate; NM Inst. of Mining and Technol-</i> <i>ogy, USA.</i> This paper summarizes devel- opments in adaptive optics at the Starfire Optical Range from the first Rayleigh la- ser guidestar concepts in 1981 through current efforts on the 3.5-m telescope using mesospheric sodium guidestars.	<b>LWA1 • 8:00 a.m.</b> Invited Scalable Generation of Graph-State En- tanglement through Realistic Linear Optics, <i>Luming Duan</i> , <i>T. P. Bodiya; Univ.</i> <i>of Michigan, USA.</i> We propose a scheme for efficient construction of graph states using realistic linear optics, imperfect photon source and single-photon detec- tors.	<b>LWB1 • 8:00 a.m.</b> Invited Equilibrium and Dynamics at Micro- particle/Liquid Interfaces, <i>Kenneth B.</i> <i>Eisenthal; Dept. of Chemistry, Columbia</i> <i>Univ., USA.</i> Second harmonic studies oftime dependent imaging of live neu- ron membrane potential, molecular ion transport across a liposome bilayer in real time, and ultrafast interfacial electron transfer, will be discussed.	<b>LWC1</b> • 8:00 a.m. Invited Photonic Band Gap Materials: Engineer- ing the Fundamental Properties of Light, Sajeev John; Dept. of Physics, Univ. of Toronto, Canada. No abstract available.	<b>OFWA1 • 8:00 a.m.</b> Invited The Ronchi Test and the Use of Struc- tured Gratings for Sharpening the Fringes, Alejandro Cornejo-Rodriguez, Fermin Granados-Agustin, Yaoltzin Luna- Zayaz; Inst. Natl de Astrofisica, Mexico. Sharpening the fringes is an important aspect in interferometry; from this point of view, structured Ronchi gratings, us- ing LCD, sharpening of the fringes in the	
Robert Q. Fugate has spent over 35 years in Air Force R&D until his recent retire- ment in February 2006. He received his B.S. in physics from Case Institute of Technology and Ph.D. in physics from Iowa State University. He started his ca- reer at the Foreign Technology Division and AF Avionics Lab at Wright-Patterson				Ronchigrams were reached.Theoretical and experimental results will be pre- sented.	

LWA2 • 8:30 a.m. Invited

AFB, Ohio, but transferred to Kirtland AFB, NM in 1979. His main contributions are in the areas of tactical and strategic laser detection, and compensating in real time for the distorting effects of atmospheric turbulence using adaptive optics. He is recognized for the first experiment demonstrating the feasibility of using laser beacons for sensing atmospheric tur-

bulence and for developing practical

implementations of laser guide star adap-

tive optics for scientific and military uses.

He is now a member of the staff at New

Mexico Institute of Mining and Technol-

ogy, Socorro, NM. He has published over

100 papers and book chapters, is a mem-

ber of the National Academy of Engineer-

ing, a Fellow of the Optical Society of

America, and has received numerous

awards and honors.

Light-Matter Interface for Quantum Information, Brian Kennedy, Stewart Jenkins, O. A. Collins, D. N. Matsukevich, T. Chaneliere, S.-Yu. Lan, A. Kuzmich; Georgia Tech, USA. We describe some recent investigations of the use of cold atomic ensembles as an interface for quantum information processing.

#### LWB2 • 8:30 a.m.

Nonlinear Optical Properties of a Colloid Containing Silver Sub-Nanoparticles, Edilson L. Falcao-Filho, Whualkuer Lozano B., Cid B. de Araujo, L. H. Acioli; Univ. Federal de Pernambuco, Brazil. Time response and third-order susceptibility of a colloid containing silver sub-nanoparticles were studied. A giant optical nonlinearity and an oscillating response function were observed. The analysis of sub-nanoparticle response was based on a molecular approach.

#### LWC2 • 8:30 a.m.

Coherent Backscattering via Ultra Slow Light, Yuri Rostovtsev<sup>1</sup>, Zoe-Elizabeth Sariyanni<sup>1</sup>, Marlan O. Scully<sup>1,2,3</sup>, <sup>1</sup>Inst. for Quantum Studies, Texas A&M Univ., USA, <sup>2</sup>Princeton Univ., USA, <sup>3</sup>Max-Planck-Inst. fuer Quantenoptik, Germany. A strong coherent backward wave oscillation using forward propagating fields only is achieved. This leads to controling phasematching and having phase-matching simultaneously in forward and backward directions. It has applications to entangled photon state generation.

#### OFWA2 • 8:30 a.m.

PSD Determination Using a Simultaneous-Phase Acquisition Interferometer for the Constellation-X Spectroscopy Xray Telescope (SXT) Mirror Program, J. P. Lehan<sup>1,2</sup>, T. T. Saha<sup>1</sup>, W. W. Zhang<sup>1</sup>; <sup>1</sup>NASA Goddard Space Flight Ctr., USA, <sup>2</sup>Univ. Space Res. Association, USA. We investigated the use of a simultaneousphase acquisition interferometer for determining PSD. We found that the results obtained are strongly influenced by the methodology employed while collecting the data.

#### 0PWA1 • 8:30 a.m. Invited

OLEDs for Lighting: New Approaches, Joseph J. Shiang, Anil R. Duggal, James A. Cella, Jie Liu, Larry N. Lewis, Donald F. Foust; General Electric Co., USA. In this presentation, we will first review the requirements necessary to create a lighting source using OLED technology, and discuss some of our previous efforts in building demonstration white light sources.

Wednesday October 11

### Highland A

### Highland B

Highland C

Computing—Continued

FWB • Optical

### Highland D

Highland E

### Highland F

#### Joint

JWA • Attosecond Laser **Science I—Continued** 

#### JWA2 • 8:45 a.m.

Measurement of Isolated Attosecond Pulses in the Few-Cycle Regime, Giuseppe Sansone, Enrico Benedetti, Francesca Calegari, Salvatore Stagira, Caterina Vozzi, Sandro De Silvestri, Mauro Nisoli; Politecnico di Milano, Italy. We report on compression and temporal characterization of isolated attosecond pulses consisting of few cycles, generated by polarization-gating technique with phasestabilized pulses. Thin aluminum foils are used to compensate for chirp of the attosecond pulses.

#### JWA3 • 9:00 a.m.

Direct Imaging of Attosecond Electron Recollision: An Attosecond Microscope, Olga Smirnova<sup>1,2</sup>, Michael Spanner<sup>2</sup>, Serguei Patchkovskii<sup>1</sup>, Misha Ivanov<sup>1</sup>; <sup>1</sup>Steacie Inst. for Molecular Sciences, NRC of Canada, Canada, <sup>2</sup>Physics Theory Group, Dept. of Chemistry, and Ctr. for Quantum Information and Quantum Control, Univ. of Toronto, Canada. We show how full temporal and spatial characterization of the recollision wavepacket can be achieved by measuring the photoelectron spectra for different time delays between the driving IR laser and the attosecond XUV probe.

## JWA4 • 9:15 a.m. Invited

Attosecond Pulses for Probing the Time-Resolved Two-Electron Dynamics in Helium Atoms, Chii Dong Lin<sup>1</sup>, Toru Morishita<sup>2</sup>, Shin Watanabe<sup>2</sup>; <sup>1</sup>Kansas State Univ., USA, <sup>2</sup>Univ. of Electrocommunications, Japan. Using attosecond light pulses to doubly ionize a coherent doubly excited state, we show that the time-resolved correlated motion can be probed directly from the measured electron angular distributions.

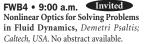
FWA • High-Power and Fiber Amplifiers—Continued

#### FWA4 • 8:45 a.m.

Real-Time Determination of Recoverable Energy in Optical Pulse Propagation, Michael J. Ware, Justin Peatross, Scott Glasgow; Brigham Young Univ., USA. We present a general method for calculating the fraction of energy stored in a medium that is transferable to an optical pulse. We also calculate the minimum energy required to create a pulse/medium excitation.

#### FWA5 • 9:00 a.m. Invited Overcoming Nonlinearities in High-Power Fiber Amplifiers and Lasers, Almantas Galvanauskas; Univ. of Michi-

gan, USA. No abstract available.



## **Frontiers in Optics**

**FWC** • Diffractive Microand Nanostructures for **Sensing and Information Processing III—Continued** 

#### FWC3 • 8:45 a.m.

Strategies for Employing Surface Plasmons in Near-Field Optical Readout Systems, Choon How Gan, Greg Gbur; Univ. of North Carolina at Charlotte, USA. We study strategies for employing surface plasmons in a near-field optical readout system using an exact Green's tensor formulation. Several viable strategies were found, each with its merits and limitations.

#### FWC4 • 9:00 a.m.

Optical Yagi-Uda and Reflector Nanoantennas and Their Potential Applications as Nano-Scale Spectrum Analyzers in Molecular Spectroscopy, Jingjing Li, Alessandro Salandrino, Nader Engheta; Univ. of Pennsylvania, USA. Optical Yagi-Uda and reflector nanoantennas using resonant core-shell plasmonic particles are studied analytically and numerically and their potential applications as spectrum analyzers in molecular spectroscopy are theoretically explored.

#### FWC5 • 9:15 a.m.

Interference of Surface Wave at a Metallic Subwavelength Slit, Bora Ung, Yunlong Sheng; Univ. Laval, Canada. Coupling of surface wave into nanoslit and its interference with incident beam are investigated in FDTD computation. Summation of their induced complex charge distributions inside real metal determines maximum and minimum transmission of the slit

#### FWD • Ultrafast Lasers in Medicine and Biology I-Continued

FWD2 • 8:45 a.m. Invited

Cells, Tissues and CARS, Vishnu V. Krishnamachari<sup>1</sup>, Esben R, Andresen<sup>2</sup>, Eric Olaf Potma<sup>1</sup>; <sup>1</sup>Univ. of California at Irvine, USA, <sup>2</sup>Univ. of Aarhus, Denmark. We present molecular selective imaging of live cells and tissues with heterodyne CARS microscopy. Employing phase sensitive detection, we obtain quantitative vibrational images with contrast based on hitherto indiscernible vibrational bands of key biomolecules.

FWD3 • 9:15 a.m.

spectrum.

**Retrieval of a Coherent Anti-Stokes** 

Raman Spectrum Using a Broadband

Chirped Pump Pulse, Daniel L. Marks,

Gareth W. Jones, Stephen A. Boppart; Univ.

of Illinois at Urbana-Champaign, USA.

Using spectral interferometry, we time-

resolve the anti-Stokes signal stimulated

from isopropanol using a chirped pump

pulse and short Stokes pulse. From this

signal, we calculate the complex Raman

FWE • Nano- and Micro-**Enhancement of NLO Effects I—Continued** 

#### FWE3 • 8:45 a.m.

**Reflection Second-Harmonic Micros**copy of Porous Silicon Structures, Anton Maidykovski, Jung Yongseok, Sergey Magnitskiy, Nikolay Nagorsky, Alexandr Ejov, Fedor Sychev, Oleg Aktsipetrov; Moscow State Univ., Russian Federation, Scanning optical microscopy in reflection is used to quantity estimate effectiveness of second harmonic generation in porous silicon performed at various etching current density. We observe linear dependence of second harmonic signal on silicon porosity.

FWE4 • 9:00 a.m. Invited

Enhancement of Nonlinear Effects in Slow Light Photonic Structures: Figures of Merit, Jacob Khurgin; Johns Hopkins Univ., USA. Enhancement of nonlinear effects in slow light photonic structures is analyzed and its limitations due to dispersion of group velocity and gain/loss are determined.

Highland G	Highland H	Highland J	Highland K	Hyatt Grand Ballroom E/F	Hyatt Regency Ballroom A/B
Frontiers in Optics		Laser Science		OF&T	OPE
WF • Laser Guide Star echnology for Adaptive Optics I—Continued	LWA • Quantum Information I—Continued	LWB • Nonlinear Optics of Micro- and Nanoparticles— Continued	LWC • Quantum Optics in Photonic Materials I— Continued	OFWA • Uncommon Ideas and Often Missed Details: In Memory of Frank Cooke—Continued	OPWA • White OLEDs— Continued
WF2 • 8:45 a.m. Invited ingle Frequency Sodium Guidestar Ex- itation at the Starfire Optical Range, Craig A. Denman, Paul D. Hillman, Gerald C. Moore, John M. Telle, Jack D. Drummond, Steven J. Novotny, Mark L. Lickhoff, Robert Q. Fugate; AFRL, USA. A ully-automated, facility-class, 50W dif- raction-limited, single-frequency, cw 89-nm guidestar excitation source has roduced radiance returns as high as 7000 hotons/cm <sup>2</sup> /s. Laser design, sodium uidestar characteristics, and progress of O implementation and performance		<b>LWB3 • 8:45 a.m.</b> Invited Origin of the Second Harmonic Genera- tion Process in Small Gold and Silver Metallic Particles, Pierre-François Brevet; Lab de Spectrométrie Ionique et Moléculaire, France. The optical second harmonic response from small gold and silver metallic particles the diameter of which ranges from ten to more than a hundred nanometers is investigated with the technique of Hyper Rayleigh Scatter- ing.	<b>LWC3 • 8:45 a.m. Invited</b> <b>Tunable Microcavities in 3-D Photonic</b> <b>Crystals for Single-Photon Emission</b> , <i>Minghao Qi; Purdue Univ., USA</i> . Microcavities in high-index-contrast 3-D photonic crystals could achieve ultra-high quality factors and be robust against fab- rication distortions. A scheme for single- photon emission will be presented and new fabrication approaches will be dis- cussed.	<b>OFWA3 • 8:45 a.m.</b> Surface Profilometry Using Liquid Crystal Grating Projection, Toru Yoshizawa', Masayuki Yamamoto', Hiroo Fujita'; 'Saitama Medical Univ., Japan, 'Softron Corp., Japan, 'Citizen Active Co., Ltd., Japan. A specified liquid crystal (LC) device is shown for three dimensional profile measurement systems based on triangulation principle using phase shift- ing technique. Dual projection is available to improve problems in conventional pat- tern projection method.	
vill be presented.	LWA3 • 9:00 a.m. Multi-Spectral Raman Gain in Atomic Rubidium Vapor, Joseph E. Vornehm <sup>1</sup> , Gour S. Pati <sup>2</sup> , Kenneth R. Salit <sup>2</sup> , M. Selim Shahria <sup>2</sup> ; <sup>1</sup> Univ. of Rochester, USA, <sup>2</sup> Northwestern Univ., USA. Optically off- resonant stimulated Raman scattering of 85-Rb is studied experimentally to imple- ment a scheme that eliminates the key sources of fidelity loss in macroscopic entanglement and quantum information storage using atomic vapor or trapped atoms.			<b>OFWA4 • 9:00 a.m.</b> Grating-Slit: An Unusual Optical Sur- face Test, Chao-Wen Liang, Jose Sasian; College of Optical Sciences, Univ. of Ari- zona, USA. This method uses a DMD chip to generate a sinusoidal grating as the light source and uses a slit modulating light at the image location. The transverse ray aberration function is obtained through phase shifting.	<b>OPWA2 • 9:00 a.m. Invited</b> Advances in White OLED Technology, T <i>K. Hatwar; Eastman Kodak Co., USA.</i> Sig nificant progress is made in the white OLED technology that propelled the demonstration of 40° full-color display and 2'x2' lighting panel. We will review developments in the white technology fo AMOLEDs displays and solid-state light ing.
<b>CWF3 • 9:15 a.m.</b> Invited the ESO Program and Activities on La- er Guide Stars for Adaptive Optics, <i>Domenico Bonaccini; ESO, Germany:</i> The ISO LGS for AO program involves the GS facility on the VLT in Cerro Paranal Chile), and the development of Fiber la- ers at 589nm. Details on the activities and heir status will be reported.	<b>LWA4 • 9:15 a.m.</b> Quantum Cryptography with Optical Entanglement at 1.5 $\mu$ m, Alexander V. Sergienko, Martin A. Jaspan, Bahaa E. A. Saleh, Malvin C. Teich; Boston Univ., USA. We report on the engineering, prepara- tion, and utilization of polarization en- tangled-photon states in the telecommu- nications window of 1.5 $\mu$ m for secure quantum key distribution.	LWB4 • 9:15 a.m. Invited Optical Second-Harmonic Spectroscopy of Silicon Nano-Interfaces, Michael Downer, P. Figliozzi, L. Sun, Jinhee Kwon; Physics Dept., Univ. of Texas, USA. Sec- ond-harmonic generation (SHG), tradi- tionally a spectroscopic probe of planar interfaces, is adapted to probe spherical interfaces of Si nanocrystals and linear step-edges of vicinal Si. Two-beam SHG and coordination with reflectance-anisot- ropy spectroscopy (RAS) are critical.	LWC4 • 9:15 a.m. Low-Light-Level Optical Interactions with Rubidium Vapor in a Photonic Band-Gap Fiber, Saikat Ghosh, Amar R. Bhagwat, Christopher Kyle Renshaw, Shireen Goh, Alexander L. Gaeta, Brian J. Kirby; Cornell Univ., USA. We create a sig- nificant population of Rubidium atoms inside a hollow-core photonic band-gap fiber, which we use for performing non- linear optical interactions at very low light levels.	<b>OFWA5 • 9:15 a.m.</b> Measurement of an Optical Surface Us- ing Phase Retrieval, <i>Gregory R. Brady,</i> <i>James R. Fienup; Inst. of Optics, Univ. of</i> <i>Rochester, USA.</i> We describe the experi- mental measurement of a concave spheri- cal mirror using a phase retrieval algo- rithm. Estimates of the resulting phases using different data sets agree to within about three thousandths of a wave RMS.	

Wednesday October 11

Highland A	Highland B	Highland C	Highland D	Highland E	Highland F
Joint			Frontiers in Optics		
	FWA • High-Power and Fiber Amplifiers—Continued	FWB • Optical Computing—Continued	FWC • Diffractive Micro- and Nanostructures for Sensing and Information Processing III—Continued	FWD • Ultrafast Lasers in Medicine and Biology I— Continued	FWE • Nano- and Micro- Enhancement of NLO Effects I—Continued
	<b>FWA6 • 9:30 a.m.</b> Management of Nonlinearity, Gain and Third Order Dispersion in High Energy Yb-Doped Fiber Amplifiers, Lyuba Kuznetsova, Andy Chong, Frank W. Wise; Dept. of Applied and Engineering Physics, Cornell Univ., USA. Amplification in the presence of strong self-phase-modulation $(\Phi^{NL} - 12\pi)$ , finite gain bandwidth $(\Delta \lambda_{FWHM} \sim 15nm)$ and third-order disper- sion is studied numerically and experi- mentally. Pulses amplified to 30 µJ energy in Yb-doped fiber are dechirped to 240 fs duration.	FWB5 • 9:30 a.m. Invited To Be Announced, Mohan Trivedi; Univ. of California at San Diego, USA. No ab- stract available.	FWC6 • 9:30 a.m. Modulation of Transmission through Isolated Subwavelength Apertures by Dielectric Filling and Its Implications for Use in Biophysical Research, Huizhong Xu, Kevan T. Samiee, Harold G. Craighead, Watt W. Webb; Cornell Univ., USA. Use of finite element method to study transmission through dielectric- filled subwavelength apertures shows that a small change in the filling refractive in- dex can induce a large change in light transmission for certain subwavelength aperture radii.	FWD4 • 9:30 a.m. Tissue Scattering and the Effect on SHG Imaging, Francois Legare <sup>1</sup> , Christian Pfeffer <sup>2</sup> , Bjorn R. Olsen <sup>2</sup> ; <sup>1</sup> INRS-EMT, Canada, <sup>2</sup> Oral and Developmental Biology, HSDM, USA. We investigate the forma- tion of <i>in-vivo</i> SHG images for two ma- tirces consisting primarily of similar col- lagen type-I arrays, fascia and tendon. The image quality depends strongly on the scattering properties of the immediate tis- sue environment.	<b>FWE5 • 9:30 a.m.</b> Linear Effective Index Contribution to the Enhancement of Nonlinear Coeffi- cient in Silica Nanowires, Yannick Keith Lizé <sup>1,2</sup> , Bryan Burgoyne <sup>1</sup> , Xavier Daxhelet <sup>1</sup> , Alan E. Willner <sup>2</sup> , Raman Kashyap <sup>1</sup> ; <sup>1</sup> École Polytechnique de Montréal, Canada, <sup>2</sup> Univ. of Southern California, USA. We derive a modified nonlinear coefficient for silica nanowires and show numerically the con- tribution of the linear effective index. Nonlinearities increase by 41% at lambda=800nm while the optimal diam- eter is shifted by 50nm.

9:45 a.m.–10:15 a.m. Coffee Break, Empire Hall 9:45 a.m.–10:15 a.m. Coffee Break, Hyatt Grand Ballroom G

NOTES

Highland G	Highland H	Highland J	Highland K	Hyatt Grand Ballroom E/F	Hyatt Regency Ballroom A/B
Frontiers in Optics		Laser Science		OF&T	OPE
	LWA • Quantum Information I—Continued	LWB • Nonlinear Optics of Micro- and Nanoparticles— Continued	LWC • Quantum Optics in Photonic Materials I— Continued	OFWA • Uncommon Ideas and Often Missed Details: In Memory of Frank Cooke—Continued	OPWA • White OLEDs— Continued
	LWA5 • 9:30 a.m. Generation of Narrow-Bandwidth Paired Photons with a Standing Wave Pump, Pavel Kolchin, Shengwang Du, Chinmay Belthangady, G. Y. Yin, Steve E. Harris; Stanford Univ., USA. A single retro-reflected Ti:Sapphire laser is used to cool, pump, and to render transparent a cloud of <sup>8</sup> Rb atoms. Paired photons are generated into opposing single-mode fi- bers at a rate of 600 counts/sec.	<b>LWB5 • 9:45 a.m.</b> <b>Microspherical-Fiber Laser System,</b> <i>Hossin A. Abdeldayem; NASA, USA.</i> Microspheres (5-50µm diameters) doped with lasing materials have been demon- strated to lase fine laser lines with broad tunability. A novel coupling technique to couple their lasing emission to an optical fiber is presented.	LWC5 • 9:30 a.m. Saturated Absorption Spectroscopy in Acetylene Filled Photonic Bandgap Fibers, Kevin Knabe, Rajesh Thapa, Oliver L, Weaver, Brian R. Washburn, Kristan L, Gowin; Kansas State Univ., USA. Saturated absorption spectroscopy in acetylene filled photonic bandgap (PBG) fibers is investigated. Pressure and optical power are optimized to narrow the line width to allow this signal to be used as an optical reference. SUCS • 9:45 a.m. Correlation with Polarization of Localized Waves, Andrey A. Chabanov', Azriel Z. Genack <sup>2</sup> ; 'Univ. of Texas at San Antonio, USA, <sup>2</sup> Queens College CUNY, USA. In with polarization for localized waves, the correlation function is a product of the correlator of conductance and two reciprocal correlators associated with coupling into and out of the sample.	OFWA6 • 9:30 a.m. Invited Rapid Prototyping of Polymer Micro- Opto-Mechanical Components with Deep Proton Writing, Jürgen Van Erps, Christof Debaes, Michael Verwaeke, Bart Volckaerts, Heidi Ottevaere, Pedro Vynck, Virginia Gomez, Lieven Desmet, Sara Van Overmeire, Alex Hermanne, Hugo Thienpont; Vrije Univ. Brussel, Belgium. We present Deep Proton Writing as a flex- tible rapid prototyping technology for the fabrication of a wide variety of three di- mensional refractive micro-optical com- ponents and high-aspect-ratio micro- mechanical structures with applications in telecom, datacom and biophotonics.	OPWA3 • 9:30 a.m. Invited Charge Transport in White Light-Emit- ting Polymer Devices, Paul Blom, Andre J. Hof, H. T. Nicolai; Univ. of Groningen, Netherlands. Copolymers are able to gen- erate white light. The difference in energy levels for the different components com- plicates the charge transport in light- emitting devices as our measurements indicate.

#### 9:45 a.m.-10:15 a.m. Coffee Break, Empire Hall 9:45 a.m.-10:15 a.m. Coffee Break, Hyatt Grand Ballroom G

NOTES

# Highland A Highland B

Highland C

### Highland D

Frontiers in Optics

Highland E

### Highland F

### Joint

10:15 a.m.–12:00 p.m. JWB • Attosecond Laser Science II Margaret Murnane; JILA, USA, Presider

10:15 a.m.–12:00 p.m. FWG • Semiconductor and Raman Amplifiers Gadi Eisenstein; Technion, Israel, Presider 10:15 a.m.–12:00 p.m. FWH • Computational Imaging III Mark Allen Neifeld; Univ. of Arizona, USA, Presider

JWB1 • 10:15 a.m. Invited FWG1 • 10:15 a.m. Invited

Progress in Attosecond Technology-Application to Momentum Shearing Interferometry of Electron WavePackets, Thierry Ruchon<sup>1</sup>, Thomas Remetter<sup>1</sup>, Per Johnsson<sup>1</sup>, Katalin Variu<sup>1</sup>, Erik Gustafsson<sup>1</sup>, Johan Mauritsson<sup>1,2</sup>, Rodrigo López-Martens<sup>3</sup>, Matthias Kling<sup>4</sup>, Yongfeng Ni<sup>4</sup>, Franck Lépine<sup>4</sup>, Jafar Kahn<sup>4</sup>, Markus J. J. Vrakking<sup>4</sup>, Ken J. Schafer<sup>2</sup>, Anne L'Huillier<sup>1</sup>; <sup>1</sup>Lund Univ., Sweden, <sup>2</sup>Dept. of Physics and Astronomy, Louisiana State Univ., USA, <sup>3</sup>LOA, ENSTA, UMR CNRS 7639, France, <sup>4</sup>FOM-Inst. AMOLF. Netherlands. The recently demonstrated momentum shearing interferometry technique, aimed at recovering phase information about electronic wave packets will be presented. Possibilities to improve this technique will be discussed.

High-Performance Quantum Dot Optoelectronic Devices, Pallab Bhattacharya, Zetian Mi, Xiaohua Su; Elect. Eng. and Comp. Sci. Dept., Univ. of Michigan, USA. Self-organized quantum dots are fascinating nanostructures with unique electronic, optical and structural properties. The properties of lasers, intersubband detectors, amplifiers and microcavity light sources, with In(Ga)As/GaAs quantum dot active regions will be described.

#### FWH1 • 10:15 a.m. Invited Integration of Sensing and Processing in Computational Imaging, Dennis Healy; Univ. of Maryland, USA. No abstract available.

10:15 a.m.-12:00 p.m. FWI • Diffractive Microand Nanostructures for Sensing and Information Processing IV Eric Johnson; Univ. of Central Florida, USA, Presider

FWI1 • 10:15 a.m. Invited Subwavelength Optics: From Expanding Scalar Optics Limits to On-Chip Integration, Uriel Levy, Maxim Abashin, Kazuhiro Ikeda, Hyo-Chang Kim, Chia-Ho Tsai, Yeshaiahu Fainman; Univ. of California at San Diego, USA. We demonstrate novel optical devices for controlling vector optical fields in free space, as well as new concept for "free space on a chip" using subwavelength structures etched into a slab waveguide. 10:15 a.m.–12:00 p.m. FWJ • Ultrafast Lasers in Medicine and Biology II Warren R. Zipfel; Cornell Univ., USA, Presider

FWJ1 • 10:15 a.m. Invited Dissecting Tumor and Vascular Biology Using Multi-Photon Laser Scanning Microscopy, Dai Fukumura; Massachusetts General Hospital, USA. Intravital multi-photon laser scanning microscopy and sophisticated animal models have provided unprecedented molecular, anatomic and functional insight into tumors as well as blood and lymph vessels, their responses to therapy, and suggested novel treatment approaches. 10:15 a.m.–12:30 p.m. FWK • Nano- and Micro-Enhancement of NLO Effects II

Michael Scalora; US ARMY, USA, Presider

#### FWK1 • 10:15 a.m. Tutorial

Enhancement of NLO Effects in Photonic Crystals, Marin Soljacic; MIT, USA. It has recently been shown that unique opportunities of photonic crystals to control light enable implementation of nanostructures with dramatically enhanced optical nonlinear response. Theoretical and experimental advances in this exciting field will be discussed.



JWB2 • 10:45 a.m. Invited Ultrafast Science with Attosecond Optical Pulses, Markus Drescher; Univ. Hamburg, Inst. für Experimentalphysik, Germany. Isolated attosecond XUV bursts are generated as high harmonics of few-cycle laser pulses. Electron and ion detection techniques unveil the evolution of electronic processes in the interior of the atomic shell with unprecedented temporal resolution.

#### FWG2 • 10:45 a.m.

Observation of Wavelength Bistability in 850nm Vertical-Cavity Semiconductor Optical Amplifiers (VCSOAs), Haijiang Zhang, Veronica Gauss, Pengyue Wen, Sadik Esener; Univ. of California at San Diego, USA. The experimental observation of wavelength bistability in an 850nm VCSOA is reported. Clockwise hystereses are obtained with input wavelength sweeping when the input power is kept constant. Results are in good agreement with theoretical predictions. FWH2 • 10:45 a.m. Invited

Computation Imaging: Old Wine in New Bottles? Ravindra Anant Athale<sup>1</sup>, Joseph N. Mait<sup>2</sup>, Gary W. Euliss<sup>1</sup>, <sup>1</sup>MITRE Corp., USA, <sup>2</sup>ARL, USA. Computational imaging is described in context of previous concepts in image formation such as holographic and tomographic imaging. New concepts emerging in this research area will be highlighted.

#### FWI2 • 10:45 a.m.

Submicron Multiplexed Holograms for High Density Disk-Compatible Data Storage, Pengfei Wu<sup>1</sup>, Jame J. Yang<sup>1</sup>, Michael R. Wang<sup>2</sup>; New Span Opto-Technology Inc., USA, <sup>2</sup>Univ. of Miani, USA. Multiplexed holograms of 0.5 µm in diameter and 15 µm in depth are demonstrated using our designed refractive/ diffractive hybrid lens and wavelength combiner. This CD/DVD-compatible holographic technique has potential to reach capacity of hundreds GB.

#### FWJ2 • 10:45 a.m.

Femtosecond Laser Near-Field Ablation by Gold Nanoparticles, Daniel S. Eversole', Xum Guo', Boris Luk'yanchuk', Adela Ben-Yakar'; 'Univ. of Texas at Austin, USA, <sup>2</sup>Data Storage Inst., Singapore. We describe a novel, non-thermal ablation process for selective removal of biological material. The technique takes advantage of enhanced-plasmonic scattering of near-infrared, ultrashort laser pulses in the near-field of gold nanoparticles to vaporize attoliter volumes. Marin Soljacic did his undergraduate studies at MIT, both in physics, and also in electrical engineering. He received his Ph.D. from physics department of Princeton University in 2000, on a topic in nonlinear optics. In 2000, he became a Pappalardo fellow in the physics department of MIT, after which he was a Principal Research Scientist in RLE at MIT. Since September 2005, he has been an assistant professor of physics at MIT. His main research interests are in theoretical photonic crystals, and nonlinear optics. He is a co-author of 55 scientific articles (published or submitted), is a co-author of 14 patents pending (or issued) with the US patent office, and has given more than 40 invited talks at conferences and universities around the world. He is the recipient of the Adolph Lomb medal from the Optical Society of America (2005).

				Hyatt Grand	Hyatt Regency
Highland G	Highland H	Highland J	Highland K	Ballroom E/F	Ballroom A/B
Frontiers in Optics	Laser Science	Joint	Laser Science	OF&T	OPE
10:15 a.m.–11:30 a.m. FWL • Laser Guide Star Technology for Adaptive Optics II Craig Denman; AFRL, USA, Presider	<b>10:15 a.m.–12:00 p.m.</b> <b>LWD • Quantum</b> <b>Information II</b> Dana J. Berkeland; Los Alamos Natl. Lab, USA, Presider	10:15 a.m.–12:15 p.m. JWC • Spectroscopic Imaging for Disease Diagnostics Irene Georgakoudi; Tufts Univ., USA, Presider	<b>10:15 a.m.–12:30 p.m.</b> <b>LWE • Quantum Dots</b> <i>Todd Krauss; Univ. of Rochester,</i> <i>USA, Presider</i>	<b>10:30 a.m.–12:00 p.m.</b> <b>OFWB • Optics for</b> <b>Telescopes</b> <i>Scott A. Lerner; Hewlett</i> <i>Packard, USA, Presider</i>	<b>10:30 a.m.–12:15 p.m.</b> <b>OPWB • Infrared OLEDs</b> <b>and Quantum Dots</b> <i>T. K. Hatwar; Eastman Kodak</i> <i>Co., USA, Presider</i>
FWL1 • 10:15 a.m. Invited The Challenge of Laser Guide Stars Technology for Astronomy, Edward Kibblewhite; Univ. of Chicago, USA. This paper will review the principals of laser beacon adaptive optics for astronomy, the current state of the art and the require- ments of laser systems for the next gen- eration of optical telescopes.	<b>LWD1 • 10:15 a.m.</b> Invited Quantum Simulations in Ion Traps, Dana Berkeland', Malcolm Boshier', John Chiaverini', D. Lizon', Warren Lybarger', Robert Scarlett', Rolando Somma', Kendra Vant', Matt Blain', B. Jokiel', Chris Tigges'; 'Los Alamos Natl. Lab, USA, 'Sandia Natl. Labs, USA. We are using an array of laser controlled strontium ions confined in a linear rf trap to build a multi-body quan- tum simulator to solve otherwise intrac- table many-body quantum problems.	JWC1 • 10:15 a.m. Invited Physiologic, Metabolic and Structural Atterations in Breast Cancer: Assess- ment via Optical Technologies, Nimmi Ramanujam, J. Quincy Brown, Biomedi- cal Engineering Dept., Duke Univ., USA. Optical spectroscopy was used to assess structural and functional changes which occur in breast tissue for the optical diag- nosis of cancer in humans <i>in vivo</i> , and characterization of mammary tumor bi- ology in animal models.	<b>LWE1 • 10:15 a.m.</b> Invited Photophysical Pathology of Quantum Dots and Slinky Cornell Dots, Watt Webb; Cornell Univ., USA. Semiconduct- ing nanocrystal quantum dots coated for biological application all blink or are to- tally dark. Blink time distributions and dark fractions in solution are reported. Nonblinking Cornell Dots, silica nanoparticles embedding rhodamine molecules show comparable brilliance.	OFWB1 • 10:30 a.m. Invited Manufacturing Technology for a 1.1m Primary Mirror, Yu Jing-Chi, Pei-ji Guo, Yao-ming Zhang; Soochow Univ., China. Manufacturing technology of large aper- ture primary mirror is discussed in this paper. A 3-D measuring machine is used to control contour and parameters of the	<b>OPWB1 • 10:30 a.m.</b> Invited Engineering Properties of Organic Materials for Near Infra-Red Applications Jian Li, Evan L. Williams, Kirsi Haaviste Ghassan E. Jabbour, Arizona State Univ USA. This presentation will highlight th development of novel cyclometalated I complexes as phosphorescent emitter
FWL2 • 10:45 a.m. Invited Advanced Sodium Guide Star Technol- ogy Development, Deanna M. Penn- ington, Jay W. Dawson, Alex Drobshoff, Scott Mitchell, Aaron Brown; Lawrence Livermore Natl. Lab, USA. Laser guided adaptive optics significantly improve ground-based telescope resolution. We are developing a pulsed, 589nm laser sys- tem for this application by sum-frequency mixing 1583nm Er/Yb:doped and 938nm Nd:silica fiber lasers in a periodically poled crystal.	LWD2 • 10:45 a.m. Invited Single Photonics and Quantum Infor- mation, Gerard Milburn; Univ. of Queensland, Australia. I introduce the concept of an optical single photon state and review proposed quantum informa- tion processing schemes that use them. I also describe a scheme for coherent opti- cal communication with single photon states.	JWC2 • 10:45 a.m. Invited Plasmonics and Surface-Enhanced Raman Scattering (SERS) Nanoprobes for Biomedical Diagnostics, Tuan Vo Dinh; Ctr. for Advanced Biomedical Photonics, Oak Ridge Natl. Lab, USA. No abstract available.	<b>LWE2</b> • 10:45 a.m. <b>Invited</b> <b>Cavity QED with Semiconductor</b> <b>Nanocrystals</b> , Ulrike Woggon <sup>1</sup> , N. Le Tho- mas <sup>1</sup> , O. Schops <sup>1</sup> , M. V. Artemyev <sup>2</sup> , M. Kazes <sup>3</sup> , U. Banin <sup>3</sup> ; 'Fachbereich Physik der Univ. Dortmund, Germany, 'Belarussian State Univ., Belarus, <sup>3</sup> Hebrew Univ. of Jerusalem, Israel. We demonstrate the strong coupling between a CdSe nanocrystal and a single photon mode of a polymer microsphere. The strong exci- ton-photon coupling is manifested by the observation of a cavity mode splitting of $h\Omega_{exp} \approx 37 \mu eV.$	mirror. Supporting system avoiding de- formation of the mirror is described.	and the utilization of novel electron tran porting materials and host materials fo efficient near infra-red OLED.

	Highland A	Highland B	Highland C	Highland D	Highland E	Highland F
	Joint			Frontiers in Optics		
	/B • Attosecond Laser ience II—Continued	FWG • Semiconductor and Raman Amplifiers— Continued	FWH • Computational Imaging III—Continued	FWI • Diffractive Micro- and Nanostructures for Sensing and Information Processing IV—Continued	FWJ • Ultrafast Lasers in Medicine and Biology II— Continued	FWK • Nano- and Micro- Enhancement of NLO Effects II—Continued
		FWG3 • 11:00 a.m. Single Wavelength Square Semiconduc- tor Laser with Quad Grating-Coupled Surface-Emitting Outputs, Jason K. O'Daniel, Oleg V. Smolski, K. Shavitranuruk, Eric G. Johnson; Univ. of Central Florida, USA. We present a square broad area semiconductor surface emit- ting laser lasing in orthogonal directions with feedback provided by four dual grat- ing reflectors. The outputs of the device, having two orthogonal polarizations, overlap above the laser.		FWI3 • 11:00 a.m. High Resolution Optical Data Storage in Composite Polymeric Materials, Luigino Criante, Francesco Vita, Riccardo Castagna, Daniele E. Lucchetta, Francesco Simoni; Univ. Politenica delle Marche, Italy. High resolution reflection gratings have been recorded at 457 nm in poly- mer composites. They exhibited high dif- fraction efficiency and sensitivity, low losses, and index modulation over 0.01. Finally recording of micro-gratings has been carried out.	FWJ3 • 11:00 a.m. Effects of Heat Absorption and Trans- fer in Pulsetrain-Burst Ablation of Bio- logical Tissues, Paul Forrester', Kieran Bol', Catherine Greenhalgh', Robin Marjoribanks', Lothar Lilge'; 'Dept. of Physics, Univ. of Toronto, Canada, 'Dept of Medical Biophysics, Univ. of Toronto, and Princess Margaret Hospital, Canada. Bursts of picosecond and femtosecond pulses at >100MHz repetition rates allow unique control of fluence delivery and heat transfer. From trials with hard and soft biological tissues, we report tailored impact relevant for laser surgery.	FWK2 • 11:00 a.m. Experimental and Theoretical Analysis of Two-Photon Absorption in Semicon- ductor Quantum-Dots, Lazaro A. Padilha <sup>12</sup> , Jie Fu <sup>1</sup> , Gero Nootz', David J. Hagari, Eric W. Van Stryland', Carlos L. Cesar <sup>2</sup> , Luiz C. Barbosa <sup>2</sup> , Carlos H. B. Cruz <sup>2</sup> , Dario Buso <sup>3</sup> , Alex Martucci <sup>2</sup> ; <sup>1</sup> Univ. of Central Florida, CREOL and FPCE, USA, <sup>2</sup> Univ. Estadual de Campinas, Bra- zil, <sup>3</sup> Univ. di Padova, Italy. We report theo- retical and experimental studies of two- photon absorption spectra of CdSe and CdTe quantum-dots. The influence of the quantum-dot size is verified. Theories using the band-mixing and parabolic bands models are compared.
A C Fev Sep bra fiel pul and	<b>B3 • 11:15 a.m.</b> Complete Analytical Description of <i>v</i> Cycle Focused Laser Pulses, <i>Scott M.</i> <i>ke</i> , <i>Donald P. Umstadter; Univ. of Ne-</i> <i>ska</i> , <i>USA</i> . An exact, analytical laser d model is developed for focused laser ses, allowing for all pulse durations l spot sizes from infinite, paraxial ms to single cycle, wavelength size ts.	FWG4 • 11:15 a.m. Invited Challenges of Raman Amplification, Yoshihiro Emori', Shu Namiki'; 'Furukawa Electric Co., Ltd., Japan, 'Natl. Inst. of Ad- vanced Industrial Science and Technology, Japan. After reviewing the state-of-the- arts technologies of fiber Raman ampli- fication, this talk will address ongoing practical issues on handling high power. It will also discuss the advantages of Raman amplification in the future dy- namic WDM networks.	FWH3 • 11:15 a.m. End-to-End Optimization of Multi- frame Imaging Systems, <i>Dirk Robinson</i> , <i>David G. Stork; Ricoh Innovations, USA</i> . We introduce a novel framework for de- signing digital imaging systems which considers multiframe image reconstruc- tion. We describe how we adapt commer- cial lens design software to predict and optimize the end-to-end performance of multiframe optical-digital systems.	FWI4 • 11:15 a.m. Demonstration of a Spectrally Multi- plexed Holographic Stokesmeter, Jong- Kwon Lee, John Shen, Shih Tseng, Gour Pati, Selim M. Shahriar; Northwestern Univ, USA. A holographic Stokesmeter utilizes polarization sensitivity of volume gratings to determine the Stokes param- eters of an input beam. We demonstrate a spectrally multiplexed holographic stokesmeter for two different wavelengths of 532nm and 780nm simultaneously.	FWJ4 • 11:15 a.m. Invited Stroking the Synapse: Insight into Is- chemic Damage and Recovery from <i>in</i> <i>vivo</i> 2-Photon Imaging of Individual Synapses, <i>Timothy H. Murphy; Univ. of</i> <i>British Columbia, Canada.</i> 2-photon im- aging of blood flow, brain structure, and function has been applied in transgenic mice <i>in vivo</i> to assess the events which occur during first few hrs after an inter- ruption of blood supply termed stroke.	FWK3 • 11:15 a.m. Two-Photon Absorption Studies of Polymethine, Squaraine and Tetraon Dyes, Jie Fu', Olga V. Przhonska <sup>12</sup> , Lazaro A. Padilha', Scott Webster', David J. Hagan <sup>13</sup> , Eric W. Van Stryland <sup>13</sup> , Mikhail V. Bondar', Yuriy L. Slominsky', Alexei D. Kachkovski <sup>4</sup> ; 'College of Optics and Photonics, CREOL and FPCE, Univ. of Central Florida, USA, 'Inst. of Physics, Natl. Acad. of Sciences, Ukraine, 'Dept. of Physics, Univ. of Central Florida, USA, 'Inst. of Organic Chemistry, Natl. Acad. of Sciences, Ukraine. We compare two-pho- ton absorption spectra of polymethine, squaraine and tetraon dyes dis- play peak two-photon cross-sections con- siderably larger (>8x10 <sup>3</sup> GM) than polymethine.

Highland G	Highland H	Highland J	Highland K	Hyatt Grand Ballroom E/F	Hyatt Regency Ballroom A/B
Frontiers in Optics	Laser Science	Joint	Laser Science	OF&T	OPE
FWL • Laser Guide Star Technology for Adaptive Optics II—Continued	LWD • Quantum Information II—Continued	JWC • Spectroscopic Imaging for Disease Diagnostics—Continued	LWE • Quantum Dots— Continued	OFWB • Optics for Telescopes—Continued	OPWB • Infrared OLEDs and Quantum Dots— Continued
				<b>OFWB2 • 11:00 a.m.</b> Certification of Null Corrector for 4 -m f/1 Primary Mirror for VISTA Telescope, M. A. Abdulkadyrov <sup>1</sup> , V. E. Patrikeev <sup>1</sup> , A. P. Semenov <sup>1</sup> , Y. A. Sharov <sup>1</sup> , Alexander G. Poleshchuk <sup>2</sup> , Ruslan Nasyrov <sup>2</sup> , Alexey Matochkir <sup>2</sup> ; <sup>1</sup> Lytkarino Optical Glass Fac- tory, Russian Federation, <sup>2</sup> Inst. of Automa- tion and Electrometry SB RAS, Russian Federation. An optical test for measuring null correctors for 4-m f/1 primary mir- ror for VISTA telescope has been devel- oped. Test uses a CGH to synthesize the wavefront that would be reflected by a perfect primary mirror.	<b>OPWB2 • 11:00 a.m.</b> Invited Taking a Visible Step Forward into the Non-Visible (Infrared) Region, Kenneth Hanson', Carsten Borek', Peter Djurovich', Mark E. Thompson', Yiru Sur?, Stephen R. Forrest', Anna Chwang', Jason Brooks', Julie Brown'; 'Univ. of Southern Califor- nia, USA, <sup>2</sup> Princeton Univ., USA, <sup>3</sup> Univer- sal Display Corp., USA. This presentation focuses on our most recent work in the area of red to near-IR emitting OLEDs. The discussion will include descriptions of emitter design, device structures, ex- ternal efficiencies and lifetimes of these devices.
FWL3 • 11:15 a.m. Laser Guide Star with Collimated Laser Beam for Large Aperture Telescope, Domenico Bonaccini <sup>1</sup> , Vladimir Lukin <sup>2</sup> ; <sup>1</sup> European Southern Observatory, Ger- many; <sup>2</sup> Inst. of Atmospheric Optics SB RAS, Russian Federation. We did calculations structure function of phase fluctuations in signal from real star and set of spheri- cal waves, formed in plane of LGS. We developed the approach on formation la- ser guide star free from focal anisoplanarity.	<b>LWD3 • 11:15 a.m.</b> Generating Multimode Entangled States of Light by Linear Optics and Photocounting, Pavel Lougovski, Dmitry Uskov, Jonathan Dowling; Louisiana State Univ,, USA. We develop analytic and nu- merical schemes for generating multi- mode photon entangled states using lin- ear optics and projective measurement with applications to linear optical quan- tum computing and quantum lithogra- phy.	JWC3 • 11:15 a.m. Arrayed Imaging Reflectometry for Rapid Label-Free Clinical Diagnostics, Christopher C. Striemer <sup>1,2</sup> , Charles R. Mace <sup>2</sup> , Benjamin L. Miller <sup>2</sup> ; <sup>1</sup> Pathologics, LLC, USA, <sup>2</sup> Univ. of Rochester, USA. We have developed a rapid label-free protein biosensor based on null laser reflectance principles. Our imaging technique is ca- pable of identifying and quantifying pro- tein targets in <100pg/mL concentration while measuring >500 arrayed detection spots simultaneously.	<b>LWE3 • 11:15 a.m.</b> Stabilization of Quasi-Penning Resonances by Destabilizing, Anty-Harmonic Potentials of Quantum Dots to Frozen Trojan States, <i>Matt K. Kalinski; Utah State Univ, USA.</i> We show that the addition of the anty-harmonic quantum dot potential stabilizes the resonances originally discovered by Clark in crossed electric and magnetic field. Those states are frozen Trojan wavepackets in the laboratory.	OFWB3 • 11:15 a.m. Manufacture of a 1.7 m Prototype of the GMT Primary Mirror Segments, Buddy Martin, Jim Burge, Steve Miller, Bryan Smith, Rene Zehnder, Chunyu Zhao; Univ. of Arizona, USA. We have manufactured a 1.7 m off-axis mirror as part of the tech- nology development for the Giant Magellan Telescope. The mirror was pol- ished with a stressed lap and measured using a hybrid reflective-diffractive null corrector.	

Highland A	Highland B	Highland C	Highland D	Highland E	Highland F
Joint			Frontiers in Optics		
JWB • Attosecond Laser Science II—Continued	FWG • Semiconductor and Raman Amplifiers— Continued	FWH • Computational Imaging III—Continued	FWI • Diffractive Micro- and Nanostructures for Sensing and Information Processing IV—Continued	FWJ • Ultrafast Lasers in Medicine and Biology II— Continued	FWK • Nano- and Micro- Enhancement of NLO Effects II—Continued
WB4 • 11:30 a.m. Invited Monitoring Electron Motion in Mol- ecules on "Attosecond" Time Scales, Andre Bandrauk, Stefan Chelkowski, Gennady Yudin; Univ. de Sherbrooke, Canada. Attosecond electron motion in molecules is studied theoretically in lev- els prepared coherently by a first ul- trashort pump pulse and subsequently ionized with transform-limited or chirped attosecond pulses.Asymmetric photoelectron spectra provide measure- ment of attosecond electron dynamics.		FWH4 • 11:30 a.m. Task-Specific Information, Amit Ashok <sup>1</sup> , Pawan Baheti <sup>1</sup> , Mark A. Neifeld <sup>1-2</sup> ; <sup>1</sup> Dept. of Electrical and Computer Engineering, Univ. of Arizona, USA, <sup>2</sup> College of Optical Sciences, Univ. of Arizona, USA. We present task-specific information as a metric to evaluate imaging system perfor- mance for a given task. Target detection in presence of clutter is used as a task to demonstrate the effectiveness of the pro- posed metric.	<b>FWI5 • 11:30 a.m.</b> Diffraction Gratings for a Compact In- tegrated Optical Micro-Spectrometer, Ildar Salakhutdinov <sup>1</sup> , Kalyani Chaganti <sup>1</sup> , Ivan Avrutsky <sup>1</sup> , Gregory W. Auner <sup>1</sup> , Ed Basgall <sup>2</sup> ; <sup>1</sup> Wayne State Univ., USA, <sup>2</sup> Nanofabrication Facility, Pennsylvania State Univ., USA. The integrated optical micro-spectrometer based on of focusing diffraction grating fabricated by e-beam lithography with the size of optical part less than 0.1 cm and spectral resolution at least 5 nm has been developed.		FWK4 • 11:30 a.m. Invited Nonlinear Optics in 1-D Polymer Strut tures, James S. Shirk <sup>1</sup> , R. S. Lepkowic. Guy Beadie <sup>1</sup> , A. Ranade <sup>2</sup> , E. Baer <sup>3</sup> , I. Hiltner <sup>3</sup> , <sup>1</sup> NRL, USA, <sup>2</sup> Case Western R serve Univ., USA. Nonlinear dielectr optical polymer structures that behave 1D photonic crystals with some disord are readily fabricated. These materials ca perform useful optical functions: an in tensity dependent nonlinear band gap demonstrated.
	FWG5 • 11:45 a.m. Raman Gain Efficiency Enhancement in the O-Band, Lucia A. M. Saito <sup>1</sup> , Palmerston D. Taveira <sup>1</sup> , Eunezio A. De Souza <sup>1</sup> , Peter B. Gaarde <sup>2</sup> , Keith De Souza <sup>3</sup> ; <sup>1</sup> Mackenzie Univ., Brazil, <sup>2</sup> OFS Fitel Den- mark ApS, Denmark, <sup>3</sup> Univ. of the West Indies, Trinidad and Tobago. Optical fiber networks currently operate in the C and L-bands with no usage of the O-band. We demonstrate theoretically that discrete Raman amplifiers operate more effi- ciently in the O-band than in the other wavelength bands.	FWH5 • 11:45 a.m. Multi-Domain Optimization for Ultra- Thin Cameras, <i>Michael D. Stenner, Amit</i> <i>Ashok, Mark A. Neifeld; Univ. of Arizona,</i> <i>USA.</i> Computational imaging architec- tures enable joint optimization of all im- aging stages. We present a multi-domain optimization (MDO) framework and ex- amples including a system with optical point-spread function and inversion tai- lored to minimize error from detector undersampling.	FWI6 • 11:45 a.m. Securing Holographic Three-Dimen- sional Information by Digital Fresnel Field Encryption, Anith Nelleri, Joby Jo- seph, Kehar Singh; Indian Inst. of Technol- ogy, Delhi, India. Complex Fresnel field retrieved from a digital off-axis Fresnel hologram is encrypted. Object informa- tion is directly decrypted in a single step. The noisy nature of the Fresnel field is helpful for single random phase encod- ing.	FWJ5 • 11:45 a.m. Laser-Induced Nanopores in Living Cells, Cheng Peng, Robert E. Palazzo, Ingrid Wilke; Rensselaer Polytechnic Inst., USA. We report the creation of nanom- eter-sized artificial pores in membranes of living cells by femtosecond near-infra- red laser pulses. This is a novel approach to deliver molecules into which are resis- tant to conventional microinjection tech- niques.	

Highland G	Highland H	Highland J	Highland K	Hyatt Grand Ballroom E/F	Hyatt Regency Ballroom A/B
Frontiers in Optics	Laser Science	Joint	Laser Science	0F&T	OPE
	LWD • Quantum Information II—Continued	JWC • Spectroscopic Imaging for Disease Diagnostics—Continued	LWE • Quantum Dots— Continued	OFWB • Optics for Telescopes—Continued	OPWB • Infrared OLEDs and Quantum Dots— Continued
	<b>LWD4 • 11:30 a.m.</b> <b>Entangled Collective Dark States,</b> <i>Hideomi Nihira, Carlos R. Stroud; Univ.</i> <i>of Rochester, USA.</i> We present an en- tangled collective dark state of a multi- level multipartite system, and show a sys- tematic procedure to obtain these states relatively easily by exploiting the symme- tries of the system.	JWC4 • 11:30 a.m. Fentosecond Nonlinear Spectroscopy on Biomolecules, Zoe-Elizabeth Sari- yanni', Yuri Rostovtsev <sup>1</sup> , Torsten Sieber <sup>2</sup> , Wolfgang Kiefer <sup>2</sup> , Guy Beadie <sup>3</sup> , John F. Reinige <sup>3</sup> , Marlan O. Scully <sup>1,4</sup> , <sup>1</sup> Dept. of Physics and Inst. for Quantum Studies, Texas A&M Univ, USA, <sup>2</sup> Inst. für Physikalische Chemie, Univ. Würzburg, Germany, <sup>3</sup> NRL, USA, <sup>4</sup> Princeton Inst. for the Science and Tech. of Materials and Dept. of Mechanical and Aerospace Engi- neering, USA. We apply Coherent Anti- Stokes Raman Spectroscopy with femtosecond pulses on fast dephasing biomolecular media. We simulate the in- teraction, compare with the experiments and demonstrate its application as a real time detector for biochemical hazards.	LWE4 • 11:30 a.m. Suppression of Blinking in Solid-State Quantum Dot/Conjugated Organic Polymer Composite Nanostructures, Nathan I. Hammer, Kevin T. Early, Michael Y. Odoi, Kevin Sill, Todd Emrick, Michael D. Barnes; Univ. of Massachusetts at Amherst, USA. Single-molecule spectros- copy combined with AFM measurements reveal that CdSe quantum dots functionalized with oligo-phenyl- enevinylene ligands exhibit enhanced optical properties such as reduced blink- ing. The degree of polymer coverage is found to control this effect.	OFWB4 • 11:30 a.m. Invited Optical Metrology for the 8.4m Diam- ter Mirror Segments for the 25m Giant Magellan Telescope, Jim Burge, L. B. Kot, H. M. Martin, R. Zehnder, C. Zhao; Univ. of Arizona, USA. The 25-m f10.7 primary mirror for the Giant Magellan Telescope is made of seven 8.4 m segments, which will be measured interferometrically us- ing a 3.75-m concave mirror, a smaller spherical mirror, and computer generated hologram.	<b>OPWB3 • 11:30 a.m.</b> Invited Devices, Vladmir Bulovic; MIT, USA. No abstract available.
	<b>LWD5 • 11:45 a.m.</b> <b>Maximally Entangled Mixed States</b> <b>Made Easy</b> , Andrea Aiello, Graciana Puentes, Han Woerdman; Leiden Univ, Netherlands. We show how to generate maximally entangled mixed states of two photons from the singlet state by using local linear-optical channels and postselection. Both theoretical predic- tions and experimental findings are pre- sented.	JWC5 • 11:45 a.m. Invited Spectral Encoding: A Novel Platform for Endoscopy and Microscopy, Caroline Boudoux <sup>1</sup> , Dvir Yelin <sup>2</sup> , Jason T. Motz <sup>2</sup> , Brett E. Bouma <sup>2</sup> , Guillermo J. Tearney <sup>2</sup> ; <sup>1</sup> Harvard-MIT Div. of HST and Wellman Ctr. for Photomedicine, USA, <sup>2</sup> Wellman Ctr. for Photomedicine, Harvard Medical School, USA. Spectral encoding is a single optical fiber imaging approach that projects different wavelengths to distinct locations on a sample, enabling a wide variety of reflectance and fluorescence medical imaging devices for macroscopic imaging and microscopy.	<b>LWE5 • 11:45 a.m.</b> Optical Properties of a Molecule on the Surface of a Metallic Nanosphere in Strong Coupling Limit, Railing Chang; Inst. of Optoelectronic Sciences, Natl. Tai- wan Ocean Univ., Taiwan. In strong cou- pling limit, a molecule on the surface of a metallic nanosphere is studied and the fluorescence and Raman spectra are evaluated using density matrix method.		

Highland A	Highland B	Highland C	Highland D	Highland E	Highland F
Joint			Frontiers in Optics		
NOTES					FWK • Nano- and Micro- Binhancement of NLO Effects II—Continued FWK5 • 12:00 p.m. Invited Structure-Property Relationships for Organic Nonlinear Optical Materials, Seth Marder; Georgia Tech, USA. The real and imaginary third-order nonlinear op- tical properties of organic and metallo- organic materials will be discussed, high- lighting promising materials for two-photon absorption and all optical switching.

## 12:00 p.m.-1:30 p.m. WOSA Luncheon, Hyatt Grand Ballroom C

Highland G	Highland H	Highland J	Highland K	Hyatt Grand Ballroom E/F	Hyatt Regency Ballroom A/B
Frontiers in Optics	Laser Science	Joint	Laser Science	OF&T	OPE
NOTES			LWE • Quantum Dots— Continued		OPWB • Infrared OLEDs and Quantum Dots— Continued
			LWE6 • 12:00 p.m. Investigating Nonradiative Relaxation in Optically Pumped Er <sup>3+</sup> -Doped BaTiO, Nanocrystals, Glauco S. Maciel <sup>2</sup> , Marcio Andre R. C. Alencar <sup>1</sup> , Cid B. de Araujo <sup>1</sup> , Amitava Patra <sup>2</sup> , <sup>1</sup> Dept. de Fisica UFPE, Brazil, <sup>2</sup> Sol-Gel Div, Central Glass & Ceramic Res. Inst., India. Luminescent Er <sup>3+</sup> -doped BaTiO <sub>3</sub> nanocrystals were in- vestigated in different media (air, water and glycerol) and temperatures (27 to 47 °C). The results showed that the nonradiative relaxation rate experienced by Er <sup>3+</sup> changes with the particle size. LWE7 • 12:15 p.m.		<b>OPWB4 • 12:00 p.m.</b> Thiophenol-Modified CdS Nanopar- ticles Enhance the Luminescence of Benzoxyl Dendron-Substituted Poly- fluorene Copolymers, <i>Kung-Hwa Wei</i> , <i>Hsu-Shen Wang, Mao-Yuan Chiu, So-Lin</i> <i>Hsu; Natl. Chiao Tung Univ., Taiwan. We</i> have prepared highly luminescent den- dron-substituted copolyfluorenes that incorporate surface-modified cadmium sulfide nanoparticles. Both the photolu- minescence and electroluminescence ef- ficiencies of the polymer nanocomposites are dramatically enhanced relative to the values of the pure polymer.
			Initial State Selective Femtosecond Dy- namics of Semiconductor Quantum Dots, Patanjali Kambhampati, Samuel Sewall, Ryan Cooney, Kevin Anderson, Eva Dias; McGill Univ, Canada. Femtosecond relaxation dynamics of colloidal CdSe quantum dots are measured for different initial excitonic states. These experiments show dramatic, previously unobserved dynamics at all probe wavelengths based upon preparation of the initial state.		

12:00 p.m.-1:30 p.m. WOSA Luncheon, Hyatt Grand Ballroom C

## Joint

12:00 p.m.-1:30 p.m. JWD • Joint Fi0/LS Poster Session II

#### **OPTICAL DESIGN AND** INSTRUMENTATION POSTERS

#### JWD1

Polarization Properties of Forked Holographic Grating for Producing Optical Vortices, Ravindra P. Singh, Virendra K. Jaiswal; Physical Res. Lab, India. It is important to know what happens to initial polarization during formation of optical vortices. We use Mueller matrix to quantify changes in polarization introduced by the forked holographic grating that produces an optical vortex.

#### JWD2

Propagation of Focused Vector Helmholtz-Gauss Beams, Raul I. Hernández-Aranda<sup>1</sup>, Miguel A. Bandres<sup>2</sup>, Julio C. Gutiérrez-Vega<sup>1</sup>; <sup>1</sup>Tecnologico de Monterrey, Mexico, 2 Caltech, USA. We examine the free-space propagation characteristics of focused vector Helmholtz-Gauss (vHzG) beams. A closed-form expression for the vector field distribution at the focal plane is derived and exemplified for several types of vHzG beams.

#### JWD3

Composite Optical Vortices by Superpositions of Collinear Laguerre-Gauss Beams, Enrique J. Galvez, Nikhil Fernandes, Nathan Smiley; Colgate Univ., USA. We study the optical beam that results when two collinear beams in Laguerre-Gauss modes are superimposed. We observe the creation of vortices whose positions depend on the relative amplitude and phase of the component beams.

## Color Appearance and Imaging Quality

in Videophone with Free-Form Optics, Jyh-Long Chern, Chih-Yu Liu, Pi-Ying Chuang; Dept. of Photonics, IEO, Natl. Chiao Tung Univ., Taiwan. Imaging performance and color rendering property of a free-form optical prism that plays camera lens and projection display are investigated. Complementary designs in photoptic and scotopic environments are developed for superior color adaptation and optimization.

#### JWD5

JWD4

Development of Lighting System for Hologram Using High Power LEDs, Takehisa Shibuya<sup>1</sup>, Junko Baba<sup>1</sup>, Hisashi Asakawa<sup>2</sup>, Moriaki Wakaki<sup>1</sup>; <sup>1</sup>Tokai Univ., Japan, <sup>2</sup>Marumo Electric Co., Ltd., Japan. LED became popular rapidly by the appearance of blue LED. In this study, we aim to fabricate the illumination system using high brightness LED for the hologram illumination instead of the conventional halogen lamp.

#### JWD6

Uniformity Analysis of Low f/# Two-Lens Illumination System with Extended Light Sources, Zhiling Xu; X-Rite, Inc., USA. The uniformity of two-lens illumination system with extended light sources was analyzed. It was found that the using of different focal-length front lens follows the same uniformity-efficiency trend curve.

#### JWD7

Slanted Hole Array Beam Profiler (SHArP)—A High-Resolution Portable Beam Profiler Based on a Slanted Linear Aperture Array, Xiquan Cui, Xin Heng, Jigang Wu, Zahid Yaqoob, Demetri Psaltis, Changhuei Yang; Caltech, USA. A high-resolution portable beam profiler based on a linear aperture array fabricated on a metal coated CMOS imaging sensor is introduced. With single linear scan, it establishes a dense virtual sensing grid for beam profiling.

#### JWD8

Dynamic Range Compression Deconvolution Based on MEMS Deformable Mirror Optical Limiter, Bahareh Haji-saeed<sup>1</sup>, Sandip K. Sengupta<sup>1</sup>, William D. Goodhue<sup>2</sup>, Jed Khoury<sup>3</sup>, Charles L. Woods<sup>3</sup>, John Kierstead<sup>4</sup>; <sup>1</sup>Electrical and Computer Engineering Dept., Univ. of Massachusetts at Lowell, USA, <sup>2</sup>Physics Dept., Univ. of Massachusetts at Lowell, USA, <sup>3</sup>AFRL / SNHC, Hanscom Air Force Base, USA, <sup>4</sup>Solid State Scientific Corp., USA. In this paper an optical limiter MEMS based Dynamic Range Compression deconvolver is proposed. The deconvolution orders of this device using nonlinear transform methods has been analvzed.

#### JWD9

CWAchromatic Thermal Lens Spectroscopy Experiment, Aristides Marcano, Noureddine Melikechi; Delaware State Univ., USA. We describe a mode-mismatched cw achromatic thermal lens experiment with focused pump beam and collimated probe beam. We compare this scheme to the usual mode-matched experiment showing its superior performance when performing spectroscopy.

#### JWD10

Wobble Correcting Beam-Folding Interferometer and Its Application on the UV-Visible FTS, Xuzhu Wang, Robert K. Y. Chan; Dept. of Physics, Hong Kong Baptist Univ., Hong Kong. A wobble correcting beam-folding technique is reported. The UV-visible Fourier Transform Spectrometer (FTS), with a ball-bearing translation stage, based on this technique can achieve a resolution of 0.28 cm<sup>-1</sup> at the He-Ne laser (632nm) wavelength.

## JWD11

Photoelastic Modulated Imaging Ellipsometry in Surface Plasmon Resonance Detection, Yu-Faye Chao, Hsiu-Ming Tsai, Chien-Yuan Han; Dept. of Photonics, Inst. of Electro-Optical Engineering Natl. Chiao Tung Univ., Taiwan. The photoelastic modulated (PEM) imaging ellipsometry is used to measure the immobilization of Protein A on biochip through the micro-channel. Its lateral and temporal resolution of ellipsometric parameters are 4µm and 13sec, respectively.

#### JWD12

Performance Tolerance of Single Zone Flat-Top Beam Shapers, Zhiqiang Liu<sup>1</sup>, Jame J. Yang<sup>2</sup>, Michael R. Wang<sup>1</sup>; <sup>1</sup>Univ. of Miami, USA, <sup>2</sup>New Span Opto-Technology Inc., USA. A binary-phase element for shaping a Gaussian beam to a flat-top beam is presented. The analysis shows increased beam shaper fabrication tolerance which can be beneficial for low-cost prototyping and production of flat-top beam shapers.

#### JWD13

Fiber Optic Sensor System for Estimation of Atmospheric Corrosion of Metals, A. Balaji Ganesh, T. K. Radhakrishnan, G. Gobi, D. Sastikumar; Natl. Inst. of Techology, India. A fiber optic sensor system is developed to probe the changes in surface texture of corroded metals. The calculated surface roughness factor is used to estimate the corrosion of metals.

#### JWD14

Coherence-Polarization Measurements by Reversed-Wavefront Interferometers, Alexis K. Spilman Lanning<sup>1</sup>, Riccardo Borghi<sup>2</sup>, Massimo Santarsiero<sup>2</sup>, Thomas G. Brown<sup>1</sup>, Franco Gori<sup>2</sup>, Miguel A. Alonso<sup>1</sup>; <sup>1</sup>Univ. of Rochester, USA, <sup>2</sup>Univ. Roma Tre, Italy. A novel experimental technique, based on a Michelson-Young interferometer combination, for measuring spatial correlations of partially coherent, partially polarized quasi-monochromatic light fields is proposed.

#### JWD15

Non-Paraxial Ray Packet-Based Simulation of Laser Beam Propagation, Konstantin Karapetyan; SRC, Russian Federation. Presented is the mathematical apparatus allowing application of a ray packet model to simulation of propagation of laser beams through aberrated and non-rotationally symmetric optical systems.

#### JWD16

A Compact Fabry-Perot Grating Cas-Spectrometer, Majid caded Badieirostami<sup>1</sup>, Omid Momtahan<sup>1</sup>, Ali Adibi<sup>1</sup>, David J. Brady<sup>2</sup>; <sup>1</sup>Georgia Tech, USA, <sup>2</sup>Duke Univ., USA. We designed a compact spectrometer by cascading a Fabry-Perot etalon and a grating. The grating expands the spectral range of the Fabry-Perot and the combination of both results in two-dimensional diversity in the output plane.

#### **OPTICAL SCIENCES POSTERS**

#### JWD17

Optical Thin Films with Extremely Low Refractive Index, J.-Q. Xi, Jong Kyu Kim, Dexian Ye, Jasbir S. Juneja, T.-M. Lu, Shawn-Yu Lin, E. F. Schubert; Rensselaer Polytechnic Inst., USA. An optical thin film consisting of SiO, nano-rods is demonstrated to have an extremely low refractive index of n = 1.08. This is the lowest refractive index ever reported for viable optical thin film.

#### JWD18

Source Interaction with Epsilon-Near-Zero (ENZ) Materials, Andrea Alù, Mario Silveirinha, Alessandro Salandrino, Nader Engheta; Univ. of Pennsylvania, USA. We analyze the electromagnetic behavior of plasmonic materials with permittivity near zero when realistic sources excite them. We show how such materials may be used to manipulate the phase fronts for imaging and optical applications.

#### JWD19

Isotropic Negative Permeability at Optical Frequencies, Andrea Alù, Nader Engheta; Univ. of Pennsylvania, USA. Inducing a negative permeability in optical metamaterials is currently under investigation by several research groups. Here we propose a setup providing a 3-D isotropic magnetic response at optical frequencies exploiting resonant plasmonic nanoparticles.

#### JWD20

Plane Waves in 3D Periodic Distributions of Particles with High-Order Multipole Polarizabilities, Jingjing Li, Nader Engheta; Univ. of Pennsylvania, USA. Plane wave propagation in 3D periodic arrays of particles with high-order multipole polarizabilities is studied by generalizing the method for dipole scatterer arrays, based on the relationship between the local field and the induced multipoles.

#### JWD21

Spontaneous Emission Spectrum of a Three-Level Lambda-Type Atom in Modified Isotropic Photonic Crystals, Xiudong Sun, Xiangqian Jiang; Harbin Inst. of Technology, China. Considering a three-level lambda-type atom coupled to the modified isotropic photonic crystals (PCs), we investigate the spontaneous emission spectrum by using resolvent operator. Due to introducing the smooth factor epsilon, the singularity in spectra disappears.

## Joint

#### JWD • Joint FiO/LS Poster Session II — Continued

#### JWD22

Optical Intensity Sensing and Limiting Using Nonlinear Photonic Crystals, Igor A. Sukhoivanov', Igor V. Guryev', Edgar Alvardo-Mendez', Jose A. Andrade-Lucio'; <sup>1</sup>FIMEE, Univ. de Guanajuato, Mexico, <sup>2</sup>Lab "Photonics", Natl. Univ. of Radio Electronics, Ukraine. We demonstrate the using of 1D nonlinear photonic crystals to intensity sensing of high-power optical signals and for optical power limiting. The analytical expression for dependence of the reflectivity on the radiation intensity is presented.

#### JWD23

Near-Field from Surface Plasmon in Metallic Bigrating, Raúl García-Llamas<sup>1</sup>, Jorge Gaspar-Armenta<sup>1</sup>, Manuel Leyva-Lucero<sup>2</sup>, <sup>1</sup>Univ. de Sonora, Mexico, <sup>2</sup>Univ. Autónoma de Sinaloa, Mexico. The diffraction of p- polarized electromagnetic plane waves from square lattice metallic bigratings is studied theoretically. Numerical results of the diffraction orders and Near-Field are obtained using both, two-dimensional sinusoidal and semicircular profiles.

#### JWD24

Band Structure and Coupled Surface Plasmons in One Dimensional Photonic Crystals, Michael Bergmair, Kurt Hingerl; CD-Lab, Austria. A one dimensional photonic crystal made of metallic sheets provides a huge band gap which is omnidirectional for all angles of incidence. Parallel propagation of light yields the physics of surface plasmons in such systems.

#### JWD25

Light Propagation through Dual-Periodic 1D Photonic Crystal, Alexey G. Yamilov, Mark Herrera, Massimo F. Bertino; Univ. of Missouri-Rolla, USA. We consider 1D photonic lattice with shortand long-range refractive index modulations. We demonstrate that these structures allow easy control of light propagation within photonic bands. Slow-light applications and their experimental realization will be discussed.

#### JWD26

Bragg Fiber with a Photonic Crystal Like Core, Javier Sánchez-Mondragón<sup>1,2</sup>, Celso Vásquez-Ordoñez<sup>1</sup>, Miguel Basurto-Pensado<sup>2</sup>, Ismael Torres<sup>3</sup>, A. Alejo-Molina<sup>3</sup>, Abundio Dávila<sup>4</sup>; <sup>1</sup>Photonics Lab, INAOE, Mexico, <sup>2</sup>Univ. Autónoma del Estado de Morelos(UAEM), Ctr. de Investigaciones en Ingeniería y Ciencias Aplicadas, Mexico, <sup>3</sup>Ctr. de Investigaciones en Óptica, Mexico. Bragg Fibers whose core has been filed up by a structure of nanospheres whose assembly resembles a finite Opal Like Photonic crystal. The numerical solutions are discussed, as well as the experimental feasibility.

#### JWD27

Coherence and Polarization Properties of Electromagnetic Laser Modes, Emil Wolf<sup>2,</sup><sup>1</sup>Univ. of Rochester, USA, <sup>2</sup>College of Optics, CREOL and FPCE, Univ. of Central Florida, USA. It is shown that each transverse electromagnetic mode in a rotationally symmetric laser resonator cavity is completely spatially coherent; and that its degree of polarization is the same at every point of the cavity mirrors.

#### JWD28

Systematic Investigation of High-Order Harmonics from Silver, Indium and Tin Ablation, Tsuneyuki Ozaki', Luc Elouga Bom', Masayuki Suzuki', Hiroto Kuroda'; 'INRS-EMT, Canada, <sup>2</sup>ISSP, Univ. of Tokyo, Japan. Systematic investigation of ablation harmonics are performed for various targets, using the 40 mJ, 25 fs output from the Advanced Laser Light Source. Optimum pre-pulse and main pulse conditions for ablation harmonics are studied.

#### JWD29

Slow Light Using the Three-Photon Effect in a Dressed Two-Level Atomic System, Yuping Chen, Petros Zerom, Zhimin Shi, Robert W. Boyd; Inst. of Optics, Univ. of Rochester, USA. Slow light induced by the three-photon effect is studied theoretically. We have found that an appreciably large group index (on the order of  $10^2$ — $10^3$ ) can be obtained under accessible experimental conditions.

#### JWD30

Observation of Superfluorescent Emissions from Laser Cooled Rb Atoms, E. Paradis', B. Barrett', A. Kumarakrishnari', G. Raithel?, 'York Univ., Canada, 'Univ. of Michigan, USA. We present studies of superfluorescent pulses observed at 420.3 nm from a sample of laser cooled rubidium atoms that are excited to the 5D<sub>5</sub>/<sub>2</sub> excited state by a two-photon transition from the 5S<sub>1/2</sub> ground state.

#### JWD31

Ring-Opening Reaction of 1,3-Cyclohexadiene: Ultrafast Laser Spectroscopy of <sup>1</sup>B<sub>2</sub> Excited State, Narayanan Kuthirummal<sup>1</sup>, Peter Weber<sup>2</sup>; <sup>1</sup>College of Charleston, USA, <sup>2</sup>Brown Univ., USA. Photoelectron spectra of 1,3-cyclohexadiene in the ultrashort-lived 1<sup>1</sup>B<sub>2</sub> state have been investigated. The C=C stretching vibration at 1350 cm<sup>-1</sup> is prominent, which likely is responsible for the entire ring opening event in CHD.

#### JWD32

XUV Multilayer Coating Design for Attosecond Pulse Compression, Michele Suman, Fabio Frassetto, Piergiorgio Nicolosi, Maria Pelizzo; Dept. of Information Engineering, Univ. of Padova, Italy. Multilayer techniques are used to obtain high reflectivity in the XUV spectral region. This work presents an optimization algorithm based on "evolutive strategy" for designing optimal "wide" band aperiodic multilayer mirrors for attosecond pulse compression.

#### JWD33

Measuring Spatio-Temporal Distortions in Ultrafast Optics Using Normalized Coefficients, Pablo Gabolde, Dongjo Lee, Selcuk Akturk, Rick Trebino; Georgia Tech, USA. We present a general method to characterize the magnitude of spatiotemporal distortions present in ultrashort pulses of arbitrary profiles using normalized parameters that are restricted to the range [-1, 1].

#### JWD34 Numerical

Numerical Simulations of GRENOUILLE, Xuan Liu<sup>1</sup>, Rick Trebino<sup>1</sup>, Arlee V. Smith<sup>2</sup>; <sup>1</sup>Georgia Tech, USA, <sup>2</sup>Sandia Natl. Labs, USA. We simulate the performance of GRENOUILLE for measuring ultrashort laser pulses. We computed the tightly focused signal field and considered all on- and off-axis sum-frequency-generation processes. We show that accurate measurements can be easily obtained.

#### JWD35

Spatial-Profile Effects and their Removal in Ultrashort-Laser-Pulse Measurement Using GRENOUILLE, Lina Xu, Ziyang Wang, Selcuk Akturk, Rick Trebino; Georgia Tech, USA. We show that the effect of a non-uniform beam spatial profile can be removed from GRENOUILLE measurements of ultrashort-laser-pulses. Consequently, single-shot measurements can be performed even when a beam has poor spatial quality.

#### JWD36

Femtosecond Laser Nanostructuring of Metals, Anatoliy Y. Vorobyev, Chunlei Guo; Inst. of Optics, Univ. of Rochester, USA. We report on various nanostructures produced through direct surface modification of metals using femtosecond laser pulses. We show that nanostructures are a natural consequence of femtosecond laser ablation. Optimal conditions for nanostructuring are determined.

#### JWD37

Ultrafast Laser Pulsetrain-Burst (>100 MHz) Processing of Glasses and Resultant Hole Morphologies, with Application to Damage Mitigation, Luke McKinney<sup>1</sup>, Jesse Dean<sup>1</sup>, Paul Forrester<sup>1</sup>, Marc Nantel<sup>2</sup>, Robin Marjoribanks<sup>1,3</sup>; <sup>1</sup>Univ. of Toronto, Canada, <sup>2</sup>Photonics Res. Ontario, OCE Inc., Canada, 3Inst. for Optical Sciences, Canada. Ultrafast-laser pulsetrain-burst processing (microsecond bursts at 100 MHz) as a method of fluence delivery affords special control of residual heat; we present the evolution of machined features, background science, and investigate mitigation of laser-induced damage.

#### JWD38

#### Improvement of Chirped Mirror Design for Femtosecond Pulse Compression, S.

tor Femtosecond Pulse Compression, S. O. Yakushev<sup>1</sup>, O. V. Shulika<sup>1</sup>, V. V. Lysak<sup>2</sup>, S. I. Petrov<sup>1</sup>, I. A. Sukhoivanov<sup>3</sup>; <sup>1</sup>Kharkov Natl. Univ. of Radio Electronics, Ukraine, <sup>2</sup>Gwangju Inst. of Science and Technology, Republic of Korea, <sup>3</sup>FIMEE, Univ. de Guanajuato, Mexico. We developed model for interaction of fs-pulse with chirped mirrors. Model possesses predictive capabilities. We found there are domains of stable and unstable compression under variation of layer number, which is unpredictable with present counterparts.

#### JWD39

Comparison of Three Methods to Measure the Coherence Length of a Low Coherence Source, Maximino L. Arroyo Carrasco, Marcela M. Méndez Otero, René O. Hernández Sánchez, Alma Arroyo Velez, Erwin Martí Panameño; FCFM BUAP, Mexico. We measure the coherence length of a Super Luminescent Diode with three different methods; its spectral profile, the visibility of an interference pattern and the photo-EMF effect. These permit us to compare the three techniques.

#### JWD40

Wigner Functions for Non-Paraxial Fields: Interfaces, Jonathan C. Petruccelli, Miguel A. Alonso; Inst. of Optics, Univ. of Rochester, USA. The transformation of the angle-impact Wigner function of nonparaxial fields upon refraction/reflection at interfaces between media is expressed as a series of operators. The resulting terms are examined for Gaussian Schell-model fields.

#### JWD41

Experimental Realization of the Adjustable Partially Coherent Bottle Beams, *Jixiong Pu, Meimei Dong; Huaqiao Univ.*, *China.* We report, to our knowledge, the first experimental realization of partially coherent bottle beams. It is shown that by controlling the coherence of the incident light we can generate the adjustable partially coherent bottle beams.

#### JWD42

A Sufficient Condition for Non-Negative Definiteness of Cross-Spectral Densities, Franco Gori, Massimo Santarsiero, *Riccardo Borghi; Univ. Roma Tre, Italy.* The choice of functions used as cross-spectral densities is restricted by the constraint of non-negative definiteness. A sufficient condition for ensuring satisfaction of the definiteness constraint is discussed and several examples of application are given.

## FiO/LS/OF&T/OPE 2006 Conference Program 135

## Joint

#### JWD • Joint Fi0/LS Poster Session II — Continued

#### JWD43

Coherence Momentum in Second-Order Vectorial Coherence Theory of Stationary Electromagnetic Fields, Wei Wang, Mitsuo Takeda; Univ. of Electro-Communications, Japan. In analog to the electromagnetic momentum, we introduce vector and tensor densities to the general coherence theory of vector electromagnetic fields, and present new conservation laws for the second-order correlation functions.

#### JWD44

Reflection and Transmission of Light Beams at a Curved Surfaces: Coherent States Approach, Nikolai I. Petrov; Samsung Electronics Co., Ltd., Russian Federation. Phase-space procedure based on coherent state representation is proposed for investigation of reflection and transmission of light at a curved dielectric boundary. Numerical simulations of beams reflection and transmission at various boundaries are carried out.

#### JWD45

Applying the Hilbert Phase Analysis to the Study of Atmospheric Turbulence Data, Carlos O. Font<sup>1,2</sup>, Mark Chang<sup>2</sup>, Charmaine Gilbreath<sup>1</sup>, Eun Olt<sup>2</sup>; <sup>1</sup>Freespace Photonics Communications Office, NRL, USA, <sup>2</sup>Univ. of Puerto Rico, USA, <sup>3</sup>Remote Sensing Div., NRL, USA. Hilbert Phase Analysis is a new technique that combined with the Hilbert-Huang Decomposition method allows analysis of a non-stationary data. We apply this method for the study of the  $C_n^2$  parameter and weather data.

#### JWD46

Efficient Mid-IR Generation in Reverse-Proton Exchanged Lithium Niobate Waveguides, Rositislav V. Roussev, Supriyo Sinha, Robert L. Byer, Martin M. Fejer; Stanford Univ., USA. We report on the design and fabrication of reverse-protonexchanged lithium niobate waveguides for difference-frequency generation of 3-4 micron radiation. 14 mW of single-frequency CW power was generated at 3.3 microns.

#### JWD47

Light Reflection Scattering Enhancement by Surface Waves at the Surface of a One Dimensional Photonic Crystal, Aldo S. Ramirez-Duverger, Raúl García-Llamas, Jorge Gaspar-Armenta; Dept. de Investigaciones en Fisica, Univ. de Sonora, Mexico. One-dimensional photonic crystal supporting a surface electromagnetic wave inside the first band gap, was developed to demonstrate experimentally that light scattering is enhanced when the incident light is in resonance with the surface wave.

#### JWD48

Sagnac Effect in Goedel's Universe, Endre Kajari', Reinhold Walser', Wolfgang P Schleich', Aldo Delgado'; 'Dept. of Quantum Physics, Univ. of Ulm, Germany, 'Dept. de Fisica, Univ. de Concepcion, Chile. We consider the Sagnac effect of counterpropagating light beams in the curved spacetime of Goedel's universe. Furthermore, we discuss how far it can be distinguished from a rotating frame in flat spacetime using Sagnac interferometry.

#### JWD49

Modeling Second Harmonic Generation and Parametric Excitation by a Bi-Frequency Pendulum, Boris Y. Zeldovich, Chris Atkins, Amanda Hughes; CREOL, College of Optics and Photonics, Univ. of Central Florida, USA. Second Harmonic Generation and Parametric Excitation require phase-matching, central symmetry violation, angular or other tuning of uniaxial crystal, seed for subharmonics etc. These difficult subjects are illustrated by a bi-frequency pendulum of special design.

#### JWD50

Plastic Optical Fiber with Inner Imperfections for Displacement Application, Jonathan Maryles, Zvi Weinberger, Aharon Kreysler, Anatoly Babchenko; Jerusalem College of Technology, Israel. The paper presents the latest experimental results for the displacement sensor based on innerside imperfected bent plastic optical fiber. The location of the imperfection area with maximum increase and decrease in sensor sensitivity is defined.

#### JWD51

Generalized Spatial Correlation and Speckle Analysis of Laser Speckle, Kaiqin Chu, Nicholas George; Inst. of Optics, Univ. of Rochester, USA. We calculate the correlation of a laser speckle field using the Rayleigh-Sommerfeld-Smythe integral formula. The nonparaxial formulas for speckle sizes are new and the other results are consistent with the well-known solutions in the literature[1,2].

#### OPTICS IN BIOLOGY AND MEDICINE POSTERS

#### JWD52

Selective Excitation of Fluorescent Proteins on the Basis of the Two-Photon Absorption Spectrum Measurement, Masahiro Tanaka<sup>1</sup>, Junii Tada<sup>1</sup>, Fumihiko Kannari<sup>1</sup>, Hirovuki Kawano<sup>2</sup>, Hideaki Mizuno<sup>2</sup>, Atsushi Miyawaki<sup>2</sup>, Akira Suda<sup>3</sup>, Katsumi Midorikawa<sup>3</sup>; <sup>1</sup>Keio Univ., Japan, <sup>2</sup>Lab for Cell Function Dynamics, Brain Science Inst., RIKEN, Japan, <sup>3</sup>Laser Technology Lab, RIKEN, Japan. Combining an ultra-broadband laser pulse and a fringe resolved autocorrelation scheme followed by Fourier transform analysis, we demonstrate measurement of the two-photon absorption spectra of fluorescent proteins to design optimal laser pulses for selective excitation.

#### JWD53

Measurement of Near-Field Femtosecond Light Pulses Enhanced by a Metal Probe by Autocorrelation, Yuri Terada, Koichi Tamura, Fumihiko Kannari; Keio Univ, Japan. We measured a fringeresolved autocorrelation waveform of near-field femtosecond light generated at a metal probe used in a reflection-type aperture-less scanning near-field optical microscopy for the first time.

#### JWD54

Holoprojection of Transmission Objects

Using a Diffractive Grating, Jose J. Lunazzi, Noemi I. R. Rivera; Campinas State Univ.-UNICAMP, Brazil. A transmission object is projected on a diffractive grating. An extended filament of a white light lamp is the only additional element necessary to form images with normal depth.

#### JWD55

Fluorescence Spectroscopy for Detection of Citrus Canker in Orange Plantation, Emery Lins<sup>1</sup>, José Belasque<sup>2</sup>, Maria C. Gasparoto<sup>2</sup>, Vanderlei S. Bagnato<sup>1</sup>, Luis G. Marcasa<sup>1</sup>; <sup>1</sup>Inst. de Fisica de São Carlos, Brazil, <sup>2</sup>Fundecitrus, Brazil. In this work, we investigate the use of induced fluorescence for the detection of Citrus Canker in orange plantations in Brazil. The spectrum allows us to detect the disease in a very early stage.

#### JWD56

Spatial-Spectral Holographic Interpretation of High Field NMR Imaging, Andrew J. Kiruluta; Harvard Univ, USA. The MR imaging equation can be derived from a 3D spatial-spectral holographic interpretation similar to that in quantum optics. It is shown that an NMR absorber can accomplish holographic characteristics such as storage and time-reversal.

#### JWD57

Determination of Local Optical Parameters of Turbid Media with Optical Fibers, Huafeng Ding, Jun Q. Lu, Cheng Chen, Gorden E. Downie, Xin-Hua Hu; East Carolina Univ, USA. A fiber based method has been developed to determine local optical parameters of  $\mu_a$ ,  $\mu_i$  and g of turbid samples and human tissues by comparing the probed light signals to the Monte Carlo simulation results.

## niques. JWD60

Crossed-Gratings Volume Hologram: Backward Reflection with High Angular and Spectral Selectivity, Chang Ching Tsai, Boris Y. Zeldovich, Leon Glebov, Steven Frederick; CREOL, College of Optics and Photonics, Univ. of Central Florida, USA. Reflection hologram is suggested with two volume gratings at 90° to each other and at 45° to the incident beam. Diffraction properties are calculated. High efficiency and unusually high angular selectivity are predicted.

**OPTICS IN INFORMATION** 

Spectral Transmission of Volume Bragg

Gratings: Influence of Uncompensated

Fresnel Reflections, Leon Glebov, Julien

Limeau, Sergiy Mokhov, Boris Y. Zeldovich;

CREOL, College of Optics and Photonics,

Univ. of Central Florida, USA. Spectral

profile of reflective Volume Bragg Grat-

ings is studied with account of interfer-

ence effects of Fresnel boundaries, par-

tially or completely uncoated. Small

boundary contributions diminish consid-

erably transmissivity in the region desig-

Extended Depth of Field: Axially Merg-

ing Foci, Jorge Ojeda-Castañeda<sup>1</sup>, A.

Sauceda-Carvajal<sup>2</sup>, J.e.a. Landgrave<sup>3</sup>;

<sup>1</sup>Univ. of the Americas, Mexico, <sup>2</sup>Ctr. de

Investigación en Micro y Nanotecnología,

Univ. Veracruzana, Mexico, 3Ctr. de

Investigaciones en Optica, Mexico. We

present a family of phase-only zone plates

with substructure rings. For extending the

depth of field, the foci are merged axially.

And the substructure rings follows se-

quences used in spread spectrum tech-

nated for 100% transmission.

SCIENCE POSTERS

JWD58

JWD59

## Joint

## JWD • Joint Fi0/LS Poster Session II — Continued

JWD70

#### JWD61

Angular Size Measurement: Noncoherent Talbot Images, P. Rodríguez-Montero<sup>1</sup>, Cristina M. Gómez-Sarabia<sup>2</sup>, Jorge Ojeda-Castañeda<sup>2</sup>; <sup>1</sup>INAOE, Mexico, <sup>2</sup>Univ. of the Americas, Mexico. We present a robust optical technique for evaluating the angular size of a source, by using a photoinduced electromotive force detector that measures the average visibility of the irradiance patterns at Talbot images.

#### JWD62

Performance of Computer Generated Volume Holograms Directly Written with a Femtosecond Laser, *Tim D. Gerke*, *Rafael Piestun; Dept. of Electrical Engineering, Univ. of Colorado at Boulder, USA.* We study the performance of computer generated volume holograms in terms of efficiency and angular and frequency selectivity. We demonstrate that the performance is on par with interferometrically written volume holograms.

#### JWD63

Binary Encoding and Nanotagging Using Plasmonic Core-Shell Nanoparticles, Divya Krishnan, Alessandro Salandrino, Nader Engheta; Univ. of Pennsylvania, USA. We present a frequencydomain binary encoding/tagging using a set of core-shell nanoparticles. The frequency content of signals from this set contains peaks corresponding to plasmonic resonances of particles and can be interpreted as binary digits.

#### JWD64

Pseudo-Fourier Modal Analysis on Dielectric Structures with Arbitrary Permittivity and Permeability Tensors, Hwi Kim, Seyoon Kim, Junghyun Park, Il-Min Lee, Byoungho Lee; Seoul Natl. Univ., Republic of Korea. Three-dimensional version of the recently proposed pseudo-Fourier modal analysis method for solving the Maxwell equations of dielectric structures with three-dimensional arbitrary permittivity and permeability tensors is described. Its parallel implementation is described for practical calculation.

#### JWD65

Electromagnetic Field for a Symmetric Biconvex Microlens with Arbitrary Illumination, John P. Barton; Univ. of Nebraska-Lincoln, USA. A spheroidal coordinate separation-of-variables solution is applied to theoretically investigate the focusing and imaging properties of a symmetric biconvex microlens. Calculations are performed for five, ten, and twenty wavelength diameter microlenses.

#### JWD66

Joint Spectral-Spatial Pattern Recognition and Target Segregation, Jian Fu<sup>1</sup>, John H. Caulfield<sup>2</sup>, Kaveh Heidary<sup>3</sup>; 'Computer Science Dept., Alabama A & M Univ, USA, <sup>2</sup>Alabama A & M Univ, USA, <sup>2</sup>Alabama A & M Univ, USA. Near metamers of patterns were sensed by a CCD camera and Artificially Colored to favor one over the others. This Artificially Colored scene was searched for targets of the desired color by Fourier correlation.

## JWD67

Alternative Coherent-Mode Representation of a Planar Source in Computational Imaging, Andrey S. Ostrovsky, Alexandre M. Zemliak, Mario V. Rodriguez Solis, Paulo C. Romero Soria; Univ. Autonoma de Puebla, Mexico. The alternative coherent-mode representation of a planar source with unknown cross-spectral density is defined from the results of radiometric measurements. The example of such a representation of the Lambertian source is given.

#### JWD68

Surface-Strain-Induced Second-Harmonic Generation in Silicon, Tatyana V. Dolgova, Vladimir O. Bessonov, Anton I. Maidykovsky, Oleg A. Aktsipetrov; Moscow State Univ., Russian Federation. The contribution of the buried Si-SiO<sub>2</sub> interface strain to second-harmonic generation (SHG) is observed and isolated clearly from internal electric-field-induced SHG by applying external deformation of specific geometry to (100) crystalline silicon plate.

#### JWD69

Optical Realization of Bio-Inspired Spiking Neurons in SrS:Eu<sup>2+</sup>,Sm<sup>3+</sup> Thin Film, Ramin Pashaie, Nabil Farhat; Univ. of Pennsylvania, USA. An infrared stimulable electron trapping material combined with suitable optical bi-stability is considered as a medium for optical realization of the stylized Hodgkin-Huxley model of the biological neuron. Parallelism between these two dynamics is discussed.

Optical Quantum Computing on Base of Photon Echo Effect, Elena V. Melnitchenko, Edward A. Manykin; MEPhI (State Univ.), Russian Federation. Application of photon-echo (PE) effect for optical quantum computation is considered. We show that architecture of a PE-based laser device is appropriate for quantum computation. One-way quantum computational scheme is chosen as quantum computer architecture.

#### JWD71

Implementation of Boolean Logic by an Optics-Inspired Architecture, Joseph Shamir', James Hardy'; 'Technion, Israel, 'Idaho State Univ, USA. We present a general architecture for accomplishing Boolean logic in optics. The architecture represents a new approach to doing logic designed from the ground up to be implemented in optics.

#### JWD72

Non-Diffracting Random Intensity Patterns, Jeffrey A. Davis, Don M. Cottrell, Julia M. Craven; San Diego State Univ., USA. We report a new type of non-diffracting random intensity pattern that does not change with propagation. Theory and experimental results are shown where we encode the generating pattern onto a phase-only liquid crystal display.

#### JWD73

Improved 405-nm Diode-Pumped Downconversion Entanglement Source, Michael E. Goggin<sup>1,2</sup>, Nicholas A. Peters<sup>2</sup>, Julio T. Barreiro<sup>2</sup>, Joseph Yasi<sup>2</sup>, Radhika Rangarajan<sup>2</sup>, Paul G. Kwiat<sup>2</sup>; <sup>1</sup>Tuman State Univ, USA, <sup>2</sup>Univ. of Illinois at Urbana-Champaign, USA. We show that a temporal precompensation scheme similar to the one used for pulsed pumps improves the tangle of cw diode sources utilizing two-crystal type-I spontaneous parametric downconversion.

#### JWD74

Large Alphabet Quantum Key Distribution, John Howell, Irfan Ali Khan, Curtis Broadbent; Univ. of Rochester, USA. A large alphabet quantum cryptosystem will be presented. Instead of using qubits having two states we have generated secure keys having well over 100 states. This significantly increases information throughput without changing the transmission rate.

#### JWD75

Shadow Vision Enhancement Using Polarization Imaging, Shih-Schön Lin<sup>1</sup>, Konstantin M. Yenelyanov<sup>1</sup>, Edward N. Pugh Jr.<sup>2</sup>, Nader Engheta<sup>1</sup>; <sup>1</sup>Electrical and Systems Engineering Dept., Univ. of Pennsylvania, USA, <sup>2</sup>F. M. Kirby Ctr. for Molecular Ophthalmology and Inst. of Neurological Sciences, Univ. of Pennsylvania, USA. Shadow is omnipresent in natural scenes. Conventional imaging methodologies are less effective in detecting features in shadow regions. Polarization imaging exploits another dimension of light that increases detection sensitivity in shadow and reveals hidden features.

#### **PHOTONICS POSTERS**

JWD76

S-Band Distributed Raman Amplification over 100 km Fiber Span, Fausto H. Mizutani, Jair Fiúza, Samuel Iglesias, Maria A. G. Martinez; Univ. Presbiteriana Mackenzie, Brazil. The feasibility of 70nm Raman distributed amplification in the Sband, with 25 dB on-off gain and ripple smaller than 3dB, over 100km fiber span is numerically demonstrated using fiber measured and properly estimated physical parameters.

#### JWD77

Modeling Parallel Anti-Symmetric Waveguide Bragg Gratings Using Modified Rouard's Method, Jose M. Castro, David F. Geraghty; Univ. of Arizona, USA. Optical devices based on the anti-symmetric grating were already demonstrated for WDM and OCDMA. We present a simple modeling tool for the design of these gratings. Novel gratings structures and applications are proposed.

#### JWD78

MEMS Based Optical Limiter, Jed Khoury<sup>1</sup>, Charles L. Woods<sup>1</sup>, Bahareh Hajisaeed<sup>2</sup>, Sandip K, Sengupta<sup>2</sup>, William D. Goodhue<sup>3</sup>, John Kierstead<sup>4</sup>; <sup>1</sup>AFRL / SNHC, Hanscom Air Force Base, USA, <sup>2</sup>Electrical and Computer Engineering Dept., Univ. of Massachusetts at Lowell, USA, 3Physics Dept., Univ. of Massachusetts at Lowell, USA, <sup>4</sup>Solid State Scientific Corp., USA. In this paper we demonstrate the design of a MEMS-deformable-mirror based optical limiter which deflects parabolicaly. Conversion of membrane deflection into intensity is described. The operating theory of this optical limiter device has been developed.

#### JWD79

Nanoapertures Near Field Properties and Conditions for the Nanoparticles Optical Trapping, Juan M. Merlo, Erwin A. Martí Panameño, Maximino L. Arroyo Carrasco; Benemerita Univ. Autonoma de Puebla, Mexico. Based on Bethe's complete Green function, we found an analytic expression for the diffracted field produced by a circular nanoaperture. The normalized intensity and the optical forces properties in the near field regime are discussed.

## 137

## Joint

#### JWD • Joint Fi0/LS Poster Session II — Continued

JWD90

#### JWD80

Perturbation Theory of Dispersion-Managed Solitons, Mário F. Ferreira, Mayra Sousa; Dept. of Physics, Univ. of Aveiro, Portugal. The adiabatic evolution equations of the dispersion-managed pulse parameters under perturbations are obtained, considering an arbitrary pulse profile. The effects of several perturbations, such as the amplifier noise, higherorder dispersion, and nonlinear interaction, are analyzed.

#### JWD81

Slow Light Near Two Absorbing Rb Resonances, *Byan Camacho, Michael Pack, John Howell; Univ. of Rochester, USA.* We consider group delay and broadening using two strongly absorbing resonances. Large pulse bandwidths and large group delays with small broadening are achieved. We report up to 50 pulse delays with 40% broadening.

#### JWD82

A Simple Method to Fabricate 45° Polymer Micro-Mirrors For Three-Dimensional Board-Level Optical Interconnects, Fengtao Wang, Fuhan Liu, Ali Adibi; School of Electrical and Computer Engineering, Georgian Tech, USA. We introduce a simple method to fabricate polymer optical waveguides with integrated 45° micro-mirrors by improved photolithography on printed circuit boards (PCBs). Critical mirror properties of angle, surface quality, and coupling efficiency are characterized experimentally.

#### JWD83

Free-Space Optical Interconnects Using a Single Volume Holographic Element, Fengtao Wang, Chaoray Hsieh, Omid Momtahan, Arash Karbaschi, Fuhan Liu, Ali Adibi, School of Electrical and Computer Engineering, Georgia Tech, USA. We demonstrate an 8-channel free-space optical interconnect system using a single volume holographic element recorded in photopolymer. Important system performances, such as cross-talk, misalignment tolerances, and link efficiency, are characterized both theoretically and experimentally.

#### JWD84

Variation of the Magnitude and Phase of the Recorded Complex Refraction Index along Waves Propagation in Sillenites, Isabel Casar<sup>1</sup>, Fernando Magana<sup>1</sup>, Jose Murillo<sup>2</sup>, Rurik Farias<sup>2</sup>, Arturo Zuñiga<sup>3</sup>; <sup>1</sup>Inst. de Física, Univ. Nacional Autónoma de Mexico, Mexico, <sup>2</sup>Ctr. de Investigación en Materiales Avanzados, Mexico, <sup>3</sup>Escuela Superiou de Física y Matemáticas, Inst. Politécnico Nacional, Mexico. We calculated the complex recorded refraction index taking into account optical activity, absorption, birefringence, polarization angles, external d. c. field and the non-uniformity of the grating along sample thickness. A strong variation was found.

#### JWD85

A New 3D Time Domain Full-Band Method Using Orthogonal Edge Basis Functions for Photonics Applications, Marcos S. Gonçalves, Hugo E. Hernandez-Figueroa, Aldário C. Bordonalli; Univ. of Campinas - Unicamp, Brazil. A new timedomain numerical approach for 3D-vectorial wave equation solutions is presented. The algorithm uses finite element discretization and a new set of orthogonal edge basis functions to describe pulse propagation in optical waveguides.

#### JWD86

High Power Tunable CW Raman Fiber Laser, Erik Bélanger, Martin Bernier, Dominic Faucher, Réal Vallée; Univ. Laval, Canada. This paper presents a tunable Raman fiber laser over 15nm (1135-1150nm) delivering over 8W of Stokes power.

#### JWD87

Effect of Higher Order Dispersion on Optical Bistability in Presence of Cubic-Quintic Nonlinearity, Samudra Roy, Shyamal Bhadra; Central Glass and Ceramic Res. Inst., India. Adopting variational approach the effect of defocusing quintic nonlinearity on pulse width is examined with numerical verification. Novel parametric effect of dispersion on minimum critical width of solitons and its bistable regime is predicted analytically.

#### JWD88

Single-Mode Low-Loss Chalcogenide Glass Photonic Components for Mid-Infrared Operations, Nicolas Ho, Mark C. Phillips, Hong Qiao, Paul J. Allen, Kannan Krishnaswami, Brian J. Riley, Tanya L. Myers, Norman C. Anheier; Pacific Northwest Natl. Lab, USA. We report the fabrication of photonics components designed for mid-infrared quantum cascade lasers based on photodarkening of thin-film chalcogenide glasses. We measure propagation losses of 0.5 dB/cm for singlemode waveguides and demonstrate evanescent wave couplers.

#### JWD89

Multi-Stage Parametric Amplification, Anup Pandey, Joseph Haus, Peter Powers; Electro-Optics Program, Univ. of Dayton, USA. A numerical simulation using split step method is done on optical parametric down conversion cascaded crystal system to compare the efficiencies from both stages. The M<sup>2</sup> values for output idler are found to be 1.01.

#### Diode Pumped 500mJ 500Hz 10ns All-Solid-State Green MOPA System, Chun Tang, Qingsong Gao, Lixin Tong, Zhen Cai, Xiaolin Chen, Deyong Wu, Bin Wei, Bo Tu, Kai Zhang; Inst. of Applied Electronics, China. A diode pumped Nd:YAG MOPA system with 1.27J pulse energy, 2.3 timesdiffraction limits at 500Hz was presented. With a type II phase-matched KTP crystal 500mJ green light is obtained with beam quality of 4.8.

## QUANTUM ELECTRONICS POSTERS

#### JWD91

Optical Cluster State Generation without Number Resolving Photon Detectors, Mark M. Wilde', Federico Spedalieri<sup>2</sup>, Jonathan P. Dowling<sup>14</sup>, Hwang Lee', <sup>1</sup>Univ. of Southern California, USA, <sup>2</sup>Univ. of California at Los Angeles, USA, <sup>3</sup>Louisiana State Univ., USA, <sup>4</sup>Inst. for Quantum Studies, Dept. of Physics, Texas A&M Univ., USA. We propose a controlled phase gate for linear optical quantum computing without using photon detectors that are photon number resolving. If the dark count probability is low, we can reliably generate optical cluster states.

#### JWD92

Distance Dependence of Entanglement of Two Quantum Dots, A. Pérez-Leija', Javier Sánchez-Mondragón', Adalberto Alejo-Molina', Celso Vásquez-Ordoñez', M. Lopez-Medina', Daniel May-Arrioja'; 'Photonics and Optical Physics Lab, Optics Dept. INAOE, Mexico, <sup>2</sup>College of Optics and Photonics, Univ. of Central Florida, USA. The distance dependence of entanglement of two Quantum Dots as a possible source of entangled photons. We model by a harmonic oscillator and therefore the coupling of the Two QDs as a double harmonic oscillator.

#### JWD93

Occupied and Unoccupied States of Clean Stepped Cu(775) Surfaces, Mehmet B. Yilmaz', Kevin Knox', Nader Zaki', Shancai Wang', Jerry I. Dadap', Richard M. Osgood', Tonica Valla<sup>2</sup>, Peter D. Johnson<sup>2</sup>; <sup>1</sup>Columbia Univ, USA, <sup>2</sup>Brookhaven Natl. Lab, USA. We report angle-resolved photoemission measurements of occupied and unoccupied states of clean stepped Cu(775) surfaces using tunable synchrotron and ultrafast femtosecond laser sources.

#### JWD94

Nonlinear Effective Susceptibility for a Kerr-Quadratic Composite, Árgel Vergara Betancourt<sup>1</sup>, Erwin A. Marti Panameño<sup>2</sup>, Maximino Arroyo Carrasco<sup>2</sup>; <sup>1</sup>Inst. Tecnológico de Zacapoaxtlas, Mexico, <sup>2</sup>Benemerita Univ. Autonoma de Puebla, Mexico. Here we present a closed expression for the effective nonlinear susceptibility of a layered composite, conformed by two materials of different nonlinear properties: quadratic and cubic. The main optical properties of the composite are discussed.

#### JWD95

Broadband Optical Parametric Amplification in a Periodically Poled LiNbO<sub>3</sub> Crystal by ps-Pulse Pump, Oc-Yeub Jeon, Min-Ji Jin, Hwan-Hong Lim, Byoung-Joo Kim, Myoungsik Cha; Pusan Natl. Univ., Republic of Korea. We report broadband optical parametric amplification in a single periodically poled LiNbO<sub>3</sub> crystal pumped by a 35 ps pulse at a fixed wavelength of 870 nm.

#### JWD96

Spectroscopic and Energy Transfer Properties of Rare Earth Doped Sc<sub>2</sub>O<sub>3</sub> Transparent Ceramics, Voicu Lupe<sup>i1</sup>, Aurelia Lupe<sup>i1</sup>, Cristina Gheorghe<sup>i</sup>, Akio Ikesue<sup>2</sup>; <sup>1</sup>Inst. of Atomic Physics, Romania, <sup>2</sup>Poly-Techno Co. Ltd., Japan. Spectroscopic investigation of rare earth (Tm, Pr, Er, Ho) doped Sc<sub>2</sub>O<sub>3</sub> ceramics shows that the spectroscopic properties are similar to single crystals and the short ion-ion distances enable efficient energy transfer and various sensitisation schemes.

#### JWD97

Optical Pumping and EIT in the  $55_{12} \rightarrow 5P_{1/2} \rightarrow 5G_{1/2}$  transitions in Rb, Yanting Zhao, Adrian Perez Galvan, Luis A. Orozco; Univ. of Maryland, College Park, USA. The D<sub>1</sub> line absorption increases and shows EIT in rubidium with resonant two step excitation  $(55_{1/2} \rightarrow 5P_{1/2} \rightarrow 6S_{1/2})$ . A model including optical pumping/ depumping reproduces the observations.

#### JWD98

Testing Complementarity with Quantum Entangled Photons, Sean J. Bentley; Adelphi Univ., USA. Entangled photons are used to explore complementarity, with one sent through a double-slit without direct observation and the second used to indirectly determine the which-slit information of the first photon.

#### JWD99

Spectrum of Two-Photon Absorption in InSb, Peter Olszak, Claudiu M. Cirloganu, Scott Webster, David J. Hagan, Eric W. Van Stryland; College of Optics and Photonics, CREOL and FPCE, Univ. of Central Florida, USA. The spectrum of two-photon absorption in undoped InSb is measured by temperature dependent transmittance studies using a nanosecond CO<sub>2</sub> laser and by pump-probe and Z-scan methods using tunable infrared picosec-

ond and femtosecond sources.

## Joint

#### JWD • Joint FiO/LS Poster Session II — Continued

JWD110

#### LASER SCIENCE POSTERS

#### JWD100

Spectroscopic Method for Determining the Strain Configuration in Semiconductor Optoelectronic Devices and Structures, Mark L. Biermann; Eastern Kentucky Univ., USA. The ratio of heavyhole to light-hole interband transition energy shifts as a function of strain can be used to determine the strain configuration of semiconductor devices or structures for a wide range of strains.

#### JWD101

Terahertz Time-Domain Spectroscopy Technique for Characterizing GaN Thin Film, Tsong-Ru Tsai', Shi-Jie Chen', Chih-Fu Chang', Tai-Yuan Lin', Cheng-Chung Chi'; <sup>1</sup>Inst. of Optoelectronic Sciences, Natl. Taiwan Ocean Univ., Taiwan, <sup>2</sup>Dept. of Physics and Materials Science Ctr., Natl. Tsing Hua Univ., Taiwan. The optical constants and complex conductivities of the GaN film for frequencies ranging from 0.2 to 2.5 THz are obtained using THz timedomain spectroscopy. The results correspond well with the Kohlrausch stretched exponential model.

#### JWD102

Terahertz Time-Domain Spectroscopy Technique for Characterizing Ytterbium-Doped Yttrium Aluminum Garnet Crystals, Tsong-Ru Tsai<sup>1</sup>, Chih-Fu Chang<sup>1</sup>, Shi-Jie Chen<sup>1</sup>, Hai-Pang Chiang<sup>1</sup>, Masahiko Tani<sup>2</sup>, Mariko Yamaguchi<sup>2</sup>, Hisashi Sumikura<sup>2</sup>, Yuan-Fan Chen<sup>3</sup>, Wan-Sun Tse<sup>3</sup>; <sup>1</sup>Inst. of Optoelectronic Sciences, Natl. Taiwan Ocean Univ., Taiwan, <sup>2</sup>Inst. of Laser Engineering, Osaka Univ., Japan, <sup>3</sup>Inst. of Physics, Academia Sinica, Taiwan, Terahertz time-domain spectroscopy has been employed to measure the optical constants of ytterbium-doped yttrium aluminum garnet crystals for frequencies ranging from 0.2 to 1.8 THz.

## JWD103

Elastic Light Scattering and Nanostructures in Barium Sodium Niobate Crystals, Svetlana V. Ivanova; P.N. Lebedev Physical Inst. RAS, Russian Federation. It was studied correlation between the temperature behavior of elastic light scattering by BSN crystals under illumination by laser beam and results of structural investigations by means X-ray and electron microscope in works [1, 2].

#### JWD104

Ultrafast Electronic Gruneisen Parameter at Non-Equilibrium Distributions, Jincheng Wang, Jian Wu, Chunlei Guo; Inst. of Optics, Univ. of Rochester, USA. A temperature dependent expression for electronic Gruneisen parameter  $\gamma_c$  is proposed to accurately account for the hot electron contribution in driving acoustic phonons in electron-lattice non-equilibrium distribution in Ag film excited by femtosecond laser pulses.

#### JWD105

Electrical Measurement of Quantum Interference Population Control in a Semiconductor, Jared K. Wahlstrand, Ryan P. Smith, Jessica A. Pipis, Peter A. Roos, Steven T. Cundiff; JILA, USA. We present the results of an electrical measurement of carrier population control via quantum interference between oneand two-photon absorption in (111) oriented bulk GaAs. Our results match with the theory and previous all-optical experiments.

#### JWD106

A Single Photon Source Based on SiV Centers in Diamond, Chunlang Wang<sup>1</sup>, Asli Ugur<sup>1</sup>, Vladimir Chernyshev<sup>2</sup>, Jan Meijer<sup>3</sup>, Harald Weinfurter<sup>1,3</sup>, <sup>1</sup>Dept. für Physik, LMU Munich, Germany, <sup>2</sup>Experimental Physik III, Ruhr Univ. Bochum, Germany, <sup>3</sup>Max-Planck-Inst. für Quantenoptik, Germany. Single SiV color centers are fabricated in diamond by ion implantation and detected means confocal microscopy. Antibunching of the fluorescence is demonstrated. Through nitrogen doping the quantum efficiency of single photon generation can be enhanced.

#### JWD107

Microscopic Model of Reflection and Refraction, Mathew J. Berg, Christopher M. Sorensen, Amit Chakrabarti; Kansas State Univ, USA. Reflection and refraction of light from a planar interface is a canonical problem in optics. This work examines reflection and refraction from a microscopic perspective by modeling the optical medium as an array of dipoles.

#### JWD108

Fast Light in the High Gain Limit of a Brillouin Laser, Radha K. Pattnaik, Jean Toulouse; Lehigh Univ., USA. We observe an increase in the cavity mode separation of a Brillouin laser with increasing pump power. This is shown to be a manifestation of fast light in the high gain limit (depleted pump).

#### JWD109

Remarks on the Wave-Particle Duality, Jerzy Ciosek; Inst. of Electron Technology, Poland. Problem of the wave-particle duality for photon has been analysed. Electron-waves of the screen in slit experiments were considered. The point spots were interpreted as pure wave effect of photon- and electron-waves reactions.

Exact Quantum Simulations of Ionization and Coulomb Explosion of Small Rare-Gas Clusters with Time Dependent Diffusion Monte Carlo Method, Matt K. Kalinski; Utah State Univ, USA. We show the exact quantum simulations of the ionization and Coulomb explosion of small rare-gas clusters using the Time Dependent Quantum Diffusion Monte Carlo method. We calculate the ion charge distribution and the cluster size.

#### JWD111

Third-Order Susceptibility of Colloid Containing Tetrafenil-Ciclopentadinona and Silver Nanoparticles, Luis A. Gómez, Márcia M. D. Gomes de Brito, Cid B. de Araújo, Glauco S. Maciel, Antonio M. de Brito Silva, Wagner E. da Silva, André Galembeck, Severino Alves Junior; Univ. Federal de Pernambuco, Brazil. The nonlinear behavior of tetrafenil-ciclopentadinona in a solution containing silver nanoparticles was investigated at 532nm. The z-scan technique was applied and the results were analized using the Maxwell-Garnett approach.

#### JWD112

Polarization-Based Characterization of Laser Thermal Treatment on Biological Tissue, Félix Fanjul-Vélez<sup>1</sup>, David Pereda-Cubián<sup>1</sup>, Jose L. Arce-Diego<sup>1</sup>, Omar Ormachea<sup>2</sup>, Oleg G. Romanov<sup>2</sup>, Alexei L. Tolstik<sup>2</sup>; <sup>1</sup>Univ. of Cantabria, Spain, <sup>2</sup>Belarusian State Univ., Belarus. The field of biomedical optics is promising in medical praxis. The study of laser thermal treatment and polarization-based characterization of tissue under it can be utilized in the correction of certain disorders with good results.

#### JWD113

Nonclassical Interferometry with a Single-Photon Interferometer, Enrique J. Galvez, Mehul Malik, Bradford Melius; Colgate Univ., USA. We present experiments that use quantum-state correlations between polarization-entangled photon pairs to specify the phase and amplitude of an interference pattern by actions on the photon that does not go through the interferometer.

#### JWD114

A Double Well Lattice for Dynamically Manipulating Pairs of Cold Atoms, *Jennifer Sebby-Strabley, Marco Anderlini, Ben Brown, Patricia Lee, William D. Phillips, James V. Porto; NIST, USA.* We describe the design and implementation of a double-well optical lattice suitable for isolating and manipulating individual pairs of atoms. This lattice will be used to test controlled atom motion and controlled two-qubit gates.

#### JWD115

Entanglement in a Linear Array of Atoms Coupled to a Multimode Field, Ardrew R. Jacobs, James P. Clemens; Miami Univ., USA. We consider entanglement between atoms in a linear array undergoing emission into a multimode electromagnetic field. The entanglement is characterized by means of the von Neumann entropy for different bipartite splits among the atoms.

#### JWD116

Toward Direct Frequency Comb Spectroscopy in Helium: Proposed Measurements and Experimental Progress, D. E. Procyk<sup>1</sup>, M. Bellos<sup>1</sup>, E. E. Eyler<sup>1</sup>, M. C. Stowe<sup>2</sup>, R. J. Jone<sup>2</sup>, K. D. Moll<sup>2</sup>, M. J. Thorpe<sup>3</sup>, J. Ye<sup>2</sup>; <sup>1</sup>Univ. of Connecticut, USA, <sup>2</sup>JILA, NIST, and Univ. of Colorado, USA. We describe progress toward precision measurements in helium by direct use of a phase-stabilized frequency comb, including numerical calculations of estimated signal sizes and lineshapes, and experimental work on a bichromaticforce slower for metastable helium.

#### JWD117

Two-Photon Optics: Imaging below the Diffraction Limit, Daniel Schlenk<sup>1</sup>, Harald Weinfurter<sup>1,2</sup>; <sup>1</sup>Dept. für Physik, Germany, <sup>2</sup>Max-Planck-Inst. für Quantenoptik, Germany. Imaging properties of an optical system are limited by the wave nature of light. Entangled photons allow an improvement in resolution. We show an experimental realisation using entangled photons from a Spontaneous Parametric Downconversion source.

#### JWD118

Measuring the Electronic Transport Properties of Si Wafers with Laser-Induced Free-Carrier Dynamics, Xiren Zhang, Bincheng Li, Yudong Zhang; Inst. of Optiss and Electronics, China. The carrier lifetime, carrier diffusivity and front surface recombination velocity of a Si wafer are simultaneously and unambiguously determined by laterally resolved modulated free-carrier absorption technique and multi-parameter fitting.

#### JWD119

CW All-Optical Quadruple Resonance Spectroscopy and Transition Dipole Measurements of Sodium Dimer, Ergin H. Ahmed, Peng Qi, Marjatta Lyyra; Temple Univ, USA. We report CW alloptical quadruple resonance excitation experiment with all excitations steps driven coherently by a combination of four tunable lasers. This excitation technique is very general allowing access to transitions at large internuclear distance.

#### JWD120

Observation of Large Optical Forces in Modulated Light, X. Miao<sup>1</sup>, T. Lu<sup>2</sup>, E. Wertz<sup>2</sup>, M. G. Cohen<sup>1</sup>, Harold Metcalf<sup>2</sup>; <sup>1</sup>SUNY Stony Brook, USA,<sup>2</sup>Computational Science Ctr., Brookhaven Natl. Lab, USA, <sup>3</sup>Univ. of Paris VII, France. We have observed huge optical forces caused by multiple repetitions of adiabatic rapid passage sweeps with counterpropagating light beams that coherently exchange of momentum between atoms and the light field. It exceeds 10X radiative force.



## Joint

#### JWD • Joint Fi0/LS Poster Session II — Continued

JWD130

#### JWD121

Control of Ultracold Collisions with Frequency-Chirped Light, M. J. Wright', J. A. Pechkis', J. L. Carini', C. E. Rogers IIF', P. L. Gould'; 'Inst. für Experimentalphysik, Univ. Innsbruck, Austria, 'Physics Dept, Univ. of Connecticut, USA. We report on ultracold collision experilight. The collision rate is measured through trap loss. We also present our recent progress towards producing the frequency-chirp through phase modulation of the laser light.

#### JWD122

Efficient Rydberg Excitation of He with STIRAP, S-H. Lee<sup>1</sup>, A. Vernaleken<sup>2</sup>, K. Cho<sup>1</sup>, J. Kaufman<sup>1</sup>, O. Kritsun<sup>3</sup>, Harold Metcalf<sup>2</sup>; <sup>1</sup>Stony Brook Univ., USA, <sup>2</sup>Univ. of Wuerzburg, Germany, <sup>3</sup>AMD Corp., USA. The ~100% efficiency of STIRAP is used to produce Rydberg He atoms in a slightly supersonic beam. We focus the atoms with a hexapole electrostatic lens and calibrate the Rabi frequency with the Autler-Townes effect.

#### JWD123

Design and Analysis of Ultrashort Femtosecond Laser Preamplifier and Main Amplifier, Ersin Dogan, Sinan Bilikmen, Sevi Ince, Elif Yurdanur, Pinar Yilmaz, Pinar Demir; METU, Turkey. The backbones of ultrashort laser amplifiers are discussed in the concept of design for efficiency and free abberation. Pulse propagation and best mirror-crystal position are simulated to optimize the amplifiers.

#### JWD124

Multi-Pass Preamplifier with Regenerative Pulse Shaping, Lan-Sheng Yang', Ping-Hsun Lin', Yen-Cheng Ho', Jyhpyng Wang', Szu-yuan Chen', Jium-Yuan Lin'; 'Inst. of Atomic and Molecular Sciences, Academia Sinica, Taiwan, <sup>3</sup>Dept. of Physics, Natl. Chung Cheng Univ, Taiwan. A multi-pass preamplifier with regenerative pulse shaping using pellicles was demonstrated. By tuning the angles of the pellicles the strong red shifting in the spectra of this and subsequent amplifiers can be compensated.

#### JWD125

Pulse Width Effect on Rb<sub>2</sub> Predissociation by Negatively Chirped Femtosecond Laser Pulses, Yan Xiao, Ju Gao, J. Gary Eden; Lab for Optical Physics and Engineering, Dept. of Electrical and Computer Engineering, Univ. of Illinois at Urbana-Champaign, USA. The effect of laser pulse width on Rb, predissociation is probed. The relative yields of Rb excited state fragments with different pulse widths are compared experimentally. Reproducible dissociation channels are observed.

#### JWD126

Blue-Light Induced Red Absorption in LiTaO<sub>3</sub> Waveguides Using Ultrashort Laser Pulses, Andrew J. Carson<sup>1</sup>, Charles C. Barnes<sup>1</sup>, Matthew E. Anderson<sup>2</sup>; <sup>1</sup>Del Mar Photonics, Inc., USA, <sup>2</sup>Dept. of Physics, San Diego State Univ., USA. Blue light induced red absorption (BLIRA) was investigated using ultrashort pump-probe experiments in LiTaO<sub>3</sub> waveguides. BLIRA time and intensity dependence measurements were compared to a stretched-exponential model that is the basis for current BLIRA theory.

#### JWD127

Non-Classicality of Resonance Fluorescence by Conditional Homodyne Detection, Hector M. Castro-Beltran, Eric R. Marquina-Cruz; Univ. Autonoma del Estado de Morelos, Mexico. We study amplitude-intensity correlations of the fluorescence of the weak and strong transitions of a V-type three-level atom. The weak transition has asymmetric fluctuations and violates classical inequalities by orders of magnitude.

#### JWD128

Controlling of the Group Velocity Using Third-Order Nonlinearity, Qiguang Yangi<sup>2</sup>, Jae Tae Seo<sup>1</sup>, Na Xu<sup>2</sup>, Bagher Tabibi<sup>2</sup>, SeongMin Ma<sup>1</sup>, Huitian Wang<sup>2</sup>, S. S. Jung<sup>3</sup>, M. Namkung<sup>1</sup>, <sup>1</sup>Hampton Univ, USA, <sup>2</sup>Natl. Lab of Solid State Microstructures and Dept. of Physics, Nanjing Univ, China, <sup>2</sup>Korea Res. Inst. of Standards and Science, Republic of Korea, <sup>4</sup>Astrochemistry Branch, NASA Goddard Space Flight Ctr., USA. Third-order nonlinearity of optical material has been found to be very useful for group velocity controlling. The velocity of a pulse may be changed by tuning its intensity or using an extra CW pump.

#### **JWD129**

Generation of Bessel-Gauss Beams by Means of Computed-Generated Holograms for Bessel Beams, Marcela M. Méndez Otero<sup>1</sup>, Gregorio C. Martínez Jiménez<sup>1</sup>, Maximino L. Arroyo Carrasco<sup>1</sup>, Marcelo D. Iturbe Castillo<sup>2</sup>, Erwin A. Martí Panameňo<sup>2</sup>; <sup>1</sup>FCFM BUAP, Mexico, Ve show the generation of a Bessel-Gauss beam with a Bessel computer-generated hologram illuminated with a Gaussian intensity distribution. The parameters of the generated beam depend of the wave front of the illumination.

Digital Coherent Lightwave Communication System Using Fiber Optic and Adaptive Photodetectors, José A. Palma-Vargas, Juan Castillo-Mixcóatl, Georgina Beltrán-Pérez, Severino Muñoz-Aguirre; Benemérita Univ. Autónoma de Puebla, Mexico. In this work a digital coherent lightwave communication system is used to transmit information using RS232 protocol. The system was made with fiber optic and adaptive photodetectors to compensate the fluctuations in polarization and phase.

#### JWD131

Synchronization Dynamics in Chaotic Diode Lasers with Rotated Optical Feedback and Injection, David W. Sukow<sup>1</sup>, Guinevere Burner<sup>1</sup>, Taylor McLachlan<sup>1</sup>, John Miller<sup>1</sup>, Jake Amonette<sup>1</sup>, Athanasios Garrielides<sup>2</sup>; <sup>1</sup>Washington and Lee Univ, USA, <sup>2</sup>AFRL, USA. Experimental and theoretical investigations into a chaotic system of diode lasers with polarizationrotated optical feedback and injection demonstrate multiple synchronization solutions. The role of parameter mismatch is also considered.

#### JWD132

The Excess Supermode Noise in a Detuned Phase Modulated Harmonic Mode-Locking Laser, Shiquan Yang, Xiaoyi Bao; Dept. of Physics, Univ. of Ottawa, Canada. The excess supermode noise was found in the transition from FM laser oscillation to phase mode-locking in a phase modulated harmonic mode-locking laser. The results are explained by Floquet analysis of the laser equations.

#### JWD133

Concentration Effects and Highly Efficient Laser Emission in Diode Laser Pumped Nd:YAG Crystals, Voicu Lupei, Nicolaie Pavel; Inst. of Atomic Physics, Romania. Continuous-wave laser slope efficiency in range of 0.8 is reported with diode laser pumping at 885 nm in the emitting level of 1.1 and 2.5at.%Nd:YAG crystals, the most concentrated crystal showing also good pump absorption.

#### **JWD134**

Multiwavelength Erbium-Doped Fiber Ring Laser Thermally-Tunable, Georgina Beltrán-Pérez, Isaac Huixtlaca-Cuatecatl, Juan Castillo Mixcoatl; FCFM-BUAP, Mexico. We propose the wavelength change of a laser of ring cavity, using a filter tunable based on the interferometer of Sagnac with a section of birefringence fiber which response to variations of temperature.

#### JWD135

A Water Flow-Meter Using a Fiber Laser and Bragg Gratings, Manuel Durán-Sánchez, Georgina Beltrán-Pérez, Juan Castillo Mixcóatl, Severino Muñoz Aguirre; FCFM-BUAP, Mexico. In this work we present a monitoring system to measure the water flux into tubing. The experimental setup uses an optical fiber laser sensor which is constituted by two Bragg grating used like a mirrors. NOTES

Highland A	Highland B	Highland C	Highland D	Highland E	Highland F
Joint			Frontiers in Optics		
1:30 p.m.–3:15 p.m. JWE • Atoms in Strong and Ultrastrong Fields I Presider to Be Announced	1:30 p.m.–3:15 p.m. FWM • Microstructures and Waveguides Martin T. Hill; Eindhoven Univ. of Technology, Netherlands., Presider	1:30 p.m.–3:15 p.m. FWN • Computational Imaging IV Presider to Be Announced	1:30 p.m.–3:15 p.m. FWO • Silicon and III-V Based Optoelectronics for Optical Interconnects I David Plant; McGill Univ., Canada., Presider	1:30 p.m.–3:00 p.m. FWP • Advances in Macroscopic Optical Imaging I Presider to Be Announced	1:30 p.m.–3:15 p.m. FWQ • Quantum Optics in Micro- and Nanostructures II Michael Vasilyev; Univ. of Tex at Arlington, USA, Presider
WE1 • 1:30 p.m. Invited Strong-Field In-Plane Triple Ionization: Model Atom Time-Dependence, Joseph Eberly, Phay J. Ho; Univ. of Rochester, USA. Non-sequential triple ionization (NSTI) of atoms is calculated classically and shown in video format as an ultrashort multi-dimensional rescattering sequence in a linearly polarized 8-cycle 780nm la- ser pulse. Momentum data are compared with experiment.	FWM1 • 1:30 p.m. Fabrication and Characterization of Air-Trench Waveguide Beam Splitters in Perfluorocyclobutyl Polymers, Nazli Rahmanian <sup>1</sup> , Seunghyun Kim <sup>2</sup> , Gregory P. Nordin <sup>2</sup> ; <sup>1</sup> Univ. of Alabama in Huntsville, USA, <sup>2</sup> Electrical and Computer Engineer- ing, Brigham Young Univ., USA. We report fabrication and characterization of small- area air-trench waveguide splitters in perfluorocyclobutyl polymers. An ICP/ RIE anisotropic, high aspect ratio etch is developed using CO/O2 chemistry to fab- ricate air-trenches, preventing excessive widening with stress relief method.	FWN1 • 1:30 p.m. Invited Recent Results of Integrated Sensing and Processing Using a Programmable Imaging Sensor, Abhijit Mahalanobis, Robert Muise; Lockheed-Martin, USA. We present a study of ISP using a hyper- spectralspectral camera which allows spa- tial resolution of the data to be varied in addition to selecting spectral bands that enable the detection of targets in back- ground clutter.	FW01 • 1:30 p.m. Invited Photonics in Computing: Interconnects and Beyond, Sadik Esener, Pengyue Wen; Univ. of California at San Diego, USA. With the advent of VCSELs, optical in- terconnects became pratical for machine- to-machine communication and are pen- etrating inside the machine. This presentation will review the progress made so far to assess future directions for photonics in computing.	<b>FWP1 • 1:30 p.m.</b> Cancer Detection Using a Novel Con- trast Mechanism via Infrared Transillu- mination, Sanhita Dixit, Kenneth T. Kotz, Theresamai Le, Khalid Amin, Gregory W. Faris; SRI Intl., USA. We present a novel differential near infrared transillumina- tion imaging modality using inspiratory contrast agents as a possible route to spe- cific imaging of tumors. The advantages and possible pitfalls in whole animal im- aging are presented.	FWQ1 • 1:30 p.m. Invited Light Scattering with Entangled P tons, J. P. Woerdman, A. Aiello, G. Puer D. Voigt; Univ. Leiden, Netherlands. study experimentally the scattering polarization-entangled twin photons a large variety of inhomogeneous me The scattered twin photons are gener in a mixed state which shows a surp ingly universal behavior.
	FWM2 • 1:45 p.m. Laser Writable Azobenzene Functional- ized Polymer for Waveguide Fabrica- tion, Zhiqiang Liu <sup>1</sup> , Namkhun Srisanit <sup>1</sup> , Pengfei Wi <sup>2</sup> , Michael R. Wang <sup>2</sup> ; <sup>1</sup> Univ. of Miami, USA, <sup>2</sup> New Span Opto-Technology Inc., USA. We report on laser-writing waveguides fabrication on an azobenzene polymer film. Intensity dependent mate- rial response and waveguide formation mechanism are discussed. Visible laser writing resulted in low-loss polarization independent optical waveguides at 1550 nm wavelength.			FWP2 • 1:45 p.m. Invited Diffuse Optical Imaging in Scattering Media with Highly Contrasted Absorp- tion Coefficients: Application to Small Animal Imaging, Philippe Rizo <sup>1</sup> , Jean- Marc Dinten <sup>1</sup> , Philippe Pelitö <sup>1</sup> , Jean- Luc Coll <sup>2</sup> , Anabela Da Silva <sup>1</sup> , Lionel Herve <sup>1</sup> , Jerome Boutet <sup>1</sup> , Michel Berger <sup>1</sup> , Anne Koenig <sup>1</sup> , Véronique Josserand <sup>3</sup> , <sup>1</sup> CEA-DRT- Léti , France, <sup>1</sup> Inserm U578, France, <sup>2</sup> ANIMAGE, France. Fluorescence tomog- raphy of highly contrasted media requires to built and to take into account a precise description of the attenuation map provides new opportunities to handle complex ac- quisition geometries.	

Highland G	Highland H	Highland J	Highland K	Hyatt Grand Ballroom E/F	Hyatt Regency Ballroom A/B
Frontiers in Optics	Laser Science	Joint	Laser Science	OF&T	OPE
1:30 p.m.–3:15 p.m. FWR • General Optical Design and Instrumentation II Nicholas George; Univ. of Rochester, USA, Presider	1:30 p.m.–3:15 p.m. LWF • Quantum Measurement and Control J. M. Geremia; Univ. of New Mexico, USA, Presider	1:30 p.m.–3:00 p.m. JWF • Novel Microscopies for Medicine and Biology I Xingde Li; Univ. of Washington, USA, Presider	1:30 p.m.–3:15 p.m. LWG • Quantum Optics in Photonic Materials II Azriel Z. Genack; Dept. of Physics, Queens College of the City Univ. of New York, USA, Presider	1:30 p.m.–3:15 p.m. OFWC • Testing I Toru Yoshizawa; Tokyo Univ of Agriculture and Technology, Japan., Presider	
<b>FWR1 • 1:30 p.m. Invited</b> <b>High Luminance Optical Film with Im- proved Cosmetic Appearance</b> , <i>Junwon</i> <i>Lee, Stephen Meissner, Ronald Sudol;</i> <i>Eastman Kodak Co., USA.</i> This paper pre- sents an optical film for enhancing head- on luminance through light-redirecting structures with a variable pitch. The op- tical film has an improved light-collimat- ing microstructure that redirects light more effectively, resulting in higher head- on luminance.	<b>LWF1 • 1:30 p.m. Invited</b> Efficient Quantum State Estimation by Continuous Weak Measurement and Dynamic Control, Andrew Silberfarb <sup>1</sup> , Greg A. Smith <sup>2</sup> , Ivan H. Deutsch <sup>1</sup> , Poul S. Jessen <sup>2</sup> ; 'Univ. of New Mexico, USA, <sup>2</sup> Univ. of Arizona, USA. We present a procedure for reconstructing the full quantum state of an individual spin based upon an en- semble continuous measurement. We present a demonstration of this procedure using a laser probe of ultracold cesium atoms.	JWF1 • 1:30 p.m. Invited Far-Field Fluorescence Microscopy at the Macromolecular Scale, Stefan W. Hell, Katrin Willig, Michael Hofmann, Christian Eggeling, Volker Westphal; Max Planck Inst. for Biophysical Chemistry, Germany. Since its discovery by Abbe in 1873, the microscopy diffraction barrier has received a lot of attention. We discuss the principle of fundamentally breaking the diffraction barrier through reversible saturable optical (fluorescence) transi- tions (RESOLFT).	<b>LWG1 • 1:30 p.m. Invited</b> Quantum and Nonlinear Optics with Few Photons: New Perspectives in Sol- ids and Gases, <i>Gershon Kurizki; Dept. of</i> <i>Chemical Physics, Weizmann Inst. of Sci-</i> <i>ence, Israel.</i> Periodic structures with reso- nant dopants allow giantly enhanced cross-coupling between ultraweak pulses within photonic band gaps, subject to self- induced or electromagnetically-induced ansparency. These features may lead to novel quantum optical applications.	<b>OFWC1 • 1:30 p.m.</b> Invited Advanced Metrology Tools Applied for Lithography Optics Fabrication and Testing, Masaru Ohtsuka; Canon, Inc., Japan. Low to mid spatial frequency roughness of lens surfaces is one of key quality issues for projection optics of li- thography tools. Advanced metrology in- struments for this spatial frequency roughness measurement are applied to optics fabrication.	
NOTES					

Highland A	Highland B	Highland C	Highland D	Highland E	Highland F
Joint			Frontiers in Optics		
JWE • Atoms in Strong and Ultrastrong Fields I— Continued	FWM • Microstructures and Waveguides— Continued	FWN • Computational Imaging IV—Continued	FWO • Silicon and III-V Based Optoelectronics for Optical Interconnects I— Continued	FWP • Advances in Macroscopic Optical Imaging I—Continued	FWQ • Quantum Optics in Micro- and Nanostructures II— Continued
JWE2 • 2:00 p.m. Invited Rescattering across Shells and into Ul- tra-Strong Fields, S. Palaniyappan, I. Ghebregziabher, A. DiChiara, J. MacDonald, Barry Walker; Univ. of Dela- ware, USA. Multielectron, nonsequential ionization has been measured up to Xe <sup>11+</sup> . The data shows rescattering collisions at 10 <sup>16</sup> W/cm <sup>2</sup> to 10 <sup>17</sup> W/cm <sup>2</sup> and across elec- tron shells. A rescattering deflection pa- rameter predicts the change from the strong to ultrastrong field.	<b>FWM3 • 2:00 p.m.</b> Group Index in Highly Compact Silicon Bends and Rings, <i>Shijun Xiao, Minghao</i> <i>Qi; Purdue Univ., USA.</i> We discuss a simple method to analyze group index with regard to various cross-sectional di- mensions in highly compact (radius ~ 2 microns) silicon-on-insulator bends and rings.	<b>FWN2 • 2:00 p.m.</b> Optical Architectures for Compressive Imaging, Mark A. Neifeld, Jun Ke; Univ. of Arizona, USA. We compare three opti- cal architectures for compressive imaging. We quantify each in terms of photon effi- ciency and image quality. We find that the pipeline architecture offers the highest performance in the presence of measure- ment noise.	FW02 • 2:00 p.m. A Semi-Analytical Simulation Model for Capacitor Based E-O Modulators, Jidong Zhang <sup>1</sup> , Mikhail Haurylau <sup>1</sup> , Hui Chen <sup>1</sup> , Guoqing Chen <sup>1</sup> , Nicholas A. Nelson <sup>1</sup> , David H. Albonesi <sup>2</sup> , Eby G. Friedman <sup>1</sup> , Philippe M. Fauchet <sup>1</sup> ; <sup>1</sup> Uni <sup>1</sup> , of Rochester, USA, <sup>2</sup> Cornell Univ, USA. We introduce a semi- analytical model of capacitor-based electro-optical modulators. By applying this model, the performance dependence on the primary device parameters can be analyzed and a set of design rules has been developed.		FWQ2 • 2:00 p.m. Invited Cavity QED with N-V Centers in Dia- mond, Charles Santori', David Fattal', Sean M. Spillane', Marco Fiorentino', Raymond G. Beausoleil', James R. Rabeau², Paolo Olivero², Andrew D. Greentree², Martin Draganski', Patrick Reicharł', Brant C. Gibson², Sergey Rubanov², David N. Jamieson², Steven Prawer², 'Hevlett- Packard Labs, USA, <sup>2</sup> Univ. of Melbourne, Australia, <sup>3</sup> RMIT Univ, Australia. Nitro- gen-vacancy centers in diamond can pro- vide a Lambda-type energy level structure with long-lived ground-state spin coher- ence. This talk reports progress toward demonstration of EIT in a single center coupled to an optical cavity.
	<b>FWM4 • 2:15 p.m.</b> Super-High N.A. Microscopic GRIN Lens for Coupling into Nanophotonics Waveguides, <i>Yingyan Huang<sup>1</sup></i> , Seng-Tiong Ho <sup>1</sup> , Jing Ma <sup>2</sup> ; <sup>1</sup> EECS Dept., USA, <sup>2</sup> OptoNet, USA. A miniature integrated graded-refractive index lens with ultra- high numerical aperture of NA>1.5 can be realized using two alternating nano layers of materials with high index con- trast. Efficient coupling into nano- waveguide can be achieved.	FWN3 • 2:15 p.m. A Single Pixel Camera Based on White- Noise Compressed Sensing, Dharmpal Takhar, Jason Laska, Dror Baron, Michael Wakin, Marco F. Duarte, Shriram Sarvotham, Richard Baraniuk, Kevin Kelly; Rice Univ, USA. We design a camera by combining a micromirror-array with a single optical sensor and exploiting com- pressed sensing based on projections with white-noise basis. A practical image/video camera is developed based on this con- cept and realized.	FW03 • 2:15 p.m. Electro-Static Damange Mechanisms in Surface Emitting Laser Arrays, Casimer M. DeCusatis, Robert Atkins; IBM, USA. We describe a latent failure mechanism for vertical cavity laser arrays. Electro- static damage creates a nucleation point for dark line defects, which migrate un- der applied voltage. Random array ele- ments fail after 30-40 days of operation.	FWP3 • 2:15 p.m. Refractive Index of Rat Mammary Tu- mor Tissue, Adam M. Zysk, Eric J. Chaney, Stephen A. Boppart; Univ. of Illinois at Urbana-Champaign, USA. Breast optical property studies have been conducted, yielding data for macroscopic and micro- scopic optical imaging. Absent, however, are investigations of breast tissue refrac- tive indices. We present measurements of rat mammary tumor, adipose, and stro- mal tissues.	
JWE3 • 2:30 p.m. Invited Correlated Electron Dynamics in In- tense Fields, Zengxiu Zhao, Thomas Brabec; Univ. of Ottawa, Canada. Multi- electron phenomena in intense laser fields combine two of the most difficult prob- lems of theoretical physics, which are many-body effects and non-perturbative dynamics. I will review experimental work and theoretical avenues to tackle this problem.	FWM5 • 2:30 p.m. Soliton Fission and Continuum Genera- tion in Silicon Waveguides, Lianghong Yin, Qiang Lin, Govind P. Agrawal, Univ. of Rochester, USA. We study the propaga- tion of ultrashort pulses in dispersion- tailored silicon waveguides and demon- strate the possibility of soliton fission and continuum generation in such devices.	FWN4 • 2:30 p.m. The Effects of Analog Micro-Mirror Ar- rays in an Adaptive Flat Computational Imaging Sensor Architecture, Vikrant R. Bhakta, Marc P. Christensen; Southern Methodist Univ., USA. An adaptive com- putational imaging system utilizing ana- log micro-mirror arrays at the pupil of an imaging sensor is discussed. The effects of the analog micro-mirror arrays are in- vestigated. Analysis, simulation and ex- perimental results are presented.	FW04 • 2:30 p.m. Invited CMOS Photonics™ Technology: En- abling Optical Interconnect, Cary Gunn; Luxtera, USA. No abstract available.	FWP4 • 2:30 p.m. Invited In vivo Applications of Diffuse Optical Imaging and Spectroscopy, Sergio Fantini', Angelo Sassaroli', Yunjie Tong', Ning Liu', Debbie Chen', Yang Yu', Jeffrey M. Martin', Peter R. Bergethon', Perry F. Renshaw', Blaise deB. Frederick'; 'Tufts Univ., USA, 'Boston Univ. School of Medi- cine, USA, 'McLean Hospital, USA. This contribution reviews some of the con- cepts of diffuse optical imaging and spec- troscopy of tissue, and presents some <i>in</i> vivo applications to the human breast (optical mammography) and brain (func- tional near-infrared imaging).	FWQ3 • 2:30 p.m. Effects of Local Plasmon Resonance In- homogeneity on Surface Enhanced Mo- lecular Fluorescence, Zhenjia Wang, Lewis J. Rothberg; Univ. of Rochester, USA. Surface plasmons in silver nanostructured surfaces dramatically enhance the photo- luminescence of adsorbed terbium-con- taining organic complexes. Wide varia- tions in emission spectra show that the surface plasmons have a wide spectral dis- tribution varying significantly with loca- tion.

Wednesday October 11

Highland G	Highland H	Highland J	Highland K	Hyatt Grand Ballroom E/F	Hyatt Regency Ballroom A/B
Frontiers in Optics	Laser Science	Joint	Laser Science	OF&T	OPE
FWR • General Optical Design and Instrumentation II— Continued	LWF • Quantum Measurement and Control—Continued	JWF • Novel Microscopies for Medicine and Biology I—Continued	LWG • Quantum Optics in Photonic Materials II— Continued	OFWC • Testing I— Continued	2:00 p.m3:45 p.m. OPWC • Current Injection and Organic Thin Film Transistors Presider to Be Announced
<b>FWR2 • 2:00 p.m.</b> <b>Automated Zoom Lens Design</b> , <i>Sergey G.</i> <i>Menabde; Bauman Moscow State Techni-</i> <i>cal Univ, Russian Federation.</i> Method of uutomated zoom lens' design with zero hird order aberrations is described. This nethod allows to get lots of system varia- ions with compensated aberrations us- ng eccentricities and to pick out variants for further optimization.	<b>LWF2 • 2:00 p.m.</b> Invited Discrimination between Optical Coher- ent States via a Closed-Loop Quantum Measurement, J. M. Geremia; Univ. of New Mexico, USA. I will describe progress toward implementing optical quantum state discrimination at the minimum quantum error probability via a closed- loop quantum measurement. The proce- dure highlights the enabling role of continuous feedback in quantum infor- mation theoretic procedures.	JWF2 • 2:00 p.m. Invited Pushing the Sensitivity Limit of CARS Microscopy, Conor L. Evans, X. Sunney Xie; Harvard Univ., USA. CARS Micros- copy is a powerful technique capable of rapid chemically-selective imaging in vivo. In this report, we will show recent work on Frequency Modulated CARS (FM-CARS) to push the sensitivity limit of CARS imaging.	LWG2 • 2:00 p.m. Invited Quantum Optics and Quantum Infor- mation Processing with Photonic Crys- tal Devices, Jelena Vuckovic, Dirk Englund, Hatice Altug, Ilya Fushman, Andrei Faraon, Edo Waks; Edward L. Ginzton Lab, Stanford Univ., USA. We have demon- strated classical and quantum informa- tion processing devices enabled by strong light-matter interaction in photonic crys- tals, including quantum dot-photonic crystal single photon source, ultrafast photonic crystal nanocavity laser, and small quantum network on chip.	<b>OFWC2 • 2:00 p.m.</b> Recent Advances in Subaperture Stitch- ing Interferometry, Paul E. Murphy, Greg W. Forbes, Jon F. Fleig, Dragisha Miladinovic, Gary DeVries, Stephen O'Donohue; QED Technology, USA. It is well known that stitching can boost the aperture capability. Stitching can also improve the accuracy, lateral resolution, and testable aspheric departure. We dem- onstrate these improvements on our subaperture stitching interferometer (SSI*).	OPWC1 • 2:00 p.m. Invited Vapor and Solution Deposited Organic Thin Film Transistors, Ton Jackson; Pennsylvania State Univ., USA. Organic thin film transistor (OTFT) device per- formance rivals or exceeds that of a-Si:H devices. For device and system use, OTFTs must demonstrate the uniformity, repro- ducibility, reliability, and integration with other devices needed for practical appli- cations.
<b>FWR3 • 2:15 p.m.</b> Description of Light Focusing by a Lens Using Vector Diffraction Theory, Shekhar Guha <sup>1</sup> , Glen D. Gillen <sup>2</sup> ; <sup>1</sup> AFRL, USA, <sup>2</sup> Anteon Corp., USA. For a plane vave incident on a spherical lens at nor- nal incidence, the field distributions in he focal region are calculated using vec- or diffraction theory showing the effects of aberration.				<b>OFWC3 • 2:15 p.m.</b> Optimization of Basis Functions for Aperture Shifting Interferometric Test- ing, Peng Su, Jim H. Burge; Univ. of Arizona, USA. Aperture shifting interfero- metric testing uses multiple meas- urements with the interferometer aper- ture shifted to different positions and orientations. This paper discusses the optimal selection of basis functions to provide a robust solution using minimal computational resources.	
WR4 • 2:30 p.m. mprovement of Photon Propagation in .ong Scintillating Optical Fibers for stroparticle Physics, David H. Kaplan <sup>1</sup> , V. R. Binns <sup>2</sup> , P. Hink <sup>3</sup> , A. J. Davis <sup>1</sup> ; 'South- rn Illinois Univ. Edwardsville, USA, Washington Univ. in St. Louis, USA, <sup>3</sup> Burle ndustries, USA, <sup>4</sup> Caltech, USA. Scintillat- ng optical fibers produce photons upon raversal by charged particles. A model for inderstanding improvements we have bserved in photon propagation in long cintillating fiber detector elements for stroparticle physics and experimental esults are presented.	LWF3 • 2:30 p.m. Programmable Discrimination of Quantum States and Operators via Op- timized Measurements and Their Opti- cal Implementation, Janos A. Bergou; Dept. of Physics and Astronomy, CUNY Hunter College, USA. The problem of op- erator/gate testing in quantum informa- tion is closely related to that of discrimi- nating between unknown quantum states. We present generalized measurements and their linear optical implementations that accomplish this task optimally.	JWF3 • 2:30 p.m. Hyper-Raman Spectroscopy of Organic Chromophores, Anne M. Kelley, Lian C. T. Shoute; Univ. of California at Merced, USA. Conjugated organic chromophores with large first hyperpolarizabilities ex- hibit strong two-photon-resonant hyper- Raman scattering. The resonance Raman and hyper-Raman spectra and excitation profiles together provide structural and energetic information about overlapping electronic transitions in these molecules.	<b>LWG3 • 2:30 p.m. Invited</b> Controlled Photon Generation in Struc- tred Nonlinear Optical Materials, <i>M. G.</i> <i>Raymer; Univ. of Oregon, USA.</i> When single- or pair-photon packets are created by spontaneous wave mixing, their prop- erties are determined by the dispersive properties of the devices used. By spatially modulating the refractive index, desirable properties can be achieved.	<b>OFWC4 • 2:30 p.m.</b> Improving Radius Measurements on a Commercial Interferometer, Angela D. Davies <sup>1,2</sup> , Tony L. Schmitz <sup>2</sup> , Neil Gardner <sup>1</sup> , Kate M. Medicus <sup>1</sup> , Matthew L. Vaughn <sup>1</sup> ; <sup>1</sup> Univ. of North Carolina at Charlotte, USA, <sup>2</sup> Univ. of Florida, USA. We have applied a mathematical error motion compensa- tion technique to improve radius mea- surements on a commercial instrument and removed a 0.14% bias from the mea- sured radius value. The method uses a homogeneous transformation matrix for- malism.	OPWC2 • 2:30 p.m. Invited Interfacial Effects in Organic Thin-Film Transistors, Thokchom B. Singh', Pinar Senkarabacack', Philip Stadler', Helmut Neugebauer', Niyazi Serdar Saricifici', James Grote'; 'Linz Inst. of Organic Solar Cells (LIOS), Austria, 'AFRL, USA. We employed attenuated total reflection Fou- rier transform infrared spectroscopy (ATR FTIR) and dielectric spectroscopy to investigate this the interface properties of OFETS. The chemical structure of ma- terials determine the properties like hystheresis and ambipolar transport.

FiO/LS/OF&T/OPE 2006 Conference Program 145

Highland A	Highland B	Highland C	Highland D	Highland E	Highland F
Joint			Frontiers in Optics		
JWE • Atoms in Strong and Ultrastrong Fields I— Continued	FWM • Microstructures and Waveguides— Continued	FWN • Computational Imaging IV—Continued	FWO • Silicon and III-V Based Optoelectronics for Optical Interconnects I— Continued		FWQ • Quantum Optics in Micro- and Nanostructures II— Continued
	<b>FWM6 • 2:45 p.m.</b> 8x8 Wavelength Reconfigurable Photo- nic Switch Using Thermally Tuned Mi- cro-Ring Resonators Fabricated on Sili- con Substrate, Han-Yong Ng <sup>1</sup> , Michael R. Wang <sup>1</sup> , Xuan Wang <sup>2</sup> , Jose Martinez <sup>2</sup> , Roberto R. Panepucci <sup>2</sup> , Daquu Li <sup>2</sup> , <sup>1</sup> Univ, of Miami, USA, <sup>2</sup> Florida Intl. Univ, USA, <sup>3</sup> New Span Opto-Technology Inc, USA. An 8x8 wavelength reconfigurable photonic switch is described using micro-ring reso- nators fabricated on silicon substrate. Switch channels are routed by indepen- dent thermo-optic tuning of resonators with local heaters. Device fabrication and characterization are presented.	FWN5 • 2:45 p.m. A Cramér-Rao Lower Bound Analysis of Noise Reduction Limits in Blind Deconvolution for Zernike-Based Point- Spread-Function Estimation with the Use of a Support Constraint, Charles L. Matson, Alim Haji; AFRL, USA. We show in an algorithm-independent way that Zernike-based blind deconvolution of at- mospherically-blurred images produces higher quality estimates of an object and the blurring PSFs than does pixel-based PSF estimation.			<b>FWQ4 • 2:45 p.m.</b> Tapered Coupling of a Photonic Mol- ecule Comprising Two Microsphere La- sers, Sile Nic Chormaic <sup>1,2</sup> , Danny O'Shea <sup>1,2</sup> , Jonathan Ward <sup>1,2</sup> , Brian Shortt <sup>1,2</sup> ; <sup>1</sup> Cork Inst. of Technology, Ireland, <sup>2</sup> Tyndall Natl. Inst., Ireland. We present initial results obtained when two erbium/ytterbium co- doped phosphate spherical micro- resonators are coupled using a tapered optical fiber. Evanescent field coupling between the spheres has been achieved and the spectral characterisation is pre- sented.
JWE4 • 3:00 p.m. Strong-Field Pair Production: A Struc- ture of Wave Packets and the Electron- Positron Entanglement (Correlations), <i>Mikhail Fedoroy; General Physics Inst.,</i> <i>Russian Tederation.</i> We investigate a struc- ture of the bipartite electron-positron wave function arising in the process of multiphoton pair production. To evalu- ate the degree of electron-positron cor- relations (entanglement) we calculate and analyze the Schmidt number K.	FWM7 • 3:00 p.m. Porous Silicon Waveguides for Biosensing Applications, Guoguang Rong', Ali Najmaie', John E. Sipe', Sharon M. Weiss'; 'Vanderbilt Univ., USA, <sup>2</sup> Univ. of Toronto, Canada. Porous silicon waveguides are designed and fabricated to achieve well-defined resonances suit- able for high sensitivity biosensing. Two coupling schemes are investigated based on fabrication, measurement complexity, coupling losses, resonance quality, and DNA detection sensitivity.	FWN6 • 3:00 p.m. Ultra-Thin Multi-Aperture LWIR Imag- ers, Mohan Shankar', Rebecca Willett', Nikos Pitsianis', David Brady', Timothy Schulz', Bob Gibbons <sup>3</sup> , Bob Te Kolste', James Carriere', Caihua Chen'; 'Duke Univ., USA, 'Aichigan Technological Univ., USA, 'Raytheon Company, USA, 'Digital Optics Corp., USA, <sup>5</sup> Univ. of Delaware, USA. We design and implement an ultra- thin IWIR camera by replacing the con- ventional lens system with a micro-lens array. The resulting low resolution images can be used to reconstruct a high resolu- tion image by post processing.	FW05 • 3:00 p.m. Tolerance Analysis of PCB-Integrated Optical Interconnects, <i>Nina Hendrickx</i> <sup>4</sup> , <i>Jürgen Van Erps</i> <sup>2</sup> , <i>Hugo Thienpont</i> <sup>3</sup> , <i>Peter Van Daele</i> <sup>1</sup> ; <sup>1</sup> <i>Ghent Univ., Belgium,</i> <sup>2</sup> <i>Vrije</i> <i>Univ. Brussel, Belgium.</i> The alignment tol- erances between the different building blocks of an optical interconnection are studied both numerically and experimen- tally. Laser ablation is used for the struc- turing of polymer optical layers integrated on a printed circuit board.		FWQ5 • 3:00 p.m. Integrated Optics Technology for Ion Trap Based Large-Scale Quantum Infor- mation Processors, Jungsang Kim, Changsoon Kim, Caleb W. Knoernschild, Bin Liu, Kyle S. McKay: Duke Univ, USA. Realizing ion trap based large-scale quan- tum information processor requires in- tegrated optics technologies. We design and characterize basic optical beam steer- ing system using micromirrors as a first step towards constructing high-quality functional integrated optics.

3:15 p.m.–3:45 p.m. Coffee Break, Empire Hall 3:15 p.m.–3:45 p.m. Coffee Break, Hyatt Grand Ballroom G

Highland G	Highland H	Highland J	Highland K	Hyatt Grand Ballroom E/F	Hyatt Regency Ballroom A/B
Frontiers in Optics	Laser Science	Joint	Laser Science	OF&T	OPE
FWR • General Optical Design and Instrumentation II— Continued	LWF • Quantum Measurement and Control—Continued	JWF • Novel Microscopies for Medicine and Biology I—Continued	LWG • Quantum Optics in Photonic Materials II— Continued	OFWC • Testing I— Continued	OPWC • Current Injection and Organic Thin Film Transistors—Continued
FWR5 • 2:45 p.m. High Resolution—Extended Depth of Field Imaging, Eyal Ben-Eliezer, Emanuel Marom, Naim Konforti, Leah Bar, Nahum Kiryati; Tel Aviv Univ., Israel. A pupil phase mask, designed for incoherently il- luminated scenes, allows imaging with significantly increased depth of field, while maintaining acceptable resolution and color preservation. Color and con- trast of the resulting images may be en- hanced digitally.	LWF4 • 2:45 p.m. Photon Burst Detection of Multi-Level Atoms in Cavity QED, Rebecca Olson, Mathew L. Terraciano, Luis A. Orozco; Univ. of Maryland at College Park, USA. We present a new, fast method for observ- ing individual atoms inside cavity QED system in the intermediately coupled re- gime, using light fluoresced into a cavity mode that is orthogonal to the driving mode.	JWF4 • 2:45 p.m. Making Use of Rejected Light - Im- proved Imaging with Multi-Channel Detection in Confocal and 4Pi Micros- copy, Brynmor J. Davis, William C. Karl, Anna K. Swan, M. Selim Unlu, Bennett B. Goldberg: Boston Univ., USA. Light usu- ally discarded in a microscope can be col- lected in additional channels and used to reduce noise sensitivity. Optimal Fourier- domain processing is used to construct a single superior image from the multi- channel image set.		<b>OFWC5 • 2:45 p.m.</b> Mini-Fizeau Interferometer for Curva- ture Sensing in the NIST Geometry Mea- suring Machine, Quandou Wang, Ulf Griesmann, NIST, USA. We describe the design of a miniature Fizeau interferom- eter, which is intended to be an accurate curvature sensor for the NIST Geometry Measuring Machine (GEMM), which is used to measure aspheric and free form surfaces.	
FWR6 • 3:00 p.m. Experimental Study of the Magneto- optical Faraday Rotation Spectra in Some Aromatic Liquids, Shukhrat Egamov; Sanarkand State Univ., Uzbekistan. The magnetooptical proper- ties of benzene, nitrobenzene, o-toluidine, o-anisidine, m-chloraniline and o- chloraniline were studied using Faraday effect measurements. Experimental re- sults of Faraday rotation as a function of wavelength between 1.8 - 3.65 eV were obtained.	<b>LWF5 • 3:00 p.m.</b> Generation of Narrowband Twin Beams for Atomic Manipulation, <i>Vincent Boyer'</i> , <i>Colin McCormick'</i> , <i>Ennio Arimondo'</i> , <i>Kevin Jones<sup>12</sup></i> , <i>Paul Lett'</i> ; <sup>1</sup> <i>NIST</i> , USA, <sup>2</sup> <i>Wil-</i> <i>liams College</i> , USA. We have demon- strated 3dB relative intensity squeezing from a non-degenerate four-wave mixing scheme in hot atomic rubidium vapor. The generated twin beams are nar- rowband and are suitable for atomic ma- nipulation.		LWG4 • 3:00 p.m. Photon-Number Distribution of Photo- nic Crystal Nanolasers, Hyun-Ju Chang, Se-Heon Kim, Soon-Hong Kwon, Yong-Hee Lee; Korea Advanced Inst. of Science and Technology, Republic of Korea. We have performed the photocount measurement using a photonic crystal nanolaser hav- ing a high spontaneous emission factor at communication wavelengths. For com- parison purpose, the photon-number dis- tribution of the single-mode DFB laser diode is also measured.	<b>OFWC6 • 3:00 p.m.</b> Uncertainty Analysis on the Absolute Thickness of a Cavity Using Wavelength Shifting Interferometry, Amit R. Suratkar, Angela A. Davies; Univ. of North Carolina at Charlotte, USA. Wavelength shifting interferometry is implemented to determine the absolute thickness of a cav- ity. We propose to perform a general un- certainty analysis on the thickness of a Zerodur block and determine the major contributors towards uncertainty.	OPWC3 • 3:00 p.m. Invited Nestigation of Charge-Injection Bar- riers in Finished PLEDs by Means of Non-Invasive Optical Probing, Franco Cacialli', T. M. Brown <sup>2</sup> , Vladimir Badrozic'; 'Univ. College London, UK, <sup>2</sup> Univ. of Rome, Italy. We have used electroabsorption measurements as non- invasive probes of the built-in potential of polymer light-emitting diodes precious experimental information on the alteration of the polymer/electrode inter- facial energy level line-up. <b>DWC4 • 3:30 p.m.</b> <b>Bettonic Structure and Dynamics in Thin, Ordered Pentacene Films</b> , Stefan Lochbrunner', Henning Marciniak', Tobias Bitkau', Martin Huth <sup>2</sup> , Stefan Schiefer, Bert Nicke <sup>2</sup> ; 'Lehrstuhl für BioMolekulare Optik, Germany, <sup>2</sup> Dept. für Physik und CeNS, Ludwig-Maximilians-Univ., Ger- ments show that electronic excitations in pentacene films can be described with a band model considering two Davidov components while migration between the
		1.–3:45 p.m. Coffee Break, Er 5 p.m. Coffee Break, Hyatt Gr			microcrystalline grains is quite slow.

Wednesday October 11

FiO/LS/OF&T/OPE 2006 Conference Program

## Highland A

## Highland B

Highland C

3:45 p.m.-5:45 p.m.

Corp., USA, Presider

Imaging V

**FWT** • Computational

Ravindra A. Athale; MITRE

FWT1 • 3:45 p.m. Invited

3-D Nanophotonics for Computational

Imaging, George Barbastathis; MIT, USA.

We present recent developments in the

theoretical understanding and manufac-

turing/assembly processes for three-di-

mensional nanophotonics. Applications

include computational imagers with ul-

tra-thin form factors, optical intercon-

nects, and materials characterization.

## Highland D

Frontiers in Optics

3:45 p.m.-5:30 p.m.

FWU • Silicon and III-V

**Optical Interconnects II** 

USA, Presider

abstract available.

Michal Lipson; Cornell Univ.,

FWU1 • 3:45 p.m. Invited

Silicon Microphotonics: Technology El-

ements and the Roadmap to Implemen-

tation, Lionel Kimerling; MIT, USA. No

**Based Optoelectronics for** 

Highland E

## Highland F

## Joint

3:45 p.m.–5:30 p.m. JWG • Atoms in Strong and Ultrastrong Fields II Enam Chowdhury; Ohio State Univ., USA, Presider

JWG1 • 3:45 p.m. Invited

Relativistic Optics: A New Approach to Attosecond Physics, Gerard Mourou; Univ. of Michigan, USA. No abstract available.

## FWS1 • 3:45 p.m.

3:45 p.m.-5:30 p.m.

**Photonic Structures** 

FWS • Slow Light and

Presider to Be Announced

Slowing Down of Solitons by Intrapulse Raman Scattering in Fibers with Frequency Cut-Off, Alex Yulin, Dmitry Skryabin; Univ. of Bath, UK. A method for transforming fast solitons into slow ones in band-gap fibers with modal cut-off is proposed. The approach is based on deceleration of solitons by intrapulse Raman scattering and allows working with femtosecond pulses.

#### **FWS2** • 4:00 p.m. Slow Light in Resonant Raman Systems

for High-Speed Applications, Dong Sun, P.C. Ku; Univ. of Michigan, USA. We propose a novel slow light scheme using resonant Raman system. Slow down factor of 19 with a bandwidth exceeding 2 THz can be achieved in semiconductor quantum wells with signal gain at room temperature.

#### JWG2 • 4:15 p.m. High Energy Photoelectron Angular

FWS3 • 4:15 p.m. Invited Wide Band Slow Light Systems Based on Nonlinear Fibers, Gadi Eisenstein, Evgeny Shumakher, David Dahan, Amnon Willinger, Roy Blit, Nadav Orbach, Amir Nevet; Technion, Israel. We describe wideband slow light propagation in optical fibers based on two nonlinear effects, parametric amplification and pump modulated Brillouin scattering. Both systems enable large delays with low distortion of high rate digital data sequences.



Cameras through Wavefront Coding<sup>TM</sup>, Chris Linnen, Ed Dowski; CDM Optics Inc., USA. Challenges involved in miniature camera module design and implementation will be presented. A particular camera module example will be used to show how Wavefront Coding<sup>TM</sup> technology can meet these challenges and improve overall system performance.

#### FWU2 • 4:15 p.m.

XPM-Induced Modulation Instability in SOI Photonic Nanowires, Nicolae C. Panoiu, Xiaogang Chen, Richard M. Osgood; Columbia Univ., USA. We demonstrate that modulation instability of copropagating optical waves can be observed in millimeter-long silicon photonic nanowires. The calculated gain of the modulation instability is more than 100x larger than that achieved in optical fibers.

#### 3:45 p.m.–5:30 p.m. FWV • Advances in Macroscopic Optical Imaging II Sergio Fantini; Tufts Univ., USA, Presider

FWV1 • 3:45 p.m. Invited The Inverse Source Problem of the Equation of Radiative Transfer in Fluorescence and Bioluminescence Tomography, Alexander Klose; Columbia Univ., USA. The equation of radiative transfer is employed for solving the inverse source problem of optical reporter probes in highly scattering tissue. Gradient-based and stochastic optimization methods minimize an error function and recover the probe distributions.

FWV2 • 4:15 p.m. Invited

Optical Tomography with Large Data

Sets, John C. Schotland; Univ. of Pennsyl-

vania, USA. We report recent work on re-

construction algorithm for optical to-

mography with large data sets.

**3:45 p.m.–5:30 p.m. FWW • Ceramic Lasers II**  *Gregory Quarles; VLOC, USA, Presider* 

FWW1 • 3:45 p.m. Tutorial Transparent Polycrystalline Materials for Advanced Solid-State Lasers, *Robert L. Byer; Stanford Univ., USA.* No abstract available.



Robert L. Byer has conducted research and taught classes in lasers and nonlinear optics at Stanford University since 1969. He has made numerous contributions to laser science and technology including the demonstration of the first tunable visible parametric oscillator, the development of the Q-switched unstable resonator Nd:YAG laser, remote sensing using tunable infrared sources and precision spectroscopy using Coherent Anti Stokes Raman Scattering (CARS). Current research includes the development of nonlinear optical materials and laser diode pumped solid state laser sources for applications to gravitational wave detection and to laser particle acceleration. Byer has published more than 400 scientific papers and holds over 50 patents in the fields of lasers and nonlinear optics.

Highland G	Highland H	Highland J	Highland K	Hyatt Grand Ballroom E/F	Hyatt Regency Ballroom A/B
Frontiers in Optics	Laser Science	Joint	Frontiers in Optics	OF&T	OPE
3:45 p.m.–5:45 p.m. FWX • General Optical Design and Instrumentation III Anurag Gupta; Optical Res. Associates, USA, Presider	3:45 p.m.–5:30 p.m. LWH • Quantum Imaging Robert W. Boyd; Univ. of Rochester, USA, Presider	3:45 p.m.–5:30 p.m. JWH • Novel Microscopies for Medicine and Biology II Xingde Li; Univ. of Washington, USA, Presider	<b>3:45 p.m.–5:30 p.m.</b> FWY • Photonic Metamaterials III Presider to Be Announced	3:45 p.m.–5:15 p.m. OFWD • Testing II Rufino Diaz-Uribe, Sr.; UNAM, Mexico., Presider	4:15 p.m.–5:15 p.m. OPWD • Organic Thin Film Transistors Presider to Be Announced
<b>FWX1 • 3:45 p.m.</b> Orthonormal Polynomials in Wavefront Analysis: Analytical Solution, Virendra N. Mahajari, Guang-ming Dai <sup>2</sup> ; 'Aero- space Corp, USA, <sup>2</sup> AMO Laser Vision Cor- rection Group, USA. This paper derives closed-form orthonormal polynomials over noncircular apertures using the Gram-Schmidt orthogonalization pro- cess. Isometric plots, interferograms, and point-spread functions are illustrated. Their use in wavefront analysis is dis- cussed.	LWH1 • 3:45 p.m. Invited Quantum Imaging and Precision Mea- surements with N00N States, Jonathan Dowling; Louisiana State Univ., USA. I discuss quantum lithography and Heisenberg-limited metrology with opti- cal N00N states. I show how the enhanced accuracy in measurements and the in- creased resolution in lithography follow from the use of entanglement, and review recent experiments.	JWH1 • 3:45 p.m. Invited Multimodality Microscopy for Struc- tural and Functional Imaging of Three- Dimensional Cell Dynamics, Stephen A. Boppart; Beckman Inst Univ. of Illinois at Urbana-Champaign, USA. A multimodality microscope has been con- structed to enable simultaneous optical coherence and nonlinear multi-photon microscopy. Spectroscopic detection per- mits three-dimensional scatterer sizing in tissue and in single cells.	FWY1 • 3:45 p.m. Invited Statistics of Resonances and Delay Times in High Dimensional Random Media, Tsampikos Kottos; Wesleyan Univ, USA. We review recent developments on properties of resonances and delay times of complex systems. Emphasis is given to non-universal characteristics like diffu- sion, localization or critical behavior which cannot be captured by Random Matrix Theory.	OFWD1 • 3:45 p.m. Invited Recent Advances in White-Light Inter- ferometry: Speed Improvement and Transparent Film Profiling, Katsuichi Kitagawa; Toray Engineering Co., Japan. Two major shortcomings in white-light interferometric surface measurement are 1) slow measurement speed, and 2) error caused by a transparent film on the sur- face. This paper introduces new develop- ments to solve these problems.	
FWX2 • 4:00 p.m. Sub-Diffraction Optical Lenses for Use in Far-Field Sub-Wavelength Optical Microscopy (FSOM), Alessandro Salandrino, Brian E. Edwards, Nader Engheta; Univ. of Pennsylvania, USA. We theoretically study a new imaging tech- nique that allows for far-field sub-diffrac- tion imaging. This technique is based on a near-field pre-magnification operated through a properly designed meta- material crystal acting as a near-field sub- diffraction lens.					
<b>FWX3 • 4:15 p.m.</b> Fourier Transform Approach for the Design of Arbitrary Axial Intensity Dis- tribution Functions, Jeffrey A. Davis <sup>1</sup> , Juan Campos <sup>2</sup> , Maria J. Yzue <sup>4</sup> , Claudio Iemmi <sup>2</sup> , I <sup>San</sup> Diego State Univ., USA, <sup>2</sup> Univ. Autonoma de Barcelona, Spain, <sup>3</sup> Univ. de Buenos Aires, Argentina. We show how to obtain an arbitrary axial imaging distribution for an optical system using pupil functions obtained from a Fourier transform approach. We generate these complex pupil functions using a single liquid crystal display.	LWH2 • 4:15 p.m. Invited Multi-Photon Path-Entangled (e.g. "Noon") States: Issues in Preparation and Measurement, Aephraim Steinberg; Univ. of Toronto, Canada. Recent advances make it possible to entangle multiple pho- tons, despite the absence of strong pho- ton-photon interactions. We present ex- periments generating "noon" states applicable to quantum interferometry, and complete quantum tomography of such states.	JWH2 • 4:15 p.m. Invited Spectral Domain OCT and Optical Co- herence Phase Microscopy, Johannes F. de Boer; Massachusetts General Hospital, USA. In vivo structural and functional imaging of the human retina with Spec- tral domain OCT and OFDI will be pre- sented, as well as Optical Coherence Phase Microscopy for imaging cell structure and nerve bundle function	FWY2 • 4:15 p.m. Variable Coherence Enhanced Backscat- tering, Erwan Baleine, Aristide Dogariu; CREOL, College of Optics and Photonics, Univ. of Central Florida, USA. Using an incident beam with shaped spatial coher- ence properties and measuring the coher- ent backscattered intensity, we demon- strate that the probability of radial intensity distribution of a diffusing me- dium can be directly obtained.	<b>OFWD2</b> • <b>4:15</b> p.m. Fast-Light For Enhanced-Sensitivity White-Light Resonant Interferometry, Selim M. Shahriar, Gour Pati, Mary Messall, Kenneth Salit; Northwestern Univ., USA. A fast-light medium placed inside a resonant interferometer can be used to enhance its sensitivity significantly. At the same time, the linewidth of the cavity resonance can be highly augmented with- out sacrificing the cavity build-up.	<b>OPWD1 • 4:15 p.m.</b> Invited Printed Organic Electronics, Anu Claudia Arias; Xerox Corp. Palo Alto Res Ctr. Inc., USA. No abstract available.

FiO/LS/OF&T/OPE 2006 Conference Program

Highland A	Highland B	Highland C	Highland D	Highland E	Highland F
Joint			Frontiers in Optics		
JWG • Atoms in Strong and Ultrastrong Fields II— Continued	FWS • Slow Light and Photonic Structures— Continued	FWT • Computational Imaging V—Continued	FWU • Silicon and III-V Based Optoelectronics for Optical Interconnects II— Continued	FWV • Advances in Macroscopic Optical Imaging II—Continued	FWW • Ceramic Lasers II— Continued
JWG3 • 4:30 p.m. Time Resolved Asymmetrically Enhanced Third Harmonic Generation from Noble-Gas Cluster Explosions, Bongu Shim, Greg Hays, Rafal Zgadzaj, Todd Ditmire, Michael Downer; Univ. of Texas at Austin, USA. We studied asym- metrically enhanced third harmonic gen- eration from a noble-gas clustered jet heated with high intensity lasers using pump-probe techniques. When enhanced due to resonance and increased coherence length, third harmonic generation be- comes temporarily anisotropic.			FWU3 • 4:30 p.m. Semiconductor Arrayed Waveguide Gratings with 200 nm Operating Range for Photonic Integrated Circuits, Alan R. Kost, Kameron Rausch; Univ. of Arizona, USA. This paper describes the design and implementation of InP-based, arrayed waveguide grating multiplexers for coarse wavelength division that operate over a 200 nm range.		FWW2 • 4:30 p.m. Invited Ceramic Laser Materials for the Solid- State Heat Capacity Laser, Thomas Soules; Lawrence Livermore Natl. Lab, USA. LLNL's SSHCL experience with 10x10x2 cm Nd:YAG amplifier slabs from Konoshima Ltd. is described. Slabs framed with ceramic Sm:YAG for ASE suppression by co-sintering and other ceramic materials being investigated are also discussed.
JWG4 • 4:45 p.m. Electromagnetic Modeling of Ultra Short Pulses in Focal Regions, Frank Wyrowski', Hagen Schimmel'; 'Friedrich Schiller Univ. Jena, Germany, 'LightTrans GmbH, Germany. We base electromag- netic modeling and propagation of ultra short pulses through optical systems on a harmonic field decomposition in combi- nation with wave-optical propagation techniques. Its potential is discussed in focal regions of high NA lenses.	FWS4 • 4:45 p.m. Tunable Optical Delay with On-Chip Analogue to EIT, Qianfan Xu, Jagat Shakya, Michal Lipson; Cornell Univ., USA. We measure group delay in a sili- con based coupled-resonator device with transmission properties analogous to those of electromagnetically-induced- transparency system. We demonstrate thermal tuning of the group delay in this device.	FWT3 • 4:45 p.m. Wavefront Coding for Millimeter Wave Imaging, Gregory P. Behrmann <sup>1</sup> , Mark Mirotznik <sup>1</sup> , Joseph N. Mait <sup>2</sup> , David Wikne <sup>2</sup> , Joseph N. Mait <sup>2</sup> , David Univ. of America, USA, <sup>2</sup> ARL, USA, <sup>3</sup> Holospex, Inc, USA. The large numeri- cal apertures employed in millimeter wave imaging are necessary for light gathering and resolution, but result in limited depth-of-field. We explore wavefront cod- ing to extend the depth-of-field and ex- amine effects on system performance.	<b>FWU4 • 4:45 p.m.</b> <b>Multi-Resonant Photonic Crystal</b> <b>Waveguide for Integrated Active Devices</b> <b>in Silicon</b> , <i>Ashutosh R. Shroff, Philippe M.</i> <i>Fauchet<sup>12</sup>; 'Inst. of Optics, Univ. of Roch-</i> <i>ester, USA, 'Dept. of Electrical and Com-</i> <i>puter Engineering, Univ. of Rochester, USA.</i> High-bandwidth and slow-light are es- sential for integration of active Silicon devices. Hence, we propose a novel de- vice, interlaced coupled-cavity photonic crystal waveguide with usable bandwidth above 400 Gbits/s and average group ve- locity below 0.004c.	FWV3 • 4:45 p.m. Measuring the Diffusion Coefficient In- dependent of the Boundary Conditions, Matthew R. Montgomery, Chaim Schwartz, Aristide Dogariu; College of Optics and Photonics: CREOL and FPCE, USA. We present an experimental method of non- invasively measuring the optical pathlength distribution in diffusive me- dia using dual-fiber interferometry, which allows for the evaluation of the diffusion coefficient independent of the boundary conditions.	
JWG5 • 5:00 p.m. Isolated, CEP-Insensitive, EUV Pulses via Gated Phase-Matching Mechanism in a Waveguide, Arvinder S. Sandhu <sup>1</sup> , Etienne Gagnon <sup>1</sup> , Ariel Paul <sup>1</sup> , Isabell Thomann <sup>1</sup> , Any Lytle <sup>1</sup> , Margaret Murnane <sup>1</sup> , Henry Kapteyn <sup>1</sup> , Ivan Christov <sup>2</sup> ; 'JILA, Univ. of Colorado at Boulder, USA, <sup>2</sup> Sofia Univ., Bulgaria. We discuss a regime of harmonic generation, where isolated femtosecond EUV pulses are generated via a mechanism relatively insensitive to carrier-envelope phase. This approach also allows for selective control of the EUV energy and bandwidth.	FWS5 • 5:00 p.m. Tunable Slow Light in Cesium Vapor, Aaron Schweinsberg, Ryan M. Camacho, Michael V. Pack, Robert W. Boyd, John C. Howell; Univ. of Rochester, USA. We ob- tain large fractional pulse delays in a Ce- sium vapor for a probe centered between two absorption resonances in the hyper- fine structure. This delay can be tuned by applying pump fields to the absorption lines.	FWT4 • 5:00 p.m. Optical Transfer Function of the Odd- Symmetric Quadratic Phase Mask Im- ager, Manjunath Somayaji, Marc P. Christensen; Dept. of Electrical Engineer- ing, Southern Methodist Univ, USA. The optical transfer function of a wavefront coding odd-symmetric quadratic phase mask imager is mathematically derived. The available spatial frequency bandwidth is quantified and a special imaging con- dition yielding an increased dynamic range is identified.	FWU5 • 5:00 p.m. 10 Gb/s Optical Link via Array Waveguide Evanescent Coupling, Angel Flores <sup>1</sup> , Jame J. Yang <sup>2</sup> , Michael R. Wang <sup>1</sup> ; <sup>1</sup> Univ. of Miami, USA, <sup>2</sup> New Span Opto- Technology Inc., USA. A high-speed 10Gb/ s optical link has been experimentally demonstrated. Low-loss exposed core waveguide array ribbons were devised. Through evanescent coupling between ribbons, modulated light is transferred from a backplane waveguide bus to an output bus.	<b>FWV4 • 5:00 p.m.</b> Application of a Dual-Detector Scheme for Biological Noise Removal in NIRS Cerebral Hemodynamics Monitoring, <i>Rolf B. Saager, Andrew J. Berger, Inst. of</i> <i>Optics, Univ. of Rochester, USA.</i> We pro- posed a method to isolate cerebral NIRS signatures using measurements at two source-detector separations. To examine this method's applicability on human subjects, a series of different activation protocols are monitored via specialized NIRS probes.	FWW3 • 5:00 p.m. Invited Fabrication and Properties of Ceramic Laser Materials, Jasbinder Sanghera' Guillermo Villalobos', Woohong Kim <sup>2</sup> Brian Sadowski <sup>2</sup> , Shyam Bayya', Rober- Miklos', Ishwar Aggarwal'; 'US NRL, USA 'SF Associates, USA. We have developed a novel sintering process using in-house prepared powders to make transparent ceramics such as Yb:Y <sub>2</sub> O <sub>3</sub> . The properties of this material indicate that it is suitable for making a high power laser.
Fi0/LS/OF&T/OPE 2006 Co	onference Program				

Highland G	Highland H	Highland J	Highland K	Hyatt Grand Ballroom E/F	Hyatt Regency Ballroom A/B
Frontiers in Optics	Laser Science	Joint	Frontiers in Optics	OF&T	OPE
FWX • General Optical Design and Instrumentation III— Continued	LWH • Quantum Imaging— Continued	JWH • Novel Microscopies for Medicine and Biology II—Continued	FWY • Photonic Metamaterials III— Continued	OFWD • Testing II— Continued	OPWD • Organic Thin Film Transistors—Continued
FWX4 • 4:30 p.m. Spectroscopic Interferometry Using Slow Light Media, Zhimin Shi', Robert W. Boyd', Daniel J. Gauthier'; 'Inst. of Optics, Univ. of Rochester, USA, 'Dept. of Physics, and Fitzpatrick Ctr. for Photonics and Communications Systems, Duke Univ., USA. We consider a Mach-Zehnder inter- ferometer with a slow-light medium in one of its arms. We show that the fre- quency/wavelength sensitivity is en- hanced enormously because of the large difference in group indices between the two arms.		JWH3 • 4:30 p.m. Invited New Techniques in Confocal Micros- copy, Jerome Mertz; Boston Univ, USA. Two new optical techniques are presented that lead to out-of-focus background re- jection. The first is autoconfocal micros- copy, which reveals phase-gradients. The second is dynamic speckle illumination microscopy, which reveals fluorescence.	FWY3 • 4:30 p.m. Chaotic Stimulated Brillouin Scattering in a Fiber near the Threshold, Chil-Min Kim <sup>1</sup> , Sang Hun Lee <sup>2</sup> ; <sup>1</sup> Natl. Creative Init. Ctr. for Controlling Optical Chaos, Pai- Chai Univ, Republic of Korea, <sup>2</sup> Dept. of Physics, Seonam Univ, Republic of Korea. We investigate the stimulated Brillouin scattering (SBS) in the absence of feed- back near the threshold in an optical fi- ber. From the experimental results, we verify that the irregular SBS signal is chaos.	<b>OFWD3 • 4:30 p.m.</b> <b>Disturbance Free Phase-Shifting Laser</b> <b>Diode Interferometer</b> , <i>Takamasa Suzuki</i> , <i>Tsutomu Takahashi</i> , <i>Osami Sasaki</i> ; <i>Niigata</i> <i>Univ.</i> , <i>Japan</i> . A feedback control- equipped phase-shifting laser diode inter- ferometer that eliminates external distur- bance is proposed. Also the sequence of the interference fringe is automatically determined by means of synchronization between the image-capture and the phase-shift.	
<b>FWX5</b> • 4:45 p.m. Optical Design Methods for Spectro- graphic Systems, Blair L. Unger', Joseph M. Howard', Duncan T. Moore'; 'Univ. of Rochester, USA, 'Goddard Space Flight Ctr., USA. Hamiltonian methods are ap- plied to spectrometer design using lin- early spaced gratings. The aberration function is expanded in terms of system construction parameters, constraints are then derived on certain parameters which ensure some low-order image properties.	LWH3 • 4:45 p.m. Quantum Lithography Has a Reduced Multiphoton Absorption Rate, Mankei Tsang, Demetri Psaltis; Caltech, USA. It is shown that, contrary to popular belief, the multiphoton absorption rate is reduced if entangled photons are used to reduce the feature size of multiphoton lithogra- phy.	JWH4 • 4:45 p.m. Super-Resolution Mapping of Flow Ve- locity Distribution in Nanofluidic Channels, Junpeng Guo <sup>1</sup> , Guiren Wang <sup>2</sup> , David J. Brady <sup>3</sup> ; <sup>1</sup> Univ. of Alabama in Huntsville, USA, <sup>2</sup> CFD Res. Corp., USA, <sup>3</sup> Duke Univ., USA. We will show a super- resolution mapping technique for mea- suring the flow velocity distribution in nanofluidic channels. The mapping reso- lution can be much smaller than the dif- fraction limit of the optical imaging sys- tem.	<b>FWY4 • 4:45 p.m.</b> Light Transport in Volume Disordered Optical Fibers, Elena I. Chaikina', Noemí Lizárraga', Eugenio Méndez', Patricia Puente <sup>2</sup> ; <sup>1</sup> CICESE, Mexico, <sup>2</sup> Univ. Autónoma de Baja California, Mexico. We study the spatial and spectral dependence of the optical intensity inside a monomode optical fiber with random variations of refractive index. The ran- dom structures were fabricated in UV- sensitive Ge-doped optical fibers.	<b>OFWD4 • 4:45 p.m.</b> Physical Optics Modeling of the Inter- ferometric Radius Measurement, Kate M. Medicus, Angela Davies; Univ. of North Carolina at Charlotte, USA. We model the radius measurement to approximate the physical optics model. This identifies the bias in the measurement due to using a simple geometric ray model instead of the more complex physical optics model.	<b>OPWD2 • 4:45 p.m.</b> Invited Morphological Basis for High Mobility of Poly(bithiophene thienothiophene), <i>R. Joseph Kline', Dean M. DeLongchamp',</i> <i>Eric K. Lin<sup>1</sup>, Lee Richter<sup>1</sup>, Daniel A.</i> <i>Fischet', Martin Heeney<sup>2</sup>, Iain McCulloch';</i> <sup>1</sup> NIST, USA, <sup>2</sup> Merck Chemical Ltd., UK. We have solved the packing arrangement for the recently reported high mobility polymer poly(2,5-bis(3-alkylthiophen-2- yl)thieno[3,2-b]thiophenes) and will highlight the key aspects that result in improved performance.
FWX6 • 5:00 p.m. Non-Planar Photolithography Using Digital Holograms, Richard McWilliam <sup>1</sup> , Simon Johnson <sup>1</sup> , Andrew M. Maiden <sup>1</sup> , Alan Purvis <sup>1</sup> , Luke N. Seed <sup>2</sup> , Gavin L. Williams <sup>2</sup> , Peter A. Ivey <sup>2</sup> ; <sup>1</sup> Univ. of Durham, UK, <sup>2</sup> Sheffield Univ, UK, <sup>3</sup> Innotec Ltd., UK. A photolithographic process using digital holograms enables the fine-pitch pattern- ing of grossly non-planar substrates, with many potential applications in microelec- tronics packaging. Considerations of ho- logram design, fabrication and verifica- tion particular to the lithographic process are presented.	LWH4 • 5:00 p.m. Demonstration of Sub-Rayleigh Lithog- raphy Using a Multi-Photon Absorber, Heedeuk Shin, Hye Jeong Chang, Malcolm N. O'Sullivan-Hale, Robert W. Boyd; Inst. of Optics, USA. We demonstrate resolu- tion enhancement beyond the standard Rayleigh limit using an interferometric, nonlinear optical method. Using PMMA as multi-photon absorbing lithographic material, we record fringes with a period of a quarter of the wavelength.		<b>FWY5 • 5:00 p.m.</b> Competition of Gain Channels in Neodymium Random Laser, G. Zhu, C. E. Small, M. A. Noginov; Norfolk State Univ, USA. We have studied the competition between two gain channels ${}^{4}F_{32}$ — ${}^{>}f_{11/2}$ and ${}^{4}F_{32}$ — ${}^{>}f_{11/2}$ in Nd:Ba <sub>5</sub> (PO <sub>4</sub> ), F random laser with added Cr <sup>4</sup> :Y <sub>3</sub> Al <sub>5</sub> O <sub>12</sub> powder (absorbing light at 1.06µm) and mirrors reflecting light at 1.32µm or 1.06µm.	<b>OFWD5 • 5:00 p.m.</b> Challenges with Interferometric Non- null Measurements, <i>Gary M. DeVries, Jon</i> <i>F. Fleig, Paul E. Murphy; QED Technolo- gies, USA.</i> Typically interferometers are used in a null configuration where the reference and test wavefronts are nearly identical. Non-null testing, however, can enable aspheric measurements without dedicated correctors. We demonstrate challenges encountered with interfero- metric nonnull measurements.	

Highland A	Highland B	Highland C	Highland D	Highland E	Highland F
Joint			Frontiers in Optics		
JWG • Atoms in Strong and Ultrastrong Fields II— Continued	FWS • Slow Light and Photonic Structures— Continued	FWT • Computational Imaging V—Continued	FWU • Silicon and III-V Based Optoelectronics for Optical Interconnects II— Continued	FWV • Advances in Macroscopic Optical Imaging II—Continued	
JWG6 • 5:15 p.m. Control of Relativistic and Non-Relativ- istic High-Harmonic Generation from Overdense Laser Plasmas, Robin Marjoribanks', Patrick Audebert <sup>2</sup> , Jean- Paul Geindre <sup>2</sup> , Fabien Quéré <sup>3</sup> , Cédric <sup>3</sup> Thaury <sup>3</sup> , Pascal Monot <sup>2</sup> , Philippe Martin <sup>3</sup> 'Univ. of Toronto, Canada, <sup>2</sup> LULI, Ecole Polytechnique, France, 'SPAM, CEA- Saclay, France. High harmonic generation from ultra-intense laser-matter interac- tion can be generated by both linear and relativistic means. In experiments with intensity up to a few 10 <sup>19</sup> Wcm <sup>2</sup> , we show the distinctions and means to control each.	Ravi Pant, Mark A. Neifeld; Univ. of Ari- zona, USA. In slow light systems, increas- ing the delay-bandwidth product also in- creases distortion. We present a distortion metric that is directly related to data fi- delity and can be used to design slow-light media under a bit-error-rate constraint.	<ul> <li>FWT5 • 5:15 p.m.</li> <li>Imaging and Design Based on Nonlinear Filtering of K-Space Data, Michael A. Fiddy<sup>1</sup>, Markus E. Testorf; <sup>1</sup>Univ. of North Carolina at Charlotte, USA, <sup>3</sup>Dartmouth College, USA. The problem of multiple scattering in the context of imaging and the design of diffracting structures is addressed with a nonlinear filter technique. Rigorous diffraction models are used to analyze the filtering technique in detail.</li> <li>FWT6 • 5:30 p.m.</li> <li>Dybect-Based Stereo Panorama Disparity Adjusting, Chiao Wang, Alexander A. Sawchuk; Univ. of Southern California, USA. We describe a stereo panorama horizontal disparity adjusting algorithm in which the viewer can enhance/reduce the perceived stereo effect of selected objects. We present object selection methods based on the mean-shift image seg-</li> </ul>	FWUG • 5:15 p.m. Current-Induced Surface Second-Har- monic Generation in Silicon, Oleg Aktsipetrov, Vladimir Bessonov, Andrei Fedyanin; Moscow State Univ, Russian Federation. Surface contribution to the optical second-harmonic generation re- sulting from the dynamic influence of cw- electric current flowing along Si(100) sur- face on the electron distribution anisotropy in the surface region is ob- served.	<b>FWV5 • 5:15 p.m.</b> <b>High Speed Frequency Domain Camera,</b> <i>Abnesh Srivastava, David Watt, Gregory</i> <i>W. Faris; SRI Intl., USA.</i> We are develop- ing a system for high bandwidth fre- quency domain imaging using a high- speed camera together with field programmable gate array processing. Data processing rates are up to 2 gigapixels per second.	

5:30 p.m.-7:00 p.m. OSA Member Reception, Hyatt Grand Ballroom

mentation algorithm.

7:00 p.m.-8:30 p.m. Fi0 Postdeadline Papers, Highland Rooms

NOTES

Highland G	Highland H	Highland J	Highland K	Hyatt Grand Ballroom E/F	Hyatt Regency Ballroom A/B
Frontiers in Optics	Laser Science	Joint	Frontiers in Optics	OF&T	OPE
FWX • General Optical Design and Instrumentation III— Continued	LWH • Quantum Imaging— Continued		FWY • Photonic Metamaterials III— Continued		
<b>FWX7 • 5:15 p.m.</b> <b>Development of a Spectrum Generator,</b> <i>Michael E. Zugger; Penn State Applied Res.</i> <i>Lab, USA.</i> Penn State Applied Research Lab has developed a Spectrum Genera- tor which can produce a color spot of ar- bitrary spectral content, with 3nm reso- lution across the visible band, or 1nm resolution across a smaller band.	<b>LWH5 • 5:15 p.m.</b> Generation of Entangled Photon Holes Using Quantum Interference, Todd B. Pittman, James D. Franson; Johns Hopkins Univ., USA. Entangled photon holes rep- resent a new form of entanglement in quantum optics. Here we report on an experimental observation of entangled photon holes generated using quantum interference techniques.		FWY6 • 5:15 p.m. Coupled Dipole Description of Random Near Fields, David P. Haefner, Adela Apostol, Aristide Dogariu; College of Op- tics and Photonics, USA. We report coupled dipole calculations of near field responses from optically inhomogeneous media. The results are validated by mea- surements preformed in different statis- tical regimes.		
FWX8 • 5:30 p.m. Study of a GRIN Array Imaging System: Resolution Analysis and Extended Depth-of-Field, Xi Chen, Nicholas George; Inst. of Optics, Univ. of Rochester, USA. A comprehensive physical optics analysis of a gradient-index (GRIN) rod and a GRIN lens array imaging system including ab- errations is presented. Also we study the application of extended depth-of-field techniques to the GRIN array imager.					

5:30 p.m.-7:00 p.m. OSA Member Reception, Hyatt Grand Ballroom

7:00 p.m.-8:30 p.m. FiO Postdeadline Papers, Highland Rooms

NOTES

Highland A	Highland B	Highland C	Highland D	Highland E	Highland F			
Frontiers in Optics								
8:00 a.m.–9:45 a.m. Commercialization of University and Orphan Technologies	8:00 a.m.–9:45 a.m. Best of Topicals See Page 12.	8:00 a.m.–9:45 a.m. FThA • Photonic Crystals and Solitons Presider to Be Announced	8:00 a.m.–9:45 a.m. FThB • Disordered Structures: Coherence, Localization and Lasing II	8:00 a.m.–9:45 a.m. FThC • Photonic Crystals Johann Peter Reithmaier; Univ. Kassel, Germany, Presider	8:00 a.m.–9:30 a.m. FThD • Nonlinear Propagation Effects Qiwen Zhan; Electro-Optics			
See Page 13.			Hui Cao; Northwestern Univ.,		Program, USA, Presider			

USA, Presider

#### FThA1 • 8:00 a.m.

Bistability, Chirping and Switching in a Cuasilineal Photonic Crystal, Jesus Escobedo-Alatorre<sup>1</sup>, Javier Sánchez-Mondragón<sup>1,2</sup>, Miguel Torres-Cisneros<sup>3</sup>, Elder DelaRosa-Cruz<sup>4</sup>, Margarita Tepocyotl-Torres1, Ismael Torres-Gomez4, Miguel Basurto-Pensado<sup>1</sup>, Daniel May-Arrioja5; 1Ctr. for Res. on Engineering and Applied Sciences UAEM, Mexico, <sup>2</sup>INAOE, Mexico, <sup>3</sup>Univ. of Guanajuato, Mexico, <sup>4</sup>Ctr. de Investigaciones en Optica (CIO), Mexico, <sup>5</sup>College of Optics and Photonics, Univ. of Central Florida, USA. We present a study of the bistability, switching and chirping in a one dimensional stack (1-D photonic crystal) for a linear-nonlinear and both nonlinear media.

#### FThA2 • 8:15 a.m.

Effective Refractive Index of 3-D Photonic Crystals at Photonic Bandgap, Masanobu Iwanaga, Masashi Ishikawa, Teruya Ishihara; Tohoku Univ, Japan. We numerically evaluate effective refractive index of a 3-D photonic crystal at full photonic bandgap. The typical value is 0.001. The 3-D photonic crystal at bandgap is characterized as a material of small refractive index. FThB1 • 8:00 a.m. Invited Dynamic Link between Mesoscopic Fluctuations and Photon Localization, Azriel Genack<sup>1</sup>, Andrey A. Chabanov<sup>2</sup>, Bing Hu<sup>1</sup>, Sheng Zhang<sup>1</sup>; <sup>1</sup>Queens College CUNY, USA, <sup>2</sup>Univ. of Texas at San Antonio, USA. We observe the increasing impact of weak localization and the growth of intensity correlation with delay time from an exciting pulse and find a link between localization and mesoscopic fluctuations of total transmission.

#### FThC1 • 8:00 a.m.

Accessing Quadratic Nonlinearities of Metals through Metallo-Dielectric Photonic Band Gap Structures, Giuseppe D'Aguanno', Nadia Mattiucci<sup>7</sup>, Michael Scalora', Mark J. Bloemer'; 'Charles M. Bowden Res. Facility, USA, <sup>2</sup>Time Domain Corp., USA. Second harmonic generation in a metallo-dielectric photonic band gap structure can be, under suitable conditions, two orders of magnitude greater han the maximum conversion efficiency achievable in a single layer of silver.

#### FThD1 • 8:00 a.m.

Optical Collapse of Coupled Beams in Kerr Media, Amiel A. Ishaaya, Taylor D. Grow, Saikat Ghosh, Luat T. Vuong, Alexander L. Gaeta; Cornell Univ., USA. We investigate the mutual collapse dynamics of two spatially separated beams. Depending on the relative phase, we observe repulsion or attraction, which in the latter case reveals a sharp transition to a single collapsing beam.

#### FThC2 • 8:15 a.m.

Near-Field Characterization of Three-Dimensional Woodpile Photonic Crystals Fabricated with Two-Photon Polymerization, Baohua Jia, Jiafang Li, Min Gu; Ctr. for Micro-Photonics, Faculty of Engineering and Industrial Sciences, Swinburne Univ. of Technology, Australia. A scanning near-field optical microscope (SNOM) is used to observe high-resolution optical intensity distributions of three-dimensional woodpile photonic crystals fabricated with two-photon-polymerization technique. Near-field signals reveal different mode distributions inside and outside the partial bandgap.

#### FThD2 • 8:15 a.m.

Topological Charge Effects on Azimuthal Modulation Instabilities for Cylindrical Polarization in Nonlinear Media, Zasim Mozumder, Nkorni Katte, Joseph W. Haus, Qiwen Zhan; Univ. of Dayton, USA. Inhomogeneously polarized optical waves form a novel class of nonlinear vector wave propagation effects. In this talk we report the effects of topological charge on the azimuthal modulation instability.

Highland G	Highland H	Highland J	Highland K	NOTES
Frontiers in Optics	Laser Science	Joi	int	
8:00 a.m.–9:45 a.m. FThE • Spatially Variant Polarization Fields, Polarized Speckle Patterns, Polarized Vortices and Polarization Aberrations I Russell Chipman; Univ. of Arizona, USA, Presider	8:00 a.m.–10:00 a.m. LThA • Precision and Quantum Enabled Measurements Poul S. Jessen; Univ. of Arizona, USA, Presider	8:00 a.m.–9:45 a.m. JThA • Optical Imaging of Response to Therapy I Brian Pogue; Dartmouth College, USA, Presider	8:00 a.m.–9:45 a.m. JThB • Laser Plasmas and Filaments Presider to Be Announced	
<section-header><text><image/><image/><text></text></text></section-header>	ITHA1 • 8:00 a.m. Invited unanum Measurement in Gravita- tional-Wave Detectors, Yanbei Chen; Max-Planck-Inst. fur Gravitationsphysik, Germany. Laser interferometric gravita- tional-wave detectors measure tiny mo- plex interferometer configurations and quantum optical techniques will enable future detectors to reach and surpass the Standard Quantum Limit.	JThA1 • 8:00 a.m. Invited Inaging of Intrinsic Optical Stem Cell Georgakoudi, William Rice, Shamaraz Firdous, Joshua Mauney, Vladimir Volloch, David Kaplan; Tufts Univ, USA. Interac- tiron between stem cells and their sur- rounding matrix are essential in the de- velopment of engineered tissues. Spectroscopic imaging of endogenous sources of optical contrast provides a non-invasive means for monitoring such interactions.	JHB1 • 8:00 a.m. Inited Area of the second secon	
University in Sydney, he took on a posi- tion at the Universidad Nacional Autonoma de Mexico in Cuernavaca from 2000 until 2003, when he returned to the University of Rochester to join the fac- ulty of the Institute of Optics. He has been an Associate Editor for <i>Optics Express</i> since 2002. His main research interest is the development of new mathematical tools for modeling the propagation of wave fields, with particular emphasis on methods based on the ray model.				

Highland A	Highland B	Highland C	Highland D	Highland E	Highland F
Commercialization of University and Orphan Technologies—Continued	Best of Topicals— Continued	Frontiers FThA • Photonic Crystals and Solitons—Continued	in Optics FThB • Disordered Structures: Coherence, Localization and Lasing II— Continued	FThC • Photonic Crystals— Continued	FThD • Nonlinear Propagation Effects— Continued
NOTES		FThA3 • 8:30 a.m. Radiative Transport in Disordered Pho- tonic Crystals, Mikhail V. Erementchouk <sup>1</sup> , Heeso Noh <sup>1</sup> , Hui Cao <sup>1</sup> , Lev Deych <sup>2</sup> , Alexander Lisyansky <sup>2</sup> ; <sup>1</sup> Northwestern Univ., USA, <sup>2</sup> Queens College, CUNY, USA. The theory of the radiative transfer is devel- oped for disordered photonic crystals. The radiative transfer equation is derived for the specific intensity of the photonic modes. Basic transport properties are studied near the equilibrium regime.	FThB2 • 8:30 a.m. Deservation of Millimeter Wave Local- ization in Randomly Stratified Media, John A. Scales <sup>1</sup> , Valentin D. Freilikher <sup>2</sup> , Yury P. Bliokh <sup>2</sup> ; <sup>1</sup> Colorado School of Mines, USA, <sup>2</sup> Bar Ilan Univ, Israel, <sup>3</sup> Technion, Israel. Multiple scattering in 1-D random me- dia creates resonances at frequencies as- sociated with localized modes. We have developed a configurable 1-D photonic structure that has allowed us to observe this localization at millimeter wave fre- quencies.	FThC3 • 8:30 a.m. Invited Modified Spontaneous Emission and Disorder-Induced Optical Scattering in Photonic Crystal Slabs, Stephen Hughes; Queen's Univ., Canada. We present a se- lection of photon-Green-function tech- niques to study the spontaneous emission dynamics in photonic-crystal-slabs. Ap- plications towards single photon emission and low-loss waveguides are discussed and the important role of sample disor- der is highlighted.	FThD3 • 8:30 a.m. Harmonic Generation with Vector Gaussian Beams, Bahaa E. A. Saleh', Malvin C. Teich', Silvia Carrasco', John T. Fourkas'; 'Boston Univ., USA, <sup>2</sup> Harvara Univ., USA, <sup>3</sup> Univ. of Maryland, USA. A Gaussian beam has an axial field compo- nent with (1,0) Hermite-Gauss distribu- tion and a doubled Gouy phase. Its con- tribution to harmonic generation exhibits different dependence on the location of the beam relative to the crystal.
		FThA4 • 8:45 a.m. Solitons and Slow-Light in Materials with Resonantly Enhanced Quadratic and Cubic Nonlinearities, Dmitry Skryabin', Alex Yulin', Andrey Maimistov <sup>2</sup> ; <sup>1</sup> Univ. of Bath, UK, <sup>2</sup> Moscow Engineering Physics Inst., Russian Federation. We con- sider propagation of short optical pulses in medium of classical oscillators with various nonlinearities and find analytical solutions in form of localized polaritons. We study transparency and slow light ef- fects associated with these solutions.	FThB3 • 8:45 a.m. Invited Groupering Surface Plasmon Reso- nance Loss in Metallic Nanoparticles, Mikhail A. Noginov; Norfolk State Univ., USA. We have observed the compensation of loss in metal by gain in interfacing di- electric in the mixture of aggregated sil- ver nanoparticles and rhodamine 6G dye, which is evidenced by six-fold enhance- ment of the Rayleigh scattering.		FThD4 • 8:45 a.m. Oligofluorene as a New High-Perfor- mance Dye for Cholesteric Liquid Crys- tal Lasers, Ksenia Dolgaleva <sup>1</sup> , Simon K h. Wei <sup>2</sup> , Anita Trajkovska <sup>2</sup> , Svetland Lukishova <sup>1</sup> , Robert W. Boyd <sup>1</sup> , Shaw Horng Cher <sup>2</sup> ; <sup>1</sup> Inst. of Optics, Univ. of Rochester USA, <sup>2</sup> Dept. of Chemical Engineering, Univ. of Rochester, USA. We conducted comparative studies of laser characteris- tics of CLC doped with DCM dye and a new oligofluorene dye possessing the highest order parameter among all laser dyes. The latter demonstrated better ab- solute laser performance.

Highland G	Highland H	Highland J	Highland K	NOTES
Frontiers in Optics	Laser Science	Joi	int	
FThE • Spatially Variant Polarization Fields, Polarized Speckle Patterns, Polarized Vortices and Polarization Aberrations I— Continued	LThA • Precision and Quantum Enabled Measurements—Continued	JThA • Optical Imaging of Response to Therapy I— Continued	JThB • Laser Plasmas and Filaments—Continued	
	LThA2 • 8:30 a.m. Invited To Be Announced, Mark Kasevich; Stanford Univ., USA. No abstract avail- able.	JThA2 • 8:30 a.m. Invited Functional Imaging of Blood Flow in Brain and in Tumors during Therapy, Turgut Durduran, C. Zhou, G. Yu, U. Sunar, R. Choe, M. G. Burnett, J. Pluta, A. M. Hoang, E. Mahoney-Wilensky, S. A. Bloom, C. Pellegrini, S. Kasner, B. Cucchiara, S. Messe, Q. Shah, J. J. Wang, T. M. Busch, J. H. Greenberg, J. H. Greenberg, J. A. Detre, A. G. Yodh; Univ. of Pennsylvania, USA. The development of diffuse correlation spectroscopy for non- invasive measurement of blood flow in healthy and diseased brains and during tumor therapy is described. By combin- ing with "traditional" diffuse optics, esti- mates of oxygen metabolism are obtained.	JThB2 • 8:30 a.m. Frequency Domain Holography of La- ser Wakefields, Nicholas H. Matlis', Stephen Reed', Stepan S. Bulanov', Vladimir Chvykov', Galina Kalintchenko', Takeshi Matsuoka', Pascal Rousseau', Vic- tor Yanovsky', Anatoly Maksimchuk', Serguei Kalmykov', Genady Shvets', Michael C. Downer'; 'Univ. of Texas at Austin, USA, 'Univ. of Michigan, USA. We report the first single-shot measurements of transverse and longitudinal structure of laser-generated wakefields. Real-time, non-averaged measurements of resonant wakes reveal detailed temporal and spa- tial features that depend on pulse energy and electron density.	
FThE2 • 8:45 a.m. Invited The Role of Jones Matrices in Critical Dimension Computation for Immer- sion Lithography, Ronald L. Gordon, James P. McGuire, Matthew P. Rimmer; Optical Res. Associates, USA. The effect of polarization changes through an immer- sion lithographic projection lens on im- age critical dimension is examined. Ignor- ing these polarization changes in imaging models produces errors in prediction of across-field behavior and lens tolerance analysis.			JThB3 • 8:45 a.m. Shocked-X-Wave Dynamics in Fs Laser Pulse Filamentation, Francesca Bragheri, Vittorio Degiorgio <sup>1</sup> , Daniele Faccio <sup>2</sup> , Alessandro Averchi <sup>2</sup> , Arnaud Couairon <sup>3</sup> , Miguel A. Porras <sup>4</sup> , Aidas Matijosius <sup>5</sup> , Gintaras Tamošauskas <sup>5</sup> , Arunas Varanavičius <sup>3</sup> , Audrius Dubietis <sup>3</sup> , Rimtautas Piskarskas <sup>5</sup> , Algis Piskarskas <sup>5</sup> , Paolo Di Trapani <sup>2</sup> ; Electronics Dept, Univ. of Pavia, Via Ferrata 1, Italy, <sup>2</sup> CNISM and Dept. of Physics and Mathematics, Univ. of Insubria, Italy, <sup>3</sup> Ctr. de Physique Théorique, CNRS, École Polytechnique, France, <sup>4</sup> Dept. de Fisica Aplicada, ETSIM, Univ. Politécnica de Madrid, Spain, <sup>5</sup> Dept. of Quantum Electronics, Vilnius Univ., Lithuania. We show that axial white-light continuum and off-axis coloured conical emission, which are peculiar features of the Angular Spectrum of filaments in water, derive from the same temporal event: the generation of nonlinear "Shocked-X-waves".	

Highland A	Highland B	Highland C	Highland D	Highland E	Highland F
		Frontiers	in Optics		
Commercialization of University and Orphan Technologies—Continued	Best of Topicals— Continued	FThA • Photonic Crystals and Solitons—Continued	FThB • Disordered Structures: Coherence, Localization and Lasing II— Continued	FThC • Photonic Crystals— Continued	FThD • Nonlinear Propagation Effects— Continued
NOTES					
		FThA5 • 9:00 a.m. Dispersion Surfaces for Photonic Crys- tals Composed of Anisotropic Materials, Mohammad M. Siraj', J. W. Haus <sup>1</sup> , Paras Prasad <sup>2</sup> , Paul Markowicz <sup>2</sup> ; 'Univ. of Day- ton, USA, <sup>2</sup> Univ. at Buffalo, SUNY, USA. We demonstrate numerically the disper- sion surfaces of anisotropic, optically bi- axial dielectric composites by using plane wave expansion method. We find that by varying the anisotropy it changes the shape of the dispersion surfaces.		FThC4 • 9:00 a.m. A Modified Single Defect Cavity Study for Coherent Coupling in Photonic Crystal VCSELs, James J. Raffery, Jr., Gre- gory R. Kilby; US Military Acad., USA. A modified single defect cavity study was conducted to determine if a calibrated simplified model could be use to predict and subsequently design for coherent coupling in PhC VCSELs. Modeled and fabricated devices are compared.	FThD5 • 9:00 a.m. Figure-Eight Fiber Laser with a Sym- metrical NOLM and a Fiber Bragg Grat- ing, Baldemar Ibarra-Escamilla', Ruben Grajales-Coutiño', Placido Zaca-Moran', Eugene A. Kuzin', Joseph W. Haus', Olivier Pottiez', Roberto Rojas-Laguna'; 'INAOE, Mexico, <sup>2</sup> Univ. of Dayton, USA, <sup>3</sup> CIO, Mexico, <sup>2</sup> Univ. de Guanajuato, Mexico. We experimentally demonstrate the opera- tion of a figure-eight fiber laser based on a symmetrical NOLM with twisted low- birefringence fiber and a fiber Bragg grat- ing. We investigate how the NOLM trans- mission affects the laser mode-locked operation.
		FThA6 • 9:15 a.m. Solitons Propagation in a Tandem Arrangement of Nonlinear Materials, Javier Sánchez-Mondragón <sup>1,2</sup> , Miguel Torres-Cisneros <sup>3</sup> , Adalberto Alejo-Molina <sup>1</sup> , Jose A. Andrade-Lucio <sup>3</sup> , Jesús Escobedo- Alatorre <sup>2</sup> , Miguel Basurto-Pensado <sup>3</sup> , Luz A. Aguilera-Cortés <sup>3</sup> , <sup>1</sup> Photonics and Optical Physics Lab, Optics Dept. INAOE, Mexico, <sup>2</sup> Ctr. for Res. on Engineering and Applied Sciences UAEM, Mexico, <sup>3</sup> Univ. of Guanajuato, Mexico. The ensuing Opti- cal solitons reshaping results into a non- linear modulation of a tandem, that can be locally linearized as a perturbation near a soliton. We discuss two typical media, Two Level Atom and Kerr media.	FThB4 • 9:15 a.m. Opto-Excited Chaotic Vibration of a Micron-Scaled Cavity, Tal Carmon, Michael C. Cross, Kerry J. Vahala; Caltech, USA. Opto-mechanical vibration of an on-chip oscillator is experimentally ex- cited by radiation-pressure nonlinearity to a regime where oscillation is chaotic. Period-doubling and broad power spec- tra are measured in spheroidal- and tor- oidal-resonators.	FThC5 • 9:15 a.m. Photo-Mask for Wafer-Scale Fabrication of Two- and Three-Dimensional Photo- nic Crystal Structures, <i>Justin L. Stay, Tho-</i> <i>mas K. Gaylord; Georgia Tech, USA.</i> A methodology is presented for the batch fabrication of photonic crystal device structures based on a Multi-Beam Inter- ference Lithography photo-mask. The mask produces a pre-designed set of beams to expose and record three-dimen- sional interference patterns.	FThD6 • 9:15 a.m. Pulse Compression Limit in the Normal Dispersion Regime, Uwe Bandelow, Ayhan Demircan; Weierstrass Inst., Ger- many. We detected a fundamental pulse- compression limit for high-nonlinear dis- persion-flattened fibers in the normal dispersion regime, when the desired gen- eration of a broadband continuum is per- turbed by third-order dispersion. Above a critical power the pulse splits.

Highland G	Highland H	Highland J	Highland K	NOTES
Frontiers in Optics	Laser Science	jol	int	
FThE • Spatially Variant Polarization Fields, Polarized Speckle Patterns, Polarized Vortices and Polarization Aberrations I— Continued	LThA • Precision and Quantum Enabled Measurements—Continued	JThA • Optical Imaging of Response to Therapy I— Continued	JThB • Laser Plasmas and Filaments—Continued	
	LThA3 • 9:00 a.m. Frequency Measurements via NOON States, Pavel Lougovski, Jonathan P. Dowling: Louisiana State Unix, USA. GHZ states are known to be useful for sub-shot- noise frequency measurements. NOON states are of a paramount for imaging and super phase resolution. We investigate applicability of the NOON states in all optical frequency standards.	JThA3 • 9:00 a.m. Breast Cancer Characterization and Neoadjuvant Chemotherapy Monitor- ing Using Diffuse Optical Methods, Regine Choe, Soren D. Konecky, Alper Corlu, Kijoon Lee, Turgut Durduran, Chao Zhou, Britton Chance, Arjun G. Yodh; Univ. of Pennsylvania, USA. We have quantified optical contrast of various tumor type (N=34) with a clinical diffuse optical to- mography system. Also, we have moni- tored neoadjuvant chemotherapy re- sponse which agreed well with MRI.	JThB4 • 9:00 a.m. Invited High Repetition Rate Soft X-Ray Lasers: A Doorway to Coherent Soft X-Ray Sci- ence on a Tabletop, Jorge Rocca <sup>1</sup> , Yong Wang <sup>1</sup> , Miguel Larotonda <sup>1</sup> , Bradley Luther <sup>1</sup> , David Alessi <sup>1</sup> , Mark Berrill <sup>1</sup> , Scott Heinbuch <sup>1</sup> , Mario C. Marcon <sup>1</sup> , Vyachesla Shlyaptsev <sup>2</sup> , Carmen S. Menoni <sup>1</sup> ; 'Colorado State Univ. at Fort Collins, USA, <sup>2</sup> Univ. of California at Davis, USA. New high rep- etition rate table-top soft X-ray lasers al- low the generation of intense coherent soft X-ray beams. The high peak spectral brightness of these lasers in the 25-100 eV photon energy region enable new ap- plications.	
FThE3 • 9:15 a.m. Electromagnetic Young's Interference Experiment: Stokes Parameters, Polar- ization Constants and Degree of Coher- ence, Tero Setälä <sup>1</sup> , Jani Tervo <sup>2</sup> , Ari T. Friberg <sup>3</sup> ; Helsinki Univ. of Technology, Fin- land, <sup>2</sup> Univ. of Joensuu, Finland, <sup>3</sup> Royal Inst. of Technology, Sweden. An interfer- ence law for the Stokes parameters in elec- tromagnetic Young's two-pinhole experi- ment is derived. The modulation contrasts of the Stokes parameters, their measurement, and relation to the field's degree of coherence are also discussed.	LThA4 • 9:15 a.m. Quantum Metrology with Maximally Entangled States and Parity Measure- ments, Christopher C. Gerry, Adil Benmoussa, Richard A. Campos; Lehman College, USA. We discuss our recent work on Heisenberg-limited interferometric measurements of phase shifts using maxi- mally entangled states of N photons and with twin Fock states injected into a Mach-Zehnder interferometer, coupled with photonic parity measurements.	JThA4 • 9:15 a.m. A Strategy for Labeling Tumor Bound- aries, Jeanne P. Haushalter, Xudong Xiao, Khalid Amin, Zishan Haroon, Wan-Ru Chao, Gregory W. Faris; SRI Intl., USA. We describe a method for labeling tumor boundaries using an enzyme active in the tumor boundary to crosslink a fluores- cent-labeled substrate into the boundary. Preliminary in vitro assays are described.		

Highland A	Highland B	Highland C	Highland D	Highland E	Highland F
		Frontiers	in Optics		
Commercialization of University and Orphan Technologies—Continued	Best of Topicals— Continued	FThA • Photonic Crystals and Solitons—Continued	FThB • Disordered Structures: Coherence, Localization and Lasing II— Continued	FThC • Photonic Crystals— Continued	
—		FThA7 • 9:30 a.m. Discrete and Gap Solitons in Triangular Photonic Lattices, Christian R. Rosberg, Dragomir N. Neshev, Andrey A. Sukhorukov, Wieslaw Z. Krolikowski, Yuri S. Kivshar; Australian Natl. Univ., Austra- lia. We study the formation of solitons in triangular photonic lattices and demon- strate experimentally the self-localisation of beams associated with the first and sec- ond bands of the linear transmission spectrum.	FThB5 • 9:30 a.m. An Ultrasonic Analogue for a Random Laser, Alexey G. Yamilov <sup>1</sup> , Richard W. Weaver <sup>2</sup> , Oleg Lobkis <sup>2</sup> ; <sup>1</sup> Univ. of Missouri- Rolla, USA, <sup>2</sup> Univ. of Illinois at Urbana- Champaign, USA. We describe electro- mechanical auto-oscillator which, when placed in contact with irregular acoustic cavity, can exhibit stimulated emission of ultrasound. Analytic model is constructed describing the device, which we propose as classical analogue of random laser.	FThC6 • 9:30 a.m. Single Molecule Detection Using Silicon Photonic Crystal Slab, Mindy Lee <sup>1</sup> , Philippe Fauchet <sup>2</sup> ; <sup>1</sup> Inst. of Optics, USA, <sup>3</sup> Dept. of Electrical and Computer Engi- neering, Univ. of Rochester, USA. We re- port a novel design for single molecule detection using photonic bandgap struc- tures on SOI wafer. The device works at communication band and can be poten- tially used for single molecule detection.	

9:45 a.m.-10:15 a.m. Coffee Break, Highland Rooms Foyer

Highland G	Highland H	Highland J	Highland K	NOTES
Frontiers in Optics	Laser Science	Joi	int	
FThE • Spatially Variant Polarization Fields, Polarized Speckle Patterns, Polarized Vortices and Polarization Aberrations I— Continued	LThA • Precision and Quantum Enabled Measurements—Continued	JThA • Optical Imaging of Response to Therapy I— Continued	JThB • Laser Plasmas and Filaments—Continued	
FThE4 • 9:30 a.m. Intensity Fluctuations in Random Elec- tromagnetic Beams Propagating through Turbulent Atmosphere, Olga Korotkova; Dept. of Physics and Astronomy, Univ. of Rochester, USA. Behavior of in- tensity fluctuations of random electro- magnetic beams propagating in vacuum and atmosphere are discussed. Possibil- ity of control of intensity fluctuations of such beams on propagation by changing degree of polarization of source is dem- onstrated.	LThA5 • 9:30 a.m. Towards Heisenberg Limit in Magne- tometry with Parametric Down Con- verted Photons, Aziz Kolkiran, G. S. Agarwal; Oklahoma State Univ., USA. We show how the photons in non-collinear down conversion process can be used for improving the sensitivity of magneto- optical rotation by a factor of four which takes us towards the Heisenberg limit. LThA6 • 9:45 a.m. Self-Oscillating EIT-Based Clocks and Magnetometers, Dmitry Strekalov, Andrey Matsko, Nan Yu, Anatoliy Savchenkov, Lute Maleki; JPL, USA. EIT resonance in atomic vapor cell provides a natural frequency reference. We report an atomic clock implementation where EIT media is included in an opto-electronic gain loop. Different polarization coupling turns it into a magnetometer.	JThA5 • 9:30 a.m. Optical Head-Tracking for fMRI Using Structured Light, Andrei Zaremba, Duncan MacFarlane, Richard Briggs, Wei- Che Tseng; Univ. of Texas at Dallas, USA. A novel, non-intrusive approach to pa- tient motion correction in fMRI is dis- cussed. A pattern of structured light is used to measure spatial transformations with 0.1 mm translational and 1 degree rotational precisions.	JThB5 • 9:30 a.m. Laguerre-Gaussian Supercontinuum, Henry I. Sztul, Vladimir Kartazayev, Rob- ert R. Alfano; Inst. for Ultrafast Spectros- copy and Lasers, City College and Gradu- ate Ctr. of CUNY, USA. We show the first white-light optical vortices generated from supercontinuum that have the azi- muthally varying phase consistent with monochromatic Laguerre-Gaussian beams. We use a computer-generated ho- logram to convert Gaussian super- continuum source into Laguerre- Gaussian supercontinuum.	

9:45 a.m.-10:15 a.m. Coffee Break, Highland Rooms Foyer

Highland A	Highland B	Highland C	Highland D	Highland E	Highland F			
	Frontiers in Optics							
10:15 a.m.–12:00 p.m. Commercialization of University and Orphan Technologies	<b>10:15 a.m12:00 p.m.</b> <b>Best of Topicals</b> <i>See Page 12.</i>	<b>10:15 a.m.–12:00 p.m.</b> FThF • Photonic Metamaterials IV Won Park; Univ. of Colorado,	<b>10:15 a.m.–12:15 p.m.</b> <b>FThG • General Optics I</b> <i>Emil Wolf; Univ. of Rochester,</i> <i>USA, Presider</i>	<b>10:15 a.m.–12:00 p.m.</b> FThH • Nanostructured Materials and Devices Daniel Blumenthal; Univ. of	<b>10:15 a.m.–12:00 p.m.</b> FThI • Coherent and Quantum Optics in Fibers III Joseph W. Haus; Univ. of			

#### FThF1 • 10:15 a.m.

USA, Presider

Terahertz Transmission Properties of Split Ring Resonator Arrays, Amit K. Agrawal, Wenqi Zhu, Xiang Shou, Ajay Nahata; Dept. of Electrical and Computer Eng., Univ. of Utah, USA. We measure the phase sensitive terahertz transmission properties through an array of split ring resonators using time-domain spectroscopy. We also present 3-D FDTD simulation results to support the experimentally observed transmission behavior.

#### FThF2 • 10:30 a.m.

Interaction between Optical Nano-Objects at Metallo-Dielectric Interfaces, Philippe Lalanne, Jean Paul Hugonin; Inst. d'Optique Théorique et Appliquée, France. We elucidate several important aspects of the interaction between nano-objects at metallo-dielectric interfaces. We show that the interaction is mediated by twodifferent fields, the surface plasmon and a wave creeping at the interface.

#### FThF3 • 10:45 a.m.

A Volume-Grating Stokesmeter Based on Photonic Band Gap Structures, Jong-Kwon Lee, John Shen, Shih Tseng, Gour Pati, Selim M. Shahriar; Northwestern Univ., USA. We show polarization-dependent band-gap in a photonic-crystal composed of six rows of 4mm diameter Pyrex rods on a 9mm square lattice using FDTD, and describe how such a structure can be used as a Stokesmeter.

#### Pulse Propagation with a Negative Group Velocity in Erbium Doped Fiber, George M. Gehring, Aaron Schweinsberg, Heedeuk Shin, Robert W. Bovd; Inst. of Optics, Univ. of Rochester, USA. We report on the first experimental demonstration that the peak of a pulse in a medium with negative group velocity does propagate backwards, even though no energy propagates in that direction.

#### FThG2 • 10:30 a.m.

FThG1 • 10:15 a.m.

Propagation of Helmholtz-Gauss Beams through ABCD Optical Systems, Manuel Guizar-Sicairos<sup>1</sup>, Julio C. Gutiérrez-Vega2; 1Inst. of Optics, Univ. of Rochester, USA, <sup>2</sup>Photonics and Mathematical Optics Group, Tecnológico de Monterrey, Mexico. We derive an elegant and closed-form expression for the propagation of a Helmholtz-Gauss beam through an optical ABCD system. The formulation is exemplified with a cosine-Gauss beam propagating in a GRIN medium.

#### FThG3 • 10:45 a.m.

Characterization of Radiometric Particle Levitation in a Laser Beam, Matthew D. Turner, Jacob J. Campbell, Krystle Farnsworth, Mindi Martin, Robert Petersen, Nathan D. Powers, Justin B. Peatross; Brigham Young Univ., USA. We investigate the effects of gravity, ambient gas pressure, and beam structure on the capture and trapping of microscopic opaque particles in a laser beam.

## California at Santa Barbara, USA, Presider

FThH1 • 10:15 a.m. Tutorial

Optoelectronic Devices Based on

Nanostructured Materials, Johann Peter

Reithmaier; Univ. Kassel, Germany. The

tutorial will introduce to semiconductor

nanostructure fabrication technologies

and their applications in new types of

optoelectronic devices, like quantum-dots

lasers and amplifiers as well as new ap-

proaches for the realisation of single-pho-

Johann Peter Reithmaier was born in 1960

in Bavaria, Germany, He studied techno-

logical physics at the TU Munich where

he finished his studies with a diploma

thesis on "Physical effects of active

waveguiding in InGaAsP double-stripe

lasers" in 1987. The experimental work

was performed in the central research in-

stitution of Siemens, Munich. At the same

institution he completed his Ph.D. work

on "Pseudomorphic InGaAs/Ga(Al)As

Heterostructures: Growth and Character-

ization." Afterwards, he entered IBM in

Rüschlikon, Switzerland, working as post-

doc on III/V-epitaxy of new materials for

optoelectronic and fundamental material

research. In 1992, he started work at the

ton sources

# Davton, USA, Presider

## FThl1 • 10:15 a.m. Tutorial

**Coherent Optical Communications:** Fundamentals and Future Prospects, Joseph Kahn, Leonid Kazovsky; Stanford Univ., USA. Nonbinary modulation with coherent detection maximizes spectral efficiency and tolerance to transmission impairments, while enabling effective electrical compensation of impairments. Advances in laser and digital signal processing technologies make coherent detection an increasingly practical alternative.



Joseph M. Kahn received the A.B., M.A. and Ph.D. degrees in physics from University of California at Berkeley in 1981, 1983 and 1986, respectively. From 1987 to 1990, he was at AT&T Bell Laboratories, Crawford Hill Laboratory, in Holmdel, N.J. He demonstrated multi-Gb/s coherent optical fiber transmission systems, setting world records for receiver sensitivity. From 1990 to 2003, he was on the faculty of the Department of Electrical Engineering and Computer Sciences at University of California at Berkeley, performing research on optical and wireless communications. Since 2003, he has been a professor of electrical engineering

See Page 13.

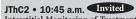
Highland G	Highland H	Highland J	Highland K	NOTES
Frontiers in Optics	Laser Science	Jo	int	
10:15 a.m.–12:00 p.m. FThJ • Spatially Variant Polarization Fields, Polarized Speckle Patterns, Polarized Vortices and Polarization Aberrations II Tom Brown; Univ. of Rochester, USA, Presider	10:15 a.m.–12:15 p.m. LThB • Precision and Quantum Enabled Measurements II Leo Hollberg; NIST, USA, Presider	<b>10:15 a.m.–12:00 p.m.</b> JThC • Optical Imaging of Response to Therapy II Brian Pogue; Dartmouth College, USA, Presider	<b>10:15 a.m.–12:15 p.m.</b> JThD • Attosecond and High Harmonic Generation Presider to Be Announced	
Fh11 • 10:15 a.m. Invited Classification of Depolarizing Mueller Matrices, <i>Russell Chipman; Univ. of Ari-</i> <i>zona, USA</i> . Within the sixteen-dimen- sional space of Mueller matrices, nine degrees of freedom are associated with depolarization which can be visualized using Degree of Polarization Surfaces, and Maps.	<b>LThB1 • 10:15 a.m. Invited</b> Octave Spanning Ti:Sapphire Lasers and Carrier-Envelope Phase Control, Oliver D. Muecke, Lia Matos, Richard Ell, Franz X. Kaertner; MIT, USA. We demonstrate f-to-2f self-referenced 200 MHz octave- spanning Ti:Sapphire lasers with 50 attosecond residual carrier-envelope phase jitter. The intracavity intensity-re- lated carrier-envelope phase dynamics is discussed and a noise analysis of the car- rier-envelope phase-lock loop is pre- sented.	JThC1 • 10:15 a.m. Invited Photodynamic Tumor Vascular Target- ing Enhances Cancer Chemotherapy, Bin Chen <sup>1</sup> , Brian Pogue <sup>2</sup> , Jack Hoopes <sup>2</sup> , Tayyaba Hasan <sup>2</sup> ; 'Univ. of the Sciences in Philadelphia, USA, <sup>2</sup> Dartmouth College, USA, <sup>3</sup> Harvard Medical School, USA. Can- cer drug therapy is limited by inadequate and heterogeneous tumor drug delivery due to the existence of vascular barrier. Photodynamic tumor vascular targeting is shown to disrupt tumor vascular tapa- rier and enhance cancer chemotherapy.	JThD1 • 10:15 a.m. Invited Generation of Attosecond Pulses in Mol- ecules, Pascal Salieres; Saclay, France. No abstract available.	

FThJ2 • 10:45 a.m. Invited

Space-Variant Birefringent Components, Scott McEldowney, Jerry Zeiba, Kim Tan, Paul McKenzie; JDSU, USA. This presentation will review space-variant birefringent components. We present recent advancements in creating these components using Liquid Crystal Polymers (LCP) and sub-wavelength structures. We also discuss how these advancements are enabling design of space-variant components.



Optical Frequency Metrology and Beyond: New Directions with Femtosecond Frequency Combs, Scott Diddams; NIST, USA. While optical frequency metrology experiments employing femtosecond frequency combs are now pushing 17-digit resolution, new comb tools and applications are emerging for direct precision spectroscopy and sensing with spatially and spectrally-resolved comb elements.



Interstitial Monitoring of Treatment-Induced Functional Tissue Changes, Alex Vitkin, Beau Standish, Youxin Mao, Nigel Munce, Adrain Mariampillai, George Y. Liu, Heng Li, Daina Burnes, Stephanie E. Chiu, Victor X. D. Yang; Univ. of Toronto/Ontario Cancer Inst., Canada. Minimally invasive structural and functional imaging is possible deep within tissues via a sub-mm needle. Performing Doppler Optical Coherence Tomography (DOCT) at the tip of 22-gauge probe yields high-resolution maps of tissue microstructure and microvasculature.

#### JThD2 • 10:45 a.m.

Is High Harmonic Generation a Single-Electron Process? Ariel Gordon<sup>1</sup>, Robin Santra<sup>2</sup>, Franz X. Kaertner<sup>1</sup>; <sup>1</sup>MIT, USA, <sup>2</sup>Argonne Natl. Lab, USA. We argue that the bound electrons, set to motion by the recolliding electron, emit much of the radiation during high harmonic generation. This may explain the significantly higher conversion efficiencies found with heavier noble gases.

Highland A	Highland B	Highland C	Highland D	Highland E	Highland F			
Frontiers in Optics								
Commercialization of University and Orphan Technologies—Continued	Best of Topicals— Continued	FThF • Photonic Metamaterials IV— Continued	FThG • General Optics I— Continued	FThH • Nanostructured Materials and Devices— Continued	FThl • Coherent and Quantum Optics in Fibers III—Continued			
NOTES				"Microstructure Laboratory" of the University of Würzburg in the group of Alfred Forchel, where he built-up a research group focusing on nanostructure tech- nologies and their optoelectronic appli- cations. He finished habilitation in 1997 on "Electronic and photonic quantization effects in III/V compound semiconduc- tors: Optical spectroscopy and applica- tions" and became a member of the fac- ulty. Since May 2005, he has been a full professor at the University of Kassel and is Director of the Institute of Nanostructure Technologies & Analytics. He has contributed to and coordinated several European research projects on optoelectronic devices based on nanostructured semiconductors and is author/co-author of more than 300 pub- lications and conference contributions.	at Stanford University. His current re- search interests include single- and multi- mode optical fiber communications, free- space optical communications. Kahn received the National Science Foundation Presidential Young Investigator Award in 1991. He is a fellow of the IEEE. From 1993 to 2000, he served as a technical edi- tor of <i>IEEE Personal Communications</i> <i>Magazine</i> . In 2000, he helped found StrataLight Communications, where he served as Chief Scientist from 2000 to 2003. StrataLight is developing transceiver technology for robust, spectrally efficient optical fiber transmission at 40 Gb/s.			
		FThF4 • 11:00 a.m. Plasmonic "Diode" for Optical Field Rectification, Nader Engheta; Univ. of Pennsylvania, USA. We propose an idea for a lumped nanocircuit element that can effectively act as a "diode", rectifying op- tical field displacement currents. This el- ement can be formed by juxtaposing an epsilon-negative nanostructure with a nonlinear element.	FThG4 • 11:00 a.m. Electromagnetic Field Oscillations in Nucleic Acid Strand, Dhiraj Sinha, Univ. of Cambridge, UK. Analysis of Pi electrons present in nucleic acids using Langevin equation and Nyquist Theorem points towards existence of electromagnetic modes. The energy density of the modes can be augmented under resonance with external electromagnetic waves.	FThH2 • 11:00 a.m. Coherence Properties of CdSe/ ZnCdMgSe Self-Assembled Quantum Dots Photoluminescence under Femtosecond Pulse Excitation, Iosif Zeylikovich', Taposh K. Gayen', Xuecong Zhou', Jorge I. Franco', R. R. Alfano', M. Noemi Perez-Paz', Maria C. Tamargo'; 'Inst. for Ultrafast Spectroscopy and Lasers, City College and Graduate School of CUNY, Dept. of Physics, USA, 'Inst. for Ultrafast Spectroscopy and Lasers, City College and Graduate School of CUNY, Dept. of Chemistry, USA. The photolumi- nescence from quantum dots ensemble excited by femtosecond pulse excitation is shown to be mutually coherent by the observation of the high contrast of the interference fringes.	FTh12 • 11:00 a.m. Invited Raman Scattering Noise in Phase-Insen- sitive and Phase-Sensitive Parametric Processes in Fibers, Paul L. Voss <sup>1,2</sup> , Prem Kumar <sup>3</sup> ; 'Georgia Tech Lorraine, France, <sup>2</sup> Georgia Tech, USA, <sup>3</sup> Northwestern Univ., USA. The non-instantaneous response of the Kerr nonlinearity couples noise to parametric processes in fibers through Raman scattering. We describe theoreti- cal and experimental progress in under- standing this noise and its effect on phase- insensitive and phase-sensitive applications.			

Highland G	Highland H	Highland J	Highland K	NOTES
Frontiers in Optics	Laser Science	Jo	int	
Frontiers in Optics	Laser Science	Jo JThC • Optical Imaging of Response to Therapy II— Continued	Int JThD • Attosecond and High Harmonic Generation—Continued	

Highland A	Highland B	Highland C	Highland D	Highland E	Highland F
Commercialization of University and Orphan Technologies—Continued	Best of Topicals— Continued	Frontiers FThF • Photonic Metamaterials IV— Continued	in Optics FThG • General Optics I— Continued	FThH • Nanostructured Materials and Devices— Continued	FThl • Coherent and Quantum Optics in Fibers III—Continued
NOTES		FThF5 • 11:15 a.m. Systematic Design of High Transmis- sion and Low Dispersion Wide-Band- width Photonic Crystal Waveguide Bends, Murtaza Askari, Mohammad Soltani, Babak Momeni, Ali Adibi; Geor- gia Tech, USA. We present a method for systematic design of photonic crystal waveguide (PCW) bends to achieve high transmission and low dispersion over large bandwidths. We also identify the fac- tors affecting transmission and dispersive properties of bends.	FThG5 • 11:15 a.m. Screening of Excitons in Single, Sus- pended Carbon Nanotubes, Andrew G. Walsh <sup>1</sup> , Nickolas Vamivakas <sup>1</sup> , Yan Yin <sup>1</sup> , Stephen B. Cronir <sup>2</sup> , Bennett B. Goldberg <sup>1</sup> , Selim Unlu <sup>1</sup> , Anna K. Swan <sup>1</sup> ; 'Boston Univ., USA, <sup>2</sup> Univ. of Southern California, USA. We study suspended carbon nanotubes using resonant Raman spectroscopy be- fore and after immersion in water and observe red shifts up to 30 meV in the optical transition energies. We thus quan- tify the effect of screening.	FThH3 • 11:15 a.m. Invited Modeling and Optimization of Mode- Locked Vertical-External-Cavity Sur- face-Emitting Diode Lasers, <i>Josep Mulet</i> , <i>Salvador Balle</i> , Univ. de Illes Balears, Spain. We develop a comprehensive description of passive mode-locking of electrically- driven VECSELs. We demonstrate stable pulses of ~10 ps at 15 GHz, in agreement with experimental results. The optimiza- tion of pulsewidth and mode-locking onset are presented.	
		FThF6 • 11:30 a.m. Disorder-Tolerant Waveguides in Mag- neto-Optical Photonic Crystals, Zheng Wang, Shanhui Fan; Stanford Univ., USA. We explore back-scattering suppression in 2-D magneto-optical photonic-crystal waveguides. A nonreciprocal waveguide is side-coupled to a coupled-resonator optical waveguide, where at certain fre- quency range the forward- and the back- ward-traveling waves are spatially sepa- rated.	FIhG6 • 11:30 a.m. Polarization Change due to Pseudo-Par- allel Transport: Intermediate Rytov- Berry-Chiao Phase and Rotation Sen- sors, Nadia Baranova <sup>1</sup> , Nelson V. Tabiriar <sup>2</sup> , Chang Ching Tsai <sup>2</sup> , Boris Y. Zeldovich <sup>2</sup> ; 'Northrop Grumman Laser Systems, USA, <sup>2</sup> BEAM Corp., USA, <sup>3</sup> CREOL, College of Optics and Photonics, Univ. of Central Florida, USA. Light propagation in inhomogeneous medium or in bent and twisted polarizationally neutral fiber is considered theoretically and studied experimentally. Explicit for- mula is derived for the polarization change, which generalizes Berry's phase for arbitrary ray trajectory.		FTh13 • 11:30 a.m. Ultra Stable All-Fiber Telecom-Band Entangled Photon-Pair Source for Turn- key Quantum Communication Applica- tions, Chuang Liang, Kim Fook Lee, Todd Levin, Jun Chen, Prem Kumar; Northwest- ern Univ, USA. We demonstrate a novel alignment-free all-fiber source for gener- ating telecom-band polarization-en- tangled photon pairs. Up to 91.7% two- photon-interference visibility is observed without subtracting accidental coinci- dences arising from background photons while operating the source at room tem- perature.

Highland G	Highland H	Highland J	Highland K	NOTES
Frontiers in Optics	Laser Science	Joint		
FThJ • Spatially Variant Polarization Fields, Polarized Speckle Patterns, Polarized Vortices and Polarization Aberrations II—Continued	LThB • Precision and Quantum Enabled Measurements II— Continued	JThC • Optical Imaging of Response to Therapy II— Continued	JThD • Attosecond and High Harmonic Generation—Continued	
FTh13 • 11:15 a.m. Interferometry in a Random Medium with Two Coincident Input Beams, Zhenyu Wang, Andrew M. Weiner, Kevin J. Webb; Purdue Univ., USA. A two-beam random interferometer is demonstrated to have a second order speckle intensity frequency correlation with a ripple due to the path-length difference between the input beams and an envelope governed by the scattering medium.	<b>LThB3 • 11:15 a.m.</b> High Resolution Spectroscopy of Opti- cal Lattice-Confined <sup>174</sup> Yb, <i>Chad W.</i> <i>Hoyt<sup>1</sup></i> , <i>Zeb W. Barber<sup>1,2</sup></i> , <i>Chris W. Oates'</i> , <i>Leo W. Hollberg'</i> ; <sup>1</sup> NIST, USA, <sup>2</sup> Univ. of <i>Colorado</i> , USA. We report high resolution spectroscopy of optical lattice-confined <sup>174</sup> Yb atoms. We demonstrate spectro- scopic linewidths as narrow as 4 Hz (full- width at half-maximum) using the highly forbidden clock transition ( <sup>1</sup> S <sub>0</sub> - <sup>3</sup> P <sub>0</sub> ) in a one-dimensional optical lattice.	JThC3 • 11:15 a.m. Coherent and Stimulated Raman Spec- troscopy with Shaped Femtosecond Pulses in Scattering Media, Yuri Rostovtsev <sup>1,2</sup> , Zoe-Elizabeth Sariyanni <sup>1,2</sup> , Warren S. Warren <sup>3</sup> , Marlan O. Scully <sup>1,2</sup> ; <sup>1</sup> Inst. for Quantum Studies, Texas A&M Univ., USA. <sup>3</sup> Princeton Univ., USA. <sup>3</sup> Duke Univ., USA. Femtosecond shaped pulses is used to detect coherent and stimulated Raman scattering in multiscattering me- dia to determine vibrational frequencies and relaxation rates. The technique can be applied to spore detection and tissue microscopy.		
FTh14 • 11:30 a.m. Angular Momentum Exchange in Scat- tering, Chaim Schwartz, Aristide Dogariu; College of Optics and Photonics: CREOL and FPCE, USA. Scattering, which in- volves highly non-paraxial trajectories, cuples spin and orbital angular momen- tum of light. Some polarization effects can be attributed to cases in which the total angular momentum flux density is con- served.	LThB4 • 11:30 a.m. Utra-Stable Compact Optical Atomic Clock, Yann Le Coq, Chris Oates, Leo Hollberg; NIST, USA. We present results on a compact and ultra-stable optical clock using Calcium atoms with very short cycle times. A stability better than 3x10-15 at 1 second, averaging down to mid-10 <sup>-16</sup> at 200 seconds is achieved.	JThC4 • 11:30 a.m. Two-Photon, Two-Channel, Metabolic Imaging of the Organ of Corti, LeAnn M. Tiede, Michael G. Nichols, Richard Hallworth, Kirk Beisel; Creighton Univ., USA. Quantitative two-photon micros- copy of intrinsic NADH and flavoprotein fluorescence was used to characterize the metabolic status of the inner and outer hair cells of the mouse organ of Corti.	SthD4 • 11:30 a.m. Uvited Broadband Isolated Attosecond XUV Pulses, Eric Mevel <sup>1</sup> , Inigo J. Sola <sup>1</sup> , Luc Elouga <sup>1</sup> , Eric Constant <sup>1</sup> , Vasily Strelko <sup>2</sup> , Luigi Poletto <sup>3</sup> , Paolo Villoresi <sup>3</sup> , Giuseppe Sansone <sup>4</sup> , Enrico Benedetti <sup>1</sup> , Jean-Pascal Gaumes <sup>4</sup> , Salvatore Stagira <sup>1</sup> , Catarina Vozzi <sup>4</sup> , Mauro Nisol <sup>1</sup> ; <sup>1</sup> CELIA Bordeaux, France, <sup>2</sup> Russian Acad. of Science, Russian Federation, <sup>1</sup> INFM-D.E.I. Univ. di Padova, Italy, <sup>1</sup> INFM, Politecnico, Italy. For the first time, we observe unambiguous signature of broadband (50 eV) XUV harmonic radiation temporally confined down to an isolated attosecond pulse by applying polarization gating to phase-stabilized- few-cycle laser pulses.	

Highland A	Highland B	Highland C	Highland D	Highland E	Highland F		
Frontiers in Optics							
Commercialization of University and Orphan Technologies—Continued	Best of Topicals— Continued	FThF • Photonic Metamaterials IV— Continued	FThG • General Optics I— Continued	FThH • Nanostructured Materials and Devices— Continued	FThl • Coherent and Quantum Optics in Fibers III—Continued		
NOTES		FThF7 • 11:45 a.m. Observation of Whispering Gallery Resonances in Circular and Elliptical Semiconductor Pillar Microcavities, Vasily N. Astratov <sup>1,2</sup> , Sang Lam <sup>2</sup> , Daniele Sanvitto <sup>2</sup> , Jane A. Timpson <sup>2</sup> , Abbes Tahraou <sup>2</sup> , David M. Whittaker <sup>2</sup> , Maurice S. Skolnick <sup>2</sup> ; 'Univ. of North Carolina at Charlotte, USA, <sup>2</sup> Univ. of Sheffield, UK. We present spectroscopic evidence for exci- tation of whispering gallery resonances in circular and elliptical semiconductor pil- lar microcavites. Due to high Q-factors and small modal volumes these modes can be used in quantum cavity electrody- namics experiments.	FThG7 • 11:45 a.m. Fractional Talbot Effect in High Order Dispersive Media, David Duchesne, Jose Azana, Roberto Morandotti; INRS-EMT, Canada. We show through simulations that repetition rate multiplication of tem- poral periodic pulse trains via the frac- tional Talbot effect is still possible in higher order dispersive media, providing flexibility under different geometries and initial input conditions.	FThH4 • 11:45 a.m. Novel Approach for Design of Low-Loss DBRs for VCSELs, I. M. Safonov <sup>1,</sup> J. A. Sukhoivanov <sup>1,2</sup> , J. Kratz <sup>3</sup> , S. I. Petrov <sup>1</sup> , M. V. Klimenko <sup>1</sup> , O. V. Shulika <sup>1</sup> ; <sup>1</sup> Lab "Photonics", Natl. Univ. of Radio Electron- ics, Ukraine, <sup>2</sup> FIMEE, Univ. de Guanajuato, Mexico, <sup>1</sup> Natl. Training Ctr. for Microelec- tronics, USA. We show theoretically fun- damental existence of heterostructures without discontinuity in one of bands. Such structures can provide extremely low-loss DBRs with superior electrical and optical properties similar or better than those of present counterparts.	FThl4 • 11:45 a.m. Correlated Photon Pairs Using Silicon Waveguides, Qiang Lin, Govind P. Agrawal; Inst. of Optics, Univ. of Roches- ter, USA. We propose to use four-wave mixing inside silicon waveguides for gen- erating correlated photon pairs. We present a theory that includes all noise sources and provides an analytic expres- sion for the pair correlation.		
			FThG8 • 12:00 p.m. Efficient Computation of Rotationally- Symmetric Nonparaxial Fields in Terms of Spherical Waves with Complex Foci, Miguel A. Alonso <sup>1</sup> , Riccardo Borghi <sup>2</sup> , Massimo Santarsiero <sup>2</sup> ; <sup>1</sup> Inst. of Optics, Univ. of Rochester, USA, <sup>2</sup> Univ. Roma Tre, Italy. A scheme for computing rotationally-symmetric nonparaxial fields is proposed, based on a complete or- thonormal basis given by combinations of spherical waves focused at imaginary points, whose location is chosen to opti- mize convergence.				

12:00 p.m.-1:30 p.m. Lunch Break (On Your Own)

Thursday, October 12

Polarization Fields, Polarized Speckle Patterns, Polarized Vortices and	Highland H Laser Science LThB • Precision and Quantum Enabled Measurements II—	Highland J Joi JThC • Optical Imaging of	Highland K	NOTES
ThJ • Spatially Variant Polarization Fields, Polarized Speckle Patterns, Polarized Vortices and	LThB • Precision and Quantum Enabled	JThC • Optical Imaging of	int	
Polarization Fields, Polarized Speckle Patterns, Polarized Vortices and	Quantum Enabled			
Polarization	Continued	Response to Therapy II— Continued	JThD • Attosecond and High Harmonic Generation—Continued	
olarization Singularities of Focused, adially Polarized Fields, Robert W. choonover <sup>1,2</sup> , Taco D. Visser <sup>2</sup> ; <sup>1</sup> Univ. of Il- nois at Urbana Champaign, USA, <sup>2</sup> Free niv., Netherlands. The state of polariza- on of focused, radially polarized electro- agnetic fields is examined. Several types fpolarization singularities exist and their lationship is investigated. We demon- rate that polarization singularities can	LThB5 • 11:45 a.m. A Microfabricated High Performance Magnetometer, Brad Lindseth <sup>1,2</sup> , Peter D. D. Schwindt <sup>1</sup> , Svenja Knappe <sup>1</sup> , Vishal Shah <sup>1,2</sup> , Li-Anne Liew <sup>1</sup> , John Moreland <sup>1</sup> , John Kitching <sup>1</sup> ; 'NIST, USA, <sup>2</sup> Univ. of Colo- rado, USA. We report the operation of a microfabricated atomic magnetometer using the M <sub>x</sub> configuration. A device size of a few millimeters achieves a magnetic field noise limited sensitivity of 5.9 pT/ Hz <sup>1/2</sup> over a 1-100 Hz bandwidth.	JThC5 • 11:45 a.m. Influence of <i>in vitro</i> Experimental Con- ditions on Drug Diffusion in Cornea and Sclera, Kirill V. Larin, Mohamad G. Ghosn; Univ. of Houston, USA. Diffusion of several chemical agents in rabbit cor- nea and sclera (dissected and in whole eyeballs) was studied using OCT tech- nique. Demonstrated, that permeability coefficients for the same agents are sig- nificantly different in different experi- mental conditions.		
	LThB6 • 12:00 p.m. Magnetic Resonance in an Atomic Vapor Excited by a Mechanical Resonator, Mat- thew D. Eardley, Ying-Ju Wang, Svenja Knappe, John Moreland, Leo Hollberg, John Kitching; NIST-Boulder, USA. We demon- strate direct resonant interaction between a magnetic cantilever and Rubidium atomic spin. The coupled system may enable development of low-power, high performance sensors as well as cold atom manipulation and quantum control.		JThD5 • 12:00 p.m. Femtosecond Enhancement Cavities for High-Harmonic Generation, R. Jason Jones, Kevin D. Moll, Michael J. Thorpe, Jun Ye; JILA, NIST and Univ. of Colorado at Boulder, USA. We demonstrate high- harmonic generation at high repetition rates using a passive enhancement cavity and propose improved cavity geometries. This source provides a frequency comb in the VUV for high-resolution spectros- copy.	
	12:00 p.m.–1:30 p.m. Lu	nch Break (On Your Own)		

Thursday, October 12

Highland A	Highland B	Highland C	Highland D	Highland E	Highland F
		Frontiers	in Optics		
<b>1:00 p.m.–3:10 p.m.</b> <b>20 Years of CPA</b> <i>See Page 14.</i>	1:30 p.m.–3:15 p.m. FThK • Microstructured Waveguides and Devices Stephen Hughes; Queen's Univ., Canada., Presider	1:30 p.m.–3:15 p.m. FThL • Optical Chip and Nonlinear Metamaterials Toshihiko Baba; Yokohama Natl. Univ., Japan., Presider	1:30 p.m.–3:00 p.m. FThM • Single Cycle Pulses and Pulse Measurement David N. Fittinghoff; LLNL, USA, Presider	1:30 p.m.–3:15 p.m. FThN • Novel Fibers and Fiber Lasers Presider to Be Announced	1:30 p.m.–3:15 p.m. FThO • Nano- and Micro- Enhancement of NLO Effects III Baldemar Ibarra-Escamilla; INAOE, Mexico., Presider
	FThK1 • 1:30 p.m. Large Group Index Birefringence in Sili- con-on-Insulator Photonics Nano- Waveguides, David Duchesne <sup>1</sup> , Roberto Morandotti <sup>1</sup> , Pavel Cheben <sup>2</sup> , Boris Lamontaone <sup>2</sup> , Davicio Xu <sup>2</sup> , Sirefried Ian <sup>2</sup> :	FThL1 • 1:30 p.m. Invited Chip-Scale All-Optical Group Delay, Yurii Vlasov, Fengnian Xia, Lidija Sekaric, Erik Dulkeith, Solomon Assefa, William Green, Martin O'Boyle, Hendrik Hamann, Sharee McNab; IBM Thomas J. Watson Res.	FThM1 • 1:30 p.m. Spatially Resolved Spectral Interferom- etry, Pamela R. Bowlan, Pablo Gabolde, Aparna Shreenath, Selcuk Akturk, Rick Trebino; School of Physics, Georgia Tech, USA We present an alignment-free bioh-	FThN1 • 1:30 p.m. Coherent Proximity Sensor with High Density Fiber Array, Yuan Luo, Lina Arauz, Jose Castillo, Jennifer Barton, Raymond Kostuk; ECE Dept. and Optical Sciences Ctr. Juniv of Arizona. USA A lin-	FTh01 • 1:30 p.m. Invited Photonic Metamaterials: From Linea Nonlinear Optics, Vladimir M. Shala Alexander V. Kildishev <sup>1</sup> , Thomas A. Ki Vladimir P. Drachev <sup>1</sup> , Alexander K. Pop <sup>1</sup> Purdue Univ., USA, <sup>2</sup> Maximilians-Ur

Lamontagne<sup>2</sup>, Danxia Xu<sup>2</sup>, Siegfried Janz<sup>2</sup>; <sup>1</sup>INRS-EMT, Canada, <sup>2</sup>Natl, Res. Council of Canada, Canada. Through polarisation beating and Fabry-Perot measurements, we determine a large group index birefringence of up to 0.6 in SOI nanowaveguides of various dimensions. We confirm our results numerically and find various regimes of anomalous dispersion.

FThK2 • 1:45 p.m. Silicon Slot-Waveguide as NOEMS Photonic Platform, Vilson R. Almeida<sup>1</sup>, Roberto R. Panepucci<sup>2</sup>; <sup>1</sup>Inst. de Estudos Avancados (IEAv-CTA), Brazil, 2Florida Intl. Univ. (FIU), USA. We present useful functionalities for Nano-Opto-Electro-Mechanical System (NOEMS) devices based on the evanescent-wave bonding acting on silicon slot-waveguides.

Sharee McNab; IBM Thomas J. Watson Res. Ctr., USA. Recent results on ultra-compact optical delay lines based on SOI photonic wires and photonic crystals are reviewed. On-chip group delays exceeding 4 bits have been successfully demonstrated for bandwidth of 10Gbps within footprint of 0.1mm<sup>2</sup>.

USA. We present an alignment-free, highspectral-resolution version of spectral interferometry using optical fibers and spatial fringes. We demonstrate this technique by measuring temporal chirp, a 14ps double-pulse, and a double train of pulses.

FThM2 • 1:45 p.m. **Complete Pulse Characterization from** MOSAIC Envelopes and Pulse Spectrum, Balakishore Yellampalle, Richard D. Averitt, Antoinette J. Taylor; Los Alamos Natl. Lab, USA. Although MOSAIC offers a sensitive approach for chirp characterization, the chirp from this method is not necessarily unique. We demonstrate complete and unambiguous ultrashort pulse characterization using an additional spectral measurement and a new algorithm.

Sciences Ctr., Univ. of Arizona, USA. A lin-Germany, 3Univ. of Wisconsin, USA. Reear, high density single mode fiber (SMF) cent progress in optical negative-index array with 15µm center spacing was fabmaterials is reviewed. Matched impedricated and used to make coherent disance and compensated losses due to optance measurements. Objects were detimized design and gain material can lead tected up to 250µm from the fiber without to 100% transmission. The extraordinary nonlinear optical properties of NIMs are

also discussed.

#### FThN2 • 1:45 p.m.

a lens.

Comprehensive Characterization of Nano-Scale Optical Microfiber Nonuniformities, Misha Sumetsky, Yury Dulashko, John M. Fini, Arturo Hale, Jeffrey W. Nicholson; OFS Labs, USA. We demonstrate a novel, simple, and comprehensive method for probing optical microfiber surface and bulk distortions with subnanometer accuracy. These results explain observed transmission losses in silica microfibers and open broad opportunities for microfiber investigation.

# Highland G

# **Frontiers in Optics**

1:30 p.m.-3:15 p.m. FThP • Spatially Variant **Polarization Fields**, **Polarized Speckle Patterns, Polarized Vortices and Polarization Aberrations III** Scott McEldowney; JDS Uniphase, USA, Presider

FThP1 • 1:30 p.m. Invited

Nanometrology Using Spatially-Variant Optical Polarization, Qiwen Zhan; Univ. of Dayton, USA. We report the designs and implementations of microellipsometer as well as near-field scanning optical microscope using spatial polarization symmetry. Their applications in semiconductor metrology will be discussed.

1:30 p.m.-3:15 p.m. FThQ • General Optics II Miguel A. Alonso; Inst. of Optics, Univ. of Rochester, USA, Presider

FThQ1 • 1:30 p.m. Dependence of the Degree of Polarization on the Degree of Coherence in Stochastic Electromagnetic Beams, Mohamed F. Salem<sup>1</sup>, Olga Korotkova<sup>2</sup>, Emil Wolf<sup>1,2</sup>; <sup>1</sup>College of Optics and Photonics, CREOL and FPCE, Univ. of Central Florida, USA, <sup>2</sup>Dept. of Physics and Astronomy and the Inst. of Optics, Univ. of Rochester, USA. We will show that two light beams may have different degrees of polarization, even though they have the same sets of Stokes parameters in the source plane. Reasons for this will also be discussed.

### FThQ2 • 1:45 p.m.

Scattering of Light from Quasi-Homogeneous Sources by Quasi-Homogeneous Media, Taco D. Visser<sup>1,2</sup>, David G. Fischer<sup>3</sup>, Emil Wolf<sup>2,4,5</sup>; <sup>1</sup>Free Univ., Netherlands, <sup>2</sup>Inst. of Optics, Univ. of Rochester, USA, 3NASA Glenn Res. Ctr., USA, 4Dept. of Physics and Astronomy, Univ. of Rochester, USA, 5College of Optics, CREOL, Univ. of Central Florida, USA. The field generated by scattering of light from a quasi-homogeneous source on a quasihomogeneous, random medium is investigated. Two new reciprocity relations (sometimes called 'uncertainty relations') for the far field are derived.

# NOTES

Highland A	Highland B	Highland C	Highland D	Highland E	Highland F
		Frontiers	in Optics		
20 Years of CPA— Continued	FThK • Microstructured Waveguides and Devices— Continued	FThL • Optical Chip and Nonlinear Metamaterials— Continued	FThM • Single Cycle Pulses and Pulse Measurement— Continued	FThN • Novel Fibers and Fiber Lasers—Continued	FThO • Nano- and Micro- Enhancement of NLO Effects III—Continued
	FThK3 • 2:00 p.m. Optical Isolator Based on a Rectangular Waveguide with Helical Grooves, Gennady Shvets, Simeon Trendafilov; Univ. of Texas at Austin, USA. Rectangular waveguide with slanted grooves in its sidewalls can be used as an optical isola- tor due to the chirality effect. Even the crudest implementations of chirality are shown to exhibit significant directional asymmetry.	FThL2 • 2:00 p.m. Design, Fabrication and Characteriza- tion of Photonic Crystal Directional Couplers, Mohammad Soltani, Siva Yegnanarayanan, Ali Adibi; Georgia Tech, USA. Systematic design of directional couplers in photonic crystals with con- trolled coupling length are proposed and experimentally demonstrated. Coupler and waveguide bends are simultaneously optimized for frequency overlap and ef- ficient waveguide coupling and bending.	FThM3 • 2:00 p.m. Single-Cycle Pulse Generation in Pho- tonic Nanowires, Mark A. Foster <sup>1</sup> , Alexander L. Gaeta <sup>1</sup> , Qiang Cao <sup>2</sup> , Rick Trebino <sup>2</sup> ; <sup>1</sup> Cornell Univ, USA, <sup>2</sup> Georgia Tech, USA. Photonic nanowires exhibit broad regions of anomalous group-veloc- ity dispersion and large effective nonlinearities allowing for efficient pulse self-compression. Experimentally, we demonstrate self-compression of 30-fs pulses to 2.93 fs, which corresponds to 1.1 optical cycles.	FThN3 • 2:00 p.m. Impact of Structural Parameter Devia- tions in Hollow-Core Photonic Crystal Fibers, Ronald Holzlohner <sup>1</sup> , Peter J. Rob- erts <sup>2</sup> , <sup>1</sup> European Southern Observatory (ESO), Germany, <sup>2</sup> Technical Univ. of Den- mark, Denmark. We numerically study the sensitivity of fiber attenuation in hollow- core photonic crystal fibers (HC-PCFs) to deviations in structural parameters using a finite-element mode solver. We find the highest sensitivity to wavelength and core wall thickness.	FThO2 • 2:00 p.m. Opto-Excited Vibration of a Micron- Scale On-Chip Sphere, <i>Tal Carmon, Kerry</i> <i>J. Vahala; Caltech, USA.</i> >1GHz optically- induced vibrations are demonstrated in an on-chip micron-scaled device in which radiation pressure of a (CW) optical in- put pushes the structure to mechanically oscillate. Many mechanical eigen-modes are investigated.
	FThK4 • 2:15 p.m. Parallel Anti-Symmetric Waveguide Bragg Gratings, Jose E. Castillo, Jose M. Castro, Raymond K. Kostuk, David F. Geraghty; Electrical and Computer Engi- neering, Univ. of Arizona, USA. We theo- retically demonstrate parallel anti-sym- metric waveguide Bragg gratings within a two-mode waveguide with mode con- versions. This is the functional equivalent of superimposed Bragg gratings in silica- on-silicon without requiring multi-level etches.	FThL3 • 2:15 p.m. Radiation Loss of Coupled-Resonator Waveguides Can Be Much Lower than for Single Resonators, Michelle L. Povinelli, Shanhui Fan; Stanford Univ., USA. We calculate the radiation loss rate of coupled-resonator optical waveguides in photonic-crystal slabs. In certain cases, the loss can be an order of magnitude lower than for a single resonator alone.	FThM4 • 2:15 p.m. Ultrashort Pulse Characterization Us- ing a Compact Spectral Shearing Inter- ferometer, Simon-Pierre E. Gorza <sup>1</sup> , Aleksandr S. Radunsky <sup>1</sup> , Ian A. Walmsley <sup>1,2</sup> , Piotr Wasylczyk <sup>2</sup> i Oxford Univ., UK, <sup>2</sup> Inst. of Experimental Physics, Warsaw Univ, Poland. We present a simple and compact implementation of SPIDER using a single long nonlinear crystal that allows us to accurately characterize pulses down to 30 fs, over the 740-900 nm tuning range.	FThN4 • 2:15 p.m. Gain Apodization in Highly-Doped Fiber DFB Lasers, Weihua Guan, John R. Marciante; Lab for the Laser Energetics and the Inst. of Optics, Univ. of Rochester, USA. Axial gain apodization can lead to lower thresholds for fiber DFB lasers. Modeling shows the lasing threshold is reduced over 21% for a phase-shifted DFB laser with- out penalty on spectral-mode discrimi- nation.	FTh03 • 2:15 p.m. Using Shape-Controlled Gold Nanorods for Surface Enhanced Raman Spectros- copy (SERS), Kvar C. L. Black, Christophe Juncker, Tim Troutman, Joseph Simmons, Marek Romanowski; Univ. of Arizona, USA. Raman spectroscopy is plagued by low signal. Shape-controlled gold nanorods with infrared plasmon reso- nances were used for enhancement of the Raman signal of aminothiophenol (p- MA), resulting in nonlinear characteris- tics and a maximum enhancement ~10 <sup>5</sup> / molecule.
	FThK5 • 2:30 p.m. Invited Micro-Ring Lasers in Digital Optical Signal Processing, Martin T. Hill; Technische Univ. Eindhoven, Netherlands. Here the use of micro-ring lasers as digi- tal processing elements is outlined. Ring lasers combined with a passive ring reso- nator can make Boolean complete logic functions, satisfying all requirements nec- essary for interconnection and cascading.	FThL4 • 2:30 p.m. Compact On-Chip Photonic Crystal Spectrometers for Integrated Sensing Applications, Babak Momeni, Ali A. Eftekhar, Majid Badieirostami, Jiandong Huang, Murtaza Askari, Saeed Mohammadi, Ehsan Shah Hosseini, Mohammad Soltani, Ali Adibi; Georgia Tech, USA. We use three unique disper- sive properties of photonic crystals (superprism effect, negative diffraction, and negative refraction) to implement a compact integrated spectrometer that iso- lates signal from stray light to be used in sensing applications.	FThM5 • 2:30 p.m. Repetition-Rate Multiplication Using Phase-Only Line-by-Line Pulse Shaping, José Caraquitena, Zhi Jiang, Daniel E. Leaird, Andrew M. Weiner, Purdue Univ, USA. We demonstrate a technique for all- optical, tunable pulse repetition-rate multiplication based on spectral line-by- line control. In particular, two to five times multiplication of a 9-GHz source is achieved.	FThN5 • 2:30 p.m. Filamentation Analysis in Large-Mode- Area Fiber Lasers, Lei Sun, John R. Marciante; Lab for Laser Energetics and Inst. of Optics, Univ. of Rochester, USA. We drive an analytic expression for filament gain in fiber lasers due to self focusing. The filamentation process has two thresh- olds that must be met, with beam-qual- ity degradation occurring for peak pow- ers above a megawatt.	FTh04 • 2:30 p.m. Capture-Induced Quantum Dot Coherences Controlled by Traveling Wave Packets of Different Spatial Exten- sion, Doris Reiter, Vollrath Martin Axt, Tilmann Kuhn; Westfälische Wilhelms- Univ. Münster, Germany. The injection of two wave packets with different spatial extensions is used to control the coherences, which build up when travel- ing wave packets are captured into a quan- tum dot.

# Highland G

FThQ • General Optics II-

### **Frontiers in Optics**

Continued

FThP • Spatially Variant Polarization Fields, Polarized Speckle Patterns, Polarized Vortices and Polarization Aberrations III—Continued

FThP2 • 2:00 p.m. Invited

Polarization Vortices and Partial Coherence, Thomas G. Brown; Inst. of Optics, Univ. of Rochester, USA. An illumination system which has a polarization vortex in its point spread function produces interesting effects in imaging. We discuss experiment and theory directed to the incoherent superposition of polarization vortices.

### FThQ3 • 2:00 p.m.

Scalar Approximation to Describe Depolarized Light: Equation for Refraction when Impedance is Constant, Chang Ching Tsai, Boris Y. Zeldovich; CREOL, College of Optics and Photonics, Univ. of Central Florida, USA. Scalar wave equation is derived, which describes refraction due to propagation speed inhomogeneities in assumption of constant impedance Z. This Z-Helmholtz equation yields surprisingly good description of situations with depolarized light sources and unpolarized detectors.

FThQ4 • 2:15 p.m.

Rotational Doppler Shifts for Electromagnetic Fields of Arbitrary State of Coherence and Polarization, *Greg Gbur<sup>1</sup>*, *Girish S. Agarwal*<sup>2</sup>; <sup>1</sup>Univ. of North Carolina at Charlotte, USA, <sup>2</sup>Oklahoma State Univ., USA. The rotational Doppler shift is studied for partially coherent and partially polarized fields. It is shown that both the degree of polarization and the state of coherence affect the spectrum in the rotated frame.

### FThP3 • 2:30 p.m. Orbital Angular Momentum Switching

of Optical Vortices, Luat T. Vuong<sup>1</sup>, Amiel A. Ishaaya<sup>1</sup>, Taylor D. Grow<sup>1</sup>, Alexander L. Gaeta<sup>1</sup>, Eric R. Eliel<sup>2</sup>, 'Dept. of Applied and Engineering Physics, Cornell Univ., USA, <sup>2</sup>Huygens Lab, Leiden Univ., Netherlands. We show that co-propagating non-radially-symmetric phase vortices experience a nonlinear transfer of orbital angular momentum between circularly-polarized components in Kerr media. We investigate how this exchange depends on power and vortex topological charge.

#### FThQ5 • 2:30 p.m.

Pulse Polarization Splitting in a Transient Wave Plate, Klaus K. Hartinger, Randy A. Bartels; Colorado State Unix, USA. We demonstrate propagation of ultrafast laser pulses through transiently aligned, linear molecules, acting as a transient wave plate, under conditions of strong phase modulation. The resulting decomposition into two distinct, orthogonally polarized pulses is shown.

# NOTES

Highland A	Highland B	Highland C	Highland D	Highland E	Highland F			
	Frontiers in Optics							
20 Years of CPA— Continued	FThK • Microstructured Waveguides and Devices— Continued	FThL • Optical Chip and Nonlinear Metamaterials— Continued	FThM • Single Cycle Pulses and Pulse Measurement— Continued	FThN • Novel Fibers and Fiber Lasers—Continued	FThO • Nano- and Micro- Enhancement of NLO Effects III—Continued			
		FThL5 • 2:45 p.m. Magnetic Opals: Observation of Magne- tization-Induced Second-Harmonic Generation in 3-D Magnetophotonic Crystals, Oleg Aktsipetrov <sup>1</sup> , Tatyana Murzina <sup>1</sup> , Ruslan Kapra <sup>1</sup> , Jane Kim <sup>1,2</sup> , Dmitrii Kurdyukov <sup>3</sup> , Savelii Kaplan <sup>3</sup> , Valerii Golubev <sup>2</sup> ; <sup>1</sup> Moscow State Univ., Russian Federation, <sup>2</sup> Physics Dept., Univ. of California at Berkeley, USA, <sup>3</sup> Ioffe Physico-Technical Inst., Russian Federa- tion. 3-D magnetophotonic crystals based on opals impregnated by Bi-substituted iron-yttrium garnet are fabricated. Mag- netization-induced effect (nonlinear magneto-optical Kerr effect) in second- harmonic generation is observed.	FThM6 • 2:45 p.m. Single-Shot Holographic Technique for Measuring the Complete Electric Field of an Ultrashort Pulse, Pablo Gabolde, Rick Trebino; Georgia Tech, USA. We present a new technique, Full Informa- tion from a Single Hologram (FISH), to measure the complete spatiotemporal profile of femtosecond pulses on a single shot, using multiple digital holograms si- multaneously recorded at different fre- quencies.	FThN6 • 2:45 p.m. Stimulated Brillouin Scattering (SBS) in Photonic Crystal Fibers (PCF), Jean Toulouse, Radha Pattnaik, John McElhenny; Lehigh Univ, USA. We have investigated Stimulated Brillouin Scatter- ing (SBS) in several different Photonic Crystal Fibers (PCF). We present results on a new Brillouin peak in these fibers and propose an explanation for its origin in those fibers.	<b>FThO5 • 2:45 p.m.</b> Subwavelength Atom Localization via Coherent Population Trapping, Kishor T. Kapale <sup>12</sup> , Girish S. Agarwal <sup>2</sup> ; <sup>1</sup> PL, USA, <sup>2</sup> Dept. of Physics and Astronomy, Louisi- ana State Univ., USA, <sup>3</sup> Dept of Physics, Oklahoma State Univ., USA. We present an atom-localization scheme based on CPT driven by a standing-wave field. The population in one of the ground states experiences a fringe pattern similar to that of a Fabry-Perot interferometer causing atom localization.			
	FThK6 • 3:00 p.m. High-Q Silicon Microcavities for Chip Scale Integrated Optics, Mohammad Soltani, Siva Yegnanarayanan, Ali Adibi; Georgia Tech, USA. Fabrication and ex- perimental characterization of high Q sili- con microdisk resonators with planar- integrated input-output coupling waveguides is reported. Resonator-on- substrate devices are compared with un- dercut resonators. A record high Q of 0.5x10° for resonator-on-substrate is ex- perimentally measured.	FThL6 • 3:00 p.m. Enhanced Second-Harmonic Genera- tion in 3-D Gallium Nitride and Silicon Photonic Crystals, Oleg Aktsipetrov <sup>1</sup> , Andrei Fedyanin <sup>1</sup> , Dmitrii Kurdyukov <sup>2</sup> , Valerii Golubev <sup>2</sup> ; <sup>1</sup> Moscow State Univ., Russian Federation, <sup>2</sup> Ioffe Physico-Techni- cal Inst., Russian Federation. Enhancement of optical second-harmonic generation due to nonlinear diffraction is demon- strated in 3-D photonic crystals based on silica opals impregnated by GaN and Si.		FThN7 • 3:00 p.m. Investigation of Novel Materials for Microspherical Lasers, Sile Nic Chormaic <sup>1,2</sup> , Jonathan Ward <sup>1,2</sup> , Danny O'Shea <sup>1,2</sup> , Brian Shortt <sup>1,2</sup> ; 'Cork Inst. of Technology, Ireland, <sup>2</sup> Tyndall Natl. Inst., Ireland. We report on using a variety of erbium-doped glasses for the fabrication of microspherical lasers, based on whis- pering gallery mode resonators. Green fluorescence and lasing in the C-band have been observed.	<b>FTh06 • 3:00 p.m.</b> Study of the Dispersion of Nonlinear Refraction in InSb, Claudiu M. Cirloganu, David J. Hagan, Eric W. Van Stryland; CREOL, USA. We studied the nonlinear refraction due to bound elec- trons in InSb using femtosecond pulses in the range of 8-13 μm and show that the nonlinear refraction coefficient changes sign at a wavelength around 10 μm.			

3:15 p.m.–5:00 p.m. Quantum Optics and Quantum Information Teaching Experiments, Highland H

3:15 p.m.-9:00 p.m. Science Educators' Day, Lilac Ballroom

### 3:30 p.m.-7:00 p.m. 20 Years of CPA, Highland A

Thursday, October 12

# Highland G

# **Frontiers in Optics**

FThP • Spatially Variant **Polarization Fields. Polarized Speckle Patterns, Polarized Vortices and** Polarization **Aberrations III—Continued** 

### FThP4 • 2:45 p.m.

Optical Modeling with Spatially Variant Polarization Fields, Frank Wyrowski<sup>1</sup>, Hagen Schimmel<sup>2</sup>; <sup>1</sup>Friedrich Schiller Univ. Jena, Germany, <sup>2</sup>LightTrans GmbH, Germany. Harmonic electromagnetic fields may be globally or locally polarized. In the latter case the state of polarization varies spatially. An electromagnetic representation and propagation of spatially variant polarization fields through optical systems is presented.

#### FThP5 • 3:00 p.m. Polarization Singularities Maps of Bio-

logical Tissues Images, Yuriy A. Ushenko, Oleg V. Angelsky, Aleksandr G. Ushenko; Chernivtsi Natl. Univ., Ukraine. It has been shown that the 3rd and the 4th statistical moments of the linear density of the singular points of polarization are the most sensitive towards the optical-geometric structure of the biological tissue.

### FThQ • General Optics II-Continued

### FThQ6 • 2:45 p.m.

Slow Light Using Biological Bacteriorhodopsin Film, Pengfei Wu; New Span Opto-Technology Inc., USA. Group velocity of light is reduced to 0.091µm/s in a biological film. Exploiting flexible photodynamics for coherent photoisomerization oscillation, the velocity is alloptically controlled. Ultraslow light is observed at microwatt level, indicating high energy efficiency.

### FThQ7 • 3:00 p.m.

Laser Spectroscopy of Ultracold Metastable Helium Atoms, Lesa J. Byron, Oscar Turazza, Robert G. Dall, Andrew G. Truscott, Kenneth G. Baldwin; Australian Natl. Univ., Australia. A Bose-Einstein condensation experiment is used to create ultracold metastable helium  $(2^{3}S_{1})$  atoms which are probed by a 389nm laser connecting with the 3<sup>3</sup>P state to study photoassociation in the short-lived molecular states thus created.

## NOTES

# FiO/LS/OF&T/OPE Key to Authors and Presiders

### Presentation numbers are listed alphabetically, not chronologically.

Abdeldavem, Hossin A. - LWB5 Abdulkadvrov, M. A. - OFWB2 Achiam, Yaakov - FMD4 Acioli, L. H. - LWB2 Acosta-Plaza, Eva - OFTuA3 Adachi, Chihaya - OPTuB1 Adelmann, C. – LTuC4 Adibi, Ali - FMB4, FMB6, FThF5, FThK6, FThL2, FThL4, FTuO3, JWD16, **IWD82**, **IWD83** Agarwal, G. S. - LThA5, LTuJ5 Agarwal, Girish S. – FThO5, FThQ4, FWB2 Aggarwal, Ishwar - FWW3 Agostini, Pierre - JThD3, JTuB3 Agrawal, Amit K. - FThF1 Agrawal, Govind P. - FThI4, FTuR, FWM5 Aguilera-Cortés, Luz A. - FThA6 Ahmad, Kamran - FMM2 Ahmed, Ergin H. - JWD119 Aiello, Andrea - FWQ1, LWD5 Aitchison, J. Stewart - FWE2, LMF9 Akozbek, Neset - FMH3, ITuC2 Aktsipetrov, Oleg A. - FTuL4, FThL5, FThL6, FWE3, FWU6, JSuA58, JSuA67, JWD68 Akturk, Selcuk - FThM1, IWD33, IWD35 Albonesi, David H. - FWO2 Alejo-Molina, Adalberto - FThA6, JWD26, IWD92 Alekseyev, Leonid V. - FMA2, FMH5 Alencar, Marcio Andre R. C. - LWE6 Alessi, David - IThB4 Alfano, Robert R. - FThH2, JThB5 Alferness, Rod - FTuH Ali Khan, Irfan - FMI4, IWD74 Allaart, Klaas - JSuA71 Allen, Paul J. - JWD88 Almeida, Vilson R. – FThK2 Alonso, Miguel A. - FThE1, FThG8, FThQ, IWD14, IWD40 Al-Saleh, Mohammad - JSuA20 Alsayed, Ahmed M. - LMD2, LMH2, LMH4 Altepeter, Joseph - FWB1 Altucci, C. - JTuA1, JTuA1 Altug, Hatice - LWG2 Alù, Andrea - FMH2, FTuC2, JWD18, JWD19

Abashin, Maxim - FWI1

Alvardo-Mendez, Edgar - JWD22 Alves Junior, Severino – JWD111 Alv, Moustafa H. - ISuA8 Amberg, Martin - OFMC13 Amer, M. – JSuA2 Amin, Khalid – FWP1, JThA4 Amonette, Jake - JWD131 Anastasio, Mark A. - FMI5 Anderlini, Marco - JWD114 Andersen, Mikkel - LMG3 Andersen, Ulrik – FTuR5 Anderson, D. Z. - LMG2 Anderson, Erik H. - FMC5, JSuA21, JTuB5 Anderson, Kevin - LWE7 Anderson, Matthew E. - FTuF4, IWD126 Anderson, Neil - LTuF4 Andrade-Lucio, Jose A. - FThA6, JWD22 André, Paulo S. B. - FMI3 Andresen, Esben R. - FWD2 Angelsky, Oleg V. - FThP5 Anguiano-Morales, Marcelino - JSuA36 Anheier, Norman C. - JWD88 Antunes, Paulo F. C. - FMI3 Anzueto-Sanchez, G. - JSuA62 Apostol, Adela – FTuU6, FWY6 Aptowicz, Kevin B. - LMH4 Aramburu, Ibon – ISuA20 Arauz, Lina – FThN1 Arce-Diego, Jose L. - JWD112 Arena, Dario - JSuA27 Arias, Ana Claudia - OPWD1 Arie, Ady - FTuC7 Arimondo, Ennio - LWF5 Armani, Andrea M. - FTuD5 Armiento, Craig - FTuP3 Arrovo Carrasco, Maximino L. - IWD129, JWD39, JWD79, JWD94 Arroyo Vélez, Alma - JWD39 Artemvev, M. V. - LWE2 Arthur, John - FTuG3 Asada, Takuo - FMC3 Asakawa, Hisashi - JWD5 Ashbaugh, C. - LTuE2, LTuE5 Ashbaugh, Court - LTuH4 Ashili, Shashanka P. - FTuB6 Ashok, Amit - FWH4, FWH5 Askari, Murtaza - FThF5, FThL4, FTuO3 Assefa, Solomon - FThL1 Assoufid, Lahsen - FTuG

Astratov, Vasily N. - FThF7, FTuB6 Athale, Ravindra Anant - FWB, FWH2, FWT Atkins, Chris – JWD49 Atkins, Robert - FWO3 Attwood, David T. - FMC5, JSuA21, JTuB5 Aubin, Seth - FTuX5 Audebert, Patrick - JWG6 Auner, Gregory W. - FWI5 Avendaño-Alejo, Maximino - OFMC9 Averbukh, Ilya S. - FTuF3, JTuA5 Averchi, Alessandro - JThB3 Averitt, Richard D. - FThM2 Avouris, Phaedon - LTuL1 Avrutsky, Ivan - FWI5 Awschalom, David - LTuC1 Axt, Vollrath M. - FThO4 Azana, Jose - FThG7 Aziz, Hany - OPMA4 Baba, Junko – JWD5 Baba, Toshihiko - FThL, FTuI1 Babchenko, Anatoly – JWD50 Backman, Vadim - FTuQ2 Badieirostami, Majid - FThL4, JWD16 Badizadegan, Kamran - FTuE1, FTuE3, FTuE5 Baer, E. - FWK4 Bagnato, Vanderlei S. - JWD55 Bagnoud, V. - FTuS2 Bahabad, Alon - FTuC7 Bahder, Thomas B. - FMI4 Baheti, Pawan - FWH4 Bahk, S. W. - FTuS2 Bahrawi, M. - JSuA2 Bailey, William – FTuT2 Baker, S. - JTuA1 Balaji Ganesh, A. - JWD13 Balda, Rolindes - ISuA20 Baldacchini, Giuseppe - OPTuA3 Baldacchini, Tommaso - OPTuA3 Baldwin, Kenneth G. - FThQ7, FTuL5 Baleine, Erwan – FWY2 Balik, Salim – LTuK6 Balle, Salvador - FThH3 Bambot, Shabbir - FTuQ3 Bandelow, Uwe - FThD6 Bandi Nagabhushan, Thejesh - LTuK3 Bandrauk, Andre - JWB4

Bandres, Miguel A. - FTuN4, JWD2 Banin, U. - LWE2 Bao, Xiaoyi - JWD132 Bar, Leah – FWR5 Barada, Daisuke - OPTuD11 Baraniuk, Richard - FWN3 Baranova, Nadia - FThG6 Barbastathis, George - FWT1 Barber, John P. - FTuD2 Barber, Zeb W. - LThB3 Barbosa, Luiz C. – FWK2 Barnes, Charles C. - JWD126 Barnes, Charlie - FTuF4 Barnes, Michael D. - LWE4 Baron, Dror - FWN3 Barreiro, Julio T. - JWD73 Barrett, B. - JWD30 Bartal, Guv - FTuI4 Bartels, Randy A. - FThQ5, JTuA2 Barton, Jennifer - FThN1 Barton, John P. - JWD65 Basgall, Ed – FWI5 Bassho, Kenichiro - FMM3 Basurto-Pensado, Miguel - FThA1, FThA6, ISuA13, IWD26 Baumert, Thomas - FTuL1 Baver, Tim - FTuL1 Bayya, Shyam - FWW3 Bazargan, Hamid - JSuA37 Beadie, Guy - FWK4, JWC4 Beausoleil, Raymond G. - FWQ2 Bechinger, Clemens - LMD1 Bechtold, Michael - OFTuD3 Becker, Andreas - JTuC2 Beetz, Tobias - LTuF1 Begishev, I. A. – FTuS2 Behrmann, Gregory P. - FWT3 Beisel, Kirk - JThC4 Bélanger, Erik – JWD86 Belasque, José - JWD55 Bellini, Marco - LTuD1 Bellos, M. - JWD116 Belthangady, Chinmay - LWA5 Beltran, Georgina - OFMC8 Beltrán-Pérez, Georgina – JWD130, JWD134, JWD135, OPTuD9 Benedetti, E. - ITuA1 Benedetti, Enrico - JThD4, JWA2 Ben-Eliezer, Eyal - FWR5, JSuA54

Benmoussa, Adil – LThA4 Bentley, Joel B. - FTuN4 Bentley, Sean J. - IWD98 Benton, Chris - FTuL3 Ben-Yakar, Adela – FWJ2 Berg, Matthew J. - JWD107 Berger, Andrew J. - FTuK4, FTuK6, FTuQ, FWV4 Berger, Michel - FWP2 Berger, Paul R. - OPTuC4 Bergethon, Peter R. - FWP4 Berggren, Magnus - OPMB6 Bergmair, Michael - JWD24 Bergou, Janos A. - LWF3 Berkeland, Dana I. – LWD, LWD1 Bernier, Martin - JWD86 Bernier, Robert - OFMA2 Berrett, John - OFMB1 Berrill, Mark - JThB4 Bertino, Massimo F. - JWD25 Bessonov, Vladimir O. - FTuL4, FWU6, JWD68 Best-Popescu, Catherine A. - FTuE1 Bhadra, Shyamal - JWD87 Bhagwat, Amar R. - LWC4 Bhakta, Vikrant R. - FWN4 Bhattacharva, Pallab - FWG1 Biermann, Mark L. - JWD100 Bifano, Thomas G. - FTuY3 Bigelow, Nicholas P. - LTuE, LTuE3 Bilikmen, Sinan - JWD123 Binns, W. R. - FWR4 Birnbaum, U. - OFTuA2 Bishop, Amy L. - OFME3 Biss, David P. – FTuY3 Bisson, Garv - OFMC11 Bittkau, Tobias - OPWC4 Black, Adam T. – LMC5, LTuE4 Black, Kvar C. L. – FThO3 Blain, Matt - LWD1 Blake, Peter - OFME Blatt, S. – LTuK2 Bliokh, Yury P. – FThB2 Blit, Rov – FWS3 Bloemer, Mark J. - FMH3, FMH6, FThC1, FTuB5 Blom, Paul - OPWA3 Bloom, S. A. – JThA2 Bloom, Scott - JSuA21

Bloomer, Russell - LTuG5 Blumenthal, Daniel - FThH, FTuP1 Bodiya, T. P. - LWA1 Bodrozic, Vladimir - OPWC3 Boger, James K. - JSuA35 Bol, Kieran - FWJ3 Bolcar, Matthew R. - FMF2 Bonaccini, Domenico - FWF3, FWL3 Bonassar, Lawrence - LMD4 Bondar, Mikhail V. - FWK3 Bonifas, Andrew P. - OPTuC4 Boonruang, Sakoolkan - FWC2 Boppart, Stephen A. - FMI3, FWD3, FWP3, IWH1 Bordonalli, Aldário C. - FWA2, JWD85 Borek, Carsten - OPWB2 Borghi, Riccardo - FThG8, IWD14, IWD42 Borneman, Joshua D. - FTuK3 Börret, R. - OFTuA2 Boshier, Malcolm - LWD1 Böttcher, Martin - JTuB3 Böttger, Gunnar – FTuV1 Bouchal, Zdenek – FTuI3 Boudoux, Caroline - JWC5 Boulon, Georges - JSuA68 Bouma, Brett E. - JWC5 Boutet, Jerome – FWP2 Bouvier, Christophe - OFME4 Bowlan, Pamela R. - FThM1 Boyd, M. M. - LTuK2 Boyd, Robert W. - FThD4, FThG1, FWE1, FWS5, FWX4, JWD29, LTuG4, LTuJ3, LWH, LWH4, OPTuD16 Bover, Vincent - LWF5 Bozhevolnyi, Sergey I. - OPTuD1 Brabec, Thomas - JWE3 Brady, David J. - FMB2, FMB3, FMB4, FMB5, FTuK5, JSuA10, JWD16, JWH4 Brady, David - FMB1, FMI, FWN6 Brady, Gregory R. - OFWA5 Bragheri, Francesca – IThB3 Brand, Randall - FTuQ2 Braun, Kelly E. - FTuE4 Braundmeier, Arthur J. - FTuS5 Bravo, Herman - JSuA21 Brevet, Pierre-François - LWB3 Brewer, Courtney - JTuB5 Briggs, Richard - JThA5 Brimhall, Nichole - JTuC3 Brimhall, Nicole – ITuB2 Brizuela, Fernando - JSuA21, JTuB5 Broadbent, Curtis - FMJ4, JWD74

Brock, R. S. - FTuE2, FTuQ1 Bromage, J. - FTuS2 Brooks, Dana - FMI2 Brooks, Jason - OPWB2 Brown, Aaron - FWL2 Brown, Ben - IWD114, LTuH3 Brown, Dean P. - JSuA26 Brown, J. Quincy - JWC1 Brown, Julie – OPWB2 Brown, Robert J. - OFMA2 Brown, T. M. - OPWC3 Brown, Tammy L. - FTuY7 Brown, Thomas G. - FThP2, FTuY5, IWD14, OPTuC2 Brown, Tom - FThJ Brus, Louis E. - LTuF1, LTuL6 Bryning, Mateusz B. - LTuL3 Buck, John – FMC2 Buckley, Joel R. - LMF5 Buckley, Mark - LMD4 Buhl, K. – FTuN3 Bulanov, Stepan S. – JThB2 Bulovic, Vladmir - OPWB3 Bunkenburg, J. - FTuS2 Burge, James H. - OFTuB4, OFWB3, OFWB4, OFWC3 Burgoyne, Bryan - FWE5 Burke, Lillian - FTuQ1 Burner, Guinevere - JWD131 Burnes, Daina – IThC2 Burnett, John - OFTuC1 Burnett, M. G. - JThA2 Burns, Stephen A. - FMG4, FMM Burns, Stephen J. - OFME4 Busch, Kurt – FTuU2 Busch, T. M. - JThA2 Busch, Thomas - LTuK5 Buso, Dario – FWK2 Bussman, K. - ISuA16 Byer, Robert L. - FWW1, JWD46 Byron, Lesa J. - FThQ7 Cacialli, Franco - OPWC3 Cai, Zhen – IWD90 Calegari, F. - JTuA1, JWA2 Camacho, Ryan M. - FTuL6, FWS5, IWD81 Camacho-Basilio, Gilberto - OPTuD9 Campbell, Jacob J. - FThG3 Campos, Juan - FWX3 Campos, Richard A. - LThA4 Campos-Garcia, Manuel - OFMC9, OFTuA1

Cao, Hui - FThA3, FThB, FTuI3 Cao, Oiang - FThM3 Cao, Shaochun - FTuV3 Cappeddu, Mirko - FMH3 Caputo, Stefano - JSuA56 Caraquitena, José - FThM5 Carini, J. L. – JWD121 Carlson, Joseph - LMC2 Carmichael, Howard - LTuG1 Carmon, Tal – FThB4, FThO2 Carney, Paul S. - FMI3, FMI4 Carr, G. L. - ISuA27 Carrasco, Silvia - FThD3 Carriere, James - FWN6 Carson, Andrew J. - JWD126 Carter, Gary M. - FTuP2 Carter, Michael W. - ISuA16 Casar, Isabel - JWD84 Castagna, Riccardo - FWI3 Castillo Mixcóatl, Juan - JWD134, IWD135, OFMC8 Castillo, Jose E. - FThK4, FThN1 Castillo, Vida K. - FMK4 Castillo-Mixcóatl, Juan - JWD130, OPTuD9 Castro, Albertina – FTuN5 Castro, Jose M. - FThK4, JWD77 Castro-Beltran, Hector M. - JWD127 Caulfield, John H. - JWD66 Caumes, Jean - Pascal - JThD4 Cella, James A. - OPWA1 Centini, Marco - FMH3 Cesar, Carlos L. - FWK2 Cha, Myoungsik - JWD95, OPTuD13 Chabanov, Andrey A. - FThB1, LWC6 Chaganti, Kalyani - FWI5 Chaikina, Elena I. - FWY4 Chak, Philip - LMF9 Chakrabarti, Amit - IWD107 Chakraborty, Rijuparna - JSuA43, JSuA45 Chan, Kam Wai – LTuG4 Chan, Li-Hsin - OPTuD4 Chan, Robert K. Y. – JWD10 Chance, Britton - JThA3 Chaneliere, T. – LWA2 Chaney, Eric J. - FWP3 Chang, Andrew - OFMB1 Chang, Chih-Fu - JWD101, JWD102 Chang, Hsuan Ting - JSuA46 Chang, Hye Jeong - LWH4 Chang, Hyun-Ju - LWG4 Chang, Mark P. J. L. - JSuA31 Chang, Mark - JWD45

Chang, Nienan - JSuA39 Chang, Railing - LWE5 Chang, Robert P. H. - FTuI3 Chang, Rockson - LMG4 Chang, Yun-Ching - OPTuB3 Chao, Ito - OPMB2 Chao, Wan-Ru - JThA4 Chao, Weilun - FMC5, JSuA21, JTuB5 Chao, Yu-Fave - IWD11 Chatterjee, Rohit - FMA3 Chávez-Cerda, Sabino – JSuA36 Cheben, Pavel - FThK1 Chelkowski, Stefan - JWB4 Chelli, Steve - FTuS5 Chen, Andrew C. A. - OPMA3, OPMB5 Chen, Bing - OPMB4 Chen, Bin - JThC1 Chen, Caihua - FWN6 Chen, Chao-Ching - JSuA46 Chen, Cheng - JWD57 Chen, Chih-Hung - FTuH5 Chen, Chin-Ti - OPMB2, OPTuD4 Chen, Daniel T. N. - LMH3 Chen, Debbie – FWP4 Chen, Guoging - FWO2 Chen, Hui - FWO2 Chen, Jun - FThI3, FTuR4 Chen, Shaw H. - OPMA3, OPMB5, OPTuD14, OPTuD16, OPTuD5 Chen, Shaw Horng - FThD4 Chen, Shi-Jie - JWD101, JWD102 Chen, Szu-yuan - JSuA22, JWD124 Chen, Webin - FTuT5 Chen, Xiaogang - FWU2 Chen, Xiaolin – IWD90 Chen, Xi – FWX8 Chen, Yanbei - LThA1 Chen, Yen-Mu - JSuA22 Chen, Yuan-Fan - IWD102 Chen, Yuping - JWD29 Chen, Yu-Sheng - OPTuD12, OPTuD8 Cheng, Tee Hiang - LMF6 Cheng, Yih-Shyang - FTuH5 Chern, Jyh-Long - JSuA38, JWD4 Chernyshev, Vladimir - JWD106 Cheroutre, Philippe - OFTuA4 Chi, Cheng-Chung - JWD101 Chi, Wanli - FTuA4, FTuM6 Chiacchiaretta, Piero - OPTuA3 Chiang, Hai-Pang - JWD102 Chiaverini, John - LWD1 Childress, Lilian - FTuX3 Chin, See Leang - JTuC2

Chipman, Russell A. - FThE, FThJ1, FTuY6, SC274 Chiu, Mao-Yuan - OPWB4 Chiu, Stephanie E. - JThC2 Choe, R. – JThA2 Choe, Regine – JThA3 Choi, K. - JWD122 Choi, Minyoung - OPMB4 Chong, Andy - FWA6, LMF5 Chotia, Amodsen – LTuA3 Chou, Chih-Shiang - JSuA18 Chowdhury, Enam - IWG Christensen, Marc P. - FWB3, FWN4, FWT4 Christodoulides, Demetrios - FTuI4 Christov, Ivan P. - JTuC1, JWG5 Chu, Kaigin - IWD51 Chu, Shu-Chun - JSuA38 Chuang, Pi-Ying - JWD4 Chvykov, Vladimir - JThB2 Chwang, Anna – OPWB2 Cieslak, Barbara - FTuX5 Ciosek, Jerzy - JWD109 Cirloganu, Claudiu M. - FThO6, JWD99 Čižmár, Tomáš – FTuJ3, FTuJ4, JSuA60 Cladé, Pierre – LMG3 Clark, John - OFME6 Clark, William - FTuP3 Clemens, James P. - JWD115, LTuD3, LTuD4 Clerici, Matteo - FTuU4 Close, Ciara E. - OPTuC5, OPTuD15 Cohen, Itai - LMD4 Cohen, Lester M. - OFMA2 Cohen, M. G. - IWD120 Cole, Glen – OFMA2 Coll, Jean-Luc - FWP2 Collings, Peter J. – LMD2 Collins, O. A. – LWA2 Comparat, Daniel - LTuA3 Conkey, Donald B. - LTuK4 Constant, Eric - IThD4 Cook, Andrew K. - FTuX4 Cooney, Ryan - LWE7 Corlu, Alper - JThA3 Cornejo-Rodríguez, Alejandro - OFMC5, OFTuA3, OFWA1 Corney, J. - FME1 Corney, Joel - FTuR5, LMG5 Corwin, Kristan L. - LWC5 Cory, David - LTuI3 Cottrell, Don M. – JWD72 Cottrell, William J. - FTuQ4

Crabtree, Karlton - FTuY6 Craighead, Harold G. - FWC6 Craven, Julia M. - JWD72 Criante, Luigino - FWI3 Cristiani, Ilaria - JSuA59 Crocker, John – LMD3 Crognale, Claudio – JSuA56 Cronin, S. - LTuF5 Cronin, Stephen B. – FThG5 Crooker, S. A. - LTuC4 Cross, Michael C. - FThB4 Crowell, Paul - LTuC4 Cruz, Carlos H. B. - FWK2 Cruz, Flávio – FTuF5 Cruz, Luciano S. - FTuF5 Cucchiara, B. - JThA2 Cui, Xiquan - JWD7 Cui, Y. – FMH1 Culligan, Sean W. - OPMB5 Cundiff, Steven T. - JWD105 Curry, Adam C. – FTuK1 Da Silva, Anabela – FWP2 da Silva, Daniel L. – ISuA64 da Silva, Ronaldo F. – FWA2 da Silva, Wagner E. - JWD111 Dadap, Jerry I. – JWD93 D'Aguanno, Giuseppe - FMH3, FMH6, FThC1, FTuB5 Dahan, David - FWS3 Dai, Guang-ming - FWX1, JSuA9 Dai, Hai-Lung - LWB Dai, Yun - FMG7 Daigle, Jean-François – JTuC2 Dainty, Chris - FMF3, JSuA6 Dall, Robert G. - FThO7 Dalton, S. - FTuS2 D'Angelo, Milena - LTuD1 Dankov, Kolvo - ISuA24 Dantan, Aurélien – LTuD2 Das, Ritwick - FTuB3 Dasari, Ramachandra R. - FTuE1, FTuE3, FTuE5 Datsvuk, V. - LTuK6 Davi, Maryline - OFTuA4 Davies, Angela A. - OFWC6 Davies, Angela D. - OFWC4 Davies, Angela - OFMD, OFMD2, OFMD4, OFWD4

Couairon, Arnaud – JThB3

Coulas, David - FTuV3

Cox, Ian - FMN

Davis, A. J. - FWR4 Davis, Andrew – FTuP3 Davis, Brynmor J. - JWF4 Davis, Jeffrey A. - FTuN4, FWX3, JWD72 Davis, P. - OFTuD1 Dawes, Andrew M. C. - LMF4 Dawson, Jay W. - FWL2 Daxhelet, Xavier - FWE5 de Araújo, Cid B. - IWD111, LWB2, LWE6 de Araujo, Luis - FTuF5 de Boer, Johannes F. - JWH2 de Brito Silva, Antonio M. – IWD111 de Carvalho, Silvânia A. - FTuF5 De Ceglia, Domenico – FMH3, FTuC1 de Oliveira, Júlio C. R.f. - FWA2 de Silva, Vashista - FTuU3 De Silvestri, Sandro – IWA2 De Souza, Eunezio A. - FWG5 De Souza, Keith - FWG5 de Valcárcel, Germán I. – LTuD5 Dean, Bruce H. - FMF, FML1 Dean, Jesse - JWD37 Deasy, Kieran - LTuK3, LTuK5 Debaes, Christof – OFWA6 DeBell, Gary - FTuS1 DeCamp, Matthew F. - JTuA4 DeCusatis, Casimer M. - FWO3 Degiorgio, Vittorio - JSuA59, JThB3 DeGroote, Jessica E. - OFME3, OFME5 DelaRosa-Cruz, Elder - FThA1 Delgado, Aldo – JWD48 DeLongchamp, Dean M. - OPWD2 Demir, Pinar - IWD123 Demircan, Ayhan - FThD6 Deng, Xuegong - OFMD3 Denman, Craig A. - FWF2, FWL DeRosa, Ryan T. - FML4 D'Errico, Chiara - LTuB3 Desmet, Lieven - OFWA6 Detre, J. A. – JThA2 Deutsch, Ivan H. – LWF1 DeVries, Garv M. - OFWC2, OFWD5 DeWitt, Frank - LMF3 Dey, Tarak N. - LTuJ5 Deych, Lev I. - FThA3, FTuO5 Dholakia, Kishan - FTuJ3, JSuA60, JSuA66 Di Trapani, Paolo - FTuU4, JThB3 Dias, Eva – LWE7 Díaz-Uribe, Rufino - OFMC9, OFTuA1, OFWD DiChiara, A. – IWE2, IWG2 Dicks, Alex - LTuH3 Diddams, Scott - LThB2

Dignam, Marc M. - FTuX2 DiMarzio, Charles A. - FMI2, FTuE7 DiMauro, Lou – IWA1 Ding, Huafeng - FTuE2, FTuQ1, JWD57 Dinh, Tuan Vo – IWC2 Dinnocenzo, Joseph P. - OPTuC2 Dinsmore, Anthony D. - LMH1 Dinten, Jean-Marc - FWP2 Ditmire, Todd - IWG3 Dixit, Sanhita - FWP1 Djurovich, Peter - OPWB2 Dogan, Ersin - IWD123 Dogan, Mehmet - FTuW2 Dogariu, Aristide - FThJ4, FTuU6, FWV3, FWY2, FWY6, JSuA32 Dogru, Nuran – JSuA29 Doi, Takuma – OFMC4 Dolgaleva, Ksenia – FThD4, OPTuD16 Dolgova, Tatyana V. - JWD68 Dong, Meimei - JWD41 D'Orazio, Antonella – FTuC1 Dorrer, C. - FTuS2 Dowling, Jonathan P. - JWD91, LThA3, LTuI5, LWD3, LWH1 Downer, Michael C. - JThB2, JWG3, LWB4 Downie, Gorden E. - JWD57 Dowski, Ed – FWT2 Doyle, Keith - OFMC11 Drachev, Vladimir P. - FThO1, FTuK3, FTuU3 Draganski, Martin - FWQ2 Drescher, Markus - IWB2 Dresselhaus, Mildred S. - LTuF2 Drexler, Wolfgang - FMG3 Drobshoff, Alex – FWL2 Drummond, Jack D. - FWF2 Drummond, Peter D. - FME1, FTuR5, LMG5 du Jeu, Christian - OFTuA4 Du, Shengwang - LWA5 Duan, Luming - LWA1 Duarte, Marco F. - FWN3 Dubé, George - FTuS5 Dubietis, Audrius - JThB3 Dubra, Alfredo – FMM1, FMM2 Duchesne, David - FThG7, FThK1 Ducollet, Hélène - OFTuA4 Duggal, Anil R. - OPWA1 Dulashko, Yury - FThN2 Dulkeith, Erik – FThL1 Dultz, Wolfgang - JSuA72 Dumm, John Q. - FMK4 Duncan, Jacque L. - FMG1

Durán-Sánchez, Manuel – JWD135 Durduran, Turgut – JThA2, JThA3 Dutt, M. V. Gurudev – FTuX3 Dutton, Zachary – LMC4

Eardley, Matthew D. - LThB6 Early, Kevin T. - LWE4 Eberly, Joseph - JWE1, LTuI2 Eddy, Charles R. - ISuA16 Eden, J. Gary – JWD125 Edman, Ludvig - OPMB6 Edwards, Brian E. - FMH2, FWX2 Eftekhar, Ali A. - FThL4 Egamov, Shukhrat - FWR6 Eggeling, Christian - JWF1 Eichenholz, Jason - FMK Eickhoff, Mark L. - FWF2 Eisenstein, Gadi - FWG, FWS3 Eisenthal, Kenneth B. – LWB1 Ejov, Alexandr - FWE3 Elfick, Alistair - FTuW3 Eliel, Eric R. - FThP3 Ell, Richard – LThB1 Ellenor, Chris W. - LMG4 Ellis, Jeremy – JSuA32 Elouga Bom, Luc - JWD28, JThD4 Elsner, Ann E. - FMG4, FMG5, FMG6, FTuY2 Emori, Yoshihiro - FWG4 Emrick, Todd – LWE4 Engheta, Nader - FMH2, FThF4, FTuC2, FWC4, FWX2, JWD18, JWD19, IWD20, IWD63, IWD75 Englund, Dirk - LWG2 Enríquez, Susana - FTuQ5 Epstein, Ryan - LTuC1 Er, Oguz – LTuK6 Erb, Tobias – OPTuD2 Erementchouk, Mikhail V. - FThA3, FTuO5 Erenso, Daniel - JSuA63 Erickson, David - FTuI1 Esarey, Eric H. - JThB1 Escamilla, Hector M. - JSuA33 Escobedo-Alatorre, Jesús - FThA1, FThA6, JSuA13, JSuA42, JSuA5 Esener, Sadik - FWG2, FWO1 Espinoza-Calderón, Alejandro – JSuA12 Estudillo-Ayala, Julian Moises - JSuA70 Eswaran, C. – JSuA73 Euliss, Garv W. - FWH2 Evans, Conor L. - JWF2 Evans, Gary A. - FWB3

Eversole, Daniel S. – FWJ2 Ewbank, Dale E. – OFMC6 Extavour, Marcius H. T. – FTuX5 Eyler, Edward E. – JWD116, LTuA5, LTuE2, LTuE5, LTuH4 Faccio, Daniele – FTuU4, JThB3

Fähnle, Oliver – OFMB Fainman, Yeshaiahu - FTuD4, FWI1 Falcao-Filho, Edilson L. - LWB2 Fan, Shanhui – FThF6, FThL3, FTuI2 Fanjul-Vélez, Félix – IWD112 Fantini, Sergio - FWP4, FWV Farahi, Faramarz – OFMD2 Faraon, Andrei – LWG2 Farhat, Nabil - JWD69 Farias, Rurik – IWD84 Farid, Samir Y. – OPTuC2 Faris, Gregory W. - FTuE, FWP1, FWV5, IThA4 Farnsworth, Krystle – FThG3 Farooqi, S. M. - LTuA5 Fattal, David - FWO2 Faucher, Dominic – IWD86 Fauchet, Philippe M. - FThC6, FWO2, FWU4 Faupel, Mark L. - FTuQ3 Fedorov, Mikhail - JWE4 Fedyanin, Andrey A. - FTuL4, JSuA67, FThL6, FWU6 Feit, M. D. - OFTuD1 Fejer, Martin M. - JSuA59, JWD46 Feld, Michael S. - FTuE1, FTuE3, FTuE5 Feller, Steven D. - FMB4 Feng, Sheng - LTuG5 Ferguson, Daniel - FMG4 Ferguson, Ian – FMC2 Ferlaino, Francesca - LTuB3 Fernandes, Nikhil – IWD3 Fernandez, Christy A. - JSuA10 Fernandez, Joaquin - JSuA20 Ferreira, Mário F. – IWD80 Ferreira, Paulo H. D. - JSuA65 Fess, Ed - OFTuD3 Fiala, Pavel - FMC6, JSuA47 Fiddy, Michael A. – FWT5 Fienup, James R. - FMF2, FMF4, FMI6, FML2, FML4, FTuA, FTuY4, OFWA5 Figliozzi, P. - LWB4 Fini, John M. - FThN2 Fiorentino, Marco – FWO2 Firdous, Shamaraz – JThA1 Fischer, Daniel A. – OPWD2

Dávila, Abundio - JWD26

Fischer, David G. - FThO2 Fiske, Peter - OFMB1 Fittinghoff, David N. - FThM Fiúza, Jair – JWD76 Fleig, Jon F. - OFTuA6, OFWC2, OFWD5 Fleischer, Sharly - FTuF3 Fletcher, Robert - LTuA1 Flores, Angel - FWU5 Folnsbee, L. – FTuS2 Font, Carlos O. - JWD45 Forbes, Greg W. - OFWC2 Foreman, S. M. – LTuK2 Forrest, Stephen R. – OPWB2 Forrester, Paul - FWJ3, JWD37 Foster, Mark A. - FThM3, LMF7 Foster, Thomas H. - FTuK2, FTuK6, FTuO4 Fourkas, John T. - FThD3 Foust, Donald F. - OPWA1 Fowler, Rick - FTuO3 Franco, Jorge I. - FThH2 Franke, Nico - JTuB4 Franke-Arnold, Sonja – LTuJ6 Franson, James D. – LWH5 Frassetto, Fabio - JWD32 Frazer, Bradlev - ISuA21 Frederick, Blaise D. - FWP4 Frederick, Steven – JWD60 Freedman, Barak - FTuI4 Freilikher, Valentin D. - FThB2 Freude, Wolfgang - FTuV1 Friberg, Ari T. - FThE3 Friedman, Ebv G. - FWO2 Friesem, A. A. - FTuH3 Fu, Jian – JWD66 Fu, Jie - FWK2, FWK3 Fugate, Robert Q. - FWF1, FWF2 Fugihara, Meire – JSuA55 Fujihara, Arata - OPTuB4 Fujikado, Takashi - FMM3 Fujita, Hiroo - OFWA3 Fukuda, Takashi - OPTuD11 Fukui, Hiroshi - FTuM4 Fukumura, Dai - FWJ1 Furis, M. - LTuC4 Fushman, Ilva – LWG2 Fussell, David P. - FTuX2

Gaarde, Peter B. – FWG5 Gabitov, Ildar R. – FTuB1 Gabolde, Pablo – FThM1, FThM6, JWD33 Gaeta, Alexander L. – FThD1, FThM3, FThP3, LMF7, LWC4 Gagnon, Etienne – JWG5 Gahagan, Kevin T. - FTuM7 Galembeck, André – JWD111 Gallagher, Ben – OFMA2 Galvanauskas, Almantas - FWA5 Galvez, Enrique J. - JWD113, JWD3 Gan, Choon How - FWC3 Gao, Ju - JWD125 Gao, Ping - OFTuC4 Gao, Qingsong - JWD90 Garcés-Chávez, Veneranda - FTuJ3, ISuA60 García-Guerrero, Enrique E. - JSuA33 García-Llamas, Raúl - IWD23, IWD47 Gardner, Neil W. - OFMD4, OFWC4 Gardopee, George - OFMB1 Garfield, Robert – OFMA2 Gaspar-Armenta, Jorge - JWD23, JWD47 Gasparoto, Maria C. - JWD55 Gauss, Veronica - FWG2 Gauthier, Daniel J. - FWX4, LMF4, LMF, LTuI5 Gavrielides, Athanasios - IWD131 Gaven, Taposh K. – FThH2 Gaylord, Thomas K. - FThC5 Gbur, Greg – FMI5, FThQ4, FWC3, IS11A40 Geddes, Cameron G. R. - JThB1 Gee, Bernard P. - FMM2 Gehm, Michael E. - FMB2, FMB3, FMB4, FMB5, JSuA10 Gehring, George M. - FThG1 Geindre, Jean-Paul - JWG6 Genack, Azriel Z. - FThB1, FTuC5, LWC6, LWG Genberg, Victor - OFMC11 Georgakoudi, Irene - JThA1, JWC George, Nicholas - FTuA4, FTuM6, FWR, FWX8, ISuA39, IWD51 Geraghty, David F. - FThK4, JWD77 Geremia, J. M. – LWF, LWF2 Gerke, Tim D. – IWD62 Gerry, Christopher C. - LThA4 Ghebregziabher, Isaac - JWG2, JWE2 Gheorghe, Cristina – JSuA68, JWD96 Ghosh, Ajay - JSuA43, JSuA45 Ghosh, Saikat - LWC4, FThD1 Ghosh, Sumit - ISuA74 Ghosn, Mohamad G. - JThC5 Gibbons, Bob - FWN6 Gibbs, Hvatt M. - FTuO2 Gibson, Brant C. - FWQ2 Giggel, V. – OFTuA2

Gilbreath, Charmaine - JWD45 Gillen, Glen D. - FWR3 Gilliland, Jeffrey - OFME6 Giraud, Gavin - JTuC3 Gisselbrecht, Mathieu - ITuB3 Glasgow, Scott - FWA4 Glasser, Adrian - FMN1 Glebov, Leon B. - JSuA1, JWD58, JWD60 Gleeson, Michael R. - OPTuC5, OPTuD15 Glückstad, Jesper – FTuW5 Gmitro, Arthur - SC253 Gnauck, Alan H. - FME2 Gobi, G. - JWD13 Gobsch, Gerhard – OPTuD2 Goggin, Michael E. - JWD73 Goh, Shireen - LWC4 Goldberg, Bennett B. - FThG5, FTuW2, IWF4, LTuF5, FTuD1 Golini, Don – OFTuC Golubev, Valerii - FThL5, FThL6 Gomes de Brito, Márcia M. D. - IWD111 Gomez, Eduardo - LMC5, LTuE4 Gómez, Luis A. - JWD111 Gomez, Virginia - OFWA6 Gómez-García, Darío - JSuA42 Gómez-Sarabia, Cristina M. - IWD61 Gonçalves, Marcos S. - JWD85 Gong, Shangqing - LTuK5 Gonsalves, Anthony J. - JThB1 González-Román, I. A. – ISuA5 Goodhue, William D. - FTuP3, JSuA4, IWD78, IWD8 Goodman, Joseph W. - FTuA1 Goodwin, Eric P. - OFTuC2 Gorbach, Andrev - FTuL3 Gordon, Ariel – JThD2 Gordon, Ronald L. - FThE2 Gori, Franco – IWD14, IWD42 Görrn, Patrick – OPTuB2 Gorza, Simon-Pierre E. - FThM4 Gould, Phillip L. - LTuH4, JWD121, LTuE2, LTuE5, LTuA5 Goulian, Mark - LMH3 Gracewski, Sheryl M. - OFME4 Grajales-Coutiño, Ruben - FThD5 Granados-Agustín, Fermin S. - OFTuA3, OFWA1 Grangier, Philippe – LTuD2 Gray, Daniel C. - FMM1, FMM2 Green, William - FThL1 Greenberg, J. H. - JThA2, JThA2 Greengard, Adam - FMI1 Greenhalgh, Catherine - FWJ3

Greentree, Andrew D. - FWQ2 Greenwell, Andrew – FWC2 Greivenkamp, John E. - OFMC7, OFTuC2, OFTuB Griesmann, Ulf - OFMC3, OFWC5 Groisman, Alex - FTuD4 Grote, James - OPWC2 Grow, Taylor D. - FThD1, FThP3 Gu, Min - FThC2, FTuO4 Guan, Weihua - FThN4, JSuA57 Guardalben, M. J. - FTuS2 Guenther, Bobby D. - ISuA10 Guha, Shekhar - FWR3 Guizar-Sicairos, Manuel - FMI6, FThG2, ISuA30 Günes, Serap – OPTuD2 Gunn, Carv – FWO4 Guo, Chunlei - JSuA23, JSuA26, JTuC, JWD104, JWD36 Guo, Junpeng – JWH4 Guo, Kai - LMF1 Guo, Pei-ji - OFWB1 Guo, Xun – FWJ2 Gupta, Anurag – FWX Gupta, Banshi D. - JSuA49 Gupta, Subhadeep - LMG1 Guryev, Igor V. - JWD22 Gustafsson, Erik - JWB1 Gutiérrez-Gutiérrez, Jaime - JSuA70 Gutiérrez-Vega, Julio C. - FThG2, FTuN4, JSuA30, JSuA66, JWD2 Haag-Pichl, M. - OFTuA2 Haake, Fritz - FTuU1 Haavisto, Kirsi - OPWB1 Hackenbroich, Gregor - FTuU1 Haefner, David P. - FWY6, FTuU6 Hafner, Christian - FTuT4 Hagan, David I. - FThO6, FWK2, FWK3, JWD99, FWE Haggerty, Bryan P. - FMG5, FMG6, FTuY2 Haglund, Richard F. – OPTuD3 Haiduk, Adam - JSuA15 Haimberger, Christopher - LTuE3 Haines, Ken - FTuA3 Haji, Alim – FWN5 Haji-saeed, Bahareh - FTuP3, FTuT2, JSuA4, JWD78, JWD8 Hale, Arturo - FThN2 Hallworth, Richard – JThC4 Hamad, Abdullatif Y. - ISuA34 Hamann, Hendrik - FThL1

Hamilton, Edward - ITuA3

Hammer, Daniel X. - FMG4 Hammer, Nathan I. - LWE4 Hamwi, Sami – OPTuB2 Han, Chien-Yuan - JWD11 Han, Yigang - OFTuC4 Han, Yilong L. - LMH4, LMD2, LMH2 Hands, P. J. W. - OFMC13 Hansel, Brian D. - FMG6, FTuY2 Hanson, Kenneth – OPWB2 Hanson, Ronald – LTuC1 Hardy, James - JWD71 Haroon, Zishan - JThA4 Harris, Steve E. – LWA5 Harteneck, Bruce - FMC5 Hartinger, Klaus K. - FThQ5, JTuA2 Hartschuh, Achim - LTuF4 Harvey, John D. - FME2 Hasan, Tayyaba - JThC1 Hatsuzawa, Takeshi - OFMC4 Hatwar, T. K. - OPWA2, OPWB Haurvlau, Mikhail - FWO2 Haus, Joseph W. – JSuA70, JWD89, FThD2, FThD5, FThI, FMH3, FThA5, SC235 Haushalter, Jeanne P. - JThA4 Havey, M. D. - LTuK6 Havranek, Antonin - ISuA47 Hawkins, Aaron R. - FTuD2, LTuK4 Haworth, C. – JTuA1 Hays, Greg - JWG3 He, Yabai - FTuL5 Healy, Dennis - FWH1 Heeney, Martin – OPWD2 Heersink, Joel - FTuR5 Hefeida, Mohamed S. E. – ISuA8 Heidary, Kaveh - JWD66 Heinbuch, Scott - JThB4 Heinz, Tony F. - LTuF1, LTuL2, LTuL6, LTuF, LTuL Heinzen, Daniel – LTuB2 Hell, Stefan W. - IWF1 Helmerson, Kristian - LMC, LMG3 Helmy, Amr S. – FWE2 Hemberg, Oscar - JSuA21 Hemmer, Philip R. - FTuX3 Hendrickx, Nina – FWO5 Heng, Xin - JWD7 Henry, Richard L. - JSuA16 Heredia-Jiménez, Aurelio A. – JSuA42 Hermanne, Alex - OFWA6 Hernández Sánchez, René O. – IWD39 Hernández-Aranda, Raul I. – JWD2 Hernandez-Figueroa, Hugo E. - JWD85

Higgins, Erle - FTuV3 Hill, Martin T. - FThK5, FWM Hillman, Paul D. – FWF2 Hiltner, A. - FWK4 Hingerl, Kurt - FTuU2, JWD24 Hink, P. – FWR4 Hlaing, Htay M. - LMF10 Ho, Keang-Po - FMD2 Ho, Nicolas - JWD88 Ho, Phay J. - JWE1 Ho, Seng-Tiong - FWM4 Ho, Yen-Cheng - JWD124 Hoang, A. M. – JThA2 Hof, Andre I. - OPWA3 Hofmann, Michael - IWF1 Holland, Murray - LMG2 Hollberg, Leo W. - LThB3, LThB, LThB4, LThB6 Holm, Ronald T. - JSuA16 Holzlohner, Ronald - FThN3 Hone, James - LTuF1, LTuL2, LTuL6 Hong, Chung Ki - JSuA44 Honghuan, Lin - FTuG4 Hooker, Simon M. - JThB1 Hoopes, Jack - JThC1 Hoppe, Harald - OPTuD2 Horii, Atsushi - FMC3 Hosokawa, Shunsuke - FMK3 Hosseini, S. Abbas – ITuC2 Hough, Larry – LMH3 Hough, Lawrence A. - LTuL3 Howard, Joseph M. - FWX5 Howell, John C. - FMI4, FTuL6, FWS5, JWD74, JWD81 Hoyt, Chad W. - LThB3 Hsieh, Chaoray - FMB4, FMB6, JWD83 Hsu, Ching-Ming - OPTuD12, OPTuD8 Hsu, So-Lin – OPWB4 Hsu, Wei-Feng - FMC4 Hu, Bing - FThB1, FTuC5 Hu, Jianghai – LMF1 Hu, Xin-Hua - FTuE2, FTuQ1, JWD57 Huang, Han - OFME1 Huang, Henry X. M. - LTuF1, LTuL2, LTuL6 Huang, Jiandong – FThL4, FTuO3 Huang, Libai - LTuL5

Herrera, Mark - JWD25

Hertel, Dirk - OPTuA2

Hertel, Tobias - LTuL4

Hervé, Lionel – FWP2

Herzig, Hans Peter - FTuT1, FTuT4

Herring, Ellen L. - FTuY7

Huang, Limin - LTuF1, LTuL2, LTuL6 Huang, Mingyuan - LTuF1, LTuL2 Huang, Wenli - JSuA50 Huang, Y. – LTuE2 Huang, Y. – LTuE5 Huang, Yingyan - FWM4 Huang, Yuhua – OPTuB6 Hudson, E. R. - LTuK2 Huetz, Alain - ITuB3 Hughes, Amanda - JWD49 Hughes, Stephen - FThC3, FThK Hugonin, Jean-Paul – FWC1, FThF2 Huixtlaca-Cuatecatl, Isaac - JWD134 Hulet, Randall G. - LMC3 Hull, Tony - OFMA2 Hunt, L. Roberts - FWB3 Hutchings, David C. - FWE2 Huth, Martin - OPWC4 Ibarra-Escamilla, Baldemar - FThD5, FThO, ISuA70 Ibarra-Manzano, Oscar G. - JSuA13 Ido, T. – LTuK2 Iemmi, Claudio - FWX3 Iglesias, Samuel - JWD76 Iglesias-Prieto, Roberto - FTuQ5 Ikeda, Kazuhiro - FWI1 Ikesue, Akio - FMK5, JWD96 Illarramendi, M. Asuncion - JSuA20 Illingsworth, Marvin L. - OPTuD7 Imran, Tayyab - LMF2 Ince, Sevi – JWD123 Inguscio, Massimo - LTuB3 Inoue, Kyo - FTuR1 Ishaava, Amiel A. - FThD1, FThP3 Ishihara, Teruya – FThA2 Ishikawa, Masashi - FThA2 Islam, Mohammad F. - LMD2, LMH3, LTuL3 Itoh, Masahide - OPTuD11 Iturbe Castillo, Marcelo D. - JWD129, ISuA36 Ivanov, Misha - JWA3 Ivanova, Svetlana V. - JWD103 Ivey, Peter A. - FWX6 Iwanaga, Masanobu – FThA2 Iver, Rajiv - LMF9 Jaanimagi, P. A. – FTuS2 Jabbour, Ghassan E. - OPWB1 Jackson, Tom – OPWC1 Jacob, Zubin - FMA2 Jacobs, Andrew R. - JWD115

Jacobs, Stephen D. - OFME3, OFME5, OFTuC3, OFTuD Jaekle, Frieder - OPMB3, OPTuA5 Jafarpour, Aliakbar – FTuO3 Jaiswal, Virendra K. – JWD1 James, Robert - FTuV3 Jamieson, David N. - FWQ2 Jan Visser, Robert - OPTuA1 Janz, Siegfried - FThK1 Jaspan, Martin A. - LWA4 Jedrkiewicz, Ottavia - FTuU4 Jeffrey, Evan - FWB1 Jelezko, Fedor - FTuX3, LTuC2 Jenkins, Stewart - LWA2 Jeon, Oc-Yeub - JWD95 Jeong, Ho-Seop – FTuM2 Jeong, Tung - FTuN2 Jessen, Poul S. - LThA, LWF1 Jia, Baohua – FThC2 Jiang, Shidong - JSuA17 Jiang, Xianggian - JWD21 Jiang, Zhi - FThM5 Jiang, Zhuo - FWA3 Jianjun, Wang - FTuG4 Jin, Min-Ji – JWD95 Jin, Shiqi – LTuK5 Jing, Jietai - LTuG5 Jing-Chi, Yu – OFWB1 John, Sajeev - LWC1 Johnson, Eric G. - FWG3, FTuN3, FWI Johnson, Peter D. - IWD93 Johnson, Simon - FWX6 Johnson, Stephen L. - OPTuD3 Johnsson, Per - JWB1 Johnston, Richard S. - FTuW1 Johnston, Wesley J. - FTuO2 Jokiel, B. - LWD1 Iones, Gareth W. - FWD3 Iones, Kevin C. - ITuA4 Jones, Kevin M. - LTuH Jones, Kevin - LTuE1, LWF5 Iones, R. Jason - JThD5, JWD116 Jopson, Robert M. - FME2 Joseph, Joby - FWI6 Joshi, Amitabh - FTuV2 Josse, Vincent – FTuR5 Josserand, Véronique - FWP2 Jouini, Anis - JSuA68 Juhala, Roland - FTuS5 Julienne, Paul S. - LTuE1 Juncker, Christophe - FThO3 Juneja, Jasbir S. - JWD17 Jung, S. S. - JWD128

Jung, Sebastian – JTuB4 Jungquist, R. – FTuS2 Juška, Gytis – OPTuC3

Kachkovski, Alexei D. - FWK3 Kaertner, Franz X. - JThD2, LThB1 Kahn, Jafar – JWB1 Kahn, Joseph M. - FMD2, FThI1 Kajari, Endre - IWD48 Kajari-Schroeder, Sarah - LTuJ6 Kajumba, N. - JTuA1 Kakauridze, George A. - FTuY1, JSuA53 Kakkar, Charu - FMJ2 Kalinski, Matt K. - IWD110, LWE3 Kalintchenko, Galina – JThB2 Kalmykov, Serguei – JThB2 Kalugin, Nikolai G. - JSuA69 Kamar, Ramsey I. - LMC3 Kambhampati, Patanjali - LWE7 Kameda, Shinji – JSuA14 Kamenova, Margarita - ISuA24 Kaminskii, Alexander A. - FMK3 Kampbell, Kyle - FTuD4 Kang, Jeon Woong - JSuA44 Kannari, Fumihiko - JWD52, JWD53 Kapale, Kishor T. - FThO5 Kapitonov, Andrey M. – FTuB6 Kaplan, David H. - FWR4, JThA1 Kaplan, Savelii - FThL5 Kapra, Ruslan - FThL5 Kapteyn, Henry C. - JTuC1, JWG5 Karapetyan, Konstantin - JWD15 Karásek, Vítězslav – ISuA60 Karbaschi, Arash - JWD83 Karl, William C. – JWF4 Kartazavev, Vladimir – JThB5 Kasevich, Mark - LThA2 Kashyap, Raman - FWE5 Kasner, S. - JThA2 Katte, Nkorni - FThD2 Kaufman, J. - JWD122 Kawano, Hirovuki – IWD52 Kawasaki, T. - FTuI1 Kazes, M. - LWE2 Kazovsky, Leonid - FThI1 Ke, Jun – FWN2 Kelley, Anne M. - JWF3 Kelley, J. Daniel - FTuS5 Kelley, Jude - OFMB1 Kelly, J. H. - FTuS2 Kelly, John V. - OPTuC5 Kelly, John - OPTuD15 Kelly, Kevin – FWN3

Kendale, Amar - FTuM1 Kennedy, Brian – LWA2 Kessler, T. J. - FTuS2 Ketterle, Wolfgang - LMC1 Kewitsch, Anthony – FTuS3 Khan, Gufran S. - OFTuB3 Khare, Kedar – FTuA4 Khitrova, Galina – FTuO2 Khoury, Jed – FTuP3, FTuT2, JSuA4, JWD78, JWD8 Khurgin, Jacob - FWE4 Kibblewhite, Edward - FWF, FWL1 Kiefer, Wolfgang - JWC4 Kierstead, John - FTuP3, FTuT2, JSuA4, IWD78, IWD8 Kiikka, Craig – OFMA2 Kikkawa, James M. - LTuL3, LTuF3 Kikuta, Hisao – ISuA14 Kilby, Gregory R. - FThC4 Kildishev, Alexander V. - FThO1, FTuK3 Kilosanidze, Barbara N. - FTuY1, JSuA53 Kim, Byoung-Joo - JWD95 Kim, Changsoon - FWQ5 Kim, Chil-Min – FWY3 Kim, Chunki - OPTuD14, OPTuD5 Kim, Hwi - IWD64 Kim, Hyo-Chang - FWI1 Kim, J. T. – LTuE2 Kim, Jaehee – LTuL6 Kim, Jane – FThL5 Kim, Jin-Jong - FTuM2 Kim, Jin-Tae – LTuH4, LTuH5 Kim, Jong Kyu - JWD17 Kim, Jun Y. - OPTuD11 Kim, Jungsang - FWQ5 Kim, Junki – FTuW4 Kim, Mijin – JSuA16 Kim, Se-Heon - LWG4 Kim, Seunghyun - FWM1 Kim, Seyoon - JWD64 Kim, Woohong - FWW3 Kim, Young – FTuO2 Kimerling, Lionel - FWU1 Kincade, John – OFMA2 Kinsler, P. – JSuA25 Kintaka, Kenji – FMC3 Kirby, Brian I. - LWC4 Kirk, Andrew G. - FMH4, FTuC4 Kiruluta, Andrew J. - JWD56 Kiryati, Nahum - FWR5 Kitagawa, Katsuichi - OFWD1 Kitaguchi, Yoshiyuki - FMM3 Kitching, John - LThB5, LThB6

Kivshar, Yuri S. - FThA7, FTuO6 Klar, Thomas A. - FThO1 Kleiman, Valeria D. - FTuL2 Kleinert, Jan - LTuE3 Klimenko, M. V. - FThH4 Kline, R. Joseph - OPWD2 Kling, Matthias - JWB1 Klinger, Charles - OFMC10 Klose, Alexander – FWV1 Klubek, Kevin P. - OPMB5 Knabe, Kevin - LWC5 Knappe, Svenja - LThB5, LThB6 Knoernschild, Caleb W. - FWQ5 Knox, Kevin - IWD93 Kocharovskaya, Olga - JSuA69 Koenig, Anne – FWP2 Köhler, Thorsten – LTuB1 Kok, Shaw Wei - FWA1 Kolchin, Pavel - LWA5 Kolesov, Roman L. - ISuA69 Kolkiran, Aziz - LThA5 Kollárová, Vera - FTuJ3 Kolmychek, Irina – JSuA58 Komenda, Ondrej - JSuA48 Kondakov, Denis - OPMB, OPTuA4 Kondakova, Marina - OPTuA4 Konecky, Soren D. – JThA3 Konforti, Naim - FWR5, JSuA54 Kono, Mitsuhiko - FTuL5 Kordonski, William - OFMB4 Koretz, Jane - FMN2 Korobkin, Dmitriy - FTuB2 Korolkov, Victor - OFTuB2 Korotkova, Olga – FThE4, FThQ1, FTuU5, ISuA40 Kost, Alan R. - FWU3 Kostuk, Raymond K. - FThK4 Kostuk, Raymond - FThN1 Kot, L. B. - OFWB4 Kottos, Tsampikos - FTuO, FWY1 Kotz, Kenneth T. - FWP1 Kowalsky, Wolfgang – OPTuB2 Kraemer, M. - LMG2 Kratz, J. - FThH4 Krauss, Todd - LTuL5, LWE Kreysler, Aharon - JWD50 Krishnamachari, Vishnu V. – FWD2 Krishnan, Divya - JWD63 Krishnaswami, Kannan - JWD88 Kritsun, O. - JWD122 Krolikowski, Wieslaw Z. - FThA7, FTuO6 Kruschwitz, B. E. - FTuS2 Ku, P.C. – FWS2

Kubo, S. - FTuI1 Kuechel, Michael - OFMC1, OFTuB5 Kuhn, Tilmann - FThO4 Kujawinska, Malgorzata - OFMD1 Kumar, Prem – FThI2, FThI3, FTuR4, FT11X Kumar, Rakesh - JSuA35 Kumarakrishnan, A. - JWD30 Kuo, Cheng-Cheng - JSuA22 Kupriyanov, D. V. - LTuK6 Kurdyukov, Dmitrii - FThL5, FThL6 Kuriyagawa, Tsunemoto - OFTuD4 Kurizki, Gershon - LWC, LWG1 Kuroda, Daniel G. – FTuL2 Kuroda, Hiroto - IWD28 Kurosawa, Tomizo - OFMC4 Kuthirummal, Naravanan - IWD31 Kuzin, Eugene A. - FThD5 Kuzin, Evgeny A. - JSuA70 Kuzmich, Alexander – LWA, LWA2 Kuznetsova, Elena A. - ISuA69 Kuznetsova, Lyuba - FWA6 Kveton, Milan - JSuA47 Kwiat, Paul G. - FTuP4, JWD73, FWB1 Kwon, Jinhee - LWB4 Kwon, Soon-Hong - LWG4 Kyler, Tom - OFMB1 Lalanne, Philippe - FThF2, FWC1 Lam, Sang – FThF7 Lambropoulos, John C. - OFTuC3, OFTuD2 Lamontagne, Boris - FThK1 Lan, S.-Yu. – LWA2 Landgrave, J. E. A. - IWD59 Lang, Alan – FMN3 Langrock, Carsten - JSuA59 Larin, Kirill V. - IThC5 Larotonda, Miguel – JThB4, JTuB5 Larson, Adam M. - FTuW6 Laska, Jason - FWN3 Lasri, Jacob - LMF7 Lau, Andy W. C. - LMH3 Le Coq, Yann – LThB4 Le Thomas, N. - LWE2 Le, Theresamai – FWP1 Leaird, Daniel E. - FThM5 LeBlanc, Lindsay J. - FTuX5 Lee, Byoungho - JWD64 Lee, C. S. - OPMB1 Lee, Dongjoo - JWD33 Lee, Hwang - JWD91 Lee, Il-Min - IWD64

Lee, J. B. - FMH1 Lee, Jinho - FTuS4 Lee, Jong-Kwon - FThF3 Lee, Jong-Kwon - FWI4 Lee, Junwon – FWR1 Lee, Kan-Hwa – ISuA22 Lee, Kijoon – JThA3 Lee, Kim Fook - FThI3, FTuR4 Lee, Mindy – FThC6 Lee, Patricia – JWD114 Lee, S. T. - OPMB1 Lee, Sang Hun - FWY3 Lee, Sang-Ho - FMK4 Lee, Seungrag - FTuW4 Lee, S-H. – JWD122 Lee, Yong Soo – LMF2 Lee, Yong-Hee - LWG4 Lee, Yu-Der - OPTuD4 Leemans, Wim P. - JThB1 Legare, Francois - FWD4 Leger, James R. - FTuN1 Lehan, J. P. - OFWA2 Leiman, Petr G. – FTuK3 Lenihan, Anthony S. - FTuP2 Lenstra, Daan - JSuA71 Leosson, Kristjan - OPTuD1 Lépine, Franck - JWB1 Lepkowicz, R. S. - FWK4 Lerner, Scott A. - FTuM, OFWB Lesiak, Stanley - OFME6 Leskova, Tamara A. - JSuA33 Lett, Paul D. - LMC5, LTuE1, LTuE4, LWF5 Leuchs, Gerd - FTuR5 Leuthold, Juerg - FTuV1 Lev, B. - LTuK2 Levin, Todd - FThI3 Levy, Jeremy - LTuC, LTuI Levy, Uriel - FTuD4, FWI1 Lewandowski, Heather - LTuH1 Lewis, Larry N. - OPWA1 Leyva-Lucero, Manuel - JWD23 L'Huillier, Anne – IWB1 Li, Bincheng - JWD118 Li, Dagun – FWM6 Li, Guifang - FMJ Li, Hao – FWA1 Li, Heng – JThC2 Li, Jiafang - FThC2 Li, Jian - JSuA61 Li, Jian - OPWB1 Li, Jia – OFTuC4 Li, Jingjing - FMH2, FWC4, JWD20 Li, Ning - OFMB1

Li, Wan-Sheung - OPMB2 Li, Wenhui - LMC3 Li, Xingde – JWF, JWH Li, Xu – FTuQ2 Liang, Chao-Wen – OFWA4 Liang, Chuang – FThI3, FTuR4 Liang, Wei - FTuS3 Liao, Yean-an - LMC3 Liddle, J. Alexander - FMC5, JTuB5 Liew, Li-Anne - LThB5 Lifshitz, Ron - FTuC7 Lilge, Lothar – FWI3 Lim, Hwan-Hong - JWD95, OPTuD13 Limeau, Julien - JWD58 Lin, Charles - FTuY3 Lin, Chii Dong - JWA4 Lin, Chuan-Jeh - FTuH5 Lin, Eric K. – OPWD2 Lin, Hong - LMF10 Lin, Jiunn-Yuan - JSuA22, JWD124 Lin, Ming-Wei - ISuA22 Lin, Ping-Hsun - JWD124 Lin, Qiang - FThI4, FWM5 Lin, Shawn-Yu - JWD17 Lin, Shih-Schön - JWD75 Lin, Tai-Yuan - JWD101 Lindlein, Norbert – OFTuB3 Lindseth, Brad – LThB5 Linnen, Chris – FWT2 Lins, Emery - JWD55 Liping, Zhao - JSuA7 Lipson, Michal - FWS4, FWU Lisyansky, Alexander – FThA3, FTuO5 Liu, Bin - FWQ5 Liu, Chih-Yu – IWD4 Liu, Feng - OFMD3 Liu, Fuhan - JWD82, JWD83 Liu, George Y. - JThC2 Liu, Jie - OPWA1 Liu, Kai - FMA3 Liu, Ning - FWP4 Liu, Ren-Bao - LTuI1 Liu, Shun-Wei - OPMB2 Liu, Weiwei - JTuC2 Liu, Xiaoming - OFMD3 Liu, Xuan - JWD34 Liu, Yang - FTuQ2 Liu, Yanwei - JTuB5 Liu, Zhiqiang - FWM2, JWD12, OPMB4 Lizárraga, Noemí - FWY4 Lizé, Yannick K. – FWE5 Lizon, D. - LWD1 Lobkis, Oleg - FThB5

Lobser, Daniel - LTuH1 Lochbrunner, Stefan - OPMA2, OPWC4 Loesch, Bradford P. - OPTuD7 Lohmann, Adolf W. – FTuN5, FTuA2 Lopata, Paul A. – FMI4 Lopez-Mariscal, Carlos - JSuA66 López-Martens, Rodrigo – JWB1 Lopez-Medina, M. – JWD92 Lou, X. – LTuC4 Loucks, S. J. – FTuS2 Lougovski, Pavel - LThA3, LWD3 Love, G. - OFMC13 Lovell, Glendon - FTuV3 Lu, Chao – LMF6 Lu, Jun Q. - FTuE2, FTuQ1, JWD57 Lu, T. - JWD120 Lu, T.-M. - JWD17 Lubensky, Tom C. - LMH2, LMH3 Lucchetta, Daniele E. - FWI3 Ludlow, A. D. – LTuK2 Ludwig, Reinhold - FMD, FTuP5 Lue, Nivom – FTuE3 Lujan, Brandon - FMG1 Lukin, Mikhail D. – FTuX3, LTuI2 Lukin, Vladimir - FWL3 Lukishova, Svetlana - FThD4, OPTuD16 Luk'yanchuk, Boris – FWJ2 Luna, Esteban - OFMC5 Luna-Zayaz, Yaoltzin – OFWA1 Lunazzi, Jose I. - IWD54 Lund, Lance D. - LMF3 Lunt, Evan J. - LTuK4 Luo, Qi – JTuC2 Luo, Yuan – FThN1 Lupei, Aurelia – FMK5, JSuA68, JWD96 Lupei, Voicu - FMK5, JSuA68, JWD133, IWD96 Luther, Bradlev - JThB4, JTuB5 Lv, Canh – FTuT6 Lybarger, Warren - LWD1 Lyford, Nick - OFMB1 Lyngnes, Ove - LMF7 Lyon, Richard - FMF1, FML Lysak, V. V. - JWD38 Lytle, Amy – JWG5 Lyyra, Marjatta - JWD119 Ma, Jing – FWM4 Ma, SeongMin – JWD128 Ma, Zhixun - JSuA26

Mabuchi, Hideo - LTuI4

MacDonald, J. – JWE2 Mace, Charles R. – JWC3 Magana, Fernando – JWD84 Magnitskiy, Sergey - FWE3 Mahajan, Virendra N. - FWX1, JSuA9, FTuY Mahalanobis, Abhijit - FWN1 Mahoney-Wilensky, E. - JThA2 Maiden, Andrew M. - FWX6 Maidvkovsky, Anton I. - IWD68, FWE3 Maimistov, Andrey - FThA4 Mait, Joseph N. - FMB, FTuN, FTuT6, FWH2, FWT3 Maksimchuk, Anatoly - JThB2 Maleki, Lute - LThA6 Malik, Mehul - IWD113 Mallik, Proteep C. V. - OFTuB4 Mandal, Sudeep - FTuJ1 Manela, Ofer - FTuI4 Mantel, Klaus - OFTuB3 Manykin, Edward A. - JWD70 Mao, Youxin – IThC2 Maradudin, Alexei A. - JSuA33 Marangos, Jon - JTuA1 Marazzi, Lucia - ISuA59 Marcano, Aristides - JWD9 Marcassa, Luis G. - JWD55 Marciante, John R. - FThN4, FThN5, FWA3, JSuA57 Marciniak, Henning - OPWC4 Marconi, Mario C. - IThB4, ITuB5 Marculescu, Andrej - FTuV1 Marder, Seth - FWK5 Mariampillai, Adrain – JThC2 Marino, Anne E. - OFME3 Marioribanks, Robin - FWI3, IWD37, IWG6 Marki, Iwan – FTuT1 Markowicz, Paul - FThA5 Marks, Daniel L. - FMI3, FWD3 Marom, Emanuel - FWR5, JSuA54 Marquardt, Meg M. - FTuE6 Marquina-Cruz, Eric R. - JWD127 Marshall, Kenneth - OPTuD5 Marteau, Daniel - OFTuA5 Martí Panameño, Erwin A. - JWD129, JWD79, JWD94, JWD39 Martin, Buddy - OFWB3 Martin, H. M. - OFWB4 Martin, Jeffrey M. - FWP4 Martin, Mindi - FThG3

MacFarlane, Duncan - FWB3, JThA5

Maciel, Glauco S. - IWD111, LWE6

Maeda, Naoyuki - FMM3

Mafi, Arash - FTuM3

Martin, Philippe – JWG6 Martinelli, Mario - ISuA59 Martínez Jiménez, Gregorio C. - JWD129 Martinez, Jose - FWM6 Martinez, Maria A. G. - IWD76 Martínez-Hipatl, Carlos - OPTuD9 Martinez-Rios, Alejandro - JSuA62 Martucci, Alex - FWK2 Marvles, Jonathan - JWD50 Masnou-Seeuws, Francoise - LTuH2 Mason, Thomas G. - LMD4 Massoumian, Farnaz - ISuA37 Mastro, M. A. - JSuA16 Mathieu, Pierre - JTuC2 Matijosius, Aidas - JThB3 Matlis, Nicholas H. - JThB2 Matochkin, Alexev - OFWB2 Matos, Lia - LThB1 Matsko, Andrey – LThA6 Matson, Charles L. - FWN5, SC273 Matsukevich, D. N. - LWA2 Matsuoka, Takeshi - JThB2 Matsushima, Toshinori - OPTuB1 Mattiucci, Nadia - FMH3, FMH6, FThC1, FTuB5 Mauney, Joshua - JThA1 Mauritsson, Johan - JWB1 Mauro, Yihong - FTuM3 May-Arrioja, Daniel - FThA1, JWD92, ISuA62 Maywar, D. N. - FTuS2 Mazolli, Alexander - FTuW7 McCabe, Dave - LTuH3 McCain, Scott T. - FTuK5 McConnell, Thomas I. - FTuE2, FTuO1 McCormick, Colin - LWF5 McCreery, Richard L. - OPTuC4 McCulloch, Iain - OPWD2 McEldowney, Scott - FThJ2, FThP McElhenny, John – FThN6 McGaughey, Donald R. - JSuA6, FMF3 McGloin, David – ISuA66 McGuire, James P. - FThE2 McKay, Andrew - OFMA2 McKay, David - FTuX5 McKay, Kyle S. - FWQ5 McKenzie, Paul – FThI2 McKinney, Luke - JWD37 McKinstrie, Colin J. - FME, FME2 McLachlan, Taylor - JWD131 McNab, Sharee - FThL1 McWilliam, Richard - FWX6 Méchin, David – FME2

Medicus, Kate M. - OFWC4, OFWD4 Meerholz, Klaus - OPTuA2 Mehta, A. - FTuN3 Meier, Joachim - FWE2 Meijer, Jan - JWD106 Meissner, Stephen - FWR1 Melikechi, Noureddine - JWD9 Melius, Bradford - IWD113 Melinek, Michal - FTuM7 Melnitchenko, Elena V. – JWD70 Menabde, Sergey G. - FWR2 Menapace, J. - OFTuD1 Mendes, Sergio B. - FTuD3 Méndez Otero, Marcela M. - JWD129, IWD39 Méndez, Eugenio R. - FTuQ5, JSuA33, FWY4 Méndez-Otero, M. Maribel - JSuA36 Mendonça, Cleber R. - JSuA64, JSuA65 Mendoza, Felix – LTuC1 Meneses-Nava, Marco - ISuA12 Menoni, Carmen S. - JSuA21, JThB4, ITuB5 Merigan, William - FMM2 Merlo, Juan M. - JWD79 Mertz, Jerome - JWH3 Mesquita, Oscar N. - FTuW7 Messall, Mary – LTuJ4, OFWD2 Messe, S. - JThA2 Messing, Gary L. - FMK4 Metcalf, Harold - JWD120, JWD122 Mevel, Eric – JThD4 Meyer, Jens - OPTuB2 Meyerhofer, D. D. - FTuS2 Mi, Zetian - FWG1 Miao, X. - JWD120 Michels, Gregory - OFMC11 Midorikawa, Katsumi - IWD52 Mihalik, Jan - JSuA47 Mihashi, Toshifumi - FMM3 Miklos, Robert - FWW3 Miladinovic, Dragisha – OFWC2 Milburn, Gerard – LWD2 Milkie, Dan M. - LTuL3 Miller, Anthony E. - LTuI4 Miller, Benjamin L. - JWC3 Miller, Donald T. - FMG2 Miller, John - JWD131 Miller, P. - OFTuD1 Miller, Steve - OFWB3 Milliken, Roger - FTuQ3 Mingzhong, Li - FTuG4 Minzioni, Paolo - ISuA59

Mirage, Armando - FTuF5 Mirotznik, Mark - FWT3 Misewich, James A. - LTuF1 Misoguti, Lino - JSuA64, JSuA65 Mitchell, Arnan – FTuO6 Mitchell, Scott - FWL2 Mitra, Arnab - JSuA63 Mitra, Soumya - FTuK6 Miura, Masahiro - FMG6, FTuY2 Miura, Yoshimasa - FTuM4 Miyawaki, Atsushi - JWD52 Mizuno, Hideaki – IWD52 Mizutani, Fausto H. - JWD76 Mleinek, Michal - FTuM3 Modotto, Daniele - FWE2 Moeggenborg, Kevin J. - OFME6 Mohammadi, Saeed - FThL4 Moharam, M. G. - FWC2 Mohr, Jürgen - OFMD1 Mohring, David E. - OFTuD3 Mohtashami, Abbas - FTuU2 Mokhov, Sergiy - JWD58 Molina, Mario I. - FTuO6 Moll, Kevin D. - JThD5, JWD116 Momeni, Babak - FThF5, FThL4 Momtahan, Omid - FMB4, FMB6, JWD16, IWD83 Mondal, Pronab - JSuA74 Mondugno, Giovanni – LTuB3 Mongin, David - FTuO3 Monmayrant, Antoine - LTuH3 Monot, Pascal - JWG6 Montgomery, Matthew R. - FWV3 Mookherjea, Shayan - FTuD4 Moore, Duncan T. - FWX5 Moore, Gerald T. - FWF2 Moore, Kevin L. - LMG1 Morandotti, Roberto - FThG7, FThK1 Moreland, John - LThB5, LThB6 Mori, D. - FTuI1 Morigi, Giovanna - LTuJ6 Morishita, Toru - IWA4 Morris, Jim - OFMD5 Morrissey, Michael - LTuK3 Morse, S. F. B. – FTuS2 Motz, Jason T. - JWC5 Mourant, Judith R. - FTuE2 Mourou, Gerard - IWG1 Mozumder, Zasim - FThD2 Muecke, Oliver D. - LThB1 Muise, Robert - FWN1 Mulet, Josep - FThH3 Munce, Nigel - JThC2

Muñoz-Aguirre, Severino - JWD130, OPTuD9, IWD135, OFMC8 Muralidhar, Krishnamurthy - JSuA41 Murayama, Hideyuki – OPMB2 Murch, Kater W. - LMG1 Murillo, Jose – IWD84 Murnane, Margaret - JTuC1, JWB, JWG5 Murphy, James - JSuA27 Murphy, Paul E. - OFTuA6, OFWC2, OFWD5 Murphy, Thomas E. - FTuP2 Murphy, Timothy H. - FWI4 Murray, Larry P. - FMF3, JSuA6 Murzina, Tatyana - FThL5, JSuA58 Myers, Tanya L. - JWD88 Myrskog, Stefan - FTuX5 Naeim, Ihab H. – ISuA2 Nagler, Bob - JThB1 Nagorsky, Nikolay - FWE3 Nahata, Ajay – FThF1 Najdek, David – FMC6 Naimaie, Ali – FWM7 Nakagawa, Wataru - FTuT4 Nakamura, Kei – JThB1 Nakazawa, Naoki - FMM3 Nam, Chang Hee – LMF2 Namiki, Shu - FWA, FWG4 Namkung, M. - JWD128 Nan, Bai – ISuA7 Nantel, Marc - JWD37 Narimanov, Evgenii E. - FMH5, FMA2, FMI5 Nassar, Taha – OFMA2 Nasvrov, Ruslan – OFWB2 Natarajan, Vasant - LMG3 Nathan, Arokia - OPTuC1 Natsume, Kazutoshi – OPTuB5 Nava-Vega, Adriana - OFMC5 Neifeld, Mark A. - FTuH4, FWH4, FWH5, FWS6, FWN2 Neifeld, Mark Allen – FWH Nelleri, Anith - FWI6 Nelson, Nicholas A. - FWO2 Neshev, Dragomir N. - FThA7, FTuO6 Neto, Paulo Américo M. - FTuW7 Neugebauer, Helmut - OPWC2 Neuner III, Burton - FTuB2 Nevet, Amir - FWS3 New, G. H. C. - JSuA25 Ng, Han-Yong – FWM6 Ng, Willie – FMJ1 Nguyen, Duong - LMC3

Key to Authors

Nguyen, Le Huong – OPTuD2 Ni, Yongfeng - JWB1 Nic Chormaic, Sile - FThN7, FWQ4, LTuK3, LTuK5 Nichols, Michael G. - FTuE6, JThC4 Nicholson, Jeffrev W. - FThN2 Nickel, Bert - OPWC4 Nicklawy, M. - JSuA2 Nicolai, H. T. - OPWA3 Nicolosi, Piergiorgio – JWD32 Nielsen, Ivan P. - FTuW5 Nihira, Hideomi – LWD4 Nikolajsen, Thomas - OPTuD1 Nishio, Kenzo – FMC3 Nisoli, Mauro - JThD4, JTuA1, JWA2 Niu, Yueping – LTuK5 Noad, Julian - FTuV3 Nobili, Maurizio - LMH2 Noda, Susumu - FTuO1 Noé, Reinhold - FMD3, FMD4 Noginov, Mikhail A. - FThB3, FWY5, FTuU Noh, Changsuk – LTuG1 Noh, Heeso - FThA3 Nootz, Gero - FWK2 Nordin, Gregory P. - FWM1 Novikova, Irina - LTuI1 Novotny, Lukas - LTuF4 Novotny, Steven J. - FWF2 Nussenzveig, Herch M. - FTuW7 Nyga, Piotr - FTuU3 Oates, Chris W. - LThB3, LThB4

O'Boyle, Martin - FThL1 O'Brien, Stephen – LTuF1, LTuL2, LTuL6 O'Daniel, Jason K. - FWG3 Odoi, Michael Y. - LWE4 O'Donohue, Stephen - OFWC2 Oeder, A. - OFMC13 Oh, Eun – JWD45 Oh, K. – FTuW4 Ohta, Yasutomo - ISuA14 Ohtsuka, Masaru - OFWC1 Ojeda-Castañeda, Jorge - FTuN5, JWD59, IWD61, SC252 Okishev, Andrey V. - LMF3 Oliveira, Samuel L. - FTuC3 Oliver, J. B. - FTuS2 Olivero, Paolo - FWQ2 Olsen, Bjorn R. - FWD4 Olson, Rebecca – LTuD4, LWF4 Olszak, Peter – IWD99 O'Neill, Feidhlim T. - OPTuC5

Oppo, Gian-Luca - LTuJ6 Orbach, Naday - FWS3 Ormachea, Omar – JWD112 Orozco, Luis A. - JWD97, LTuD4, LWF4 Orozco-Guillén, E. E. – ISuA5 Orr, Brian I. - FTuL5 Osgood, Richard M. - FWU2, JWD93, FMA3 O'Shea, Danny - FThN7, FWO4 Österbacka, Ronald - OPTuC3 Ostrovsky, Andrey S. - JSuA51, JWD67 O'Sullivan-Hale, Malcolm N. - LTuG4, LWH4 Otani, Yukitosho - OFTuC5 Ottevaere, Heidi – OFWA6 Ourjoumtsev, Alexei - LTuD2 Overstreet, Kim R. - LTuA4 Owens, Thomas - ISuA32 Ozaki, Tsuneyuki - JWD28 Pack, Michael V. - FTuL6, FWS5, IWD81 Padilha, Lazaro A. - FWK2, FWK3 Padilla-Martinez, Juan Pablo – OFMC8 Pai, Chih-Hao – ISuA22 Painter, John C. - JTuB2, JTuC3 Painter, Oskar – FTuX1 Palaniyappan, S. - JWE2 Palazzo, Robert E. - FWJ5 Palma-Vargas, José A. - JWD130 Palmstrom, C. J. – LTuC4 Palomino-Merino, Rodolfo - OFMC8 Panahi, Issa – FWB3 Pandey, Anup – JWD89 Panepucci, Roberto R. - FThK2, FWM6 Pang, Kurt – OFMB1 Pang, Lin – FTuD4 Panigrahi, Pradipta K. - JSuA41 Panoiu, Nicolae C. - FWU2, FMA3 Pant, Ravi - FWS6 Parab, Kshitij – OPMB3 Paradis, E. - JWD30 Parazzoli, L. P. – LTuH1 Parigi, Valentina - LTuD1 Park, Hee - OPTuD3 Park, Junghyun - JWD64 Park, Sanghyuk - OPTuD13 Park, Soo Young - OPTuD13 Park, Won - FMH1, FThF Park, YongKeun - FTuE1, FTuE5 Park, Young-Shin - FTuX4 Parks, Robert E. – OFMC12, OFWA Partlow, Matthew J. - LMG4

Partridge, Guthrie B. - LMC3

Pashaie, Ramin - JWD69 Paskover, Yuri - ITuA5 Pasquarelli, Robert M. - OPTuD7 Patchkovskii, Serguei - JWA3 Pathak, Pradvumna K. – FWB2 Pati, Gour S. - LWA3, FThF3, FWI4, LTuI4, OFWD2 Patra, Amitava - LWE6 Patrikeev, V. E. – OFWB2 Pattnaik, Radha K. - JWD108, FThN6 Paul, Ariel - JWG5 Paulus, Alexander – ITuB4 Paulus, Garhard - JTuC4 Pavel, Nicolaie - IWD133 Pawlik, Thomas D. - OPTuA4 Paxman, Richard - FML3 Peatross, Justin B. - FThG3, FWA4, JTuB2, ITuC3 Pechkis, H. K. – LTuE2, LTuE5 Pechkis, J. A. - JWD121 Peleg, Or - FTuI4 Pelizzo, Maria – JWD32 Pellegrini, C. – JThA2 Peltié, Philippe - FWP2 Pelzer, Adam - JTuA3 Peng, Cheng - FWJ5 Peng, Xiaotao - LMH1 Pennington, Deanna M. - FWL2 Pereda-Cubián, David - JWD112 Pereira, Daniel – FTuF5 Perez Galvan, Adrian - JWD97 Pérez-Arjona, Isabel - LTuD5 Pérez-Leija, A. – IWD92 Perez-Paz, M. N. - FThH2 Peshave, Manasi - FWB3 Peters, Nicholas A. - JWD73 Peters, Tracy - OFMA2 Petersen, Robert - FThG3 Peterson, Joseph J. - OPTuD7 Petitrenaud, Sébastien - OFTuA5 Petrig, Benno L. – FMG5, FTuY2 Petrov, Nikolai I. - FTuM2, IWD44 Petrov, S. I. - FThH4, JWD38 Petruccelli, Jonathan C. - JWD40 Peyghambarian, Nasser - FTuD3 Pfau, Timo - FMD3, FMD4 Pfeffer, Christian - FWD4 Pfeifer, Thomas - JTuB4 Pfister, Olivier - LTuD, LTuG, LTuG2, LTuG5 Pfuntner, Theresa M. - OFME5 Phillips, Mark C. - JWD88 Phillips, William D. - JWD114, LMG3

Phillips, David F. – LTuJ1 Picozzi, Antonio - FTuU4 Piestun, Rafael - FMC1, FMI1, FTuT, JWD62 Pillet, Pierre - LTuA3 Pinto, Armando N. - FMD5, FMJ3, JSuA55 Piombini, Hervé - OFTuA5 Pipis, Jessica A. - JWD105 Piredda, Giovanni - LTuI3 Piskarskas, Algis – JThB3 Piskarskas, Rimtautas - JThB3 Pitsianis, Nikos - FWN6 Pittman, Todd B. - LWH5 Pivrikas, Almantas - OPTuC3 Pixton, Bruce M. - OFMC7 Plant, David - FWO Pluta, J. – JThA2 Pode, Ramchandra B. - OPTuA3 Pogue, Brian - JThA, JThC, JThC1 Poleshchuk, Alexander G. - OFWB2, OFTuB2 Poletto, Luigi - JThD4 Pooser, Raphael C. – LTuG2 Popescu, Gabriel - FTuE1, FTuE3, FTuE5 Popov, Alexander K. - FThO1 Porras, Miguel A. - JThB3 Porte, Henri - FMD4 Porter, Jason - FMM2 Portnoy, Andrew D. - FMB2, FMB3 Porto, James V. - JWD114 Posey, Carolyn L. - FTuE6 Potma, Eric Olaf - FWD2 Pottiez, Olivier - FThD5 Poustie, Alistair J. - FTuP, FTuV4 Povinelli, Michelle L. - FThL3 Powers, Nathan D. - FThG3, JTuC3 Powers, Peter - JWD89 Pradhan, Prabhakar – FTuO2 Präkelt, Andreas – FTuL1 Prasad, Paras - FThA5 Prawer, Steven – FWQ2 Prineas, John P. - FTuO2 Prior, Yehiam - FTuF3, JTuA5 Procyk, D. E. - JWD116 Pruss, Christof – OFTuA, OFTuB1 Przhonska, Olga V. - FWK3 Psaltis, Demetri - FMA4, FWB4, JWD7, LWH3 Pu, Jixiong – FTuU5, JWD41 Puente, Patricia - FWY4 Puentes, Graciana - LWD5, FWQ1 Pugh, Edward N. - JWD75 Purcell, Daryl - OFMD2

Purvis, Alan – FWX6 Puth, J. – FTuS2

Qi, Minghao – FWM3, LWC3 Qi, Peng – JWD119 Qi, Xiaofeng – FMG4 Qiao, Hong – JWD88 Qiao, J. – FTuS2 Qin, Yang – OPTuA5 Quarles, Gregory J. – FMK4, FWW Quéré, Fabien – JWG6

Rabe, Torsten – OPTuB2 Rabeau, James R. - FWO2 Rabitz, Herschel - FTuF1 Radhakrishnan, T. K. – JWD13 Radic, Stojan - FME2, FME3 Radnor, Samuel B. P. - JSuA25 Radunsky, Aleksandr S. - FThM4 Raftery, James J. - FThC4 Raheem, K. C. A. – FTuW3 Raheem, Ruby - FTuW3 Rahmanian, Nazli – FWM1 Raithel, Georg - LTuA2, LTuK, JWD30 Raja, Sendhil S. - JSuA43 Rakuljic, George - FTuS3 Ralston, Tyler S. - FMI3 Ramakrishna, Sesha - JTuA3 Ramanathan, Vidya - FTuS4 Ramanujam, Nimmi – JWC1 Ramírez-Duverger, Aldo S. - JWD47 Ranade, A. - FWK4 Rand, Stephen C. - FTuC3 Rangarajan, Radhika – JWD73 Rao, Devulapalli V. – ISuA52 Ratliff, Bradley M. - JSuA35 Rau, Ravi - LTuC3 Rausch, Kameron – FWU3 Ravmer, Michael G. - ISuA19, LWG3 Reddy, Sanjay - LMC2 Reed, Stephen – JThB2 Reichart, Patrick – FWO2 Reintjes, John F. - JWC4 Reiter, Doris - FThO4 Reithmaier, Johann Peter - FThC, FThH1 Reitze, David H. - FTuF, FTuS4 Remetter, Thomas - IWB1 Renshaw, Christopher Kyle - LWC4 Renshaw, Perry F. - FWP4 Ressler, Eugene K. - JSuA50 Reves Sierra, Camilo - ISuA3 Rhodes, William T. - FTuR3, SC254 Rice, Perry - LTuD3, LTuD4

Richter, Ivan - ISuA15 Richter, Lee – OPWD2 Riedl, Thomas – OPTuB2 Rigatti, A. L. – FTuS2 Riley, Brian J. - JWD88 Rimmer, Matthew P. - FThE2 Rivera, Noemí I. R. - JWD54 Rizo, Philippe – FWP2 Roati, Giacomo - LTuB3 Robello, Douglas R. - OPTuC2 Roberts, Peter I. - FThN3 Robinson, Dirk - FWH3 Robinson, I. - ITuA1 Robinson, Maria - OFMC1 Robinson, Nathaniel D. - OPMB6 Rocca, Jorge J. - JSuA21, JTuB5, JThB4 Rocha, Marcio S. - FTuW7 Rodrigo, Peter J. - FTuW5 Rodríguez Solís, Mario V. - JWD67 Rodríguez-Castillo, Luis - OFTuA3 Rodríguez-Montero, P. – JWD61 Rogers, C. E. - JWD121 Rojas-Laguna, Roberto – FThD5, JSuA70 Roldán, Eugenio – LTuD5 Rolston, Steven L. - LTuA, LTuA1 Romanov, Oleg G. - JWD112 Romanowski, Marek - FThO3 Romero Soria, Paulo C. - JWD67 Rong, Guoguang - FWM7 Roorda, Austin – FMG1 Roos, Peter A. - JWD105 Rosberg, Christian R. - FThA7, FTuO6 Rosenberg, A. – JSuA16 Rosolem, João B. - FWA2 Rostovtsev, Yuri V. - JSuA69, JThC3, JWC4, LWC2 Rotar, Vasile - ISuA1 Roth, Z. - FTuN3 Rothberg, Lewis J. - FWQ3, LTuL5 Rothmayer, Mark D. - JSuA72 Rottke, Horst - ITuB3 Rousseau, Pascal - JThB2 Roussev, Rostislav V. - JWD46 Roy, Gilles – JTuC2 Roy, Hemant – FTuQ2 Roy, Samudra - JWD87 Rubanov, Sergey - FWQ2 Ruchon, Thierry - JWB1 Rui, Zhang - FTuG4 Rumpf, R. - FTuN3 Rutt, Harvey N. - JSuA11 Ryu, Changhyun - LMG3

Rice, William - JThA1

Saager, Rolf B. - FWV4 Sabary, Frédéric – OFTuA5 Sadowski, Brian - FWW3 Safonov, I. M. - FThH4 Saha, T. T. – OFWA2 Saito, Lucia A. M. - FWG5 Sakata, Hajime - OPTuB5 Salakhutdinov, Ildar - FWI5, OPTuD1 Salandrino, Alessandro – FMH2, FWC4, FWX2, JWD18, JWD63 Salas, Luis - OFMC5 Saleh, Bahaa E. A. - LWA4, FThD3 Salem, Mohamed F. - FThQ1 Salem, Reza – FTuP2 Salieres, Pascal - JThD1 Salij, Roman - OFME6 Salinas Luna, Javier – OFMC2 Salit, Kenneth R. – LWA3, LTuJ4, OFWD2 Salvadé, Yves - JSuA2 Samiee, Kevan T. - FWC6 Sánchez Escobar, Juan I. – OFMC2 Sánchez-Mondragón, Javier - FThA1, FThA6, JSuA12, JSuA13, JSuA42, JSuA5, JWD26, JWD92, JSuA62 Sandhu, Arvinder S. – JWG5 Sandner, Wolfgang - JTuB3 Sanghera, Jasbinder - FWW3 Sansone, Giuseppe - JThD4, JTuA1, JWA2 Santarsiero, Massimo - FThG8, JWD14, IWD42 Santori, Charles - FWO2 Santra, Robin – JThD2 Sanvitto, Daniele - FThF7 Sarangan, Andrew - FTuT5, SC235 Sariciftci, Nivazi Serdar - OPTuC3, OPTuD2, OPWC2 Sariyanni, Zoe-Elizabeth - JThC3, JWC4, LWC2 Sarkissian, Hakob - ISuA1 Sarpe-Tudoran, C. - FTuL1 Sarvotham, Shriram - FWN3 Sasaki, Osami - OFWD3 Sasian, Jose - OFWA4 Sassaroli, Angelo - FWP4 Sastikumar, D. - JWD13 Sato, Yoichi - FMK2 Sauceda-Carvaial, A. - IWD59 Savchenkov, Anatoliy - LThA6 Sawchuk, Alexander A. - FWT6 Sawyer, B. C. - LTuK2 Scales, John A. – FThB2 Scalora, Michael - FMH3, FMH6, FThC1, FTuB5, FTuC1, FWK

Scarlett, Robert - LWD1 Schafer, Ken I. - IWB1 Schaffer, Chris - FTuW Schall, Peter - LMD4 Scharber, Markus - OPTuC3 Scharf, Toralf - FTuT1 Scharrer, Michael - FTuI3 Scherer, Axel - FTuI5, FTuJ2 Schiefer, Stefan - OPWC4 Schimmel, Hagen - FThP4, JWG4 Schirotzek, André - LMC1 Schleich, Wolfgang P. - JWD48 Schlenk, Daniel - JWD117 Schlosser, Martin - OPMA2 Schmid, A. W. - FTuS2 Schmidt, Holger - FTuD2, FTuV2, LTuK4 Schmitz, Tony L. - OFWC4 Schmitzer, Heidrun - JSuA72 Schneider, Vitor M. - FTuM7 Schonbrun, E. - FMH1 Schoonover, Robert W. - FThI5 Schops, O. - LWE2 Schotland, John C. - FMI4, FWV2 Schroeder, Carl B. - IThB1 Schubert, E. F. – JWD17 Schultz, Brenda – FTuO3 Schulz, Timothy - FWN6 Schumm, Thorsten – FTuX5 Schunck, Christian H. - LMC1 Schwartz, Chaim - FThI4, FWV3 Schweinsberg, Aaron - FThG1, FWS5 Schwettmann, Arne - LTuA4 Schwider, Johannes - OFTuB3 Schwindt, Peter D. D. - LThB5 Scully, Marlan O. - JSuA69, JThC3, JWC4, LWC2 Seaman, B. T. - LMG2 Sebbah, Patrick – FTuC5 Sebby-Strabley, Jennifer - JWD114 Seed, Luke N. - FWX6 Segev, Mordechai - FTuI4 Seibel, Eric I. – FTuW1 Seideman, Tamar - JTuA3 Sekaric, Lidija - FThL1 Selvas-Aguilar, R. - JSuA62 Semenov, A. P. – OFWB2 Sengupta, Sandip K. - FTuP3, FTuT2, JSuA4, JWD78, JWD8 Senkarabacack, Pinar - OPWC2 Seo, Jae Tae - JWD128 Sepke, Scott M. – JWB3 Serak, Svetlana V. - JSuA1 Seregin, Sergey A. - JSuA67

Sergienko, Alexander V. - LWA4 Serv, Moimir - FTuI3 Setälä, Tero - FThE3 Setu, Praveen K. V. - FTuL6 Sewall, Samuel - LWE7 Sfeir, Matthew Y. - LTuF1, LTuL6 Shaffer, James P. - LTuA4 Shafrir, Shai N. - OFTuC3 Shah Hosseini, Ehsan - FThL4 Shah, Q. – JThA2 Shah, Vishal - LThB5 Shahriar, Selim M. - FThF3, FWI4, LTuI4, OFWD2, LWA3 Shakya, Jagat - FWS4 Shalaev, Vladimir M. - FMA, FThO1, FTuK3, FTuU3 Sham, L. J. - LTuI1 Shamaev, Sergey M. - FTuM5 Shamir, Joseph - JWD71 Shamsi, Davood - ISuA37 Shankar, Mohan - FWN6 Sharifi, Mehdi - JTuC2 Sharma, Anuj K. - JSuA49 Sharov, Y. A. - OFWB2 Sharping, Jay E. - LMF7 Shavitranuruk, K. - FWG3 Shen, John – FThF3, FWI4 Shen, Min - FTuM3 Shen, Yuzhen - JSuA27 Sheng, Yunlong - FWC5 Sheridan, John T. - OPTuC5, OPTuD15 Shi, Daxin - FMI5 Shi, Guo-hua - FMG7 Shi, Zhimin - FWX4, JWD29 Shiang, Joseph J. - OPWA1 Shibuya, Takehisa - JWD5 Shih, Ming-Feng - JSuA18 Shim, Bonggu - JWG3 Shin, Dong Ho - FTuM2 Shin, Heedeuk - FThG1, LWH4 Shin, Joon-Ho - OPMB6 Shin, Yong-il - LMC1 Shinn, Michelle D. - FTuG2, FTuS Shirakawa, Akira - FMK3 Shirao, Masayuki - FTuM4 Shirk, James S. - FWK4 Shlyaptsev, Vyacheslav - JThB4 Shoop, Barry L. – JSuA50 Shorey, Aric - OFMB4 Shortt, Brian - FThN7, FWQ4, LTuK3 Shou, Xiang - FThF1 Shoup, M. J. - FTuS2 Shoute, Lian C. T. - JWF3

Shreenath, Aparna - FThM1 Shroff, Ashutosh R. - FWU4 Shulika, O. V. - FThH4, JWD38 Shumakher, Evgeny - FWS3 Shvets, Gennady - FThK3, FTuB2, JThB2 Siebert, Torsten – IWC4 Siercke, Mirco - LMG4 Sierra, Heidy - FMI2 Silberfarb, Andrew - LWF1 Siler, Martin - FTuJ3, FTuJ4 Sill, Kevin - LWE4 Silva, Daniel L. – ISuA65 Silveirinha, Mário G. - FMH2, JWD18 Simmons, Joseph - FThO3 Simon, Blair K. - FTuE7 Simoni, Francesco – FWI3 Singh, Kehar – FWI6 Singh, Ravindra P. – JWD1 Singh, Surendra – LTuG3 Singh, Thokchom B. – OPWC2 Sinha, Dhirai – FThG4 Sinha, Supriyo - JWD46 Sinor, Milan – JSuA15 Sinzinger, S. – OFMC13 Sipe, John E. - FWM7, LMF9 Siraj, Mohammad M. - FThA5 Skeren, Marek - ISuA48 Skolnick, Maurice S. - FThF7 Skryabin, Dmitry - FThA4, FTuL3, FWS1 Slominsky, Yuriy L. - FWK3 Small, C. E. - FWY5 Smiley, Nathan - JWD3 Smirl, Arthur L. – FTuO2 Smirnova, Olga – JWA3 Smith, Arlee V. - IWD34 Smith, Bryan – OFWB3 Smith, D. L. - LTuC4 Smith, Daniel G. – OFTuC2 Smith, Greg A. - LWF1 Smith, Ryan P. - JWD105 Smith, Zachary J. - FTuK4, FTuK6 Smolski, Oleg V. – FWG3 Soboleva, Irina V. - JSuA67 Soh, Yeng Chai - FWA1 Sokolov, I. M. - LTuK6 Sola, Inigo J. – JThD4 Soljacic, Marin – FWK1 Soltani, Mohammad - FThF5, FThK6, FThL2, FThL4 Somayaji, Manjunath - FWT4 Somma, Rolando - LWD1 Sommer, Phil – OFMB1 Song, Hongxin - FMG4

Song, Sangyup - OPMB4 Song, Xiaofei - OFTuC4 Song, Yali - OFTuC4 Song, Yanrong - LMF1 Soons, Johannes - OFMC3 Sorel, Marc - FWE2 Sorensen, Christopher M. - JWD107 Soules, Thomas - FWW2 Sousa, Mavra - IWD80 Spaepen, Frans - LMD4 Spanner, Michael – JWA3 Sparks, Kevin - FTuM3 Spedalieri, Federico - JWD91 Spielmann, Christian - JTuB4 Spillane, Sean M. - FWQ2 Spilman Lanning, Alexis K. - JWD14 Spilman, Alexis K. – FTuY5 Srisanit, Namkhun - FWM2 Srivastava, Abneesh - FWV5 Srivastava, Atul - ISuA41 Stadler, Philip – OPWC2 Stagira, S. - JTuA1, JThD4, JWA2 Stahl, H. Philip - OFMA4 Stamper-Kurn, Dan M. - LMG1, LMG, LTuK1 Standish, Beau – IThC2 Stay, Justin L. - FThC5 Steele, R. - OFTuD1 Steinberg, Aephraim M. - LMG4, LWH2 Stenner, Michael D. - FTuH4, FWH5, FWS6 Stetson, Karl A. - FTuH2 Stockton, John J. - LTuI4 Stork, David G. - FWH3 Stowe, M. C. - IWD116 Strafford, David - OFMB3 Strekalov, Dmitry - LThA6 Strelkov, Vasily - JThD4 Striemer, Christopher C. - JWC3 Stroud, Carlos R. - LWD4 Stummer, A. – FTuX5 Stwalley, William C. - LTuB, LTuE2, LTuE5, LTuH4, LTuH5 Su, Liangbi - LMF1 Su, Peng - OFWC3 Su, Xiaohua – FWG1 Su, Yuan-Hong - FMC4 Suda, Akira – JWD52 Sudol, Ronald - FWR1 Sukenik, C. I. – LTuK6 Sukhoivanov, Igor A. - JWD22, JSuA12, JWD38, FThH4 Sukhorukov, Andrey A. - FThA7

Sukow, David W. - JWD131 Suleski, Thomas I. - FMC Sullivan, John J. – OFTuC2 Sullivan, Michael E. - JSuA10 Suman, Michele - IWD32 Sumetsky, Misha - FThN2 Sumikura, Hisashi - JWD102 Sumimura, Hiroshi - OPTuD11 Summers, C. I. – FMH1 Sun, Dong - FWS2 Sun, Guilin - FMH4, FTuC4 Sun, Jin - FMI4 Sun, L. – LWB4 Sun, Lei – FThN5 Sun, Liping – FTuV3 Sun, Lirong – FTuT5 Sun, Xiudong - IWD21 Sun, Yiru – OPWB2 Sunar, U. – JThA2 Sundararaman, Anand - OPMB3 Suratkar, Amit R. – OFWC6, OFMD2 Suratwala, Tayyab - OFTuD1 Suzuki, Masayuki - JWD28 Suzuki, Shunpei - OPTuB5 Suzuki, Takamasa - OFWD3 Swan, Anna K. - FThG5, FTuW2, JWF4, LTuF5 Sychev, Fedor - FWE3, JSuA58 Sztul, Henry I. – JThB5 Tabibi, Bagher - JWD128 Tabirian, Nelson V. - FThG6, JSuA1 Tada, Junii – IWD52 Taflove, Allen - FTuQ2 Tahraoui, Abbes - FThF7 Taira, Takunori – FMK2 Takahashi, Tsutomu - OFWD3 Takaichi, Kazunori - FMK3 Takata, Sadaki – FTuM4 Takeda, Mitsuo - JWD43 Takesue, Hiroki - FTuR1 Takeuchi, Hideki – OPTuB5 Takeuchi, Makoto - OPTuB4 Takhar, Dharmpal - FWN3 Takiguchi, Yoshihiro - FTuM4 Tallant, Jonathan – LTuA4 Talukder, Md. Aminul I. - ISuA28 Tamargo, Maria C. – FThH2 Tamkin, John - FTuM1 Tamošauskas, Gintaras - JThB3 Tamura, Koichi - IWD53 Tan, Kim – FThJ2 Tan, Songting - OPTuD10

Tanaka, Masahiro - JWD52 Tang, Ching W. - OPMB5 Tang, Ching - OPMA1 Tang, Chun - JWD90 Tang, Dingyuan – LMF6 Tang, J. X. - OPMB1 Tani, Masahiko - JWD102 Taveira, Palmerston D. - FWG5 Taylor, Antoinette I. – FThM2 Taylor, Jacob M. - FTuX3 Te Kolste, Bob - FWN6 Tearney, Guillermo I. - IWC5 Tecpoyotl-Torres, Margarita - JSuA42, ISuA5 Tegude, Franz-Josef - FMD4 Teich, Malvin C. - FThD3, LWA4 Telle, John M. - FWF2 Tepocyotl-Torres, Margarita - FThA1 Terada, Yuri - JWD53 Terán-Bobadilla, Emiliano – FTuO5 Terraciano, Mathew L. - LWF4 Terraciano, Matthew P. - LTuD4 Tervo, Jani - FThE3 Testorf, Markus E. - FTuT3, FTuT6, FWT5, FWC, SC252 Tetz, Kevin - FTuD4 Thanvanthri, Sulakshana N. - LMC4 Thapa, Rajesh - LWC5 Thaury, Cédric - JWG6 Théberge, Francis – JTuC2 Thienpont, Hugo - FWO5, OFMD1, OFWA6 Thiess, Helge - OFTuA2 Thomann, Isabell - JWG5 Thompson, Mark E. – OPWB2 Thoreson, Mark D. - FTuU3 Thorpe, Michael J. - JThD5, JWD116 Thurman, Samuel T. - FML4, FTuY4 Thvagarajan, Krishna - FTuB3, FMJ2 Thywissen, Joseph H. - FTuX5 Tiede, LeAnn M. - JThC4 Tierney, Dennis A. – ISuA72 Tiesinga, Eite - LMC5, LTuE1, LTuE4 Tigges, Chris-LWD1 Timpson, Jane A. - FThF7 Tinker, M. – FMH1 Tisch, J. W. G. - ITuA1 Tishchenko, Alexander V. - FTuB4 Tkeshelashvili, Lasha - FTuU2 Tokmakoff, Andrei - JTuA4 Tokurakawa, Masaki - FMK3 Tolstik, Alexei L. - JWD112 Tomita, Makoto - JSuA28

Tong, David - LTuA5 Tong, Jiang - FWB3 Tong, Lixin - JWD90 Tong, Yunjie - FWP4 Torres, Ismael - IWD26 Torres, R. – JTuA1 Torres-Cisneros, Miguel - FThA1, FThA6, JSuA12, JSuA13, JSuA42 Torres-Gomez, Ismael - FThA1, ISuA62 Toth, Csaba - JThB1 Totsuka, Kouki - JSuA28 Toulouse, Alexis - FMI4 Toulouse, Jean - FThN6, JWD108 Tracy, Justin - OFMB4 Trajkovska, Anita - FThD4, OPTuD14, OPTuD16, OPTuD5 Trebino, Rick - FThM1, FThM3, FThM6, JWD33, JWD34, JWD35, SC155 Trendafilov, Simeon - FThK3 Tricard, Marc - OFMB4 Trivedi, Mohan - FWB5 Troutman, Tim - FThO3 Truscott, Andrew G. - FThQ7 Tsai, Chang Ching - FThG6, FThQ3, JWD60 Tsai, Chia-Ho - FWI1 Tsai, Chung-Lin – OPTuD12 Tsai, Hsiu-Ming - JWD11 Tsai, Tsong-Ru – JWD101, JWD102 Tsang, Mankei - FMA4, LWH3 Tsang, Thomas Y. - JSuA27 Tse, Wan-Sun - JWD102 Tseng, Shih - FThF3, FWI4 Tseng, Wei-Che - JThA5 Tsuboi, Taiju - OPMB2 Tsutsumi, Naoto - OPTuB4 Tu, Bo – JWD90 Tualle-Brouri, Rosa – LTuD2 Turazza, Oscar - FThO7 Turley, R. S. - JTuB2 Turner, Lincoln D. - LMC5, LTuE4 Turner, Matthew D. - FThG3, JTuC3, JTuB2 Twietmeyer, Ted H. - FMM2 Tyo, J. S. – JSuA35 Ueda, Ken-ichi – FMK1, FMK3 Ugur, Asli - JWD106 Umarov, Bakhram - FTuR2 Umstadter, Donald P. - JWB3 Ung, Bora - FWC5 Unger, Blair L. - FWX5 Unlu, M. Selim - FTuW2, FThG5, FTuD1,

IWF4, LTuF5

Ura, Shogo – FMC3 Urzhumov, Yaroslav – FTuB2 Ushenko, Aleksandr G. – FThP5 Ushenko, Yuriy A. – FThP5 Uskov, Dmitry – LTuC3, LWD3

Vaccaro, Kenneth - FTuP3 Vaccaro, Luciana - FTuT4 Vahala, Kerry J. - FThB4, FThO2, FTuD5 Valla, Tonica – JWD93 Vallée, Réal – JWD86 Vamivakas, A. – LTuF5 Vamivakas, Nickolas - FThG5 Van Daele, Peter - FWO5 van der Gracht, Joseph - FWT3 Van Erps, Jürgen - FWO5, OFMD1, OFWA6 van Handel, Ramon – LTuI4 van Kempen, E.G.M. - LTuA5 Van Overmeire, Sara – OFWA6 Van Strvland, Eric W. - FThO6, FWK2, FWK3, JWD99 VanDevender, Aaron P. - FTuP4 VanNasdale, Dean A. - FMG5, FMG6, FTuY2 Vant, Kendra - LWD1 Varanavičius, Arunas - IThB3 Vargas-Rodríguez, Everardo - JSuA11 Varju, Katalin – JWB1 Vaschenko, Georgiy - JSuA21, JTuB5 Vasilyev, Michael - FWQ Vaughan, Timothy - LMG5 Vaughn, Matthew L. - OFWC4 Vaziri, Alipasha - LMG3 Velásquez-Ordóñez, Celso - JSuA12, JSuA13, JWD26, JWD92 Velotta, R. - JTuA1 Vergara Betancourt, Ángel - IWD94 Verma, Yogesh - OFMB1 Vernaleken, A. – JWD122 Vervaeke, Michael - OFWA6 Viana, Nathan B. - FTuW7 Vicencio, Rodrigo A. - FTuO6 Vijayakumar, V. - JSuA73 Villalobos, Guillermo – FWW3 Villoresi, Paolo - JThD4 Vincer, Tamara - OFME6 Vines, Justin - LTuG3 Visser, Taco D. - FThJ5, FThQ2 Vita, Francesco - FWI3 Viteau, Matthieu - LTuA3 Vitkin, Alex - JThC2 Viviescas, Carlos - FTuU1

Vlasov, Yurii - FThL1 Voarino, Philippe – OFTuA5 Vogel, Kurt - LMF7 Vogt, Thibault - LTuA3 Voigt, D. - FWQ1 Volckaerts, Bart - OFWA6 Volloch, Vladimir - JThA1 Voloch, Noa - FTuC7 Vornehm, Joseph E. - LWA3 Vorobyev, Anatoliy Y. - JWD36 Vorreau, Philipp - FTuV1 Voss, Paul L. – FThI2 Vozzi, Catarina – JThD4, JTuA1, JWA2 Vrakking, Markus J. J. - JWB1 Vuckovic, Jelena - LWG2 Vuong, Luat T. - FThD1, FThP3 Vyas, Reeta - JSuA63, LTuG3 Vynck, Pedro – OFWA6 Wade, Kent - FWB3

Wagadarikar, Ashwin A. - FMB5 Wagner, Nicholas L. - JTuC1 Wagner, Sean J. - FWE2 Wahiddin, Ridza – FTuR2 Wahlstrand, Jared K. - JWD105 Wakaki, Moriaki - IWD5 Wakavama, Toshitaka – OFTuC5 Wakin, Michael - FWN3 Waks, Edo – LWG2 Walker, Barry C. - JWA, JWG2, JWE2 Wallace, Jason U. - OPMA3, OPMB5, OPTuD14 Walmsley, Ian A. - FThM4, LTuH3 Walser, Reinhold - JWD48 Walsh, Andrew G. - FThG5, LTuF5 Walsworth, Ronald L. - LTuI1 Walter, Dominik - JTuB4 Walters, Alicia - OFME6 Wang, Chiao - FWT6 Wang, Chunlang – JWD106 Wang, Dajun - LTuH4, LTuH5, LTuE5, LTuE2 Wang, Dongxue M. - FMC2 Wang, Feng - LTuF1, LTuL2, LTuL6 Wang, Fengtao - JWD82, JWD83 Wang, Gang – FTuJ5 Wang, Guiren - JWH4 Wang, Hailin - FTuX4 Wang, Hsu-Shen - OPWB4 Wang, Huitian - JWD128 Wang, J. J. – JThA2 Wang, Jian - OFMD3 Wang, Jincheng - JWD104

Wang, Jin - FTuV1 Wang, Juen-Kai - OPMB2 Wang, Jyhpyng – JSuA22, JWD124 Wang, Lirong - FTuD3 Wang, Michael R. - FWI2, FWM2, FWM6, FWU5, IWD12, OPMB4 Wang, Qian-Ming - OPTuA3 Wang, Quandou - OFMC3, OFWC5 Wang, Shancai - IWD93 Wang, Shao-Chuan - JSuA18 Wang, Shawn X. - FMD1 Wang, Shiguang - OFMC1 Wang, Wei - JWD43 Wang, Wenfeng - JSuA71 Wang, Xiaoming - FTuS4 Wang, Xijie - JSuA27 Wang, Xuan - FWM6 Wang, Xuzhu – JWD10 Wang, Ying-Ju - LThB6 Wang, Yonggang - LMF1 Wang, Yong – JThB4, JTuB5 Wang, Zheng – FThF6 Wang, Zhenjia - FWQ3, LTuL5 Wang, Zhenyu - FThJ3 Wang, Ziyang - JWD35 Ward, Jonathan - FThN7, FWQ4, LTuK3 Ware, Michael J. - FWA4, JTuB2, JTuC3 Warren, Warren S. - JThC3 Washburn, Brian R. - LWC5 Wasylczyk, Piotr - FThM4 Watanabe, Shin - JWA4 Watanabe, Takahiro - JSuA27 Watt, David - FWV5 Wax, Adam - FTuE4, FTuK1 Weaver, Oliver L. - LWC5 Weaver, Richard W. - FThB5 Webb, Anthony - FTuS5 Webb, Kevin J. - FThI3 Webb, Robert H. - FTuY3 Webb, Watt W. - FWC6, LWE1 Weber, Anke – FMG6, FTuY2 Weber, Peter - IWD31 Webster, Scott - FWK3, JWD99 Weeks, Eric - LMH5 Wegener, Martin - FMA1, FMH, FTuB Wei, Bin – JWD90 Wei, Ku-Hsien - OPTuD16 Wei, Kung-Hwa - OPWB4 Wei, Simon K. H. - OPMA3, FThD4 Weidner, Douglas A. - FTuE2, FTuQ1 Weinacht, Thomas – FTuF2 Weinberger, Zvi - JWD50 Weiner, Andrew M. - FMD1, FThJ3, FThM5

Weinfurter, Harald - JWD106, JWD117 Wu, Jigang - JWD7 Weiss, Sharon M. - FWM7 Weitz, David A. - LMD4 Welch, George - LTuJ Wen, Pengyue - FWG2, FWO1 Wertz, E. - JWD120 Westphal, Volker – JWF1 White, Richard T. - FTuL5 Whittaker, David M. - FThF7 Whualkuer, Lozano B. - LWB2 Wiesenfeld, Jay - FTuV Wikner, David - FWT3 Wilde, Mark M. - JWD91 Wildfeuer, Christoph F. - LTuI5 Wilke, Ingrid - FWJ5 Willett, Rebecca - FTuK5, FWN6 Willey, Ronald R. - LMF8 Williams, David R. - FMM1, FMM2, FMG Williams, Evan L. - OPWB1 Williams, Gavin L. - FWX6 Willig, Katrin - IWF1 Willinger, Amnon - FWS3 Willner, Alan E. - FWE5, LMF4 Wilson, Jeremy D. - FTuK2, FTuQ4 Wilson, John P. - OFME5 Winick, Kim A. - FTuH1 Winstone, Trevor B. - OFTuA4 Winterfeldt, Carsten - JTuB4 Wise, Frank W. - FWA6, LMF5 Woerdman, Han – LWD5 Woerdman, J. P. - FWQ1 Woggon, Ulrike - LWE2 Wolf, Emil - FThG, FThQ1, FThQ2, FTuU5, JWD27 Wolf, Kurt B. - ISuA42 Wolfe, Russell P. - FTuE6 Wolff, Wendell - OFMA2 Wolfing, Jessica I. - FMM1, FMM2 Wollenhaupt, Matthias - FTuL1 Won, Youngjae - FTuW4 Wong, Chee-Wei - FMA3 Wong, J. Nan - FTuG1 Wong, L. - OFTuD1 Wood, Howard J. - FTuY7, OFMA Wood, William - FTuM3 Woods, Charles L. - FTuP3, FTuT2, JSuA4, IWD78, IWD8 Wright, M. J. - JWD121 Wu, Bernard - FMJ5 Wu, Bin - LTuK4 Wu, Chunbai - ISuA19 Wu, Deyong - JWD90 Wu, Jian - JSuA23, JWD104

Wu, Lijun - LTuF1 Wu, Min-Fei - OPMB2 Wu, Pengfei - FThQ6, FWI2, FWM2 Wu, Q. - FMH1 Wu, Qihong - OFMD3 Wu, Shin-Tson - OPTuB6 Wu, Wen-Tuan - OPTuD12, OPTuD8 Wu, Xiaohua - FTuI3 Wu, Yang - LTuL2, LTuL6 Wuest, Andrea - JTuC1 Wvrowski, Frank - FThP4, IWG4 Xi, J.-Q. - JWD17 Xia, Fengnian - FThL1 Xiang, Li - JSuA7 Xiao, Min - FTuV2 Xiao, Shijun - FWM3 Xiao, Steven - OPMB6 Xiao, Xudong - JThA4 Xiao, Yan - IWD125 Xie, X. Sunney - JWF2 Xu, Danxia – FThK1 Xu, Huailiang – JTuC2 Xu, Huizhong - FWC6 Xu, Jiajing - FTuI5, FTuJ2 Xu, Jun – LMF1 Xu, Li – FMD1 Xu, Lina – JWD35 Xu, Minzhong - JSuA17 Xu, Na - JWD128 Xu, Qianfan - FWS4 Xu, Shengbo - FTuS4 Xu, Zhiling - JWD6 Yagi, Hideki - FMK3 Yakushev, S. O. - JWD38

Yamaguchi, Mariko - JWD102 Yamaguchi, Satoshi - FMC3 Yamaguchi, Tatsuo - FMM3 Yamamoto, Masayuki - OFWA3 Yamamura, Kazuva – OFME2 Yamashita, Y. – FMH1 Yamauchi, Kazuto - OFMB2 Yamilov, Alexey G. - FThB5, FTuC6, JWD25, FTuI3 Yan, Chengfeng - LMF1 Yan, Hugen - LTuL2 Yan, Jiwang - OFTuD4 Yanagida, Takeshi - FTuM4 Yanagitani, Takagimi - FMK3 Yang, Allen – FTuI1 Yang, Changhuei - JWD7

Yang, Jame J. - FWI2, FWU5, JWD12 Yang, Lan-Sheng - JWD124 Yang, Qiguang - JWD128 Yang, Shiquan - JWD132 Yang, Sidney S. - OPTuB3 Yang, Victor X. D. – JThC2 Yang, Wenge - FTuV2, LTuK4 Yang, Zhenshan - LMF9 Yanovsky, Victor - IThB2 Yao, Hejun – JSuA61 Yao, Wang - LTuI1 Yaqoob, Zahid – JWD7 Yariv, Amnon – FTuS3 Yasi, Joseph - JWD73 Yatagai, Toyohiko - OPTuD11 Ye, Dexian - JWD17 Ye, Jun – JThD5, LTuK2, JWD116 Ye, Xiao-Jing - OPTuD17 Yegnanarayanan, Siva - FThK6, FThL2 Yeh, Alvin T. – FTuW6 Yeh, Chia-Hung – ISuA46 Yeh, Shi-Jay - OPMB2 Yelin, Dvir - JWC5 Yellampalle, Balakishore - FThM2 Yelleswarapu, Chandra S. - JSuA52 Yemelyanov, Konstantin M. - JWD75 Yilmaz, Mehmet B. - IWD93 Yilmaz, Pinar - JWD123 Yin, Dongliang - FTuD2, LTuK4 Yin, G. Y. – LWA5 Yin, Lianghong - FWM5 Yin, Ling - OFME1, OFTuC4 Yin, Y. – LTuF5 Yin, Yan – FThG5 Yodh, Arjun G. - JThA3, LMD2, LMH2, LMH4, LTuL3, JThA2, LMD, LMH, LMH3 Yongseok, Jung – FWE3 Yoon, Woo-Jun – OPTuC4 Yoshie, Tomoyuki - FTuI5 Yoshizawa, Toru - OFWA3, OFWC Young, Linda - ITuB1 Young, Ralph - OPTuA4 Yu, G. – JThA2 Yu, Nan - LThA6 Yu, Ting – LTuI2 Yu, Yang – FWP4 Yuan, Hsiao-Kuan - FTuU3 Yuan, Zhuliang - OPTuD10 Yudin, Gennady - JWB4 Yulin, Alex - FThA4, FWS1 Yurdanur, Elif – JWD123 Yzuel, Maria J. - FWX3

Zaca-Moran, Placido – FThD5 Zaccanti, Matteo - LTuB3 Zaki, Nader - JWD93 Zamudio-Lara, Alvaro - JSuA13 Zarbakhsh, Javad – FTuU2 Zaremba, Andrei - JThA5 Zavatta, Alessandro - LTuD1 Zehnder, R. – OFWB4 Zehnder, Rene - OFTuB4, OFWB3 Zeiba, Jerry - FThJ2 Zeldovich, Boris Y. - FThG6, FThQ3, JSuA1, JWD49, JWD58, JWD60 Zelevinsky, T. – LTuK2 Zemánek, Pavel - FTuJ3, FTuJ4, JSuA60 Zemliak, Alexandre M. – JWD67 Zeng, Heping - JSuA23

Zeng, He-Ping - OPTuD6 Zeng, Lichang - OPMA3 Zerom, Petros - JWD29 Zeylikovich, Iosif – FThH2 Zgadzaj, Rafal – JWG3 Zhan, Qiwen - FThD, FThD2, FThP1, FTuT5, SC235 Zhan, Sui – FTuG4 Zhang, Haijiang - FWG2 Zhang, J. – LMH2 Zhang, Jidong - FWO2 Zhang, Kai - JWD90 Zhang, Lin – LMF4 Zhang, Sheng - FThB1, FTuC5 Zhang, W. W. – OFWA2 Zhang, William - OFMA1

Zhang, Xianli – LTuA1 Zhang, Xiao-Kang – OPTuD17 Zhang, Xiren – JWD118 Zhang, Xue-Jun – OFMA3 Zhang, Yao-ming – OFWB1 Zhang, Ying – FWA1 Zhang, Yu-dong – FMG7 Zhang, Yudong – JWD118 Zhang, Yudong – JWD118 Zhang, Zhaoyu – FTuJ5, FTuJ2 Zhang, Zhixin – JSuA61 Zhang, Zhixin – JSuA61 Zhao, C. – OFWB4 Zhao, Chunyu – OFWB3 Zhao, Guangjun – LMF1 Zhao, Jianming – LTuA3 Zhao, Luming – LMF6 Zhao, Yanming – FMG5, FMG6 Zhao, Yanting – JWD97 Zhao, Zengxiu – JWE3 Zhavoronkov, Nickolai – JTuB3 Zhong Ping, Fang – JSuA7 Zhong, Zhangyi – FMG4 Zhou, C. – JThA2 Zhou, Chao – JThA3 Zhou, Guangyong – FTuO4 Zhou, Xuecong – FThH2 Zhou, Yaopeng – FTuY3 Zhou, Ying – OPTuB6 Zhu, G. – FWY5 Zhu, Wenqi – FThF1 Zhu, Xiaoliang – FTuI5, FTuJ2 Zhu, Yimei – LTuF1 Zhu, Zhaoming – LMF4 Zielinski, Thomas – FMF4 Zipfel, Warren R. – FWJ, FWD1 Zuegel, Jonathan D. – LMF3, FTuS2 Zugger, Michael E. – FWX7 Zuñiga, Arturo – JWD84 Zwierlein, Martin W. – LMC1 Zysk, Adam M. – FWP3