Fourier Transform Spectroscopy (FTS)

10 July - 14 July 2011, The Westin Harbour Castle, Toronto, Ontario, Canada

Benefiting from innovative techniques and mature instrumentation, Fourier-transform spectrometers push forward the limits of sensing in a growing number of fields.

Fourier transform spectrometry is the spectroscopic technique of choice in all research areas that require high accuracy, sensitivity, and resolution, and it continues to grow in application and utilization. This is especially true for new research areas, such as meteorology and chemical microscopy, where such attributes are mandatory. Furthermore, newly developed imaging spectrometers are broadening the range of FTS applications. This FTS Topical Meeting is the only international conference on Fourier transform spectrometry covering the whole range of FTS technology and applications. Its scope will include laboratory spectroscopy, Earth and planetary remote sensing, and astronomy as well as new instrumental developments.

The conference chairs invite you to share your latest work with colleagues and network with leaders in the field including distinguished <u>invited speakers</u> and the <u>program committee</u>.

NEW!

Check out the Housing and Travel Page to find out how to Experience Toronto from the Water and get discounts on Toronto Bus and Walking Tours!

View the conference program and plan your itinerary for the conference



- o Browse speakers and the agenda of sessions
- Browse sessions by type or day.
- Search by author, title, OCIS code and more.
- Plan and print your personal itinerary before coming to the conference

The 2009 meeting featured a joint session with HISE and presentations from 11 different countries.

This event is part of the Imaging and Applied Optics Congress, allowing attendees to access to all meetings within the Congress for the price of one and to collaborate on topics of mutual interest.

Imaging and Applied Optics

- o Adaptive Optics: Methods, Analysis and Applications (AO)
- o Application of Lasers for Sensing & Free Space Communication (LS&C)
- o Applied Industrial Optics: Spectroscopy, Imaging, & Metrology (AIO)
- o Computational Optical Sensing and Imaging (COSI)
- Fourier Transform Spectroscopy (FTS)
- Hyperspectral Imaging and Sounding of the Environment (HISE)
- Imaging Systems Applications (IS)
- Signal Recovery & Synthesis (SRS)

Chairs:

Pierre Tremblay, *Univ. Laval, Canada*, **General Chair** Felix Friedl-Vallon, *Karlsruhe Inst. of Technology, Germany*, **Program Chair**

Sponsor:

OSA°

Imaging and Applied Optics: OSA Optics and Photonics Congress

July 10-14, 2011, The Westin Harbour Castle, Toronto, Canada

The Imaging and Applied Optics Congress -exploring the growing need for optical imaging technologies.

Optical imaging technologies and its wide adaption for commercial, military and medical applications are progressing rapidly. Additionally, optical techniques applied to sensing, process control, metrology, and laser remote sensing are impacting and enabling many applications. This Optics and Photonics Congress explores the latest advances in imaging technologies as well as the development and use of other optical sensing and data transfer techniques and reports on new implementations that exploit these advances. Numerous advances in optical technologies have enabled new applications and these too will be presented at this Congress. Novel computational and conventional imaging theory, component developments, and demonstrations will be discussed in five of the meetings (AO, COSI, FTS, IS, SRS) while the application of imaging techniques will represent the important themes in three of the meetings (HISE,IS, AIO). Optical measurement and sensing applications also form an important component to this Congress and are covered in IS, AIO, LS&C, and HISE.

- o Adaptive Optics: Methods, Analysis and Applications (AO)
- o Application of Lasers for Sensing & Free Space Communication (LS&C)
- o Applied Industrial Optics: Spectroscopy, Imaging, & Metrology (AIO)
- o Computational Optical Sensing and Imaging (COSI)
- o Fourier Transform Spectroscopy (FTS)
- o Hyperspectral Imaging and Sounding of the Environment (HISE)
- o Imaging Systems Applications (IS)
- Signal Recovery & Synthesis (SRS)

OSA Congresses are intimate, medium sized meetings where 300-500 industry experts and top researchers and developers share their latest research and collaborate on new and future applications. Exhibiting at The OSA Imaging and Applied Optics Congress offers you an extremely targeted opportunity to display your company's products. Previous exhibitors include representatives from companies involved in nanotechnology. Precision optics, optical thin film coatings, optoelectronics and imaging, fabrication and testing and scientific instruments.

Reserve exhibit space today by calling +1 202.416.1474 or email rpickett@osa.org. Several sponsorship options, ranging from coffee breaks to lanyards, are also available – call 1-202-416-1474 or email rpickett@osa.org to learn more. Sign up early to receive the best location.

NEW!

Check out the Housing and Travel Page to find out how to Experience Toronto from the Water and get discounts on Toronto Bus and Walking Tours!

View the conference program and plan your itinerary for the conference



- Browse speakers and the agenda of sessions
- Browse sessions by type or day.
- Search by author, title, OCIS code and more.
- Plan and print your personal itinerary before coming to the conference

Special Events

AIO Plenary Session

Monday, 11 July, 08:00-10:00 Pier 3

Atle Honne

Senior Research Scientist, SINTEF, Oslo, Norway

Atle Honne is the project manager for ANITA at SINTEF, the largest independent research organization in Scandinavia. His responsibilities include calibration, measurement, testing and data evaluation for ANITA with special interests in FTIR-based multi-gas analyses, optical measurements, and measurement technology in general. He holds a Master of Science in Applied Physics, and has recently been awarded the 2009 Wright Brothers Award for one of his background research papers on this subject.

Networking for Lunch

Tuesday, 12 July 12:30 - 14:00

Sponsored by the OSA Information Acquisition, Processing and Display Technical Division

David Brady, Division Chair, and Chris Dainty, OSA President, invite you to join them over lunch for some lively networking with your colleagues. OSA is pleased to offer complimentary sandwiches and beverages to all who attend.

Joint Conference Reception

Tuesday, 11 July, 19:00-20:30 Metro West Ballroom, 2nd Floor Conference Room The reception will feature light fare and is open to all registrants

Poster Presentations

Poster presentations offer an effective way to communicate new research findings and provide an opportunity for lively and detailed discussion between presenters and interested viewers.

Joint IS/AIO/LS&C Poster Session

Tuesday, 12 July, 10:30-12:30

Salon B

Joint FTS/HISE/AO/COSI Poster Session

Wednesday, 13 July, 10:30-12:30 Salon B

Postdeadline Paper Presentations

The program committees of AO/COSI/FTS/HISE accepted postdeadline papers for presentation. The purpose of postdeadline sessions is to give participants the opportunity to hear new and significant materials in rapidly advancing areas. Only those papers judged to be truly excellent and compelling in their timelines were accepted.

For more information, including the schedule and locations see the Postdeadline papers appended to the back of the program book.

AO Postdeadline Paper Session

Tuesday, 12 July 16:30-18:30 Pier 5

COSI Postdeadline Paper Session

Wednesday, 13 July 10:30-12:30 Salon C

Joint FTS/HISE Postdeadline Paper Session

Wednesday, 13 July 16:30-18:30 Pier 7/8

Sponsors:



Fourier Transform Spectroscopy (FTS)

10 July - 14 July 2011, The Westin Harbour Castle, Toronto, Ontario, Canada

Program

Benefiting from innovative techniques and mature instrumentation, Fourier-transform spectrometers push forward the limits of sensing in a growing number of fields. If you would like to be considered as a presenter for the Fourier Transform Spectroscopy topical meeting, please review the <u>topic categories</u> below and the <u>author/presenter information</u> for submission guidelines.

A number of distinguished <u>invited speakers</u> have been invited to present at the meeting. In addition, the organizers have planned a number of <u>special events</u> to make your meeting experience more enjoyable!

View the conference program and plan your itinerary for the conference



- o Browse speakers and the agenda of sessions
- o Browse sessions by type or day.
- Search by author, title, OCIS code and more.
- Plan and print your personal itinerary before coming to the conference

Meeting-at-a-Glance

A tentative general schedule of the meeting (as well as all meetings in the Congress) is listed below. Please check back frequently for updates.

	11 July	12 July	13 July	14 July
AIO Technical Sessions	8.00-10.00 10:30-13:10 14:00-16:00 16:30-18:30	8:00- 10:00 14:00- 16:00 16:30- 18:30	8:00-10:00 10:30-12:30 14:00-16:00 (joint with IS) 16:30-18:30 (joint with IS)	ТТЈИН

AO Technical		8:00-10:00	8:00-10:00
Sessions		(joint with	
		SRS)	
		10:30-12:30	
	8:00-10:00	(joint with SRS)	
	10:30-12:30	14:00-16:00	
	14:00-16:00	(joint with	
	16:30-18:30	SRS)	
	(joint with LS&C)	16:30-18:30	

(Postdeadline Papers)

COSI Technical Sessions	8:00-10:00 10:30-12:30 14:00-16:00 16:30-18:30	8:20- 10:00 10:30- 12:30 14:00- 16:00 (joint with IS) 16:30- 18:30 (joint with IS)	8:00-10:00 11:30-12:30 (Postdeadline Papers) 14:00-16:00 16:30-18:30	
FTS Technical			8:00-10:00	8:20-10:00
Sessions	8:00-10:00			10:30-12:30
	(joint with HISE)	8:00-10:00	14:00-16:00	
	10:30-12:30 14:00-16:00	10:30-12:30 14:00-16:00	16:30-18:30	
	16:30-18:30	16:30-18:30	(Postdeadline Papers)	
HISE Technical		8:00-	8:00-10:00	
Sessions		10:00	8.00-10.00	
563516113		10:30-	14:00-16:00	
	8:00-10:00	12:30		
	(joint with FTS)	14:00-		
	10:30-12:30	16:00		
	14:00-16:00	16:30-		
	16:30-18:30	18:30		
IS Technical		8:00-10:00		
Sessions			8:00-10:00	
		14:00-16:00	10:30-12:30	
	8:00-9:40	(joint with	14:00-16:00	
		COSI)	(joint with AIO)	
	10:30-12:30	16.30-18.30		
	10:30-12:30 14:00-16:00	16:30-18:30 (joint with	16:30-18:30	

LS&C Technical Sessions	8:00-10:00 10:30-12:30 14:00-16:00 16:30-18:30 (joint with AO)	8:00- 10:00 10:30- 12:50 14:00- 16:00 16:30- 18:30	8:00-10:00 10:30-12:30 14:00-16:00 16:30-18:30	8:00- 10:00 10:30- 12:20
SRS Technical Sessions	8:00-10:00 10:30-12:30 14:00-16:00 16:30-18:30	8:00-10:00 (joint with AO) 10:30-10:50 (joint with AO) 14:00-16:00 (joint with AO)		
Poster Sessions		10:30- 12:30 (joint AIO/IS)	10:30-12:30 (joint FTS/HISE/AO/COSI	
Coffee Breaks	10:00-10:30 16:00-16:30	10:00-10:30 16:00-16:30	10:00-10:30 16:00-16:30	10:00-10:30
Exhibit Time Conference				

Invited Speakers

Monday 11 July

Reception

 $\label{eq:continuous_problem} FMA1, \textbf{Science, Measurement, and Technology Requirements for Infrared Climate Benchmark Missions}, \textit{D.G. Johnson, M. Mlynczak, NASA Langley Res. Ctr., USA}$

19:00-20:30

FMC1, NDACC IRWG: Evolution of Ground-Based Global Trace Gas Infrared Remote Sensing, J.W. Hannigan, Atmospheric Chemistry Division, NCAR, USA

JMA2, Meteosat Third Generation: The Infrared Sounder Instrument, D. Lamarre, D. Aminou, P. van den Braembussche, P. Hallibert, B. Ahlers, M. Wilson, H. Luhmann, Earth Observation, European Space Agency, Netherlands

Tuesday 12 July

FTuA1, Measurements at NIST in support of the Search for Exoplanets, G. Nave, NIST, USA

FTuB1, In-orbit Performance of the Imaging Fourier Transform Spectrometer of the Herschel Space Observatory, D.A. Naylor, on behalf of the SPIRE team, Univ. of Lethbridge, Canada

FTuB2, SITELLE, a wide-field Imaging FTS at the CFH Telescope, F. Grandmont¹, L. Drissen², S. Thibault², ¹Remote Sensing, ABB, Canada, 2Univ. Laval, Canada;

FTuC1, PREMIER â€" a candidate ESA mission for UTLS research, J. Orphal, Karlsruhe Institute of Technology (KIT), Germany

FTuC4, Remote Sensing of Gases and Liquids by Imaging Infrared Fourier-Transform Spectroscopy, Roland Harig, Technical Univ. Hamburg-Harbur, Germany

FTuD1, IFTS for Turbulent Flow Field Diagnostics, K.C. Gross¹, P. Tremblay², ³, M. Chamberland³, ¹Dept. of Physics, Air Force Institute of Technology, Wright-Patterson AFB, USA, 2Centre d'optique, photonique et laser, Univ. Laval, Canada, 3Telops, Inc., Canada

FTuD2, A New Imaging FTS for LWIR Polarization Sensing: Principle and Application, J. Thériault¹, H. Lavoie¹, F. Bouffard¹, G. Fortin², P. Lacasse², Y. Montembeault³, A. Vallieres³, V. Farley³, M. Chamberland³, ¹National Defence, DRDC Valcartier, Canada, ²AEREX Avionics Inc, Canada, ³Telops Inc, Canada

Wednesday 13 July

FWA1, Results of SIFTI phase A study: design, budget and performances of a static FT interferometer, Philippe Hébert, CNES, France

FWC1, GOSAT/TANSO: Instrument Design and Level 1 Product Processing Algorithms, J. Yoshida¹, T. Kawashima¹, A. Kuze², K. Shiomi², M. Nakajima², ¹NEC TOSHIBA Space Systems, Ltd, Japan, ²Japan Aerospace Exploration Agency, Japan

Thursday 14 July

FThA1, Optical Multidimensional Fourier Transform Spectroscopy of Atomic Vapors and Semiconductors, S.T. Cundiff, G. Moody, H. Li, A.D. Bristow, M.E. Siemens, JILA, NIST and Univ. of Colorado, USA

FThB1, Fourier Transform Spectroscopy with Laser Frequency Combs, Guy Guelachvili, Institut des Sciences Mol©culaires d'Orsay, France

FThB2, Performance of a Coherent Dual Frequency Comb Spectrometer, N. Newbury, E. Baumann, I. Coddington, F. Giorgetta, W. Swann, A. Zolot, NIST, USA

Special Events

Networking for Lunch

Tuesday, 12 July 12:30 - 14:00

Sponsored by the OSA Information Acquisition, Processing and Display Technical Division

David Brady, Division Chair, and Chris Dainty, OSA President, invite you to join them over lunch for some lively networking with your colleagues. OSA is pleased to offer complimentary sandwiches and beverages to all who attend.

Joint Conference Reception

Tuesday, 11 July, 19:00-20:30 Metro West Ballroom, 2nd Floor Conference Room

The reception will feature light fare and is open to all registrants

Poster Presentations

Poster presentations offer an effective way to communicate new research findings and provide an opportunity for lively and detailed discussion between presenters and interested viewers.

Joint FTS/HISE/AO/COSI Poster Session

Wednesday, 13 July, 10:30-12:30 Salon B

Postdeadline Paper Presentations

The program committees of AO/COSI/FTS/HISE accepted postdeadline papers for presentation. The purpose of postdeadline sessions is to give participants the opportunity to hear new and significant materials in rapidly advancing areas. Only those papers judged to be truly excellent and compelling in their timelines were accepted.

For more information, including the schedule and locations see the Postdeadline papers appended to the back of the program book.

Joint FTS/HISE Postdeadline Paper Session

Wednesday, 13 July 16:30-18:30 *Pier 7/8*

About Fourier Transform Spectroscopy (FTS)

Fourier transform spectrometry is the spectroscopic technique of choice in all research areas that require high accuracy, sensitivity, and resolution, and it continues to grow in application and utilization. This is especially true for new research areas, such as meteorology and chemical microscopy, where such attributes are mandatory. Furthermore, newly developed imaging spectrometers are broadening the range of FTS applications. This FTS Topical Meeting is the only international conference on Fourier transform spectrometry covering the whole range of FTS technology and applications. Its scope will include laboratory spectroscopy, Earth and planetary remote sensing, and astronomy as well as new instrumental developments.

Call for Papers

View the Fourier Transform Spectroscopy (FTS) Call for Papers PDF in December 2010.

Imaging and Applied Optics: OSA Optics and Photonics Congress Exhibit 2011

Exhibit: 11-13 July 2011

•

Toronto, Canada

Avo Photonics, Inc

700 Business Center Drive Suite 125 Horsham, PA 19044 USA

P: +1 215.441.0107 F: +1 215.441.9219 SGery@AvoPhotonics.com www.avophotonics.com/

Avo Photonics provides custom design and contract manufacturing of opto-electronic components and systems. Avo's unique pure service model supports customers in the medical, military, communication, and commercial markets. From Design thru Production, Avo Photonics is a one-stop shop. Avo's personnel and equipment are an extension of its customer's business, providing transparent services at the volumes needed to advance from design to market dominance.

Bruker Optics, Inc.

19 Fortune Drive
Billerica, MA 01821 USA
P: +1 978.439.9899
F: +1 978.663.9177
Jenna.Scarelli@brukeroptics.com

www.brukeroptics.com

Bruker Optics offers the most advanced FT-IR, FT-NIR, Raman and TD-NMR spectrometers to meet all your demanding application requirements. The countless innovations found in our spectrometers, epitomize our philosophy of Innovation with Integrity. Bruker Optics IFS 125HR has been deployed around the world to monitor atmospheric conditions, with our recent release of the SIGIS 2 and HI 90 Bruker now offers a complete line of scanning as well as Hyper spectral imaging systems for gas analysis.

CI Systems

759 Cochran Street Simi Valley, CA 93065 USA P: +1 805 520 2233 F: +1 805-520-2234 kbrowne@cisystemsinc.com

www.ci-systems.com

CI Systems' turnkey test stations leverage our expertise in infrared and visible sources, collimators, range simulators, laser measurement, motion control, software, and unit-under-test fixturing to deliver reliable, highly accurate systems that are backed by knowledgeable and responsive service professionals.

Laser Quantum

Emery Court, Vale Road Stockport, Cheshire SK4 3GL, UK P: +44 (0) 161.975.5300 F: +44(0) 161.975.5309

info@laserquantum.com www.laserquantum.com

Laser Quantum is a world-class manufacturer of high quality solid-state lasers. Our products are known for reliability, performance-excellence and a long operational life. You'll find our products in laboratories and integrated in systems world-wide. Our expertise meets the needs of industry, aerospace, biomedicine and research. By working with our customers, our lasers are found in applications including femtosecond Ti:Sapphire pumping, PIV, microscopy, fluorescence imaging and Raman spectroscopy.

Photonics Media/Laurin Publishing

2 South Street, Berskhire Common P.O. Box 4949 Pittsfield MA 1201 USA

Pittsfield MA 1201 USA
P: +1 413.499.0514
F: +1 413.442.3180
photonics@laurin.com
www.photonics.com

Photonics Media – the Pulse of the Industry – invites you to explore the information leader and all that we have to offer. As the publisher of Photonics Spectra, BioPhotonics and EuroPhotonics magazines, Photonics Buyers' Guide, Photonics.com, and more, we bring you the news, research and applications articles you need to succeed. Many of our offerings are available to you free-of-charge.

OSA would like to give a special Thank You to our Platinum Sponsor!





Adaptive Optics: Methods, Analysis and Applications (AO) **Application of Lasers for Sensing & Free Space Communication (LS&C) Applied Industrial Optics: Spectroscopy, Imaging, & Metrology (AIO) Computational Optical Sensing and Imaging (COSI)** Fourier Transform Spectroscopy (FTS) **Hyperspectral Imaging and Sounding of the Environment (HISE) Imaging Systems Applications (IS)** Signal Recovery & Synthesis (SRS)

10-14 July 2011

The Westin Harbour Castle, Toronto, Ontario, Canada

OSA continues the tradition of outstanding conferences and focused meetings with the 2011 Optics and Photonics Congress on Imaging and Applied Optics in beautiful Toronto, Ontario. Like last year's meeting in Tucson, this year's meeting promises to be very exciting. The Congress has co-located eight topical meetings (listed above) in order for attendees to benefit from exposure to a diverse collection of optical technologies. The Program includes scientific leaders from around the globe in each topical area which should facilitate networking and the cross-pollination of ideas between attendees. Please join us on Tuesday evening for the joint Welcome Reception on the 2nd floor of the conference center in the Metro West Ballroom.

The Applied Industrial Optics (AIO) meeting was an unprecedented success last year, and promises to be very exciting this year. The conference begins on the International Space Station thanks to our plenary speaker Atle Honne. The remaining 28 invited speakers, spanning the full three days of the conference cover a wide range of applied optical technologies and a very diverse set of application areas including security, forensics, environmental monitoring, and Smart Grid technology. In addition, our invited speakers and contributors include industrial, governmental, and academic scientist at the forefront of applied optics from around the globe. Join us for an exciting meeting and volunteer to join the team to help make next year's meeting even better.

The Adaptive Optics meeting brings together technologies which have enabled significant performance improvements in different applications of adaptive optics such as astronomy, free space communications, optometry/ophthalmology, microscopy, laser microfabrication, lithography, laser fusion, fiber optics, and x-ray optics. This meeting represents a forum in which many of the latest advances and challenges will be presented by well-known experts in this discipline. The topics to be presented include discussions of various systems that use adaptive optics techniques, control systems, wavefront sensing and correcting, system and component modeling, imaging techniques through distorting or scattering media, and achievable performance improvements.

This meeting will also include two special joint sessions. The first is with the Signal Recovery and Analysis meeting and the second with the Application of Lasers for Sensing & Free Space Communication meeting covering common topics. Invited speakers will present talks on the application of complex Adaptive Optic systems for two very different applications in the fields of ophthalmology and astronomy.

The Computational Optical Sensing and Imaging (COSI) meeting covers subject matter in fundamental physics, numerical methods and physical hardware that has led to significant improvements in the fields of imaging and sensing including applications in medical, defense, homeland security, inspection, testing, etc. Topics in this meeting include wave-front coding, light field sensing, compressive optical sensing, tomographic imaging, structured illumination imaging, digital holography, SAR, lensless imaging, point spread function engineering, digital/optical super-resolution, unusual form-factor cameras, synthetic aperture optical systems, etc. Computational Optical Sensing and Imaging is an important discipline being applied to solve numerous problems in modern optics and the techniques developed in this field have been incorporated in to numerous commercial products.

Benefiting from innovative techniques and mature instrumentation, Fourier-transform spectrometers push forward the limits of sensing in a growing number of fields. Inheriting from its predecessors, the 2011 Fourier Transform Spectroscopy (FTS) meeting welcomes you to inspiring and stimulating conferences. In-depth invited talks and up-to-date contributions will cover the vast FTS field. Attendees will hear about atmospheric science, astronomy, planetary science, and advanced laboratory spectroscopy. The meeting will exhibit expanding applications of imaging, static, and spatial heterodyne spectrometers. Novel developments like polarimetric and comb techniques will also be highlighted.

Imaging and Applied Optics: OSA Optics & Photonics Congress • July 10–14, 2011





The Hyperspectral Imaging and Sounding of the Environment (HISE) meeting will cover many important research results in cloud monitoring, surface and atmospheric research, advances in sensors and measurement approaches, atmospheric profiling and gas sensing, radiometric and spectral remote sensing, and new applications arising from merged imager and sounder data. Invited papers delivered by widely recognized experts in this area will present a picture of the state of the art in environmental sensing. Remote sensing data from passive and active measurement technologies provide unprecedented monitoring capabilities and are leading to a more refined understanding of our planet. The uniqueness of the data obtained from these hyperspectral sensors requires new approaches for managing, processing and using the data, including the integration of observations from different sensor constellations to better assess the information that these new measurements provide.

The Imaging Systems (IS) meeting is an "all-encompassing" conference on imaging that covers topics in imaging optics, sensors, computational imaging and 3-D imaging. Invited speakers from the military, academic, and commercial imaging sectors will address the current status and future of imaging in their organizations. The conference includes 16 invited, 17 contributed oral presentations, and 6 poster presentations that describe recent developments in lens design (including aperture masks and wavefront coding), pixel optics, novel imaging sensors (including curved focal plane arrays, superresolution systems, and MEMs deformable mirrors), compressive sensing, image processing, computational photography and human vision.

The Application of Lasers for Sensing & Free Space Communication meeting (LS&C) is designed to report on many of the important advances realized in the last few years to make FSO more robust, increase data rate capabilities, and demonstrate its usefulness in numerous field applications. Adaptive optics (AO) is an important component to addressing the limiting effects encountered when propagating in the atmospheric and in water. To be reported at this meeting will be diversity techniques including MINO as well as AO are used to combat fading channels, coherent communications, hybrid laser/RF technologies, and networking with FSO. The latest research results on information assurance in quantum communications will be discussed along with advances in LADAR system and technology development. Important applications in standoff bio-detection, uses of lasers in Naval environments involving blue-green communications, and lunar laser communications will be described. Also included in the meeting is a joint session with the Adaptive Optics topical meeting on the latest advances in wave front control and turbulence. Laser systems are being used in numerous free space communications and remote sensing applications. Free space optical (FSO) communications has become a viable competitor to RF systems for many special applications; however, there still are several issues that need to be addressed to make FSO more robust relative to propagation impairments

The Signal Recovery & Synthesis (SRS) meeting consists of topics that range from theoretical to experimental, but all with a common theme of signal processing to achieve desired ends. You will hear the latest research results in the areas of ghost imaging, blind deconvolution, optical turbulence characterization, optical signal processing, and more. In addition, the SRS meeting has two joint sessions with the AO meeting, with topics that involve signal processing and adaptive optics. There are 6 invited and 22 contributed presentations as part of this exciting meeting.

AIO

Sean Christian, Optrology, Inc., USA, General Chair
Jess Ford, Weatherford Intl., USA, General Chair
Joe Dallas, Avo Photonics Inc., USA, Program Chair
Bertrand Lanher, Process Analytical Chemistry Services, USA,
Program Chair

AO

Julian Christou, *Gemini Observatory, USA*, **Chair** Donald T. Miller, *Indiana Univ., USA*, **Chair**

COSI

Michael Gehm, *Univ. of Arizona, USA*, **Chair** Rafael Piestun, *Univ. of Colorado at Boulder, USA*, **Chair**

FTS

Pierre Tremblay, *Univ. Laval, Canada*, **General Chair** Felix Friedl-Vallon, *Karlsruhe Inst. of Technology, Germany*, **Program Chair**

HISE

2

Bryan Baum, Space Science and Engineering Ctr., Univ. of Wisconsin-Madison, USA, General Chair Ping Yang, Texas A&M Univ., USA, General Chair

IS

Gisele Bennett, Georgia Tech, USA, General Chair Joyce Farrell, Stanford Univ., USA, General Chair Boyd Fowler, Fairchild Imaging, USA, General Chair Peter Catrysse, Stanford Univ., USA, Program Chair Joseph N. Mait, ARL, USA, Program Chair

LS&C

Paul McManamon, Exciting Technology, LLC, USA, Chair Larry Stotts, DARPA/STO, USA, Co-Chair Ed Watson, US Air Force, USA, Co-Chair

SRS

Charles Matson, Air Force Res. Lab, USA, General Chair Chris Dainty, Natl. Univ. of Ireland Galway, Ireland, Program Chair

Edmund Lam, Univ. of Hong Kong, Hong Kong, Program
Chair

Imaging and Applied Optics: OSA Optics & Photonics Congress • July 10–14, 2011



Imaging and Applied Optics Program Committee

Adaptive Optics: Methods, Analysis and Applications (AO)

Chairs

Julian Christou, Gemini Observatory, USA Donald T. Miller, Indiana Univ., USA

Committee Members

Matthew Britton, The Optical Sciences Company (tOSC), USA Chris Dainty, National Univ. of Ireland Galway, Ireland, liaison with SRS

Nathan Doble, New England College of Optometry, USA

Brent Ellerbroek, Thirty Meter Telescope Project, USA Simone Esposito, INAF - Osservatorio Astrofisico di Arcetri, Italy Robert Johnson, AFRL, USA Caroline Kulcsar, Univ. Paris 13, France

Gordon Love, Univ. of Durham, UK Lisa Poyneer, LLNL, USA

Sergio Restaino, NRL, USA Erez Ribak, Technion Israel Inst. of Technology, Israel Michael Vorontsov, Univ. of Maryland, USA Tony Wilson, Univ. of Oxford, UK

Application of Lasers for Sensing & Free Space Communication (LS&C)

General Chairs

Paul McManamon, Exciting Technology, LLC, USA, Chair Larry Stotts, DARPA/STO, USA, Co-Chair Ed Watson, US Air Force, USA, Co-Chair

Committee Members

Larry Andrews, CREOL, Univ. of Central Florida, USA Tim Carrig, Lockheed Martin Coherent Technologies, USA Rick Heinrich, MIT Lincoln Lab, USA Sammy Henderson, Lockheed Martin Coherent Technologies, USADavid Hughes, Air Force Research Lab

Juan Juarez, Johns Hopkins APL, USA Mike Lovern, SPAWAR, USA Brian Miles, FastMetrix, Inc., USA

Malcom Northcott, Aoptix Technologies, Inc., USA Ron Phillips, Univ. of Central Florida, USA

Pete Poirier, SPAWAR, USA Troy Rhoadarmer, SAIC, USA

Jason Schmidt, Air Force Inst. of Technology, USA

Brian Stadler, US Air Force Res. Lab, USA Linda Thomas, Office of Naval Res., USA

Bob Tyson, Univ. of North Carolina at Charlotte, USA

Applied Industrial Optics: Spectroscopy, Imaging, & Metrology (AIO)

General Chairs

Sean Christian, Optrology, Inc., USA Jess Ford, Weatherford Intl., USA

Program Chairs

Joe Dallas, Avo Photonics Inc., USA Bertrand Lanher, Process Analytical Chemistry Services, USA

Committee Members

Haji-saeed Bahareh, Air Force Res. Lab, USA, Young

Professional Steve Buckley, Photon Machines, Inc., USA

Chun-Hung (Frank) Kuo, Newport Corp., USA, Young **Professional**

Bin (Bill) Li, Coherix, Inc., USA, Young Professional

Fred Long, Spectroscopic Solutions, USA

Marion O'Farrell, SINTEF ICT, Norway

Prasanna Pavani, Ricoh Innovations, USA, Young Professional

Dominick Polizzi, Optics Technology Inc., USA

Milan Poudel, US Southwestern Medical School, USA, Young **Professional**

Arel Weisberg, Energy Research Co., USA

Computational Optical Sensing and Imaging (COSI)

Program Chairs

Michael Gehm, Univ. of Arizona, USA Rafael Piestun, Univ. of Colorado at Boulder, USA

Committee Members

Saeed Bagheri, IBM TJ Watson Res. Ctr., USA George Barbastathis, MIT, USA

Scott A Basinger, JPL, USA

David Brady, Duke Univ., USA

Chris Dainty, Natl. Univ. of Ireland, Ireland

Aristide Dogariu, Univ. of Central Florida, CREOL, USA

Fredo Durand, MIT, USA

Michael Fiddy, Univ. of North Carolina at Charlotte, USA

Jason W. Fleischer, Princeton Univ., USA

François Goudail, Inst. d'Optique, France

Gerd Haeusler, Univ. of Erlangen-Nuremberg, Germany

Kenny Kubala, FiveFocal, USA

Kyros Kutulakos, Univ. of Toronto, Canada

Abhijit Mahalanobis, Lockheed Martin Corp., USA

Joseph Mait, US ARL, USA

Wolfgang Osten, Inst. für Technische Optik, Univ. Stuttgart,

Joseph O'Sullivan, Washington Univ. in St Louis, USA



Chrysanthe Preza, *Univ. of Memphis, USA* Demetri Psaltis, *EPFL*, *Switzerland*

Ramesh Raskar, MIT, USA

Joseph Rosen, Ben Gurion Univ., of the Negev, Israel

Michael Stenner, MITRE Corp., USA

JunTanida, Osaka Univ., Japan

PeterTörök, Imperial College London, UK

Fourier Transform Spectroscopy (FTS)

General Chair

Pierre Tremblay, Univ. Laval, Canada

Program Chair

Felix Friedl-Vallon, Karlsruhe Inst. of Technology, Germany

Committee Members

Peter F. Bernath, Univ. of York, UK

Jérôme Genest, Univ. Laval, Canada

John Harlander, St. Cloud State Univ., USA

Donald E. Jennings, NASA/Goddard Space Flight Ctr., USA

Akihiko Kuze, Japan Aerospace Exploration Agency, Japan

Jean-Pierre Maillard, Inst. d'Astrophysique de Paris, France

Johannes Orphal, Karlsruhe Inst. of Technology, Germany

Luca Palchetti, Istituto di Fisica Applicata "Nello Carrara" IFAC-CNR, Italy

Juliette Pickering, Imperial College London, UK

Nathalie Picqué, Max-Planck-Inst. fuer Quantenoptik, Germany

Joe Taylor, Space Science and Engineering Ctr., Univ. of Wisconsin-Madison, USA

Geoffrey C. Toon, Jet Propulsion Lab, USA

Hyperspectral Imaging and Sounding of the Environment (HISE)

General Chairs

4

Bryan Baum, Space Science and Engineering Ctr., Univ. of Wisconsin-Madison, USA

Ping Yang, Texas A&M Univ., USA

Committee Members

Chris Barnet, NOAA, USA

Caroline Cox, Rutherford Appleton Lab, UK

John Dykema, Harvard Univ., USA

Joanna Joiner, NASA Goddard Space Flight Ctr., USA

Margaret Kalacska, McGill Univ., Canada

Jhoon Kim, Yonsei Univ., Republic of Korea

Allen M. Larar, NASA Langley Res. Ctr., USA

Betsy Middleton, NASA Goddard Space Flight Ctr., USA

Marty Mlynczak, NASA Langley Res. Ctr., USA

Shaima Nasiri, Texas A&M Univ., USA

Peter Pilewskie, Lab for Atmospheric and Space Physics (LASP), Univ. of Colorado-Boulder, USA

Heli Wei, Lab of Atmospheric Composition and Optical Radiation, Chinese Acad. of Sciences, China

Elisabeth Weisz, Space Science and Engineering Ctr., Univ. of Wisconsin-Madison, USA

Imaging Systems and Applications (IS)

General Chairs

Gisele Bennett, Georgia Tech, USA

Joyce Farrell, Stanford Univ., USA

Boyd Fowler, Fairchild Imaging, USA

Program Chairs

Peter Catrysse, Stanford Univ., USA

Joseph N. Mait, ARL, USA

Committee Members

Ken Barnard, AFRL, USA

Glenn Boreman, Univ. of Central Florida, USA

David Brady, Duke Univ., USA

Ed Dowski, Ascent Imaging, USA

Ronald Driggers, NRL, USA

Michael Eismann, AFRL, USA

Michael Fiddy, Univ. of North Carolina at Charlotte, USA

Jim Fienup, Univ. of Rochester, USA

Patti Gillespie, ARL, USA

Francisco Imai, Canon USA, Inc., USA

Eddie Jacobs, Univ. of Memphis, USA

Keith Krapels, Army Night Vision Lab, USA

Michael Kriss, MAK Consultants, USA

Matt Kupinski, Univ. of Arizona, USA

Dale Linne von Berg, NRL, USA

Pierre Magnan, Supérieur de l'Aéronautique et de l'Espace, France

Ricardo Motta, Attom Res., USA

David Pope, Aptina, USA

Dennis Prather, Univ. of Delaware, USA

Jennifer Ricklin, Lockheed Martin, USA

John Sheridan, Univ. College Dublin, Ireland

Signal Recovery & Synthesis (SRS)

General Chair

Charles Matson, Air Force Res. Lab, USA

Program Chairs

Chris Dainty, Natl. Univ. of Ireland Galway, Ireland Edmund Lam, Univ. of Hong Kong, Hong Kong

Program Committee

Philip Bones, Univ. of Canterbury, New Zealand

Jun Cheng, Shenzhen Inst. of Advanced Technology, Chinese Acad. of Sciences, China

Christy Fernandez Cull, MIT Lincoln Lab, USA

David Gerwe, Boeing Corp., USA

Andrew Lambert, Australian Defense Force Acad., Univ. of New South Wales, Australia

Vincent Michau, ONERA, France

Rick Millane, Univ. of Canterbury, New Zealand

Jannick Rolland, Inst. of Optics, Univ. of Rochester, USA

Markus Testorf, Dartmouth College, USA

Peter Tsang, City Univ. of Hong Kong, Hong Kong



Special Events

AIO Plenary Session

Monday, 11 July, 08:00-10:00 *Pier 3*

Atle Honne

Senior Research Scientist, SINTEF, Oslo, Norway



Atle Honne is the project manager for ANITA at SINTEF, the largest independent research organization in Scandinavia. His responsibilities include calibration, measurement, testing and data evaluation for ANITA with special interests in FTIR-based multi-gas analyses, optical measurements, and measurement technology in general. He holds a Master of Science in Applied Physics, and has recently been awarded the 2009 Wright Brothers Award for one of his background research papers on this subject.

Joint Conference Reception

Tuesday, 11 July, 19:00-20:30 Metro West Ballroom, 2nd Floor Conference Room

The reception will feature light fare and is open to all registrants

Poster Presentations

Poster presentations offer an effective way to communicate new research findings and provide an opportunity for lively and detailed discussion between presenters and interested viewers.

Joint IS/AIO/LS&C Poster Session

Tuesday, 12 July, 10:30-12:30 *Salon B*

Joint FTS/HISE/AO/COSI Poster Session

Wednesday, 13 July, 10:30-12:30 *Salon B*

Postdeadline Paper Presentations

The program committees of AO/COSI/FTS/HISE accepted postdeadline papers for presentation. The purpose of post-deadline sessions is to give participants the opportunity to hear new and significant materials in rapidly advancing areas. Only those papers judged to be truly excellent and compelling in their timelines were accepted.

For more information, including the schedule and locations see the Postdeadline papers appended to the back of this program book.

AO Postdeadline Paper Session

Tuesday, 12 July 16:30-18:30

COSI Postdeadline Paper Session

Wednesday, 13 July 10:30-12:30 Salon C

Joint FTS/HISE Postdeadline Paper Session

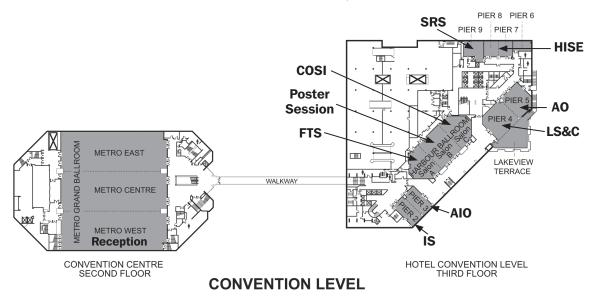
Wednesday, 13 July 16:30-18:30 *Pier 7/8*

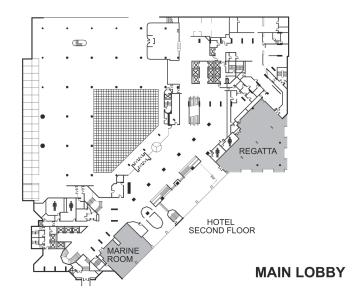


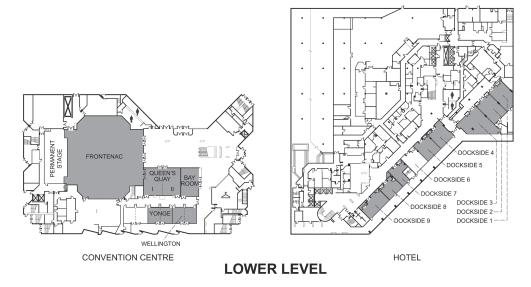




The Westin Harbour Castle, Toronto







Imaging and Applied Optics: OSA Optics & Photonics Congress • July 10–14, 2011







Agenda of Sessions — Sunday, 10 July

15:00–18:00 Registration Open, Ballroom Foyer, Convention Level

— Monday, 11 July

	Pier 4	Pier 2	Pier 3	Pier 9	Salon A	Pier 7/8	Pier 5	Salon C	
	LS&C	IS	AIO	SRS	FTS	HISE	AO	COSI	
07:00-18:00	Registration Open, Ballroom Foyer, Convention Level								
07:45-08:00				Opening	Remarks				
08:00-10:00	Opening Remarks (8:20) LMA • Hybrid Laser/RF Communica- tions	IMA • Image Sensors (Ends at 09:40)	AIMA • Space Applications (Ends at 09:40)	SMA • Optical System Design, Analysis & Optimization	JMA • Joint FTS Salon A	S/HISE Session,	AMA • Systems I	CMA • Seeing the Future: A Symposium in Memory of Dennis Healy I	
10:00-10:30			Coffee Brea	ık/ Exhibits Open,	Ballroom Foyer, Co	nvention Level		1	
10:30-12:30	LMB • Adaptive Optics I (Ends at 12:10)	IMB • Emerging Technologies for Imaging Systems	AIMB • Fiber Optic Sensors (Ends at 13:10)	SMB • Ghost Imaging, Superresolu- tion & Blind Deconvolution	FMA • Atmospheric Science from Space I (Ends at 12:10)	HMA • Upcoming Missions	AMB • Control Systems	CMB • Seeing the Future: A Symposium in Memory of Dennis Healy II (Begins at 11:10)	
12:30-14:00				Lunch (Or	Your Own)				
14:00-16:00	LMC • Adaptive Optics II	IMC • Image Processing	AIMC • Industrial Monitoring (Ends at 15:20)	SMC • Information Theory & Processing Time Considerations	FMB • Atmospheric Science from Space II	HMB • Advances in Sensors and Measure- ments	AMC • Wavefront Control	CMC • Phase-based Techniques	
16:00-16:30			Coffee Brea	ık/ Exhibits Open,	Ballroom Foyer, Co	nvention Level			
16:30–18:30	See Joint AO/ LS&C session in Pier 5	IMD • Human Vision and Imaging Systems	AIMD • Healthcare and Pharma	SMD • Optical Processing & Algorithms (Ends at 17:50)	FMC • Atmospheric Science with Ground Based Instrumenta- tion	HMC • Radiative Transfer	JMB • Joint AO/LS&C Session: Waterfront Control Turbulence (Begins at 17:10)	CMD • Computational Spectroscopy and Spectral Imaging (Ends at 18:10)	

Key to Conference Abbreviations

AIO Applied Industrial Optics: Spectroscopy, Imaging, & Metrology

AO Adaptive Optics: Methods, Analysis and Applications

COSI Computational Optical Sensing and Imaging

FTS Fourier Transform Spectroscopy
IS Imaging Systems and Applications

HISE Hyperspectral Imaging and Sounding of the Environment LS&C Application of Lasers for Sensing & Free Space Communication

SRS Signal Recovery & Synthesis

Imaging and Applied Optics: OSA Optics & Photonics Congress $\, \bullet \,$ July 10–14, 2011





Agenda of Sessions — Tuesday, 12 July

	Pier 4	Pier 2	Pier 3	Salon A	Pier 7/8	Pier 5	Salon C
	LS&C	IS	AIO	FTS	HISE	AO/SRS	COSI
07:00-18:00			Registration (Open, Ballroom Foyer,	Convention Level		
08:00-10:00	LTuA • Information Assurance in Quantum Communications	ITuA • Coded Optical Imaging	AITuA • LIBS (08:40–9:20)	FTuA • Astronomy and Planetary Science	HTuA • Merged Imager and Sounder	JTuA • Joint AO/ SRS Session I: Atmospheric Turbulence; Adaptive Optics Systems; Image Analysis	CTuA • Imaging with Scattering and Aberrations (Begins at 08:20)
10:00-10:30			Coffee Break/ Exhi	bits Open, Ballroom	Foyer, Convention Leve	l	
10:30-12:30	LTuB • Network Technologies (Ends at 12:10)	JTuB • Joint IS/Ald Session, Salon B	O/LS&C Poster	FTuB • IFTS in Astronomy (Ends at 12:10)	HTuB • MODIS	ATuA • Wavefront Sensing (Begins at 10:50)	CTuB • PSF Engineering and Pupil Encoding
12:30-14:00				Lunch (On Your Own	ı)		
14:00-16:00	LTuC • Information Assurance in Quantum Communications II (Ends at 16:20)	See Joint COSI/IS session in Salon C	AlTuB • Optical Metrology	FTuC • IFTS in Atmospheric Research and Air Quality Control	HTuC • Surface and Atmosphere	JTuC • Joint AO/ SRS Session II: Wavefront Estimation and Image Analysis	JTuD • Joint COSI/IS Session I: Computational Photography
16:00-16:30			Coffee Break/ Exhi	bits Open, Ballroom	Foyer, Convention Leve	l	
16:30–18:30	LTuD • Laser Propagation	See Joint COSI/IS session in Salon C	AITuC • Semiconductor Applications	FTuD • IFTS for Other Applications	HTuD • Atmospheric Profiles and Trace Gases (Ends at 18:10)	AO Post deadline Session	JTuE • Joint COSI/IS Session II: Wide Field of View and Large Format Imaging
18:30-19:00				30 Minute Break			
19:00-20:30		We	elcome Reception, 1	Metro West Ballroom, C	Conference Center, 2nd	floor	

Key to Conference Abbreviations

AIO Applied Industrial Optics: Spectroscopy, Imaging, & Metrology

AO Adaptive Optics: Methods, Analysis and Applications

COSI Computational Optical Sensing and Imaging

FTS Fourier Transform Spectroscopy
IS Imaging Systems and Applications

HISE Hyperspectral Imaging and Sounding of the Environment

LS&C Application of Lasers for Sensing & Free Space Communication

SRS Signal Recovery & Synthesis

8

Imaging and Applied Optics: OSA Optics & Photonics Congress • July 10–14, 2011







Agenda of Sessions — Wednesday, 13 July

	Pier 4	Pier 2	Pier 3	Salon A	Pier 7/8	Pier 5	Salon C
	LS&C	IS	AIO	FTS	HISE	AO	COSI
07:30-18:00		,	Registration (Dpen, Ballroom Foyer,	Convention Level		
08:00-10:00	LWA • Naval Applications I	IWA • Military Applications I	AIWA • Spectroscopy	FWA • Static Spectrometers and New Developments I	HWA • Clouds	AWA • Systems II (Ends at 9:40)	CWA • Superresolution
10:00-10:30	Coffee Break/ Exhibits Open, Ballroom Foyer, Convention Level						
10:30-12:30	LWB • Naval Applications II	IWB • Military Applications II	AIWB • Laser Applications	JWA • Joint FTS/HISE/AO/COSI Poster Session, Salon B Posted Session			
12:00-14:00				Lunch (On Your Own)		
14:00-16:00	LWC • Laser Communication/ Atmosphere I (Ends at 15:40)	JWB • Joint AlO/IS Biophotonics, Pier (Ends at 15:40)		FWB • Static Spectrometers and New Developments II	HWB • Spectral Analyses		CWB • Computational Holography
16:00-16:30	16:30 Coffee Break/Exhibits Open, Ballroom Foyer, Convention Level						
16:30-18:30	LWD • Laser Communication/ Atmosphere II	JWC • Joint AlO/IS 3D Imaging, Pier 2		Joint FTS/HISE Po Session, Salon A	stdeadline		CWC • Other Sensing Modalities (Ends at 18:10)

- Thursday, 14 July

	Pier 4	Salon A	
	LS&C	FTS	
07:30-12:00	Registration Open, Ballroom Foyer, Convention Level		
08:00-10:00	LThA • Ladar I FThA • Laboratory Spectroscopy (Begins at 08:20)		
10:00-10:30	Coffee Break/ Exhibits Open, Ballroom Foyer, Convention Level		
10:30-12:30	LThB • Ladar II (Ends at 12:15)	FThB • Comb Techniques	

Key to Conference Abbreviations

AIO Applied Industrial Optics: Spectroscopy, Imaging, & Metrology

AO Adaptive Optics: Methods, Analysis and Applications

COSI Computational Optical Sensing and Imaging

FTS Fourier Transform Spectroscopy

IS Imaging Systems and Applications
HISE Hyperspectral Imaging and Sounding of the Environment

LS&C Application of Lasers for Sensing & Free Space Communication

SRS Signal Recovery & Synthesis

(



Application of Lasers for Sensing & Free Space Communication

Pier 2
Imaging Systems

and Applications

.

Pier 9

Applied Industrial Optics:
Spectroscopy, Imaging, & Metrology

Pier 3

Signal Recovery & Synthesis

These concurrent sessions are grouped across two pages. Please review both pages for complete session information.

08:20-08:40 Opening Remarks

08:40–10:00 LMA • Hybrid Laser/ RF Communications

Juan Juarez; John Hopkins University, United States, Presider

LMA1 • 08:40 Invited

Optical Modem Technologies for Long Range

Terrestrial FSO Communications, David W.

Young¹; ¹Applied Physics Laboratory, John Hopkins University, USA. The optical modem, which

provides the interface between the end-user

equipment and the free space optical commu-

nication (FSOC) optical terminal, is a critical

part of the overall FSOC system design FSOC links commonly suffer from frequent deep fade

events, which can lead to errors in, or complete

loss of data being transmitted over the link. This

paper will discuss developments in optical mo-

dem technology that take a layered approach to eliminating data loss even in a fading link. These methods have been recently demonstrated during

both ground and flight tests of extended range

(>100 km) FSOC communications systems in

operationally relevant environments. This paper will describe optical modem designs for FSOC

terminals that couple light into either single-

mode or multi-mode optical fibers, discuss their

field performance, and discuss the impact of

FSOC terminal type selection on overall system

performance, especially as it is linked to optical

07:45-08:00 Opening Remarks

08:00-09:40 IMA • Image Sensors

Boyd Fowler; Fairchild Imaging, United States, Presider

IMA1 • 08:00 Invited

Toward Photon Counting Image Sensors, Nobukazu Teranishi¹; 'Image Sensor BU, Panasonic Corporation, Japan. Photon counting by "normal" image sensors, which do not use avalanche multiplication, are discussed. If QE is >0.95 and source follower noise is <0.3 electrons, photon counting is possible in case of photon number <3.

IMA2 • 08:40

A Disdrometer Based On Ultra-Fast SPAD Cameras, Alain Berthoud', Samuel Burri', Claudio Bruschini', Alexis Berne', Edoardo Charbon' S' SCI-STI-EC, Ecole Polytechnique Fédérale de Lausanne (EPFL), Switzerland; ENAC IIE LTE, Ecole Polytechnique Fédérale de Lausanne (EPFL), Switzerland; Echnology, Netherlands. We present a new environmental application of SPAD imagers, the continuous measurement of size and shapes of hydrometeors. A first 32×32 pixel prototype allows real-time operation at very low light levels, 6000 fps and 1:100 average data reduction.

IMA3 • 09:00

Radiation Damages in CMOS Active Pixel Sensors, Vincent Goiffon¹, Pierre Magnan¹; ¹ISAE, France. This paper presents a summary of the main results we observed on irradiated imagers manufactured using a0.18µm CMOS processes dedicated to imaging. Several types of energetic particles have been used to irradiate the devices.

07:45-08:00 Opening Remarks

08:00–9:40 AIMA • Space Applications *Jess Ford; Weatherford Intl.*,

Jess Ford; Weatherford Intl. United States, Presider

AIMA1 • 08:00 Plenary

ANITA - an FTIR-based Continuous Air Quality Monitoring System on the ISS (International Space Station), Atle Honne¹, Henrik Schumann-Olsen¹, Kristin Kaspersen¹, Herbert Mosebach², Dirk Kampf²; ISINTEF, Norway; ²Kayser-Threde GmbH, Germany. ANITA applies a modified commercial FTIR instrument and novel analysis SW that solves most challenges of multi-gas measurement. Its fast and fully automatic analyses make it suitable for air quality monitoring and other multi-component measurements.

07:45-08:00 Opening Remarks

08:00–10:00 SMA • Optical System Design, Analysis & Optimization

Charles Matson; Air Force Res. Lab, United States, Presider

SMA1 • 08:00 Invited

Inverse Optical Design and Its Applications, Julia A. Sakamoto¹, Harrison Barrett¹; ¹College of Optical Sciences, Univ. Arizona, USA; ²Department of Radiology, Univ. Arizona, USA; ³Center for Gamma-Ray Imaging, Univ. Arizona, USA. We discuss the utility of likelihood methods in estimating optical prescription parameters for a broad range of applications. Rapid ray-tracing and a simulated annealing algorithm are employed in a proof-of-principle study.

SMA2 • 08:40

A Probe Beam Which Encodes Aberrations, Andrew J. Lambert', Elizabeth Daly', Chris Dainty'; School of Engineering and IT, UNSW@ADFA, Australia: 'Applied Optics, National University of Ireland, Galway, Ireland. A Bessel probe beam provides the potential for extraction of strengths of aberrations experienced by the beam as it traverses the optical system. The single pass PSF is observed as a distorted annulus when imaged.

AIMA2 • 09:00 Invited

Space-based Lasers for Remote Sensing Applications, Anthony Yu'; 'NASA Goddard Space Flight Center, USA. There are currently three operational lidar systems orbiting the Earth, the Moon and the planet Mercury gathering scientific data and images to form a better understanding of our Earth and solar system. In this paper we will present an overview of the spaceborne laser programs and offer insights into future spaceborne lasers for remote sensing applications.

SMA3 • 09:00

Coded Aperture Spectroscopy with Regularization via Convex Optimization, Alex Mrozack¹, Daniel L. Marks¹, David J. Brady¹; ¹ECE, Duke University, USA. Three coded aperture spectrometers are compared for performance. The classic understanding of performance under poisson noise is shown to be incomplete through simulation. The slit spectrometer code is not the optimal code for compressible signals.

LMA2 • 09:20

modem design.

Hybrid Rateless Coding Scheme in Free-Space Optical Communications, Anhong Dang¹, Ling Liu², Hong Guo³,¹ Peking University, China;² Peking University, China; ¹ Peking University, China. In this paper, a free space optical (FSO) communication scheme approaching the channel capacity is proposed. Numerical simulation results show that channel capacity can be automatically traced under a wide range of fluctuation in channel condition.

LMA3 • 09:40

10

Optical Automatic Gain Controller for High-Bandwidth Free-Space Optical Communication Links, Juan C. Juarez', Joseph E. Sluz', David W. Young'; 'Johns Hopkins University Applied Physics Laboratory, USA. We developed an optical automatic gain controller for free-space optical communications with a noise figure of 4.1 dB to maximize link margin and a dynamic range of >60 dB to overcome link dynamics.

IMA4 • 09:20

Position Noise in Images, Maurus Tacke¹; ¹Fraunhofer IOSB, Germany. Relative position of imaging sensors is due to movements of sensor and object. Discrete sampling usually underestimates maximum intensity. Such variations of intensity data are treated as a specific noise type: position noise. SMA4 • 09:20

Bounds on Condition Numbers of Spatially Variant Convolution Matrices, Stanley Charl, Ankit Jain¹, Truong Nguyen¹, Edmund Y. Lam²; ¹ECE, UC San Diego, USA; ²EEE, University of Hong Kong, Hong Kong. In this paper, we study the condition numbers of spatially variant convolution matrices in a least-squares minimization problem. The bound we derive is informative, and can be computed easily in practice.

SMA5 • 09:40

Ambiguity Function And Phase Space Tomography For Nonparaxial Partially Coherent Optical Fields, Seongkeun Cho¹, Miguel Alonso², ¹Physics and Astronomy, University of Rochester, USA, ¹Institute of Optics, University of Rochester, USA. A nonparaxial ambiguity function that resembles its paraxial counterpart is presented, both in two and three dimensions, and is used for the recovery of the coherence properties of scalar partially coherent fields in two-dimensional space.

10:00–10:30 Coffee Break/ Exhibits Open,

Ballroom Foyer, Convention Level

Imaging and Applied Optics: OSA Optics & Photonics Congress • July 10–14, 2011





 \bigoplus



Salon A

Joint FTS / HISE

Pier 5

Adaptive Optics: Methods, Analysis and Applications

Salon C

Computational Optical Sensing and Imaging

CMA • Seeing the Future: A Symposium in

Rafael Piestun; University of Colorado, United

Imaging Sensors that Asks 20 Questions: Fulfilling Dr. Healy's

Vision, Ravi Athale1; 1MITRE, USA. Dennis painted a vision in

launching his Integrated Sensing Processing program more than 12 years ago. In this talk I will elaborate on how it will look in the

These concurrent sessions are grouped across two pages. Please review both pages for complete session information.

07:45-08:00 **Opening Remarks**

08:00-10:00

JMA • Joint FTS/ HISE Session

Pierre Tremblay; University Laval, Canada; Peter Pilewskie; University of Colorado, Boulder, United States, Presiders

JMA1 • 08:00 Invited

Testing Space-based Infrared Sensors for Systematic Errors, John Dykema¹, Mark Witinski¹, James Anderson¹; ¹School of Engineering and Applied Sciences, Harvard University, USA. Recent developments in compact, monochromatic, high-power infrared light sources allow the implementation of analogs of laboratory measurement tests on-orbit for infrared sensors. This paper presents experimental results to demonstrate this concept.

JMA2 • 08:40 Invited

Meteosat Third Generation: The Infrared Sounder Instrument, Daniel Lamarre¹, Donny Aminou¹, Peter van den Braembussche¹, Pascal Hallibert¹, Berit Ahlers¹, Mark Wilson¹, Hans-Juergen Luhmann¹; ¹Earth Observation, European Space Agency, Netherlands. ESA & Eumetsat have given the go-ahead for the Meteosat Third Generation programme. A design overview and the development status of the InfraRed Sounder, an imaging Fourier Transform spectrometer aboard MTG-S, will be presented.

07:45-08:00 **Opening Remarks**

08:00-10:00 AMA • Systems I

Brent Ellerbroek; TMT Observatory Corporation, United States, Presider

AMA1 • 08:00 Invited

AO System Considerations for Retinal Imaging, Stephen Burns¹, Weiyao Zou¹, Zhangyi Zhong¹, Gang Huang¹, Xiaofeng Qi¹; ¹Indiana University School of Optometry, USA. Modern adaptive optics systems for retinal imaging represent a blend between optical design and software control. The problems faced for real-world clinical imaging include the need to obtain high quality data rapidly in less than ideal conditions, including variable size and shape moving pupils, the need to control low order aberrations of 10's of microns while also correcting high order aberrations to RMS values on the order of 20-40 ums.

AMA2 • 08:40

Adaptive Optics at the LBT Telescope: from NGS to LGS and Interferometry, Simone Esposito¹, Phil Hinz⁴, Tom Herbst³, Sebastian Rabien²; ¹Adaptive Optics, Osservatorio di Arcetri, Italy; ²MPE, Germany; ³MPIA, Germany; ⁴Steward Observatory, USA. The paper reports the status and future development of Adaptive Optics at LBT. On sky results of NGS system are given together with a summary of LGS and interferometric AO systems present and future implementation.

07:45-08:00

08:00-10:00

States, Presider

Opening Remarks

Memory of Dennis Healy I

CMA1 • 08:00 Invited

context of imaging systems.

Field-Portable Lensless Holographic Microscope using Pixel Super-Resolution, Waheb Bishara¹, Uzair Sikora¹, Onur Mudanyali¹ Ting-Wei Su¹, Oguzhan Yaglidere¹, Shirley Luckhart², Aydogan Oz-can¹³, ¹Electrical Engineering Department, University of California, Los Angeles, USA; 2Department of Medical Microbiology and Immunology, University of California, Davis, USA; ³California NanoSystems Institute, University of California, Los Angeles, USA. We report a portable lensless holographic microscope utilizing pixel super-resolution to achieve <1um resolution and 24mm2 field-of-view. The performance of this light-weight (95g) microscope is validated by imaging malaria parasites in blood-smears.

AMA3 • 09:00

CANARY MOAO Demonstrator: On-Sky First Results, Matthieu Brangier¹, Fabrice Vidal¹, Tim Morris³, Eric Gendron¹, Zoltan Hubert¹, Alastair Basden³, Gérard Rousset¹, Richard Myers³, Fanny Chemla², Andy Longmore⁴, Tim Butterly³, Nigel Dipper², Colin Dunlop⁴, Gilles Fasola¹, Deli Geng³, Damien Gratadour¹, David Henry³, Jean-michel Huet¹, Philippe Laporte², Nik Looker³, Michel Marteaud¹, Denis Perret¹, Arnaud Sevin¹, Harry Shepherd⁴, Gordon Talbot³, Eddy Younger³, Richard W. Wilson⁴; ¹LESIA, Observatoire de Meudon, France; 2GEPI, Observatoire de Meudon, France; 3Centre for Advanced Instrumentation, Durham University, United Kingdom; ⁴UKATC, Royal Observatory Edinburgh, United Kingdom. We present the first on-sky results of CANARY, the multi-object adaptive optics demonstrator of EAGLE.

AMA4 • 09:20

 $Performance\ of\ an\ Off-Axis\ Ophthalmic\ Adaptive\ Optics\ System$ with Toroidal Mirrors, Zhuolin Liu¹, Omer P. Kocaoglu¹, Ravi S. Jonnal¹, Qiang Wang¹, Donald T. Miller¹; ¹School of Optometry, Indiana University, USA. Ophthalmic adaptive optics is commonly implemented with off-axis telescopes formed by spherical mirrors. As these systems often suffer from astigmatism, beam displacement and beam distortion, we investigate toroidal mirrors as a possible solution

CMA3 • 09:00

Adaptive Compressive Imaging via Sequential Parameter Estimation, Amit Ashok¹, Mark Neifeld^{1,2}; ¹Electrical and Computer Engineering, University of Arizona, USA; ²College of Optical Sciences, University of Arizona, USA. We describe a compressive imager that adapts the measurement basis based on past measurements within a sequential Bayesian estimation framework. Simulations show a 7% improvement in reconstruction performance compared to a static measurement basis.

JMA3 • 09:20

Lessons Learned from GOSAT and Improvements for the Next Mission, Akihiko Kuze¹, Hiroshi Suto¹, Kei Shiomi¹, Masakatsu Nakajima¹; ¹JAXA, Japan. TANSO-FTS onboard GOSAT has observed CO2 and CH4 globally from space. From two years operation, we have learned much and will discuss items to improve performance, function, and robustness for the next mission.

JMA4 • 09:40

AIRS and MODIS Synergy and the Next Generation of Imaging Sounders, Thomas Pagano'; 'NASA/JPL, CalTech, USA. Similar measurements made by AIRS and MODIS including temperature, water vapor, cloud and surface properties, and their impact to science and weather are discussed. We show their individual limitations and value of a combined imaging sounder.

AMA5 • 09:40

Expected Performance Of Solar Adaptive Optics In Large Aperture Telescopes, Jose Marino¹, Thomas Rimmele¹; ¹National Solar Observatory, USA. We study the performance of solar adaptive optics (AO) in large aperture telescopes and find that the extended fieldof-view of the wavefront sensor and large zenith angle operations can compromise the quality of the AO correction

CMA4 • 09:20 Invited

Dennis Healy, ISP, Montage and MOSAIC, David J. Brady¹; ¹Duke Imaging and Spectroscopy Program, Duke University, USA. Dennis Healy's unique grasp of the mathematical and physical structure of data and his equally unique tolerance for implausible ideas revolutionized the theory of image acquisition.

10:00–10:30 Coffee Break/ Exhibits Open, Ballroom Foyer, Convention Level

Imaging and Applied Optics: OSA Optics & Photonics Congress • July 10–14, 2011



 \bigoplus



Application of Lasers for Sensing & Free Space Communication

Pier 2

Imaging Systems and Applications

Pier 3

Applied Industrial Optics: Spectroscopy, Imaging, & Metrology

Pier 9

Signal Recovery & Synthesis

These concurrent sessions are grouped across two pages. Please review both pages for complete session information.

10:30-12:10 LMB • Adaptive Optics I

Malcolm Northcott; Aoptix Technologies, Inc., United States; Troy Rhoadarmer; Science Applications International Corporation, United States, Presiders

Self-Referencing Interferometer Adaptive Optics for Improving Free Space Laser Communications, Troy A. Rhoadarmer¹; ¹Lasers & Imaging Technology Laboratory, Science Applications International Corporation, USA. Self-referencing interferometer adaptive optics (SRI AO) provides innovative technologies for improving performance of free space laser communications. We provide an overview of the next generation SRI AO system and results from system testing.

10:30–12:30 IMB • Emerging Technologies for Imaging Systems

Peter Catrysse; Stanford University, United States, Presider

IMB1 • 10:30 Invited

High Efficiency and High Resolution Plasmonic Color Filters for Display Applications, L. Jay Guo¹, Ting Xu¹, Alex F. Kaplan¹, Yi-Kuei Wu¹; 'University of Michigan, USA. By selective conversion between the free-space waves and spatially confined modes in plasmonic nanoresonators, frequency-selective transmission and reflection spectra can be engineered and can be used as spectrum filters for display and imaging applications

10:30–13:10 AIMB • Fiber Optic Sensors

Sean Christian; Optrology, Inc., United States, Presider

AIMB1 • 10:30 Invited

Fiber Optic Strain Sensors for Chemical and Acoustic Measurements, Hans-Peter Loock¹; ¹Queend's Univ. College, USA. Single FBGs and FBG Fabry-Pérot cavities were used to measure the strain on a fiber optic waveguide. Chemical concentration measurements and audio recordings of an acoustic guitar were obtained from shifts of the transducer spectra.

10:30-12:30 SMB • Ghost Imaging,

Superresolution & Blind Deconvolution

Sudhakar Prasad; University of New Mexico, United States, Presider

SMB1 • 10:30 Invited

Promises and Challenges of Ghost Imaging, Robert Boyd!; ¹. Department of Physics, University of Ottawa, Ottawa, ON K1N 6N5 Canada and The Institute of Optics and Department of Physics and Astronomy, University of Rochester, NY, USA. In this contribution we review research on the imaging protocol known as ghost (or coincidence) imaging. We also describe some current research directions within this topical area.

LMB2 • 11:10 Withdrawn

12

IMB2 • 11:10 Invited

Some Recent Progress on Curvilinear Imagers and Eyeball Cameras, John Rogers'; ¹Univ. of Illinois at Urbana-Champaign, USA. We present curvilinear imagers using photodetector arrays on elastomeric membranes, capable of reversible deformation into hemispherical shapes via hydraulics. Combining with tunable, fluidic plano-convex lenses yields hemispherical cameras of adjustable zoom and excellent imaging characteristics.

AIMB2 • 11:10 Invited

Shape Sensing of Multiple Core Optical Fiber, Mark Froggatt¹; ¹Luna Technologies, USA. The shape of a fused silica fiber having four guiding cores that are configured in a helix is reconstructed using a measurement of the phase shift in the Rayleigh scatter patterns of the four cores.

SMB2 • 11:10

High Precision Object Segmentation and Tracking for use in Super Resolution Video Reconstruction, Terrell N. Mundhenk¹, David R. Gerwe², Yang Chen¹; ¹ISSL, HRL Labs, USA; ²Directed Energy Systems, Boeing, USA. We apply a synthesis of mean-shift kernel density estimation and foreground object motion estimation to find areas of common motion. These are then enhanced using super resolution methods apart from the background enhancement.

SMB3 • 11:30

Light Field Superresolution Reconstruction in Computational Photography, Zhimin Xu¹, Edmund Lam¹; ¹Department of Electrical and Electronic Engineering, The University of Hong Kong, Hong Kong. By formulating a general light field acquisition model and incorporating the prior knowledge existing in the observations, we propose a resolution enhancement scheme for the captured light field. Meanwhile, the depth map can be obtained.







Salon A

Pier 7/8

Pier 5

Salon C

Fourier Transform Spectroscopy

Hyperspectral Imaging and Sounding of the Environment

Adaptive Optics: Methods, Analysis and Applications

Computational Optical Sensing and Imaging

These concurrent sessions are grouped across two pages. Please review both pages for complete session information.

10:30-12:10 FMA • Atmospheric Science from Space I

Peter F. Bernath; University of York, United Kingdom, Presider

10:30-12:30 **HMA • Upcoming Missions**

W. Paul Menzel; University of Wisconsin-Madison, United States, Presider

10:30-12:30 **AMB • Control Systems**

Simone Esposito; INAF -Osservatorio Astrofisico di Arcetri, Italy, Presider

11:10-11:50

CMB1 • Withdrawn

CMB • Seeing the Future: A Symposium in Memory of **Dennis Healy II**

Michael Gehm; University of Arizona, United States, Presider

FMA1 • 10:30 Invited

Science, Measurement, and Technology Requirements for Infrared Climate Benchmark Missions, David G. Johnson¹, Martin Mlynczak¹; ¹NASA Langley Research Center, USA. Quantifying climate change in the presence of natural variability requires highly accurate global measurements covering more than a decade. Instrument design considerations for trending terrestrial emitted radiance are described.

HMA1 • 10:30 Invited

NOAA's Joint Polar Satellite System and the NPP Satellite Delivering the Next Generation of Environmental Earth Observations, Mitchell D. Goldberg¹, James Gleason¹, Robert Murphy¹, Carl Hoffman¹, John Furgerson¹; ¹Satelliet Meteorology Division, NOAA\NESDIS, USA. The current status and plans for the Joint Polar Satellite System and its predecessor mission, the NPOESS Preparatory Project (NPP), are discussed with more detail provided for the five sensors scheduled to be flown on NPP.

AMB1 • 10:30

The Durham AO Real-Time Controller and the CANARY Implementation, Alastair Basden1; Physics, Durham University, United Kingdom. A new real-time control system (the Durham Adaptive optics Real-time controller, DARC) was used with the MOAO demonstrator instrument CANARY. Available as an open-source release, the major features are described and the CANARY implementation.

AMB2 • 10:50

Gemini Planet Imager Minimum-Variance Tip-Tilt Controllers, Carlos Correia¹, Jean-Pierre Véran1, Lisa Poyneer2; 1Herzberg Institute of Astrophysics, Canada; ²Lawrence Livermore National Lab, USA. Minimum-variance controllers for \ emph{Gemini Planet Imager} tip-tilt modes are investigated and compared to optimised-gain integrators through time- and frequency-domain simulations, using common and non-common

path disturbances.

AMB3 • 11:10

Fast Off-Line Kalman Filter Gain Computation for Astronomical Adaptive Optics Systems, Paolo Massioni^{1,2}, Caroline Kulcsar¹, Henri-François Raynaud¹, Jean-Marc Conan²; ¹Institut Galilée, L2TI, Université Paris 13, France; 2DOTA, ONERA, France. We introduce a new procedure for quickly approximating the Kalman gain for the optimal control of large astronomical adaptive optics systems. A computational simplification is obtained in Fourier domain by working on infinite-size phase screens.

CMB2 • 11:10

Experimental Demonstration of Compressive Target Tracking, Tariq Osman¹, Phillip K. Poon^{1,2}, Dan Townsend³, Scott Wehrwein³, Adrian Mariano³, Michael Stenner³, Michael E. Gehm^{1,2}; ¹Electrical and Computer Engineering, University of Arizona, USA; 2College of Optical Science, University of Arizona, USA; 3MITRE Corp., USA. We present an experimental demonstration of compressive target tracking—detection of mover locations with a spatial resolution finer than that provided by the detector pixel dimensions. The tracking performance is evaluated with a customized metric.

FMA2 • 11:10

The University of Wisconsin Space Science and Engineering Center Absolute Radiance Interferometer (ARI), Joe Taylor^{1,3}, Henry Revercomb¹, Henry Buijs2, Frédéric Grandmont2, Ionathan Gero¹, Fred Best¹, David Tobin¹, Robert Knuteson¹, Daniel LaPorte¹, Richard Cline¹, Mark Schwarz¹, Jeff Wong¹; ¹Space Science and Engineering Center, University of Wisconsin-Madison, USA; ²ABB-Bomem Inc, Canada; ³Université Laval, Canada. A summary of the development of the Absolute Radiance Interferometer (ARI) at the University of Wisconsin Space Science and Engineering Center (UW-SSEC) is presented. This effort is funded under the NASA Instrument Incubator Program (IIP).

FMA3 • 11:30

On-orbit Absolute Blackbody Emissivity Determination Using the Heated Halo Method, Jonathan Gero¹, Joe Taylor¹, Fred Best¹, Henry Revercomb1, Robert Knuteson1, David Tobin1, Douglas P. Adler¹, Nick Ciganovich¹, Steven Dutcher¹, Ray Garcia¹; ¹Space Science and Engineering Center, University of Wisconsin, USA. The Heated Halo method can be used to accurately measure the spectral emissivity of a blackbody, on-orbit, using a broadband thermal source.

HMA2 • 11:10

Pre-Launch Evaluation of NPP-CrIMSS EDR Algorithm Products with Matched ECMWF Analysis, RAOB Measurements, and IASI Retrievals, Murty G. Divakarla1, Mitchell D. Goldberg2, Christopher Barnet2, Degui Gu3, Xu Liu4, William Blackwell⁵, Guang Guo⁶, Susan Kizer⁴, Eric Maddy⁶, Antonia Gambacorta⁶, Nick Nalli⁶, Kexin Zhang⁶; ¹I.M. Systems Group., Inc., USA; ²STAR, NOAA/NESDIS, USA; ³NGAS, USA; ⁴NASA/ LaRC, USA; 5MIT Lincoln Laboratories, USA; ⁶DELL, USA. Atmospheric vertical temperature and moisture profiles retrieved by the Cross-track Infrared Sounder and Advanced Technology Microwave Sounder (CrIMSS) algorithm were evaluated with radiosonde measurements, EC-MWF analysis, and IASI retrievals.

HMA3 • 11:30

A Cross-Comparison of The NOAA/NESDIS AIRS, IASI and CrIS Operational Channel Selections: Methodology and Information Content, Antonia Gambacorta¹, Christopher Barnet², Eric Maddy¹, Walter Wolf², Tom King¹, Murty G. Divakarla³, Mitchell D. Goldberg²; ¹Dell, Inc, USA; 2NOAA/NESDIS/STAR, NOAA, USA; ³IMSG, USA. We present a cross-comparison of the NOAA/NESDIS operational channel selection for AIRS, IASI and CrIS. The focus of this study is on the channel selection methodology and the final information content in the three systems.

AMB4 • 11:30

Advanced NGS-Mode Control In NFIRAOS Using Split-tomography, Carlos Correia1, Jean-Pierre Véran¹, Glen Herriot Herriot¹, Brent Ellerbroek², Lianqi Wang², Luc Gilles², Corinne Boyer²; ¹Herzberg Institute of Astrophysics, Canada; ²Thirty Meter Telescope Observatory Corporation, USA. Controllers based on simple and double integrators are compared to Linear-Quadratic-Gaussian controllers for the Natural-Guide Star loop of NFIRAOS, the 1st light multi-conjugate Adaptive Optics facility for the Thirty Meters Telescope.

CMB3 • 11:30

Imaging Skins: Cameras with Extremely Thin Form Factors, Jordan Burch¹, Ying Wan¹ Molly Korgstad², James R. Leger¹; ¹Electrical and Computer Engineering, University of Minnesota, USA; ²Physics, University of Minnesota, USA. We describe a camera architecture that is capable of high resolution imagery generated by a completely planar device. The camera utilizes grating coupled waveguides to selectively couple light from object points in the far-field.





 \bigoplus



Application of Lasers for Sensing & Free Space Communication

Pier 2

Imaging Systems and Applications

Pier 3

Applied Industrial Optics: Spectroscopy, Imaging, & Metrology

Pier 9

Signal Recovery & Synthesis

These concurrent sessions are grouped across two pages. Please review both pages for complete session information.

LMB • Adaptive Optics I— Continued

LMB3 • 11:50

Compact Integrated Wavefront Corrector for Lasercom Applications, Allan Wirth!, Thomas Price'; 'Xinetics, Inc., USA. The design and test results for a compact optic that combines the functionality of a fast steering mirror and a deformable mirror in a single component are presented.

IMB • Emerging Technologies for Imaging Systems— Continued

IMB3 • 11:50

High Color Accuracy Image Acquisition in Single Capture, Giacomo Langfelder¹, Cesare Buffa¹, Antonio Longoni¹, Federico Zaraga¹; ¹Politecnico di Milano, Italy. A tunable sensor enables image acquisition with high color accuracy. A different tuning of alternate rows implements a quasi-colorimetric six-color sensor. Tuning all the pixels identically gives higher resolution with usual color errors.

IMB4 • 12:10

Picosecond Camera for Time-of-Flight Imaging, Andreas Velten¹, Ramesh Raskar¹, Moungi Bawendi²; ¹MIT Media Lab, USA; ¹Department of Chemistry, MIT, USA. We present an ultrafast imaging system capable of capturing images with picosecond time resolution or movies with a frame rate of 5x10^11 frames per second.

AIMB • Fiber Optic Sensors— Continued

AIMB3 • 11:50 Invited

Strain Measurements Using Embedded Fiber Bragg Sensors, Ken V.T. Grattan¹; ¹City Univ. London, United Kingdom. Abstract Not Available

SMB • Ghost Imaging, Superresolution & Blind Deconvolution—Continued

SMB4 • 11:50

An Iterative Blind Deconvolution Algorithm as an Attempt to Search the Global Minimum, Tohru Takahashi; ¹Oita National College of Technology, Japan. We propose an iterative blind deconvolution algorithm which is an attempt to search the global minimum of a cost function. This algorithm works for small sized images although it needs a lot of iterations.

SMB5 • 12:10

Using Blind Deconvolution to Simultaneously Retrieve Two Ultrashort Laser Pulses, Vikrant Chauhan¹, Peter Vaughan¹, Jacob Cohen¹, Tsz Chun Wong¹, Justin Ratner¹, Lina Xu¹, Antonio Consolî², Rick Trebino¹, ¹Physics, Georgia Tech, USA; ²E.T.S.I. de Telecomunicación, Universidad Politécnica de Madrid, Spain. We demonstrate a simple method, based on blind deconvolution, for simultaneously measuring two arbitrary ultrashort laser pulses.

AIMB4 • 12:30 Invited

Optical Fiber Gas Sensors using UV and MidIR Spectroscopy for Exhaust Gas Monitoring, Elfed Lewis!; 'University of Limerwick, Ireland. Results are presented for on-board and on-line sensing of vehicle exhaust Gases. The sensor was located downstream of the Diesel Particle Filter of a Fiat Croma and data were simultaneously recorded from reference gas analysis instrumentation.

12:30–14:00 Lunch (On Your Own)

14:00–16:00 LMC • Adaptive Optics II

Malcolm Northcott; Aoptix Technologies, Inc., United States; Troy Rhoadarmer; Science Applications International Corporation, United States, Presiders

LMC1 • 14:00 Invited

14

Strategies for Enhancing the Reliability and Availability of Lasercom, Malcolm Northcott', 'Aoptitx Technologies, USA. Free space laser communications offers large improvements in data bandwidth. Lasercom also has some implementation difficulties, we will describe the difficulties and approaches to their mitigation. Examples are drawn from AOptix lasercom product performance.

14:00–16:00 IMC • Image Processing

Ankit Mohan; Canon, USA, Inc., United States, Presider

IMC1 • 14:00 Invited

High-Order Statistics for Point Prediction in Natural Images, Wilson S. Geisler', Jeffrey S. Perry'; 'Psychology, Univ. of Texas at Austin, USA. Results are presented for a simple conditional-moments method that directly measures high-order statistics of natural images. In four estimation tasks significant increases in performance are obtained in comparison to traditional methods.

14:00–15:20 AIMC • Industrial Monitoring

Sri Rama Prasanna Pavani; Ricoh Innovations, United States, Presider

AIMC1 • 14:00 Invited

In-Situ Near- and Mid-Infrared Laser Spectrometers: from Lab to Industry, Peter Kasperseni, Peter Geiseri, Axel Bohmani, Dung Do Dangi; 'Norsk Elektro Optikk AS, Norway. Two new near- and mid-infrared spectrometers for in-situ measurements in harsh environments are presented in this paper including their development from an idea through a laboratory prototype to an industrial instrument.

14:00-16:00

SMC • Information Theory & Processing Time Considerations

Andrew Lambert; University of New South Wales, Australia, Presider

SMC1 • 14:00 Invited

Applications of Shannon Information and Statistical Estimation Theory to Inverse Problems in Imaging, Sudhakar Prasad¹, Srikanth Narra-vula¹; ¹Physics and Astronomy, University of New Mexico, USA. We apply statistical information and estimation theories to derive fundamental Bayesian bounds on image recovery from noisy data for two highly simplified imaging problems, namely single-pixel source localization and a two-pixel correlated image.

Imaging and Applied Optics: OSA Optics & Photonics Congress • July 10–14, 2011





 \bigoplus



Salon A

Pier 7/8

Pier 5

Salon C

Fourier Transform Spectroscopy

Hyperspectral Imaging and Sounding of the Environment

Adaptive Optics: Methods, Analysis and Applications

Computational Optical Sensing and Imaging

These concurrent sessions are grouped across two pages. Please review both pages for complete session information.

FMA • Atmospheric Science from Space I—Continued

HMA • Upcoming Missions— Continued

AMB · Control Systems— Continued

CMB • Seeing the Future: A Symposium in Memory of

FMA4 • 11:50

Wideband Far Infrared FTS For The FORUM Explorer Mission, Luca Palchetti 1 ; 1 Istituto di Fisica Applicata "Nello Carrara" - IFAC-CNR, Italy. The FTS designed for the FORUM space mission is presented. The instrument covers 100 to 1600 cm-1 spectral range of the Earth emission to space with spatial resolution optimized for the characterization of the atmospheric processes affecting the ERB.

HMA4 • 11:50 Invited

NASA's Aerosol-Cloud-Ecosystems (ACE) Mission, David O'C Starr¹; ¹NASA Goddard Space Flight Center, USA. Plans for NASA's Aerosol-Cloud-Ecosystem (ACE) mission is described. Recommended by Earth Science Decadal Survey in 2007, ACE is nominally planned for a 2021 launch. ACE is comprised of passive and active sensors (radar and lidar).

AMB5 • 11:50

Computation-free Adaptive Optics for High-Contrast Imaging and Other Applications, Feiling Wang¹; ¹Alethus LLC, USA. This paper describes an AO control method that can be implemented using analog circuits. The simple relationships between the cost functions and the modal perturbations provide reliable convergences for phase-conjugation and high-contrast imaging.

AMB6 • 12:10

Discrete-Time Model for Adaptive Optics with Discrete-Time Atmospheric Model, Douglas Looze¹; ¹ECE, U. Massachusetts, USA. This paper models the incident wavefront of an AO system as being constant within each frame. It has shown that the performance degradation is almost insignificant for astronomical AO applications.

Dennis Healy II—Continued

CMB4 • 11:50 Withdrawn





14:00-16:00 FMB • Atmospheric Science from Space II

Joe Taylor; University of Wisconsin-Madison, United States, Presider

14:00-16:00 **HMB** • Advances in Sensors and Measurements

Steven Platnick; NASA/GSFC, United States, Presider

14:00-16:00 **AMC** • Wavefront Control

Caroline Kulcsar; Univ. Paris 13, France, Presider

14:00-16:00

CMC • Phase-based Techniques

Marc Christensen, Southern Methodist University, United States, Presider

FMB1 • 14:00 Invited

Panchromatic Fourier Transform Spectrometer (Pan-FTS) for Geostationary Measurements of Atmospheric Composition, Stanley P. Sander1; ¹NASA/JPL, Caltech, USA. The Panchromatic Fourier Transform Spectrometer (PanFTS) instrument is being developed, to meet the science demands of measuring a wide range of trace gases with unprecedented vertical resolution, by sensing the UV, visible, and IR in one instrument.

HMB1 • 14:00 Invited

Scientific Results from the FIRST Instrument Deployment to Cerro Toco, Chile and from the Flight of the INFLAME Instrument, Martin Mlynczak¹, David G. Johnson¹, Richard P. Cageao¹; ¹NASA Langley Res. Ctr., USA. Transform Spectrometers are presented. These are comprehensive measurements of the far-IR spectrum (FIRST) and the net infrared fluxes within the atmosphere (INFLAME).

AMC1 • 14:00

Adaptive Grazing Incidence X-Ray Optics, Allan Wirth1, David Pearson1; 1Xinetics, Inc., USA, Active figure control will be necessary to meet the challenging requirements of the Gen-X optics. In this paper we present our adaptive grazing incidence mirror design and the results from laboratory tests of a prototype mirror.

CMC1 • 14:00 Invited

Compressive Phase Retrieval, George Barbastathis1, Justin W. Lee1, Lei Tian1, Se Baek Oh1; ¹MIT, USA. We discuss and provide experimental results on the application of compressive sampling to the problem of quantitative tomographic phase reconstruction.

Imaging and Applied Optics: OSA Optics & Photonics Congress • July 10–14, 2011





Pier 2

Pier 3

Pier 9

Application of Lasers for Sensing & Free Space Communication

Imaging Systems and Applications

Applied Industrial Optics: Spectroscopy, Imaging, & Metrology

Signal Recovery & Synthesis

These concurrent sessions are grouped across two pages. Please review both pages for complete session information.

LMC • Adaptive Optics II— Continued

IMC • Image Processing— Continued

AIMC • Industrial Monitoring— Continued

SMC • Information **Theory & Processing Time** Considerations—Continued

LMC2 • Withdrawn

LMC3 • 15:20

LMC4 • 15:40

16

IMC2 • 14:40

Optimal Image-based Defocus Estimates from Individual Natural Images, Johannes Burge¹, Wilson S. Geisler¹; ¹Center for Perceptual Systems, University of Texas at Austin, USA. We present a general method for estimating defocus blur from first principles, given a set of natural scenes and properties of the vision system. Local, high-precision, signed estimates are obtained for a model human visual system.

IMC3 • 15:00

Local Linear Learned Image Processing Pipeline, Steven Lansel¹, Brian Wandell¹; ¹Stanford Univ., USA. The local linear learned (L3) algorithm is presented that simultaneously performs the demosaicking, denoising, and color transform $% \label{eq:color_denoising} % \label{eq:color_denoising} % \label{eq:color_denoising} %$ calculations of an image processing pipeline for a digital camera with any color filter array.

IMC4 • 15:20

Ultrafast Non Sequential AF Algorithms Using Liquid Lens Technology: An Experimental Study, Daniel Moine², Hilario Gaton¹, Bruno Berge1; 1VARIOPTIC, France; 2on-leave, VARIOP-TIC, France. Liquid lens enables non sequential algorithms for the search for the best focus, accelerating search times up to 2X. We will present an experimental study related to step dynamics, signal control and golden search algorithms.

Generating Function and Diffractive Optics Approach for MIMO Free Space Optical Communication System, Shoam Shwartz¹, Michael A. Golub¹, Shlomo Ruschin¹; ¹Electrical Engineering, Tel Aviv University, Israel. Several channels in optical complex spatial filters for multimodal communication systems have design freedom in choice of modal phases. We show that analytical generating functions of orthogonal polynomials provide optimization of required phases.

Towards Experimental Validation of Full-Wave

Precompensation for Laser Telecommunications, Rudolph Biérent¹, Marie-Thérèse Velluet¹,

Vincent Michau¹, Nicolas Védrenne¹, Laurent M. Mugnier¹; ¹DOTA/HRA, ONERA, France. We de-

signed an optical bench to demonstrate full-wave

precompensation for laser telecommunications.

This technique requires a device performing time

reversed waves. We propose and characterize a

solution to realize such a function.

IMC5 • 15:40

OTF Estimation Using a Siemens Star Target, Samuel T. Thurman¹; ¹Lockheed Martin Coherent Technologies, USA. Some practical aspects of estimating the optical transfer function of an imaging system with a Siemens star target are described.

AIMC2 • 14:40 Invited

Optical Measurements in Recycling Operations, Andreas Nordbryhn¹; ¹Tomra Systems ASA, Norway. Recycling of post-consumer package materials requires proper materials sorting. Different operation regimes have individual requirements on the measurements needed. An overview will be given on imaging and spectroscopic solutions developed for this.

SMC2 • 14:40

Achievability of Multi-Frame Blind Deconvolution Cramér-Rao Lower Bounds, Charles Matson', Charles C. Beckner', Michael Flanagan'; 'Air Force Res. Lab, USA; 'SAIC, USA. The achievability of MFBD CRBs for both object and blurring functions using Fourier-domain metrics depend upon signal-to-noise ratios and the quality of the prior knowledge included in the reconstruction process.

SMC3 • 15:00

A Fast Approximation Method for Broadband Phase Retrieval, Alden S. Jurling¹, James Fienup¹; ¹Institute of Optics, University of Rochester, USA. We introduce a new approximation method for broadband phase retrieval. We show that it yields results of comparable quality to the traditional broadband phase retrieval algorithm with a large improvement in speed.

SMC4 • 15:20

Fast PSF Reconstruction using the Frozen Flow **Hypothesis,** James Nagy¹, Qing Chu¹, Sarah Knepper¹, Stuart Jefferies²; ¹Math and CS, Emory University, USA; ²Institute for Astronomy, University of Hawaii, USA. Using a Taylor frozen flow hypothesis, correlations in multiple wavefront sensor measurements are exploited to obtain accurate PSF estimates. The approach requires solving a large and sparse least squares problem.

SMC5 • 15:40

Near Real-Time Restoration of Non-Uniformly Warped Images from a Dynamic Scenery, Murat Tahtali¹, Andrew J. Lambert¹; ¹School of Engineering and IT, UNSW@ADFA, Australia. We consider a variant of the FRTAAS algorithm to restore warped images from dynamic scenery. We test the usefulness of including a Kalman filter to compensate the loss of statistical data after each scenery change.

16:00–16:30 Coffee Break/ Exhibits Open, Ballroom Foyer, Convention Level

Imaging and Applied Optics: OSA Optics & Photonics Congress • July 10–14, 2011



 \bigoplus



Salon A

Pier 7/8

Pier 5

Salon C

Fourier Transform Spectroscopy

Hyperspectral Imaging and Sounding of the Environment

Adaptive Optics: Methods, Analysis and Applications

Computational Optical Sensing and Imaging

These concurrent sessions are grouped across two pages. Please review both pages for complete session information.

FMB • Atmospheric Science from Space II—Continued

HMB • Advances in Sensors and Measurements—Continued

AMC • Wavefront Control-Continued

CMC • Phase-based

HMB2 • 14:40 Invited

Measurements of Shortwave Radiation: The

Value of Spectral Resolution for Cloud and

Aerosol Remote Sensing, Sebastian Schmidt¹,

Peter Pilewskie¹; ¹Laboratory for Atmospheric

and Space Physics, University of Colorado, USA.

Spectrally resolved airborne and ground-based

measurements of shortwave radiation have ad-

vanced cloud and aerosol remote sensing. They

provide new insights into the radiative energy

budget. We illustrate this with results from recent

AMC2 • 14:20

Advances In The Analysis And Design Of Adaptive Optics, Gregory Michels¹, Victor Genberg¹; ¹Sigmadyne, Inc., USA. Opto-mechanical analysis and design techniques for development of adaptive optics are presented. Topics include actuator stroke limits, actuator failures, optimum placement of actuators, and optimum structural

Techniques—Continued

FMB2 • 14:40

Atmospheric Chemistry Experiment (ACE): Latest Results, Peter Bernath1: 1Chemistry, University of York, United Kingdom. An overview of some the latest results from the ACE satellite Fourier transform spectrometer will be presented.

AMC3 • 14:40

Novel Beacon Creation in an Adaptive Optics System, Elizabeth Dalv1, Andrew I. Lambert2, Chris Dainty¹; ¹Applied Optics Group, National University of Ireland Galway, Ireland; 2School of Engineering and IT, UNSW@ADFA, Australia. We describe the use of supplementary active optics for beacon shaping in an adaptive optics system for the human eye. We determine the effects of such shaping on system performance for model and real eyes

Nanoscale-Resolution Coherent Diffractive Imaging using Tabletop Soft X-ray Light Sources, Henry Kapteyn¹; ¹JILA and Univ. of Colorado, USA. The combination of Coherent Diffractive Imaging (CDI) with new tabletop-scale coherent EUV and x-ray light sources has enabled a new imaging modality, with demonstrated resolution of ~20 nm and the potential for further rapid

CMC2 • 14·40 Invited

FMB3 • 15:00

Atmospheric Chemistry Experiment (ACE): Detecting Trace Organic Compounds from Orbit, Jeremy Harrison¹, Nick Allen¹, Peter Bernath¹; ¹Department of Chemistry, University of York, United Kingdom. We highlight recent laboratory spectroscopic measurements of organic molecules made in support of the ACE mission, and preliminary retrievals from ACE spectra.

AMC4 • 15:00

Controlling Spatial Coherence in Multimode Fibers, Fanting Kong1, Nicholas V. Proscia1 Kotik K. Lee¹, Ying-Chih Chen¹; ¹Physics and Astronomy, Hunter College of the City University of New York, USA. We demonstrate that the randomized output field of multimode fibers can be focused in the near field or collimated in the far field by wavefront shaping in the input or the output fields

AMC5 • 15:20

Laser Microfabrication Using Adaptive Optics:

Parallelization and Aberration Correction,

Patrick S. Salter¹, Alexander Jesacher², Hassan

Al-Wakeel¹, Martin Booth¹; ¹Engineering Science, University of Oxford, United Kingdom; ²Division of Biomedical Physics, Innsbruck Medical University,

Austria. Pulsed lasers are used for sub micron

scale fabrication. We employ adaptive optics for

correction of focal depth induced aberrations

and beam shaping. Adaptive multispot schemes are used for rapid parallel fabrication.

CMC3 • 15:20

Schulz-Snyder Phase Retrieval Algorithm as an Alternating Minimization Algorithm, Figen S. Oktem¹, Richard E. Blahut¹; ¹Department of Electrical and Computer Engineering, University of Illinois at Urbana-Champaign, USA. We derive the Schulz-Snyder phase retrieval algorithm as an alternating minimization method, and discuss its advantages and drawbacks. An annealing-type Schulz-Snyder algorithm is proposed to avoid convergence to nonglobal solutions.

FMB4 • 15:20

Validation of the ACE-FTS Version 3.0 Dataset Against Other Satellite Instrument Datasets, Claire Waymark¹, Kaley Walker^{1,2}, Chris Boone², Eric Dupuy3, Peter Bernath1.4; 1Department of Physics, University of Toronto, Canada; ²Department of Chemistry, University of Waterloo, Canada; ³National Institute of Information and Communications Technology, Japan; ⁴Department of Chemistry, University of York, United Kingdom. The ACE-FTS version 3.0 dataset is being validated against the previous (well validated) data version 2.2 as well as other satellite instruments such as HALOE.

HMB3 • 15:20 Invited Advanced Sounder Measurement Informa-

experiments.

tion Dependence on System Characteristics, Allen M. Larar¹, Daniel Zhou¹, Xu Liu¹, William Smith^{2,3}; ¹NASA Langley Res. Ctr., USA; ²Hampton University, USA; ³University of Wisconsin, USA. Improved observations of Earth system are needed for enhancing weather prediction, climate monitoring capability, and environmental change detection. This study addresses impact of system characteristics on advanced sounder information content.

AMC6 • 15:40

Photoacoustic-guided Convergence of Light Through Optically Diffusive Media, Fanting Kong¹, Ronald H. Silverman^{2,3}, Liping Liu¹, Parag Chitnis³, Kotik K. Lee¹, Ying-Chih Chen¹; ¹Physics and Astronomy, Hunter College of the City University of New York, USA; ²Department of Ophthalmology, Columbia University, USA; Riverside Research Institute, USA. We report the use of photoacoustic signals originating from an optically absorptive target as feedback for shaping the incident wavefront to increase optical energy density at the absorptive target delivered through a diffusive medium

CMC4 • 15:40

Phase-Space Imaging of Partially Coherent Beam Propagation Using a Spatial Light Modulator, Laura Waller¹, Guohai Situ¹, Jason $W. \ Fleischer^{l}; \ ^{l}Electrical \ Engineering, \ Princeton$ University, USA. We measure the phase-space of coherent and partially coherent light beams as they propagate. The 4D distributions are captured by scanning and Fourier-transforming an aperture created by a spatial light modulator (SLM).

FMB5 • 15:40

Developments for Future Atmospheric Composition Measurements Using Space-based Solar Occultation Fourier Transform Spectrometry, Kaley Walker^{1,2}, Stella Melo³, Gaetan Perron⁴, Louis Moreau⁴; ¹Physics, University of Toronto, Canada; ²Chemistry, University of Waterloo, Canada; ³Canadian Space Agency, Canada; ⁴ABB-Bomem, Canada. This paper will discuss CSA-funded studies that have been undertaken in Canada to develop new satellite missions and instruments using solar occultation Fourier Transform spectrometry to build on heritage from the Atmospheric Chemistry Experiment.

16:00–16:30 Coffee Break/ Exhibits Open, Ballroom Foyer, Convention Level

2011 IC Program.indd 17 6/23/11 10:47:20 AM \bigoplus



Pier 3

Pier 9

Imaging Systems and Applications

Applied Industrial Optics: Spectroscopy, Imaging, & Metrology

Signal Recovery & Synthesis

These concurrent sessions are grouped across two pages. Please review both pages for complete session information.

16:30-18:30

IMD • Human Vision and Imaging Systems

Joyce Farrell; Stanford University, United States, Presider

16:30-18:30

AIMD • Healthcare and Pharma

Jess Ford; Weatherford Intl., United States, Presider

16:30-17:50

SMD • Optical Processing & Algorithms

Julia Sakamoto; University of Arizona, United States, Presider

IMD1 • 16:30 Invited

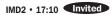
Learning the Mosaic: Unsupervised Identification of Sensor Spectral Types, David Brainard1; 1Univ. of Pennsylvania, USA. Accurate processing of color information requires knowledge of the spectral class of each light-sensitive receptor. Unsupervised learning algorithms can identify the class of individual sensors in a mosaic from the sensor responses to natural images.

AIMD1 • 16:30 Invited

Process Analytical Technology: Bringing Solutions to the Plant Floor, Katherine A. Bakeev¹; ¹CAMO Software Inc., USA. Process analytical technology using spectroscopic tools for real-time monitoring will be presented. PAT provides fuller process understanding and contributes to process control. Challenges in implementation of PAT in manufacturing will be discussed.

SMD1 • 16:30 Invited

Optical Signal Processing: Holography, Speckle and Algorithms, John Sheridan¹; ¹Univ. of Pennsylvania, USA. Modeling the propagation of light through free space and simple paraxial systems continue to be enduring, and practically important topics in optics. Is there anything new or interesting that remains to be said? Given the pervasive use of digital cameras and numerical algorithms, examples are given indicating that the answer is yes. Satisfactory modeling requires the interactions of the whole optical information processing system (optics, optoelectronics and software) be included.



18

Simulating Imaging Systems: Photons, Parts and People, ${\it Brian}$ Wandell¹; ¹Stanford Univ., USA. The interest in the spatial statistics of the signal encoded by the eye motivated us to assemble and distribute software for calculating the retinal irradiance and cone absorptions of scene radiance. We hope that this simulation will provide a more realistic approximation of the statistical properties encoded by the nervous system. The statistics of the retinal irradiance image is significantly different from the scene radiance, and the cone absorption properties add further complexity. By making it simple to account for optical and retinal factors, we hope to enable new experimentation and insights.

AIMD2 • 17:10 Invited

How To Measure The Size of Tumors: The RECIST Standard vs. Volumetrics, Zachary H. Levine¹; ¹Optical Technology Division, NIST, USA. Response Evaluation Criteria for Solid Tumours (RECIST) proposed 1D criteria for determining if 3D tumors are growing malignantly. Here, the error introduced is quantified using physical ellipsoids and fitting to clinical data on liver malignoma.

SMD2 • 17:10

Image Reconstruction from Nonuniform Samples in Spectral Domain Optical Coherence Tomography, Jun Ke¹, Rui Zhu¹, Edmund Y. Lam¹, ¹Electrical and Electronic Engineering, The University of Hong Kong, Hong Kong. We cast the signal reconstruction in spectral domain optical coherence tomography as a minimization problem with total variation regularization. A cross-sectional image in SD-OCT is estimated directly from non-uniformly spaced frequency samples.





 \bigoplus



Salon A

Pier 7/8

Pier 5

Salon C

Fourier Transform Spectroscopy

Hyperspectral Imaging and Sounding of the Environment

Joint AO / LS&C

Computational Optical Sensing and Imaging

These concurrent sessions are grouped across two pages. Please review both pages for complete session information.

16:30-18:30 FMC • Atmospheric **Science with Ground Based** Instrumentation

Luca Palchetti; Instituto di Fisica Applicata Nello Carra, Italy, Presider

FMC1 • 16:30 Invited

NDACC IRWG: Evolution of Ground-Based Global Trace Gas Infrared Remote Sensing, James W. Hannigan¹; ¹Atmospheric Chemistry Division, NCAR, USA. Review and current state of the global IRWG FTS atmospheric observa-

16:30-18:30 **HMC • Radiative Transfer**

Allen M. Larar; NASA Langley Research Center, United States, Presider

HMC1 • 16:30 Invited

Radiative Transfer Modeling for Hyperspec-

17:10-18:30 JMB • AO/LSC Joint Session: **Wavefront Control and Turbulence**

Matthew Britton; The Optical Sciences Company (tOSC), United States, Presider

JMB1 • 16:30 Withdrawn

16:30-18:10 **CMD** • Computational **Spectroscopy and Spectral Imaging**

David Brady; Duke University, United States, Presider

CMD1 • 16:30

Joint Segmentation and Reconstruction of Coded Aperture Hyperspectral Data, David S. Kittle¹, David J. Brady¹, Sudhakar Prasad⁴, Qiang Zhang², Robert Plemmons²; ¹ECE, Duke University, USA; 2Biostatistical Sciences, Wake Forest University, USA; 3Computer Science and Mathematics, Wake Forest University, USA; 4Physics and Astronomy, University of New Mexico, USA. This work presents experimental verification of a joint segmentation reconstruction algorithm on real data from a snapshot hyperspectral imager. Accurate spectra can be computed for any pixel location in the data cube.

CMD2 • 16:50

Information-Optimal Adaptive Feature-Specific Spectroscopy for Rapid Chemical Classifica-tion, Ivan Rodriguez¹, Peter A. Jansen¹, Dinesh Dinakarababu¹, Michael E. Gehm^{1,2}; ¹Electrical and Computer Engineering, University of Arizona, USA; ²College of Optical Science, University of Arizona, USA. An information-optimal version of Adaptive Feature-Specific Spectrometry (AFSS) is presented. The system achieves dramatically shorter time-to-classification than traditional architectures in low SNR scenarios.

CMD3 • 17:10

Adaptive, Feature-Specific Spectral Imaging Classifier, Matthew J. Dunlop¹, Peter A. Jansen¹, Michael E. Gehm^{1,2}; ¹Electrical and Computer Engineering, University of Arizona, USA; 2College of Optical Science, University of Arizona, USA. We describe our design for an adaptive, featurespecific spectral imaging classifier. The system utilizes adaptive spectral codes to spectrally classify multiple spectral locations in parallel.

tral Applications: Status and Validation of LBLRTM, Vivienne Payne¹, Jennifer Delamere¹, Eli Mlawer¹, Jean-Luc Moncet¹; ¹Atmospheric and Environmental Res. (AER), USA. LBLRTM, its associated spectroscopic databases and continua are subject to ongoing validation against measurements spanning submillimeter to visible wavelengths. Here we present examples of recent updates in the far- and mid-infrared.

satellite data, and model simulations, we study the NOy budget for this Arctic site.

HMC2 • 17:10

Water Vapor Continuum Results in the Far IR from the CAVIAR And RHUBC Field Measurement Campaigns, Paul Green¹, Ralph Beeby¹, Alan E. Last¹, Juliet C. Pickering¹, John E. Harries¹, Stuart Newman², David Turner³; SPAT Physics, Imperial College London, United Kingdom; 2UK Meteorological Office, United Kingdom; ³University of Wisconsin-Madison, USA. We report results from the second CAVIAR and first RHUBC field campaigns, comparing a derived water vapor continuum parametrisation in the far IR spectral region with those in the mid IR and the literature.

JMB2 • 17:10

Simulating Wide-Field Optical Wavefront Propagation through Single-Layer Turbulence, Stephen J. Weddell¹, Russell Y. Webb¹, Philip Bones¹; Electrical & Computer Engineering, University of Canterbury, New Zealand. Optical wavefront propagation over a wide field-of-view (FOV) was modeled on empirical data representing a single, dominant layer of atmospheric turbulence. We found the Taylor hypothesis is not appropriate for wide-field application.



The NOy budget above Eureka, Nunavut from ground-based FTIR measurements, space-based ACE-FTS measurements, and the CMAM-DAS, GEM-BACH, and SLIMCAT models, Rodica Lindenmaier¹, R. L. Batchelor² Kimberly Strong¹, S. Beagley³, R. Menard⁴, A. I. Jonsson¹, M. Neish¹, S. Chabrillat⁵, M. P. Chipperfield⁵, G. L. Manney^{7,8}, W. H. Daffer⁷, S. Polavarapu⁴, T. G. Shepherd¹, Peter F. Bernath⁹, Kaley Walker¹; ¹Physics, University of Toronto, Canada; ²Atmospheric Chemistry Division, NCAR, USA; ³Earth and Space Science and Engineering, York University, Canada; ⁴Atmospheric Science and Technology Directorate, Environment Canada, Canada; 5Belgium Institute for Space Aeronomy, Belgium; 'Institute for Atmospheric Science, School of Earth and Environment, University of Leads, United Kingdom; ⁷Jet Propulsion Laboratory, California Institute of Technology, USA; ⁸New Mexico Institute of Mining and Technology, USA; ⁹Chemistry, University of York, United Kingdom. Reactive nitrogen species, NOy, play an important role in stratospheric chemistry. Using a Bruker 125HR FTIR installed at Eureka, Nunavut, ACE-FTS



Pier 3

Pier 9

Imaging Systems and Applications

Applied Industrial Optics: Spectroscopy, Imaging, & Metrology

Signal Recovery & Synthesis

These concurrent sessions are grouped across two pages. Please review both pages for complete session information.

IMD • Human Vision and Imaging Systems—Continued

AIMD • Healthcare and Pharma—Continued

SMD • Optical Processing & Algorithms—Continued

SMD3 • 17:30

Three-dimensional Surface Recovery with a Regularized Multiframe Phase Shift Algorithm, Fuqin Deng¹, Edmund Y. Lam¹; ¹University of Hong Kong, Hong Kong, We develop a modified four-frame phase shift algorithm that incorporates a smoothness constraint. This is applied to a high-precision full-profile reconstruction and measurement for integrated circuit packages.

IMD3 • 17:50 Invited

Video Acuity: A Metric to Quantify the Effective Performance of Video Systems, Andrew Watson'; 'NASA Ames Res. Ctr., USA. There is a widely acknowledged need for metrics to quantify the performance of video systems.

AIMD3 • 17:50 Invited

Glucose and Other Measurements, Joe Chaiken¹¹³, Bin Deng², Jerry Goodisman¹, George Shaheen³, Rebecca Bussjager³; ¹Chemistry, Syracuse University, USA; ²Biomedical Engineering, Syracuse University, USA; ³600 East Genesee Street, LightTouch Medical, Inc., USA. Simultaneous measurement of elastic and inelastic remitted light from tissues being irradiated with a single near infrared laser wavelength can be used to calculate the plasma and red blood cell volumes of the included blood.



14	h
₹₹	7

NOTES

(



Salon A

Pier 7/8

Pier 5

Salon C

Fourier Transform Spectroscopy

Hyperspectral Imaging and Sounding of the Environment

Joint AO / LS&C

Computational Optical Sensing and Imaging

These concurrent sessions are grouped across two pages. Please review both pages for complete session information.

FMC • Atmospheric Science with Ground Based Instrumentation—Continued

FMC3 • 17:30

University of Wisconsin Calibration Performance Certification of Atmospheric Emitted Radiance Interferometer (AERI) Systems, Robert Knuteson¹, Joe Taylor¹, Fred Best¹, Henry Revercomb¹, Denny Hackel¹, Ray Garcia¹, ¹Space Science & Engineering Center, Uni. of Wisconsin-Madison, USA. The University of Wisconsin-Madison Space Science and Engineering Center (UW-SSEC) is certifying the calibration performance of a new generation of instruments for the measurement of the downwelling atmospheric infrared spectrum at the surface.

FMC4 • 17:50

The REFIR-PAD far-infrared Fourier transform spectroradiometer, Giovanni Bianchini¹, Luca Palchetti¹;¹Istituto di Fisica Applicata ¬Nello Carrara ¬ IFAC-CNR, Italy. The REFIR-PAD spectroradiometer is based on a misalignment-compensated Mach-Zehnder design with Ge-coated Mylar beamsplitters and uncooled pyroelectric detectors for broadband, room-temperature operation in the mid/far-infrared

FMC5 • 18:10

Ground-Based FTIR Spectrometer Observation of Nitrous Oxide And Its Validation Over Addis Ababa, Ethiopia, Samuel T. Kenea!; 'Physics, Addis Ababa University, Ethiopia. Since May 2009 high-resolution Fourier transform infrared (FTIR) solar absorption spectra are recorded at Addis Ababa, Ethiopia. The vertical distribution of nitrous oxide (N2O) was deduced from the spectra by the code PROFFIT (V9.5).

HMC • Radiative Transfer— Continued

HMC3 • 17:30

A Combined Atmospheric Radiative Transfer Model (CART) and Its Applications, Heli Weil; 'Key Laboratory of Atmospheric Composition and Optical Radiation, Anhui Institute of Optics and Fine Mechanics, the Chinese Academy of Sciences, China. A Combined Atmospheric Radiative Transfer model (CART) has been developed to rapidly calculate atmospheric spectral transmittance and background radiance. The algorithms and the applications of CART are presented in the paper.

HMC4 • 17:50

Satellite Retrieval of Percent Liquid Water in Tropical Clouds Between -20° and -38°C, David L. Mitchell', Robert P. d'Entremont?; ¹Atmospheric Sciences, Desert Research Institute, USA; ²Atmospheric and Environmental Research, Inc., USA. A method for estimating the fraction of liquid water using the 11 and 12 micron MODIS channels is described. The mean liquid fraction at -20°C was ~ 10%, strongly affecting cloud optical properties.

HMC5 • 18:10

Retrieving Atmospheric Profiles Data in the Presence of Clouds from Hyperspectral Remote Sensing Data, Xu Liu¹, Allen M. Larar¹, Daniel Zhou¹, Susan Kizer¹, Wan Wu¹, Christopher Barnet³, Murty G. Divakarla³, Guang Guo², William Blackwell³, William L. Smith⁴, Ping Yang⁵, Degui Gu⁰; ¹NASA Langley Research Center, USA; ²NOAA Center for Satellite Applications, USA; ³MIT Lincoln Laboratory, USA; ⁴Hampton University, USA; ³Texas A&M University, USA; °Northrop Grumman Aerospace Systems, USA. Different methods for retrieving atmospheric profiles in the present colouds will be described. We will present results from the JPSS cloud-clearing algorithm and NASA Langley cloud retrieval algorithm.

JMB • AO/LSC Joint Session: Wavefront Control and Turbulence—Continued

JMB3 • 17:30

Grid Size Optimization for Atmospheric Turbulence Phase Screen Simulations, Ropashree M b¹, Vyas Akondi¹², Raghavendra Prasad Budihala¹; ¹Laser Lab, CREST, Indian Institute of Astrophysics, Indian Institute of Science, India. Atmospheric phase screens are used for numerical evaluation of large telescope systems. In this paper, we optimized the grid size of the simulated phase screens in terms of the error in the structure function assuming a Kolmogorov turbulence model.

JMB4 • 17:50

Beam Wavefront Control of TIL for ICF Application, Wanjun Dai'; 'Research Center of Laser Fusion, China Academy of Engineering Physics, CAEP, China. A novel scheme to correct aberration of each beam from the front-end to target point in TIL is presented.

JMB5 • 18:10

Towards Low Cost Turbulence Generator for AO Testing: Utility, control and stability, M. B. Roopashree!, Akondi Vyas!2, S. Amritha Krishnan³, R. Sri Ram³, S. Siva Shankar Sai³, B. Raghavendra Prasad¹; ¹Indian Institute of Astrophysics, Karnataka, India; ¹Indian Institute of Science, Karnataka, India; ¹Sri Sathya Sai Institute of Higher Learning, Andhra Pradesh, India. We demonstrate and characterize an effective, statistically repeatable atmospheric turbulence generator with the aim of testing a 2m class telescope adaptive optics system in a cost effective manner.


CMD • Computational Spectroscopy and Spectral Imaging—Continued

CMD4 • 17:30

Optimization of Spectrally Coded Mask for Multi-modal Plenoptic Camera, Kathrin Berkner¹, Sapna Shroff; ¹Ricoh Innovations, Inc., USA. We introduce a framework to optimize the layout of a spectral filter mask inserted into the aperture of a plenoptic camera. The optimization merit function evaluates spectral crosstalk at the sensor caused by lens aberrations.

CMD5 • 17:50

Defocus-invariant Blur by Using Spectrum Coding, Stan Szapiel', Catherine Greenhalgh'; Paytheon ELCAN Optical Technology, Canada. Defocus-invariant blur is obtained by specifying chromatic focal shift vs wavelength dependence which provides the best match to the spectral response of an electronic imaging system. Impact on thermal IR and fluorescence imaging is discussed.



2011 IC Program.indd 21 6/23/11 10:47:21 AM

Imaging and Applied Optics: OSA Optics & Photonics Congress • July 10–14, 2011





Application of Lasers for Sensing & Free Space Communication

Pier 2

Imaging Systems and Applications

Pier 3

Applied Industrial Optics: Spectroscopy, Imaging, & Metrology

These concurrent sessions are grouped across two pages. Please review both pages for complete session information.

08:00-10:00

LTuA • Information Assurance in Quantum Communications I

David Hughes; Air Force Research Lab, United States, Presider

08:00-10:00

ITuA • Coded Optical Imaging

Gisele Bennett; Georgia Tech, United States, Presider

08:40-09:20 AITuA • LIBS

Arel Weisberg; Energy Research Co., United States, Presider

LTuA1 • 08:00 Invited

Addressing Security Issues in Quantum Key Distribution using Seed Keys and Entangled Sources, Greg Kanter¹, Yu-Ping Huang², Prem Kumar²; 'NuCrypt LLC, USA; ²Center for Photonic Communication and Computing, Northwestern University, USA. After years of analysis, security issues still remain in theory and practice of traditional quantum key distribution. A modified method offers alternate analysis paths and fewer hacking points. We consider entangled sources in this method.

ITuA1 • 08:00 Invited

Recent Advances in Diffraction and Geometry Related Super Resolution Approaches, Zeev Zalevsky¹, Ohad Fixler¹, Aviram Gur¹, Dror Fixler¹, Vicente Micô², Javier Garcia²; ¹School of engineering. Bar-Ilan Univ., Israel; ²Departamento de Óptica, Univ. Valencia, Spain. In this paper we present two recently developed approaches while one is aiming to overcome diffraction limitation and the other the geometrical bounds while using a unified spatial light modulator (SLM) based configuration.

AlTuA1 • 08:00 Withdrawn

LTuA2 • 08:40 Invited

Novel Protocols for Free-Space Quantum Key Distribution, *Ulvi Yurtsever'*; *'MathSense Analytics, USA*. We discuss alternative technologies to the decoy-state protocol based on the use of entangled light randomly mixed with weak laser pulses.

ITuA2 • 08:40 Invited

What Would You Do With Precision in Optics If You Had It?, Edward Dowski¹; ¹Ascentia Imaging, Inc, USA. With increasing precision a number of important changes in imaging could become possible and practical, such as new configurations, separating design from manufacture and seamless merging of optics and electronics.

AlTuA2 • 08:40 Invited

Laser-Induced Breakdown Spectroscopy (LIBS) for On-line Control in Mining Industry, Michael Gaft¹; ¹Laser Distance Spectrometry, Israel. We manufacture industrial on-line analyzers based on LIBS. The main installations are: (a) phosphate industry in USA and Russia; (b) metallurgical plant in Russia; (c) successful test for ash analysis of coal in South Africa.



LTuA3 • 09:20 Invited

22

Stochastic Electromagnetic Beams for Sensing and Free-Space Communications, Olga Korotkova¹; ¹University of Miami, USA. Stochastic and vectorial (electromagnetic) nature of the optical beams can improve communication links and can be effectively used for sensing of objects when the propagation channels involve atmospheric turbulence.

ITuA3 • 09:20

Spatially Selective Mask for Single Pixel Video Rate Imaging, Orges Furxhi¹, Eddie Jacobs¹; ¹Electrical and Computer Engineering, University of Memphis, USA. We present a spatially selective mask that is used with a single pixel detector to reconstruct images in real-time. Reconstructed image sizes are variable; the mask works in multiple electromagnetic regimes. Experimental results are shown.



Salon A

Pier 7/8

Pier 5

Salon C

Fourier Transform Spectroscopy

Hyperspectral Imaging and Sounding of the Environment

Joint AO / SRS

Computational Optical Sensing and Imaging

These concurrent sessions are grouped across two pages. Please review both pages for complete session information.

08:00-10:00 FTuA • Astronomy and **Planetary Science**

David Naylor; University of Lethbridge, Canada, Presider

08:00-10:00 HTuA • Merged Imager and Sounder

Elisabeth Weisz: University of Wisconsin-Madison, United States, Presider

08:00-10:00 JTuA • Joint AO/SRS **Session I: Atmospheric Turbulence; Adaptive Optics** Systems; Image Analysis

Christy Fernandez Cull; MIT Lincoln Lab, United States, Presider

08:20-10:00 CTuA • Imaging with Scattering and Aberrations

Jason W. Fleischer; Princeton University, United States, Presider

FTuA1 • 08:00 Invited

Measurements at NIST in Support of the Search for Exoplanets, Gillian Nave¹; ¹National Institute of Standards and Technology, USA. I shall summarize work at NIST to measure reference spectra for the detection of exoplanets using Fourier transform spectroscopy.

HTuA1 • 08:00 Invited

Merging High Spectral Resolution Sounder Data with High Spatial Resolution Imager Data To Infer Global Cloud Cover Properties, W. Paul Menzel¹, Elisabeth Weisz¹, Eva Borbas¹; ¹Space Science and Engineering Ctr., Univ. of Wisconsin-Madison, USA. AIRS cloud top pressure (CTP) determinations are regressed against AIRS measurements convolved to MODIS spectral response functions; that regression is applied to MODIS measurements. Resulting CTPs are compared to CALIPSO and CloudSat measurements.

JTuA1 • 08:00 Invited

Optical Turbulence Profiling and Applications for Astronomy, Richard W. Wilson¹, Timothy Butterley1, James Osborn1, Harry Shepherd1; 1Physics, Durham University, United Kingdom. Recovery of the vertical profile of atmospheric turbulence strength from optical crossed-beam measurements is reviewed with particular reference to the effects of deviations from the commonly assumed Kolmogorov turbulence spectrum.

CTuA1 • 08:20 Invited

Imaging Through Turbid Media Using Phase **Conjugation,** Ye Pu, Chia-Lung Hsieh, Rachel Grange, Xin Yang, Demetri Psaltis; Ecole Polytechnique Federale de Lausanne (EPFL), Switzerland. We describe how second harmonic nanoparticles inserted deep inside tissues can be used as beacons to enable the formation of a phase conjugate wavefront that propagates through the scattering tissue and comes to a sharp focus inside. We show how the optical memory effect can be used to scan the phase conjugate beam in 3D inside the tissue and obtain an image

FTuA2 • 08:40

The Mars Atmosphere Trace Molecule Occul**tation Spectrometer,** Geoffrey C. Toon¹, Paul O. Wennberg², Victoria Hipkin³, James Drummond⁴; ¹Jet Propulsion Laboratory, USA; ²California Institute of Technology, USA; 3Canadian Space Agency, Canada; ⁴Dalhousie University, Canada. The Mars Atmosphere Trace Molecule Occultation Spectrometer (MATMOS) FTS is described, with emphasis on the data acquisition and on-board data processing.

HTuA2 • 08:40

Combining AIRS and MODIS: High Resolution Radiances and Atmospheric Profiles in the Presence of Different Cloud Types, Mathias Schreier^{1,2}, Brian Kahn¹, Steve Ou², Qing Yue¹, Johannes Karlsson¹, Shaima Nasiri³; ¹Jet Propulsion Lab, USA; ²Joint Institute for Regional Earth System Science and Engineering, UCLA, USA; ³Department of Atmospheric Sciences, Texas A&M University, USA. We use a combination of AIRS and MODIS to analyze atmospheric profiles and high-resolution infrared spectra for different cloud types. By using simulated spectra we can test the influence of parameters on the highresolution spectra.

JTuA2 • 08:40

Wide Field Adaptive Optics Microscopy Us-

FTuA3 • 09:00

The Canadian contribution to the MATMOS

ing Both Closed Loop Correction and Image Sharpness Optimization, Gordon D. Love¹, Cyril Bourgenot¹, Christopher D. Saunter¹, John M. Girkin¹; ¹Dept. of Physics, Durham University, United Kingdom. We report on results from a wide field microscope fitted with adaptive optics. We describe results based on both image optimization (wavefront sensorless adaptive optics) and full closed loop correction.

instrument, Louis Moreau¹, James Veilleux¹, Fortin Serge¹, Phillippe Bérubé¹, Marc-André Soucy¹; ¹ABB Bomem, Canada. MATMOS is a solaroccultation FTS part of the Exomars mission. It will measure the transmittance of the Martian atmosphere to characterize its chemical composition. We present an overview of the Canadian hardware contribution to MATMOS.

Improved Soundings Using Collocated Im-

ager and Sounder Data From MetOp-A, Eric Maddy^{1,2}, Tom King^{1,2}, Haibing Sun^{1,2}, Antonia Gambacorta^{1,2}, Walter Wolf, Christopher Barnet²,

Andrew Heidinger², Mitchell D. Goldberg², Kexin

Zhang^{1,2}, Chen Zhang^{1,2}, ¹Dell, Inc, USA; ²NOAA/ NESDIS/STAR, USA. We present an analysis

of the uncertainties in a candidate operational MetOp-A IASI/AVHRR/AMSU cloud-clearing

and geophysical state retrieval system. Strategies

for improving the system will also be described.

JTuA3 • 09:00

Exact Theory of Adaptive Optics Speckle and its Applications, Natalia Yaitskova¹, Szymon Gladysz², Rao Gudimetla³; ¹European Organisation for Astronomical Research in the Southern Hemisphere, Germany; ²Technion - Israel Institute of Technology, Israel; ³Air Force Research Laboratory, USA. We derive the first order statistical moments of intensity of AO corrected images. We demonstrate that applicability of one or another distribution law depends not only on the level of correction, but also on the observation point in the focal plane

CTuA2 • 09:00

Backscattering Scanning Fluorescence Micros**copy**, Donald B. Conkey¹, Antonio Caravaca¹, Rafael Piestun¹; ¹Electrical, Computer, and Energy, University of Colorado at Boulder, USA. We present a microscopy technique in which a scattering optical element is used for scanning and resolution enhancement. The measured backscattering matrix is used to scan light with a twofold improvement in system resolution

FTuA4 • 09:20

Six-fold Spectral Resolution Boosting with an Interferometer upon the Mt. Palomar Nearinfrared Spectrograph, David J. Erskine¹, Jerry Edelstein², Philip S. Muirhead³, Kevin R. Covey³, James P. Lloyd³, Matthew W. Muterspaugh⁴; ¹Lawrence Livermore Nat. Lab., USA; ²Space Sciences Lab., Univ. of California, USA; 3Astronomy, Cornell University, USA; 4Research Sponsored Programs, Tennesee State Univ., USA. An interferometric method for increasing a dispersive spectrograph's resolution by large factors beyond classical limits at full simultaneous bandwidth is demonstrated on Mt. Palomar Triplespec near-infrared spectrograph. A 6-fold boost is achieved.

HTuA4 • 09:20

HTuA3 • 09:00

Relationships Between Cloud Thermodynamic Phase, Temperature, and Height from AIRS and CALIPSO, Shaima Nasiri1, Hongchun Jin1, Brian Kahn², Mathias Schreier²; ¹Atmospheric Sciences, Texas A&M University, USA; ²Jet Propulsion Laboratory, USA. Hyperspectral infrared observations from AIRS are used to determine cloud thermodynamic phase. These phase retrievals are compared with co-located CALIPSO lidar products to investigate relationships between cloud phase, height, and temperature.

JTuA4 • 09:20

Cumulative Wavefront Reconstructor for Single Conjugate Adaptive Optics, Mariya Zhariy¹; ¹IndMath, JKU Linz, Austria. We present a wavefront reconstructor for the Shack-Hartmann wavefront sensor with linear complexity. This algorithm allows for a simple adaptation to the aperture geometry. We derive theoretical performance estimates and verify them numerically.

CTuA3 • 09:20

PSF Engineering to Reduce the Impact of Depth-Induced Aberrations on Wide-field Microscopy Imaging, Shuai Yuan¹, Chrysanthe Preza¹; ¹Electrical and Computer Engineering, The University of Memphis, USA. We evaluated different phase mask designs for PSF engineering using wavefront encoding, to reduce the impact of depth-induced aberrations, due to refractive index mismatch, on 3D computational wide-field

microscopy imaging with high NA lenses.

Imaging and Applied Optics: OSA Optics & Photonics Congress • July 10–14, 2011

 \bigoplus

24



Pier 4

Pier 2

Pier 3

Application of Lasers for Sensing & Free Space Communication

Imaging Systems and Applications

Applied Industrial Optics: Spectroscopy, Imaging, & Metrology

These concurrent sessions are grouped across two pages. Please review both pages for complete session information.

LTuA • Information Assurance in Quantum Communications I—Continued

ITuA • Coded Optical Imaging—Continued

ITuA4 • 09:40

Code Aperture Agile Spectral Imaging (CAASI), Henry Arguello¹, Gonzalo Arce¹; ¹Electrical and Computer Engineering. University of Delaware, USA. This paper shows the mathematical framework for a new architecture, the Code Aperture Agile Spectral Imaging (CAASI), which extends the capabilities of the Code Aperture Spectral Imaging (CASSI) to allow multiple measurements.

10:00–10:30 Coffee Break/ Exhibits Open, Ballroom Foyer, Convention Level

NOTES

Imaging and Applied Optics: OSA Optics & Photonics Congress • July 10–14, 2011







Salon A

Pier 7/8

Pier 5

Salon C

Fourier Transform Spectroscopy

Hyperspectral Imaging and Sounding of the Environment

Joint AO / SRS

Computational Optical Sensing and Imaging

These concurrent sessions are grouped across two pages. Please review both pages for complete session information.

FTuA • Astronomy and Planetary Science—Continued

HTuA • Merged Imager and Sounder—Continued

JTuA • Joint AO/SRS Session I: Atmospheric Turbulence; Adaptive Optics Systems; Image Analysis— Continued

CTuA • Imaging with Scattering and Aberrations—Continued

FTuA5 • 09:40

Pre-Commissioning Status of FTS-2, the SCU-BA-2 Imaging Fourier Transform Spectrometer, Brad Gom¹, David A. Naylor¹, Coskun Oba¹; ¹Physics, University of Lethbridge, Canada. We present the installation and pre-commissioning status of FTS-2, the imaging Fourier transform spectrometer for use with SCUBA-2 at the James Clerk Maxwell Telescope, and discuss synergies with the HERSCHEL\SPIRE and SPICA\SAFARI

HTuA5 • 09:40

Sensitivity of Monthly Cloud Statistics to Space and Time Considerations, Nadia Smith¹, W. Paul Menze¹, Elisabeth Weisz¹, Bryan Baum¹; ¹Space Science and Engineering Center, University of Wisconsin-Madison, USA. A monthly mean is calculated for MODIS high cloud top pressures (CTP≥440 hPa) at 1.0 degree spatial grid. Results indicate sensitivity to sample size, a function of both time and space. Three threshold methods are compared.

JTuA5 • 09:40

Correct Normalization Of Scintillation Autocovariance for Generalized SCIDAR: Theory and Application, Remy Avila^{1,2}; ¹Centro de Física Aplicada y Tecnología Avanzada, Universidad Nacional Autonoma de Mexico, Mexico; ²Centro de Radioastronomía y Astrofísica, Universidad Nacional Autonoma de Mexico, Mexico. I present the theory for the correct normalization of scintillation autocovariance for the generalized SCIDAR and the application to turbulence profile measurements at San Pedro Martir Astronomical Observatory.

CTuA4 • 09:40

Mitigation of Optical Aberrations Using Binary-Amplitude Masks and Digital Image Processing, Gonzalo Muyo¹, Tom Vettenburg¹, Andy R. Harvey¹; ¹Electrical Engineering, Heriot-Watt University, United Kingdom. We report the design of binary-amplitude masks that in conjunction with digital restoration enable mitigation of optical aberrations. Essentially, the design process aims to reduce destructive interferences in the optical transfer function.

10:00–10:30 Coffee Break/ Exhibits Open, Ballroom Foyer, Convention Level

NOTES





Imaging and Applied Optics: OSA Optics & Photonics Congress • July 10–14, 2011



Application of Lasers for Sensing & Free Space Communication

Salon B

Joint IS / AIO

Salon A

Fourier Transform Spectroscopy

These concurrent sessions are grouped across two pages. Please review both pages for complete session information.

JTuB • Joint AIO/IS/LS&C Poster Session

High Speed 2D Optic Image Measurement System, Lu Zongq-

ing¹, Jun Cheng¹, Liao Qingmin²; ¹Shenzhen Institutes of Advanced Technology, Chinese Academy of Sciences, China; ²The Graduate

School at Shenzhen, Tsinghua University, China. Objectives of the project are to develop a high speed 2D optic image measurement

system. we have to meet three problems: very short exposure

time, fast marks matching and fast image nonlinear filtering, lens

10:30-12:10

LTuB • Network Technologies

Juan Juarez; John Hopkins, United States, Presider

LTuB1 • 10:30 Invited

Diversity Rateless Round Robin for Networked FSO Communications, Roger A. Hammons¹, Frederic Davidson¹; ¹APL, John Hopkins University, USA. In this paper, we show how the Rateless Round Robin protocol can be applied in a free space optical communications network. We discuss explicit code designs for the Rateless Round Robin packet-level coding and show how the Rateless Round Robin can be extended to make integrated use of diversity to further enhance performance.

JTuB2

10:30-12:30

Description and Performance of Crystal EveCam II Radiographic Camera for Use in Shock Physics Experiments, David Partouche Sebban¹, Isabelle Abraham¹, Carole Missault¹; ¹CEA, DAM, DIF, France. We have developed a new radiographic camera (called CrystalEyeCam II) for use in shock physics experiments. The camera includes a scintillator constructed using a specific (patented) technique of assembling monolithic scintillating crystals.

JTuB3 • Withdrawn

deformation correction.

JTuB4 • Withdrawn

JTuB5

FDTD Opto-Electrical Methodology Applied to CMOS Image Sensor: from QE to White Light, Flavien Hirigoyen¹, Axel Croche-rie¹, Pierre Boulenc², Jérôme Vaillant³, Didier Hérault¹, Clément Tavernier2; 1TRD/TLM Imagers, STMicroelectronics, France; 2TRD/STD, STMicroelectronics, France; ³Imaging Division, STMicroelectronics, France. We propose in this paper to demonstrate the advances of our 3D FDTD-based optical methodologies applied to CMOS image sensors. Diffraction and carriers diffusions are rigorously described to extract final white light illumination performance.

Image Quality Estimate of a Head Mounted Display for Low Vision Aids, Jean-Francois Lavigne¹, Fabien Claveau¹, Stephane Melancon¹, François Lagacé¹, Mélanie Leclerc¹, Donald Prevost¹; ¹Institut national d'optique, Canada. The image quality of a HMD apparatus composed of a camera, a data processing chain, a display and a reimaging optical element is evaluated. Its most problematic components are identified for further improvement.

Color Spaces Analysis of Photoelasticity Images of Plastics Thin Films, Alejandro Restrepo¹, Francisco Lopez¹; ¹ITM, Colombia. This paper presents preliminary studies of RGB and HSV color spaces analysis for polarized light images of plastic films under tensile deformation. The results obtained show a tool for differentiating phenomena of deformation analyzing plastics.

Propagation of Radial Gaussian-Schell Model Beam Array in Non-Kolmogorov Turbulence, Hua Tang¹, Baolin Ou¹, Bin Luo², Hong Guo², Anhong Dang²; ¹School of Electronics and Information Engineering, Beihang University, China; CREAM Group, State Key Laboratory of Advanced Optical Communication Systems and Networks and Institute of Quantum lectronics, School of Electronics Engineering and Computer Science, Peking University, China. The propagation spreading of improved radial Gaussian-Schell model beam array in non-Kolmogorov turbulence is investigated. Influences of ring radius and generalized exponent are studied. An optimum ring radius is suggested.

Spreading of Linear Gaussian Beam Array in Non-Kolmogorov Turbulence, Hua Tang¹, Baolin Ou¹, Bin Luo², Hong Guo², Anhong Dang²; ¹School of Electronics and Information Engineering, Beihang University, China; ²CREAM Group, State Key Laboratory of Advanced Optical Communication Systems and Networks and Institute of Quantum Electronics, School of Electronics Engineering and Computer Science, Peking University, China. Spreading of linear Gaussian beam array is analyzed, and optimum separation distance is proposed, which decreases with the increase of beam number. The optimizing effect is proved existed within certain travelling distance.

10:30-12:10

FTuB • IFTS in Astronomy

Jean-Pierre Maillard; Institut d'Astrophysique de Paris, France, Presider

FTuB1 • 10:30 Invited

In-orbit Performance of the Imaging Fourier Transform Spectrometer of the Herschel Space Observatory, $David\,A.\,Naylor^{l;\,l}on$ behalf ot the SPIRE team, Univ. of Lethbridge, Canada. The imaging spectroscopic capability of the SPIRE instrument onboard ESA's Herschel mission is provided by an imaging FTS. Results from the in-orbit performance of SPIRE are presented and conformance with its design specifications is reviewed.

FTuB2 • 11:10 Invited

SITELLE, a wide-field Imaging FTS at the CFH Telescope, Frédéric Grandmont¹, Laurent Drissen², Simon Thibault²; ¹Remote Sensing, ABB, Canada; ²Physique, Université Laval, Canada. This paper gives an overview of SITELLE, one of the three instruments planned for CFHT in the 2013-2020 era. SITELLE is a UV-VIS-NIR $\,$ wide-field imaging Fourier transform spectrometer optimized for astronomical observations of extended objects.

FTuB3 • 11:50

Retrieving a High Resolution Spectrum from a Moving Target in an Imaging FTS for Astronomy, Ahmed Mahgoub¹, Thanh Nguyen², Raphael Desbiens³, Andre Zaccarin⁴; ¹Electrical, Laval university, Canada; ²Electrical, Laval university, Canada; ³ABB Bomem, Canada; ⁴Electrical, Laval university, Canada. Motion estimation is used to align the frames resulting from an imaging FTS for astronomy scanning a moving target. An off-axis correction algorithm is then applied on the resulted spectrum to correct for the non uniform off-axis distortion.

12:30-14:00 Lunch (On Your Own)

LTuB2 • Withdrawn Invited



LTuB3 • 11:50

26

Customized Bit Error Rate (cBERT) Tester for Characterizing Frequent Fade Communications Channels, James L. Riggins¹, Joseph E. Sluz1, Juan C. Juarez1, David W. Young1; 1Johns Hopkins University Applied Physics Laboratory, USA. Posited, a custom BERT (cBERT) that provides stats for faded channels. The cBERT has BER $\,$ and histogram statistics to measure error distributions, thru-put, and packet error rates for network protocol design. Results of a 10Gb FSO test covered.

12:30-14:00 Lunch (On Your Own)

2011 IC Program.indd 26 6/23/11 10:47:22 AM \bigoplus

Imaging and Applied Optics: OSA Optics & Photonics Congress • July 10–14, 2011





 \bigoplus



Pier 7/8

Hyperspectral Imaging and Sounding of the Environment

Pier 5

Adaptive Optics: Methods, Analysis and Applications

Salon C

Computational Optical Sensing and Imaging

These concurrent sessions are grouped across two pages. Please review both pages for complete session information.

10:30-12:30 HTuB • MODIS

HTuB2 • 11:10

HTuB3 • 11:30

HTuB4 • 11:50

cirrus over-screening regions.

Mitchell Goldberg; NOAA\NESDIS, United States, Presider

HTuB1 • 10:30 Invited

MODIS Cloud Optical Property Retrieval Uncertainties Derived from Pixel-Level Radiometric Error Estimates, Steven Platnick¹, Xiaoxiong Xiong¹, Galina Wind²; ¹NASA/GSPC, USA; ²SSAI, USA. MODIS retrievals of cloud optical properties employ a well-known VNIR/SWIR solar reflectance technique. We evaluate the retrieval uncertainty to pixel-level (scene-dependent) radiometric error estimates as well as other tractable error sources.

The Next Generation of Ice Cloud Bulk Scattering/Absorption

Models at Visible through Infrared Wavelengths, Bryan A. Baum¹,

Ping Yang², Andrew J. Heymsfield³; ¹Space Science and Engineering

Center, University of Wisconsin-Madison, USA; ²Department of

Atmospheric Science, Texas A&M University, USA; ³National Center for Atmospheric Research, USA. Recent improvements are detailed

regarding the development of ice cloud bulk scattering models based

on a comprehensive set of microphysical in situ measurements and a

set of modeled ice particles used for light scattering calculations.

An Assessment of Differences Between Cloud Effective Particle

Radius Retrievals for Marine Water Clouds from Three MODIS

Spectral Bands, Zhibo Zhang¹, Steven Platnick²; ¹GEST, University

of Maryland, USA; 2GSFC, NASA, USA. MODIS provides three

separate retrievals of cloud particle effective radii (re). In this

study, differences among the three re retrievals for maritime water

clouds (designated as re,1.6 re,2.1 and re,3.7) were systematically

Regaining MODIS Aerosol Retrievals for Excessive Thin Cirrus

Screening Cases over Water Vapor Deficit Regions, Jingfeng

Huang^{1,2}, Christina N. Hsu², Si-Chee Tsay², Myeong-Jae Jeong³, Richard A. Hansell^{4,2}; ¹Goddard Earth Sciences and Technology

Center, University of Maryland Baltimore County, USA; 2Goddard

Space Flight Center, National Aeronautics and Space Administra-

tion, USA; 3Department of Atmospheric & Environmental Sci-

ences, Gangneung-Wonju National University, Democratic People's

Republic of Korea; *Earth System Sciences Interdisciplinary Center, University of Maryland Baltimore County, USA. A joint use of the reflectance ratio between 1.38µm and 0.66µm (RR1.38/0.66) and the brightness temperature difference between 11µm and 12µm (BTD11-12) are discussed to regain aerosol retrieval over thin

10:50-12:30

ATuA • Wavefront Sensing

Technology, Israel, Presider

Erez Ribak; Technion Israel Inst. of

ATuA1 • 10:50
Evaluation of the Performance of Centroiding Algorithms with Varying Spot Size: Case of WFS Calibration for the TMT NFIRAOS, Vyas Akondi^{1,2}, Brent Ellerbroek³, Roopashree M.b⁴, David R. Andersen⁴, Raghavendra Prasad Budihalai⁴, ¹Laser Lab, CREST, Indian Institute of Astrophysics, India; ³Department of Physics, Indian Institute of Science, India; ³Thirty Meter Telescope, USA; ⁴NRC-HIA, Canada. In this AO system, a low-bandwidth truth wavefront sensor detects biases in the laser-guide-star-based wavefront measurement, arising from uncertainties in the sodium layer profile. Here, the performance of centroiding algorithms was compared.

ATuA2 • 11:10

Impact of Under-Sampling on Centroiding Methods for Wavefront Sensing on Extended Guide Sources, Damien Gratadour', Eric Gendron', Gérard Rousset'; 'Université Paris Diderot / LESIA Observatoire de Paris, France. We study the impact of undersampling on various centroiding methods for wavefront sensing on an elongated spot. Because of its robustness against model errors, correlation appears to be the best option for extreme elongations.

ATuA3 • 11:30

Measuring the Stroke Performance of a Ferrofluid Based Deformable Mirror by Fourier Transforms of Shack-Hartmann Spot Patterns, Denis Brousseau¹, Ermanno F. Borra¹, Simon Thibault¹; ¹Universite Laval, Canada. We describe how we measured large actuator strokes, produced by a magnetic liquid deformable mirror, by Fourier demodulation of the Shack-Hartmann spot images using basic MATLAB* commands.

ATuA4 • 11:50

Multi-Dither Shack Hartmann Sensor for Large Telescopes: A Numerical Performance Evaluation, Vyas Akondi^{1,2}, Roopashree M.b¹, Raghavendra Prasad Budihala¹; ¹Laser Lab, CREST, Indian Institute of Astrophysics, India; ²Department of Physics, Indian Institute of Science, India. Wavefront reconstruction accuracy strongly depends on the way the wavefront distortion points match the wavefront sensing locations. A multi-dither sensor largely improves the wavefront reconstruction accuracy in large telescope AO systems.

10:30-12:30

CTUB • PSF Engineering and Pupil Encoding Michael Stenner, MITRE Corporation, United States, Presider

CTuB1 • 10:30

Phase Transfer Function of Sampled Imaging Systems, Vikrant R. Bhakta', Manjunath Somayaji', Marc P. Christensen'; 'EE, Southern Methodist University, USA. We analyze the effects of aliasing and sampling phase on the PTF of sampled imaging systems. We present an image-based PTF estimation method and propose through-focus PTF as a tool for characterizing wavefront coding imagers.

CTuB2 • 10:50

Phase Mask Fabrication for Pupil Encoding in Computational Optical Imaging, Sean Quirin¹, Ginni Grover¹, Rafael Piestun¹; ¹Department of Electrical, Computer, and Energy Engineering, University of Colorado, Boulder, USA. Phase masks are used in computational optical imaging for pupil encoding and point spread function (PSF) engineering. Continuous surface relief masks are fabricated by maskless lithography and demonstrated in doublehelix PSF systems.

CTuB3 • 11:10

Frequency Content of the Double-Helix PSF for 3D Microscopy in the Presence of Spherical Aberration, Sreya Ghosh¹, Chrysanthe Preza¹, ¹Electrical and Computer Engineering. The University of Memphis, USA. We examine the Fourier content of the double helix point-spread function (DH-PSF) by computing the DH optical transfer function (OTF). DH-OTFs are compared to OTFs of conventional fluorescence microscopy in the presence of spherical aberration.

CTuB4 • 11:30

Weighted Average Auxiliary System for Parallel Optics, Iftach Klapp¹, David Mendlovic¹; ¹Physical Electronics, Tel Aviv University, Israel. Space variant image restoration is often limited by the matrix condition of the optical system. We introduce a new approach to improve matrix condition, by designing a "Rim-ring" phase mask for parallel optics.

CTuB5 • 11:50

Full-Resolution Light-Field Single-Shot Acquisition with Spatial Encoding, Ryoichi Horisaki¹, Jun Tanida¹; ¹Osaka University, Japan. We show a method for single-shot acquisition of spatially and angularly full-resolution light-field with spatially coded point spread functions. The system was demonstrated by numerical experiments.

HTuB5 • 12:10 ATuA5 •

Cirrus Retrievals with the MODIS 1.38 μm Channel: Algorithm, Uncertainties, and Evaluation, Kerry Meyer $^{1.2}$, Steven Platnick 2 1 GEST/UMBC, USA, 2 NASA/GSFC, USA. Ice cloud optical thickness retrievals using the 1.38 μm MODIS channel will be discussed. Retrieval components and results are evaluated with the MODIS cloud product, as well as with CALIPSO.

ATuA5 • 12:10

Automated ROI Selection and Calibration of a Microlens Array Using A MEMS CDM, Roopashree M b¹, Vyas Akondi¹², Raghavendra Prasad Budihala¹; ¹Laser Lab, CREST, Indian Institute of Astrophysics, India; ¹Department of Physics, Indian Institute of Science, India. A method of automated selection of region of interest for sensing using a microlens array by imposing Zernikes on a 140 actuator deformable mirror is presented. The positional sensitivity and optimal noise removal techniques are investigated.

CTuB6 • 12:10

Field-of-View Extension Using Code-Division-Multiple-Access Technique: Numerical Analysis, Zahra Kavehvash², Khashayar Mehrany², Saeed Bagheri¹; ¹IBM T J Watson Research Center, USA; ²Sharif University of Technology, Islamic Republic of Iran. We discuss the use of code-division-multiple-access technique for enhancing the field-of-view in 3D imaging and display. This approach is numerically analyzed and simulations show measurable improvements in the quality of final 3D image.

27

12:30–14:00 Lunch (On Your Own)

Imaging and Applied Optics: OSA Optics & Photonics Congress • July 10–14, 2011

2011 IC Program.indd 27 6/23/11 10:47:22 AM





Pier 4

Application of Lasers for Sensing & Free Space Communication

Pier 3

Applied Industrial Optics: Spectroscopy, Imaging, & Metrology

Salon A

Fourier Transform Spectroscopy

These concurrent sessions are grouped across two pages. Please review both pages for complete session information.

14:00-16:20

LTuC • Information Assurance in Quantum **Communications II**

David Hughes; Air Force Research Labs, United States, Presider

14:00-16:00 AITuB • Optical Metrology

Sean Christian; Optrology, Inc., United States, Presider

14:00-16:00

FTuC • IFTS in Atmospheric Research and **Air Quality Control**

Akihiko Kuze; Japan Aerosapce Exploration Agency, Japan, Presider

LTuC1 • 14:00 Invited

Authentication of Quantum Messages, *Patrick Hayden*^{1,2}, *Debbie Leung*^{1,3}, *Dominic Mayers*³; ¹*McGill University, Canada*; ²*University* of Waterloo, Canada; 3Caltech, USA. We show that the protocolin is universal composably secure, and most of the required key can be reused with universal composable security.

AITuB1 • 14:00 Invited

Optical Current Sensing, Paul Duncan¹; ¹8544 Electric Ave, USA. Abstract Not Available

FTuC1 • 14:00 Invited

PREMIER - A Candidate ESA Mission For UTLS Research, Johannes Orphal¹; ¹Karlsruhe Institute of Technology (KIT), Germany. PREMIER is one of three candidate ESA Earth Explorer mission concepts currently undergoing feasibility studies and related science activities. The objective of the mission is to make global high resolution observations of mid / upper tropospheric and lower stratospheric composition.

LTuC2 • 14:40 Invited

Defeating Eavesdropping with Quantum Illumination, Jeffrey Shapiro¹; ¹Research Laboratory of Electronics, Massachusetts Institute of Technology, USA. Theory has shown that quantum illumination can defeat passive eavesdropping on a two-way communication protocol. We report a preliminary experiment to demonstrate that immunity, and extend the analysis to minimizing vulnerability to active attacks.

AlTuB2 • 14:40 Invited

Evolution of a Planar Waveguide Interferometric Sensor, Daniel Campbell; GTRI, USA. Planar waveguides interferometers provide a commercially viable sensor technology for the detection of an array of chemical and biological species. This presentation will follow the progress of one interferometric sensor from its inception $% \left(1\right) =\left(1\right) \left(1\right$ to its current status.

FTuC2 • 14:40

Progress with GLORIA, Felix Friedl-Vallon1; 1IMK, KIT, Germany. The hardware status of the airborne GLORIA imaging FTS is outlined. A summary of characterization and performance tests with the first flight model of the instrument and the campaign planning is presented.

FTuC3 • 15:00

Pre-Flight Performance Assessment and Environmental Testing of the GLORIA Airborne Imaging FTS, Erik Kretschmer¹;
¹Institut für Meteorologie und Klimaforschung, Karlsruher Institut für Technologie, Germany. The GLORIA airborne FTS is undergoing environmental and performance testing in preparation for its fall $2011\ campaign.$ The test bed is presented along with testing results. Initial performance assessment of the spectrometer is discussed.

MIMO FSO Communications in Cloud and Turbulence, Mohsen Kavehrad¹, Jarir Fadlullah¹, Zeinab Hajjarian¹; ¹Pennsylvania State University, USA. FSO communications can facilitate secure broadband airborne communications with enormous rates. However, atmospheric phenomena drastically degrade performance. Here, improvements achievable with MIMO FSO systems are presented.

AITuB3 • 15:20

Optical Methods for Sensing Temperature, Rami Reddy Bommareddi1; 1Physics, Alabama A&M University, USA. Temperature sensing is critical in some special cases. Different optical techniques based on interferometry, fluorescence lifetime sensing, fluorescence ratio method and photothermal deflection techniques will be discussed.

FTuC4 • 15:20 Invited

Remote Sensing of Gases and Liquids by Imaging Infrared Fourier-Transform Spectroscopy, Roland Harig1; 1Technische Universität Hamburg-Harburg, Germany. Methods and systems for remote sensing of gases in the atmosphere as well as for analysis of liquids have been developed. Analysis methods include a quantification algorithm based on nonlinear modelling of spectra and a parametric model for the instrument line shape. This paper provides an overview of methods, systems, and applications.

LTuC4 • 15:40 Invited

28

LTuC3 • 15:20 Invited

Special Beam Arrays for Scintillation Reduction, ${\it Greg~Gbur^1};$ ¹Univ. of North Carolina at Charlotte, USA. A number of spatial coherence-related strategies are considered for the reduction of optical beam scintillation in turbulence. Among these are Bessel beam arrays, Airy beam arrays, and nonuniform polarization.

AITuB4 • 15:40

Surface Metrology using an Elastomeric Sensor, Micah K. Johnson¹, Edward H. Adelson¹;¹CSAIL, MIT, USA. We describe a method for measuring microscopic surface topography using an elastomeric sensor combined with machine vision. The system is fast, low-cost, and offers micron-scale resolution.

16:00–16:30 Coffee Break/ Exhibits Open, Ballroom Foyer, Convention Level





Pier 7/8

Hyperspectral Imaging and Sounding of the Environment

Pier 5

Joint AO / SRS

Salon C

Joint COSI / SIS

These concurrent sessions are grouped across two pages. Please review both pages for complete session information.

JTuC • Joint AO/SRS Session II: Wavefront

Chris Dainty; National Univ. of Ireland

Estimation and Image Analysis

14:00-16:00

HTuC2 • 14:40

HTuC4 • 15:40

ice covered non-skid surfaces.

HTuC1 • 14:00 Invited

HTuC3 • 15:00 Invited

droplets by entrainment of ash particles.

HTuC • Surface and Atmosphere

Daniel Zhou; NASA Langley Research Center, United States, Presider

Hyperspectral Detection of Clandestine Graves, Margaret Kalacska1; 1McGill Univ., Canada. Abstract Not Available

Full-Scene Surface Reflectance Retrievals, Jean-Claude Thelen1,

Stephan Havemann¹, Jonathan P. Taylor¹; ¹UK MetOffice, United

Kingdom. We demonstrate the feasibility of retrieving the reflec-

tance spectra from hyperspectral imagery at speeds comparable

to AC schemes by using a fast scattering radiative transfer code in conjunction with a 1D-Var scheme.

The Eyjafjallajökull Volcanic Ash Plume Over Central Europe:

Lidar Observations of Aerosol Composition and Ash-Induced Cloud Modification, Andreas Macke¹, Albert Ansmann¹; ¹Leibniz-

Institute for Tropospheric Research, Germany. The optically thickest

volcanic ash plume ever measured over Germany was monitored

with a multiwavelength Raman lidar. Polarized lidar signals reveal

occurrence, type, concentration as well as freezing of supercooled

Ultra-Spectral Measurements of Surface Emissivity with an

Imaging Interferometer Spectrometer, William Smith¹, Leanne West², Gary Gimmestad², Sarah E. Lane²; ¹Hampton University/U.

of Wisconsin, USA; 2Georgia Tech Research Institute, USA. Surface

emissivity and skin temperature measurements were conducted

with the Telops Hyper-Cam imaging spectrometer for a scene

consisting of wet, dry, and ice covered concrete and a wet, dry, and

14:00-16:00

Image Reconstruction in Optical Interferometry, Eric Thiébaut¹;
¹AiRi, Centre de Recherche Astrophysique de Lyon, France. Inverse

JTuC1 • 14:00 Invited

Galway, Ireland, Presider

problem approach is a suitable framework to analyze the issues in image reconstruction from interferometric data. It can be exploited to describe and formally compare the new methods specifically developed for optical interferometry.

JTuC2 • 14:40

 ${\bf Improving\ Retinal\ Resolution\ by\ Multiple\ Oversampling,}\ {\it Nizan}$ Meitav¹, Erez N. Ribak¹; ¹Physics, Technion, Israel. We take advantage of ocular saccades to average out some of the high order aberrations. Combining a long sequence of oversampled retinal images we were able to resolve single cells outside the fovea.

JTuC3 • 15:00

Measurement of Packing and Spacing of Photoreceptors, Nizan Meitav¹, Erez N. Ribak¹; ¹Physics, Technion, Israel. We developed two automated methods for measuring the hexagon size and the fraction of hexagonally packed cones. Density is mostly set by adjacent cones, decreasing with eccentricity. High frequencies are also being sampled in the periphery.

JTuC4 • 15:20

Adaptive Optics Enabled Wavefront Diversity Sensing, Allan Wirth¹, Robert Gonsalves², Andrew Jankevics¹; ¹Xinetics, Inc., USA; ²Tufts University, USA. Phase diversity has proven a viable technique for wavefront sensing but converges too slowly for real-time applications. The small wavefront changes in a closed loop system allow much more rapid convergence.

Joint-Optimization of Phase-Diversity and Adaptive Optics, Visa Korkiakoski¹, Christoph Keller¹, Niek Doelman², Rufus Fraanje³, Michel Verhaegen³; ¹Utrecht University, Netherlands; ²TNO Science and Industry, TNO, Netherlands; 3Delft Center for Systems and Control, Delft TU, Netherlands. We demonstrate the potential of joint-optimization of adaptive optics (AO) and phase-diversity (PD). The wavefront sensor information reduces computational costs by a factor of 20, and PD can reconstruct much better the AO corrected images.

14:00-16:00

JTuD • Joint COSI/IS Session I: **Computational Photography**

Rafael Piestun; University of Colorado, United States; Edward H. Adelson; MIT, United States, Presiders

JTuD1 • 14:00 Invited

A Frequency Analysis of Light Transport, Frédo Durand¹; ¹MIT Cambridge, USA. The simulation of light in complex 3D scenes is challenging because of the number of rays that must be simulated. We use a Fourier analysis of the 4D set of rays for insights and acceleration.

JTuD2 • 14:40 Invited

Visualizing and Measuring Detailed Shape And Texture with an Elastomeric Sensor, Edward H. Adelson¹, Micah K. Johnson¹; ¹MIT, USA. We have developed a sensor made of clear elastomer which converts distortion due to a contact with a surface into visual images. Using machine vision techniques, we can quantify the surface properties with great detail.

JTuD3 • 15:20

Plenoptic Principal Planes, Todor Georgiev¹, Andrew Lumsdaine², Sergio Goma³; ¹Digital Imaging, Adobe, USA; ²Computer Science, Indiana University, USA; 3QCT mmedia R&D and standards, Qualcomm, USA. We show that the plenoptic camera is optically equivalent to an array of cameras. We compute the parameters that establish that equivalence and show where the plenoptic camera is more useful than the camera array.

JTuD4 • 15:40

3D Imager Design through Multiple Aperture Optimization, Sri Rama Prasanna Pavani¹, Jorge Moraleda¹, David G. Stork¹, Kathrin Berkner¹; ¹Ricoh Innovations Inc., USA. 3D imagers exhibit a tradeoff between device size and accuracy. We design compact and accurate 3D imagers by optimizing subsystem parameters using a multiple-aperture image simulator and an accuracy estimator operating on distorted views.

16:00–16:30 Coffee Break/ Exhibits Open, *Ballroom Foyer, Convention Level*







Pier 4

Application of Lasers for Sensing & Free Space Communication

Pier 3

Applied Industrial Optics: Spectroscopy, Imaging, & Metrology

Salon A

Fourier Transform Spectroscopy

These concurrent sessions are grouped across two pages. Please review both pages for complete session information.

16:30-18:30

LTuD • Laser Propagation

Larry Stotts, DARPA/STO, United States, Presider

16:30-18:30

AITuC • Semiconductor Applications

Sri Rama Prasanna Pavani; Ricoh Innovations, United States, Presider

16:30-18:30

FTuD • IFTS for Other Applications

Felix Friedl-Vallon; Karlsruher Institut fuer Technologie, Germany, Presider

LTuD1 • 16:30 Invited

Coherent Optical Technologies for Free-Space Optical Communication and Sensing, *Guifang Li*¹; ¹Univ. of Central Florida, USA. Coherent optical detection enabled by digital signal processing (DSP) can be applied to free-space optical communication and sensing. Applications including electronic wavefront correction for communication and diffraction-limited laser energy delivery through turbulent atmosphere will be discussed.

AITuC1 • 16:30 Invited

Optical Inspection and Metrology in Semiconductor Manufacturing, Mehdi Vaez-Iravanii; ¹KLA-Tencor Corp., USA. This presentation is a short account of the nature of the problem of defect detection on wafers, and the increasing role of physics in evolving techniques to address the problem.

FTuD1 • 16:30 Invited

IFTS for Turbulent Flow Field Diagnostics, Kevin C. Gross¹, Pierre Tremblay²³, Martin Chamberland³;¹Department of Physics, Air Force Institute of Technology, USA; ²Centre d'optique, photonique et laser, Université Laval, Canada; ¹Telops, Inc., Canada. Turbulent flow study could benefit from spatially-resolved spectra. We report a method for imaging FTS which minimizes scene-change artifacts due to rapid, stochastic temperature variations and enables recovery of temperature fluctuation statistics.

LTuD2 • 17:10 Invited

Far-field Scintillation Reduction Utilizing Gaussian-Schell Model Beams, Michael Roggemann¹, Kyle Drexler¹; Elictrical Engineering Dept., Michigan Technological Univ., USA. Using a controlled Gaussian-Schell Model beam to mitigate turbulence effects has been suggested as a means to improve the statistics of the received signal in long-range freespace optical communications. Specifically we have shown in simulation that by using this transmission method it is possible to decrease the scintillation index in the far-field, regardless of turbulence strength, when compared to the intensity of a fully coherent source in turbulence.

AlTuC2 • 17:10 Invited

Improving Yield in Wafer Level Cameras through Specialized Design and Process Monitoring, Kenny Kubala¹, Robert Bates¹; ¹Five Focal LLC, USA. This paper describes the wafer level manufacturing process and an in-line process monitoring algorithm that leverages common image test data to estimate the manufacturing errors in camera modules.

FTuD2 • 17:10 Invited

A New Imaging FTS for LWIR Polarization Sensing: Principle and Application, Jean-Marc Thériault¹, Gilles Fortin², Hugo Lavoie¹, Francois Bouffard¹, Paul Lacasse², Yan Montembeault³, Alexandre Vallieres³, Vincent Farley³, Martin Chamberland³; ¹National Defence, DRDC Valcartier, Canada; ²AEREX Avionics Inc, Canada; ³Telops Inc, Canada. We discuss a new imaging FTIR instrument optimized for spectral polarization sensing. Laboratory results demonstrate the capability of the instrument for the remote detection of surface contamination and its potential for probing fluctuating scenes.

 \bigoplus

LTuD3 • 17:50

Observations of Channel Reciprocity in Optical Free-Space Communications Experiments, Ronald R. Parenti¹, Jeffrey M. Roth¹, Jeffrey Shapiro¹, Frederick G. Walther¹; ¹Lincoln Laboratory, USA. Since 2008, MIT Lincoln Laboratory has performed a series of field demonstrations of high-bandwidth optical free-space links. Bi-directional scintillation fading measurements have shown nearunity correlation coefficients in all air-to-ground tests.

AlTuC3 • 17:50 Invited

Diffractive Optics for High Throughput Screening, Ethan Schonbrun^{1,1}Rowland Institute for Science, Harvard Univ., USA. We demonstrate several fluorescence measurement systems based on the integration of diffractive optical lens arrays with microfluidics. These parallel measurement systems enable quantitative analysis at higher throughput than current systems.

FTuD3 • 17:50

MR-i, High Speed Hyperspectral Imaging Spectroradiometer, Florent Prel¹, Louis Moreau¹, Stephane Lantagne¹, Christian Vallieres¹, Claude Roy¹, Luc Levesque¹; ¹ABB Bomem Inc., Canada. MR-i is a high speed hyperspectral imaging spectroradiometer. It generates spectral data cubes in the MWIR and LWIR and is designed to acquire the spectral signature of various scenes with high temporal, spatial and spectral resolution.

LTuD4 • 18:10

A Capacity-Based Approach to Receiver Sensitivity for Atmospheric Lasercom Systems, Andrew Fletcher', Todd Ulmer', Steven Bernstein', Don Boroson', David Caplan', Scott Hamilton', Steven Michael', Bryan Robinson', Neal Spellmeyer'; 'Optical Communications Technology, MIT Lincoln Laboratory, USA; 'Advanced Lasercom Systems & Operations, MIT Lincoln Laboratory, USA. We present an approach to analyzing receiver sensitivity in a fading channel that is rooted in capacity analysis. The approach supports rapid design trades during the early stages of system design.

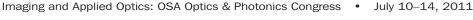
FTuD4 • 18:10

Defining the Specifications of an Imaging Fourier Transform Spectrometer Working in the Far-UV (IFTSUV), Claudia Ruiz de Galarreta Fanjul¹, Anne Philippon¹, Jean-Claude Vial¹, Jean-Pierre Maillard³, Thierry Appourchaux¹; ¹Institut d'Astrophysique Spatiale (IAS), France; ²Institut d'Astrophysique de Paris (IAP), France. We present the advancements on the specification and the performance requirements of an imaging Fourier transform spectrometer working in the Ly- α domain (λ =121,567 nm).

19:00–20:30 Welcome Reception, *Metro West Conference Center, 2nd floor*

2011 IC Program.indd 30 6/23/11 10:47:22 AM







Pier 7/8

Hyperspectral Imaging and Sounding of the Environment

Pier 5

Adaptive Optics: Methods, Analysis and Applications

Salon C

Joint COSI / SIS

These concurrent sessions are grouped across two pages. Please review both pages for complete session information.

16:30-18:10

HTuD1 • 16:30 Invited

HTuD • Atmospheric Profiles and Trace Gases

Xu Liu; NASA Langley Research Center, United States, Presider

PanFTS: Panchromatic Measurements for Unprecedented Vertical Sensitivity and Temporal Resolution of Trace Gases, Annmarie Eldering¹, Stanley P. Sander¹, Reinhard Beer¹, Jean-Francois

Blavier¹, Richard Key¹, David Rider¹, John Worden¹, Kevin Bowman¹,

Jessica Neu¹, Vijay Natraj¹, Dejian Fu¹, Geoffrey C. Toon¹, Wesley A.

Traub1; 1JPL/California Inst Tech, USA. The Panchromatic Fourier

Transform Spectrometer (PanFTS) instrument is being developed, to meet the science demands of measuring a wide range of trace gases with unprecedented vertical resolution, by sensing the UV,

16:30-18:30

AO Postdeadline Session

16:30-18:30

JTuE • Joint COSI/IS Session II: Wide Field of View and Large Format Imaging

Rafael Piestun; University of Colorado, United States; William Rhodes; Florida Atlantic Univ., United States, Presiders

JTuE1 • 16:30 Invited

The Quanta Image Sensor (QIS): Concepts and Challenges, Eric Fossum¹; Dartmouth Univ., USA. New type image sensing paradigm proposed. Based around binary, nano-scale active pixels, called jots, a Quanta Image Sensor (QÍS) architecture allows high spatial (>109/sensor) and temporal resolution (>102-103 Hz) of photon strikes on image plane.

JTuE2 • 17:10

A Multiscale, Wide Field, Gigapixel Camera, Hui Son1, Daniel L. Marks¹, Eric J. Tremblay², Joseph Ford², Joonku Hahn¹, Ronald Stack³, Adam Johnson³, Paul McLaughlin⁴, Jeffrey Shaw⁴, Jungsang Kim¹, David J. Brady¹; ¹Electrical and Computer Engineering, Duke University, USA; ²Electrical and Computer Engineering, UC San Diego, USA; ³Distant Focus Corporation, USA; ⁴RPC Photonics, Inc., USA. Recent investigations into high pixel count imaging using multiscale optics have led to a novel optical design for a wide field, gigapixel camera. We review the mechanical design and optical performance of this imager.

JTuE3 • 17:30

Optimizing Microcamera Aperture in Gigapixel Monocentric Multiscale Cameras, Daniel L. Marks¹, David J. Brady¹, Eric J Tremblay², Joseph Ford²; ¹Electrical and Computer Engineering, Duke University, USA; ²Electrical and Computer Engineering, University of California at San Diego, USA. Multiscale designs divide the imaging task between a simple objective and many complex microcameras. We study imaging quality as the microcamera aperture size varies from 0.375 to 36 mm with 2 and 50 gigapixel objectives.

JTuE4 • 17:50

Image Formation in Multiscale Optical Systems, Dathon Golish1, Esteban Vera¹, Kevin Kelly², Qian Gong¹, David J. Brady³, Michael E. Gehm^{1,2}; ¹Electrical and Computer Engineering, University of Arizona, USA; ²College of Optical Science, University of Arizon USA; $^3 Electrical \ and \ Computer \ Engineering, \ Duke \ University, \ USA.$ We present image formation (IF) strategies developed for multiscale imaging systems. In this context, IF takes advantage of significant prior knowledge of array geometry and relies on parallelizable algorithms to handle the high data bandwidth.

JTuE5 • 18:10

Space-Bandwidth Scaling for Wide Field-of-View Imaging, Predrag Milojkovic¹, Joseph Mait¹; ¹U.S. Army Research Laboratory, USA. To examine how the space-bandwidth of imaging systems scale as a function of field-of-view, we extend the analysis for flat focal plane detectors to curved focal plane detectors.

visible, and IR in one instrument. HTuD2 • 17:10

NASA ESTO IIP Tropospheric Infrared Mapping Spectrometers (TIMS) Demonstration First Deployment on an Airship: Preliminary Results, John B. Kumer¹, Richard Rairden¹, Aidan Roche¹, Robert Chatfield²; ¹ADCS, Lockheed Martin ATC, USA; ²NASA Ames, USA. We compare preliminary retrieval from data acquired in airship deployment with ground based data acquired in our IIP demonstration campaign.

HTuD3 • 17:30

Hyperspectral Detection of Aircraft Exhaust, Leanne West¹, Sarah E. Lane¹, Gary Gimmestad¹, William L. Smith², Edward Burdette¹; ¹Electro-Optical Systems Laboratory, Georgia Tech Research Insti-tute, USA; ²Hampton University, USA. Hyperspectral datacubes of passing aircraft are investigated. Of particular interest is the feasibility of detecting aviation hazards in these data. Sub-pixel processing algorithms are implemented, and aircraft exhaust gases have been identified.

HTuD4 • 17:50

2011 IC Program.indd 31

Geologically Emitted Gas Identification Using Hyperspectral Data Processing Algorithms, Edward Burdette¹, Leanne West¹, Sarah E. Lane¹, Kevin Caravati¹; ¹Georgia Tech Research Institute, USA. Applying gas plume detection algorithms to LWIR hyperspectral data of a mixed gas cloud emitted continuously from thermal features at Yellowstone National Park, the positive identification of carbon dioxide from among the mixture is reported.

19:00–20:30 Welcome Reception, *Metro West Conference Center, 2nd floor*

Imaging and Applied Optics: OSA Optics & Photonics Congress • July 10–14, 2011

 \bigoplus



31



Wednesday, 13 July



Pier 4

Application of Lasers for Sensing & Free Space Communication

Pier 2

Imaging Systems and Applications

Pier 3

Applied Industrial Optics: Spectroscopy, Imaging, & Metrology

These concurrent sessions are grouped across two pages. Please review both pages for complete session information.

08:00-10:00

LWA • Naval Applications I

Mike Lovern; SPAWAR, United States; Peter Poirier; SPAWAR Systems Center – Pacific, United States, Presiders

8:00-10:00

IWA • Military Applications I

Dale Linne von Berg; US Naval Research Laboratory, United States, Presider

08:00-10:00 AIWA • Spectroscopy

Jess Ford; Weatherford Intl., United States, Presider

LWA1 • 08:00 Invited

A Tunable Filter for Laser Communication, Tom Baur1; 1 Meadow- ${\it lark~Optics,~USA.}~We~describe~the~design~and~measured~performance$ of the largest (470 cm2) wide angular field tunable Lyot optical filter system ever built. It can be calibrated to pass any wavelength of visible light. It is presently calibrated for non-mechanical wavelength tuning to 457 nm, 473 nm and 486.1 nm using liquid crystal variable retarders as the tuning element. The band pass center wavelength can be tuned ± 0.2 nm from these center wavelengths in 0.01 nm steps. The band pass full width at half maximum is 0.232 nm at 457 nm and is proportional to the wavelength. The large aperture and wide angular field of view make this system useful for receiving laser communications through a scattering medium in the presence of sunlight.

IWA1 • 08:00 Invited

Taxonomy of Tactical Non-Cooperative Biometry and Opportunities for Research, Keith Krapels¹; ¹Army Night Vision Lab, USA. This paper will explain what tactical non-cooperative biometry means; outline the taxonomies; describe some human signatures; describe sensors which could be employed; and explore a few opportunities for research to meet Army needs in the expanding use pace of this relatively new field.

AIWA1 • 08:00 Invited

Raman Chemical Imaging of Explosive-Contaminated Fingerprints for Forensic Attribution, Augustus (Way) Fountain¹; ¹Aberdeen Proving Ground, USA. This study shows the ability to identify explosives non-destructively so that the fingerprint remains intact for further biometric analysis. Prospects for forensic examination of contaminated fingerprints are discussed.

LWA2 • 08:40 Invited

Blue Light Sources Based on Ti:Sapphire Lasers, Kevin F. Wall¹; ¹Q-Peak, Inc., USA. We review the use of Ti:sapphire lasers to produce blue laser sources with particular emphasis on wavelengths useful for underwater communications. We discuss past designs as well as future prospects.

IWA2 • 08:40 Invited

Technology Challenges for Aerial Infrared Imaging for Wide Area Persistent Surveillance, Mel Kruer; 1NRL, USA. There is an exponentially increasing need for airborne surveillance using wide field-of-view sensors providing persistent imagery of conflicted areas. This presentation will discuss technology challenges in the areas of infrared arrays, wide field-of-view optics, lightweight pointing and stabilization, and exploitation capabilities for advanced day/ night systems for wide area persistent surveillance.

AIWA2 • 08:40 Invited

New technologies in Field Soil Survey, David C. Weindorf¹, Somsubhra Chakraborty¹, Yuanda Zhu¹, John Galbraith², Yufeng Ge³; 'School of Plant, Environmental, and Soil Science, LSU AgCenter, USA; ²Department of Crop and Soil Environmental Sciences, Virginia Tech, USA; 3Texas Agrilife Research, USA. Visible near infrared diffuse reflectance spectroscopy (VisNIR DRS) and field portable x-ray fluorescence spectrometry were used to quantify soil parameters on site. Their operational theory and application to soil science are presented.

 \bigoplus

LWA3 • 09:20 Invited

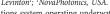
An Optical Filter for Underwater Laser Communications, Fred Levinton1; 1NovaPhotonics, USA. A free space laser communications system operating underwater in the blue-green portion of the electromagnetic spectrum requires a narrow bandwidth, high throughput filter to transmit the laser light and block unwanted background light.

IWA3 • 09:20 Invited

Adaptive Imaging for ISR Applications, David V. Wick¹, Brett E. Bagwell¹, Grant H. Soehnel¹; ¹Sandia National Laboratories, USA. Imaging intelligence is hindered by the diametrically opposed needs of high resolution and wide area surveillance. Multi-Gigapixel focal plane arrays are one solution, but we have successfully demonstrated adaptive imaging systems as an alternative.

AIWA3 • 09:20 Invited

A Quantitative UV Chemometric Model for the Determination of Zeaxanthin Cis and Trans Isomers, Jim Barren1; 1Kalsec Corp., USA. PLS1 modeling was used for UV/Vis against HPLC data on >300 samples to create a rapid industrial quantification method (correlation R2 > 0.95) for the totality and each of the individual isomers of zeaxanthin.



32



Salon A

Pier 7/8

Pier 5

Salon C

Fourier Transform Spectroscopy

Hyperspectral Imaging and Sounding of the Environment

Adaptive Optics: Methods, Analysis and Applications

Computational Optical Sensing and Imaging

These concurrent sessions are grouped across two pages. Please review both pages for complete session information.

08:00-10:00 **FWA • Static Spectrometers** and New Developments I

John Harlander; St. Cloud State University, United States, Presider

FWA1 • 08:00 Invited

Results of SIFTI phase A study: design, budget and performances of a static FT interferometer, Philippe Hébert¹, E. Cansot¹, C. Pierangelo¹, C. Buil¹, F. Bernard¹; ¹CNES, France. We present the phase A study of SIFTI (Static Infrared Fourier Transform Interferometer) led by CNES with TAS-F. This static interferometer is designed to provide high spectral resolution and SNR spectra of the atmosphere.

08:00-10:00 HWA . Clouds

Shaima Nasiri; Texas A&M University, United States, Presider

HWA1 • 08:00 Invited

Fast Simulator for Cloud Optical Centroid Pressure, Joanna Joiner¹; ¹NASA Goddard Space Flight Ctr., USA. Here, we describe a fast simulator for satellite-derived cloud optical centroid pressure, a parameter commonly used in trace-gas retrieval algorithms to describe the mean photon pathlength for backscattered sunlight in a cloud.

08:00-9:40 AWA • Systems II

Robert Johnson; Air Force Research Lab, United States, Presider

AWA1 • 08:00 Invited

Progress Toward Wide-Field Adaptive Optics for Future Extremely Large Telescopes, Brent Ellerbroek1; ¹Instrumentation Department, TMT Observatory Corporation, USA. We describe recent progress in system design, hardware component development, performance modeling, and lab- and field testing of concepts for ground layer, multi-conjugate, and multi-object adaptive optics for future extremely large telescopes.

08:00-10:00 **CWA** • Superresolution

Joseph Mait; US Army Research Laboratory, United States, Presider

CWA1 • 08:00 Invited

Model-Based Metrology of Resist Patterns in Lithography, Arie J. den Boef¹, Hugo Cramer¹, Paul Hinnen¹, Henry Megens¹, Michael Kubis¹, Maurits van der Schaar¹, Kaustuve Bhattacharyya¹, Noelle Wright¹; ¹Research, ASML, Netherlands. A metrology concept is presented that is used for measuring the shape and position of resist patterns in the production of semiconductor devices. Some application examples are presented that demonstrate the capabilities of this concept.

FWA2 • 08:40

Towards a Handheld Cryogenic FTIR Spectrometer, Frédéric Gillard¹, Sylvain Rommeluère¹, Florence de la Barrière¹, Guillaume Druart¹, Nicolas Guérineau¹, Yann Ferrec¹, Sidonie Lefebvre1, Manuel Fendler3, Jean Taboury2; 1ONERA, France; ²Laboratoire Charles Fabry, Institut d'optique, France; 3CEA, France. A new concept of Fourier-transform interferometer integrated in the focal plane array has been developed. Properties of this element, compact optical design and experimental results obtained with a prototype will be detailed

Modeling Infrared Radiances with a Fast, High Spectral Resolution Cloudy-Sky Radiative Transfer Model, Chenxi Wang¹, Ping Yang¹; ¹Texas A&M Univ., USA. A fast, high spectral resolution, cloudy-sky radiative transfer model is developed for simulating cloudy-sky radiances at the TOA by coupling the clear-sky transmittance database with cloud bulk scattering properties.

AWA2 • 08:40

Robo-AO: An Autonomous Laser Adaptive Optics and Science System, Christoph Baranec1 Reed Riddle¹, A. Ramaprakash², Nicholas Law³, Shriharsh Tendulkar⁴, Shrinivas Kulkarni^{1,4}, Richard Dekany¹, Khanh Bui¹, Jack Davis¹, Jeff Zolkower¹, Jason Fucik¹, Mahesh Burse², Hillo Das², Pravin Chordia², Mansi Kasliwal⁴, Eran Ofek⁴, Timothy Morton⁴, John Johnson⁴, ¹Caltech Optical Observatories, California Institute of Technology, USA; 2Inter-University Centre for Astronomy & Astrophysics, India; ³Dunlap Institute for Astronomy and Astrophysics, University of Toronto, Canada: 4Caltech Astronomy Department, California Institute of Technology, USA. Robo-AO, a fully autonomous, laser guide star adaptive optics and science system, is being commissioned at Palomar Observatory's 60-inch telescope. Here we discuss the instrument, scientific goals and results of initial on-sky operation.

AWA3 • 09:00

Improving LGS Sky Coverage at Gemini North, Julian C. Christou¹; ¹Hilo Base Facility, Gemini Observatory, USA. We report on work being done to operate the GN Altair LGS AO system using PWFS2 to track (i.e. TT correction) with a guide star at 6'-7'from the LGS target as opposed to an NGS TT star within the Altair FoV (25").

CWA2 • 08:40

Multiplexed Agile Fourier Sampling for Doppler Encoded Excitation Pattern (DEEP) 3D Microscopy, Daniel Feldkhun¹, Kelvin H. Wagner¹; ¹ECEE, University of Colorado at Boulder, USA. A DEEP microscope synthesizes images from Fourier data measured using dynamic structured light and a single-element detector. We describe acousto-optic multiplexed pattern generation and Fourier sampling strategies for tomographic DEEP 3D imaging.

FWA3 • 09:00

Infrared Focal Plane Array with a Built-In Stationary Fourier-Transform Spectrometer (MI-CROSPOC): Physical Limitations and Numerical Solutions, Yann Ferrec¹, Sylvain Rommeluère¹, Sidonie Lefebvre¹, Céline Benoît¹, Frédéric Gillard¹, Nicolas Guérineau1; 1Onera, France. Microspoc is a compact Fourier transform spectrometer, with the interferometer integrated on the focal plane array. This paper discusses the way to overcome the limitations due to parasitic interferences inside the active layer of the photodetectors.

FWA4 • 09:20

Low Cost "Laserless" FTIR Spectrometer with Resolution Better Than 0.5 cm-1, Karl Henrik Haugholt¹, Matthieu Lacolle¹, Kari Anne Bakke¹, Jon Tschudi¹, Atle Honne¹, Olav Storstrom¹; ¹ICT, SINTEF, Norway. The traditional He-Ne reference laser is replaced by a low-cost linear encoder in a new FTIR instrument. By oversampling interferogram and encoder signal and then resample, using a correction table, we achieve an RMS sampling error of less than 50nm.

HWA3 • 09:00 Invited

Applications of Airborne Hyperspectral Remote Sensing for Retrievals of Cloud Properties, Manfred Wendisch; ¹Leipzig Inst. for Meteorology, Germany. Hyperspectral measurement techniques in the visible to near infrared wavelength region offer unique possibilities for the remote sensing of clouds from aircraft or satellite. In this presentation two specific fields of cloud observations using hyperspectral reflectivity data are covered.

CWA3 • 09:00

Super-resolution via Nonlinearity in Computational Optics, Christopher Barsi¹, Jason W. Fleischer¹; ¹Electrical Engineering, Princeton University, USA. All computational methods suf-fer from resolution limits due to finite-aperture effects. Using digital holography, we show that nonlinearity surpasses linear limits, as formulated by Abbe, as high-frequency spatial modes mix with low-frequency ones.

AWA4 • 09:20

NFIRAOS -TMT Early Light Adaptive Optics System, Glen Herriot Herriot¹, David R. Andersen¹, Jenny Atwood¹, Carlos Correia¹, Peter Byrnes¹, Corinne Boyer², Kris Caputa¹, Jennifer Dunn¹, Brent Ellerbroek², Joeleff Fitzsimmons¹, Luc Gilles², Paul Hickson³, Alexis Hill¹, John Pazder¹, Vlad Reshetov¹, Scott Roberts¹, Malcolm Smith¹, Jean-Pierre Veran1, Lianqi Wang2, Ivan Wevers1; ¹Herzberg Instituted Astrophysics, Canada; ²TMT, USA; 3U. British Columbia, Canada. NFIRAOS is the early-light facility Adaptive Optics System for the Thirty Meter Telescope. We present the specifications, novel architecture and design of

CWA4 • 09:20

Limits of 3D Dipole Localization and Orientation Estimation with Application to Single-Molecule Imaging, Anurag Agrawal¹, Sean Quirin¹, Ginni Grover¹, Rafael Piestun¹; ¹University of Colorado at Boulder, USA. A two channel polarization sensitive microscope provides higher Fisher information content than conventional single channel designs, enabling a better estimation of the location and orientation of dipole emitters such as static single molecules.

33



Pier 4 Pier 2 Pier 3

Application of Lasers for Sensing & Free Space Communication

Imaging Systems and Applications

Applied Industrial Optics: Spectroscopy, Imaging, & Metrology

These concurrent sessions are grouped across two pages. Please review both pages for complete session information.

LWA • Naval Applications I—Continued

IWA • Military Applications I-Continued

AIWA • Spectroscopy—Continued

10:00–10:30 Coffee Break/ Exhibits Open, Ballroom Foyer, Convention Level

Pier 4

Application of Lasers for Sensing & Free Space Communication

10:30-12:30 LWB • Naval Applications II

Peter Poirier; SPAWAR Systems Center - Pacific, United States; Mike Lovern; SPAWAR, United States, Presiders

LWB1 • 10:30 Invited

Blue-Green Laser Communications in Support of Undersea Dominance: Connecting with the Undersea Network, Greg Mooradian¹, ¹QNA TSG, USA. Considerable progress has been made in Submarine Laser Communications. As Network-Centric operations expand, however, the Navy needs to be a fully integrated part of the Joint Force and communications must be improved to ensure Undersea Dominance.

LWB2 • 11:10 Invited

34

Pulsed Yb Fiber Laser for Underwater Communications, Andrew R. Grant¹, Douglas P. Holcomb1, Thomas H. Wood1; 1LGS Innovations, USA. We propose using an array of high efficiency, frequency-doubled, pulsed Yb fiber lasers for underwater communications. A 1036.7nm pulsed Yb laser producing over 1mJ of energy in a $\bar{30}\mu m$ core fiber is demonstrated.

Pier 2

Imaging Systems and Applications

10:30-12:30 IWB • Military Applications II

Gisele Bennett; Georgia Tech, United States, Presider

IWB1 • 10:30 Invited

Distributed Aperture Millimeter Wave Imaging, Christopher A. Schuetz¹, Richard D. Martin¹, Thomas E. Dillon¹, Dennis Prather²; ¹Phase Sensitive Innovations, Inc., USA; ²Electrical Engineering, University of Delaware, USA. We present advancements of a distributed aperture technique for the realization of a passive millimeter-wave imager based on optical upconversion. Specific advancements realized by the implementation of aperiodic aperture distribution are discussed.

IWB2 • 11:10 Invited

Optical Imaging through Horizontal-Path Turbulence: A New Solution to a Difficult Problem?, William T. Rhodes¹; ¹Florida Atlantic Univ., USA. Imaging through long-path (e.g., several km) turbulence presents difficulties that have until now been largely insurmountable. In this paper we describe a new active-illumination method that we think has good potential for allowing diffraction-limited imaging with large isoplanatic patch size.

Pier 3

Applied Industrial Optics: Spectroscopy, Imaging, & Metrology

10:30-12:30 **AIWB** • Laser Applications

Joseph Dallas; Avo Photonics Inc., United States, Presider

AIWB1 • 10:30 Invited

New Laser Developments: Approaching Fundamental Limits to Surgery and Biodiagnostics, R. J. Dwayne Miller¹; ¹University of Toronto, Canada. The Picosecond IR Laser (PIRL) Scalpel has finally achieved the promise of lasers for surgery - and may even surpass this goal by opening up molecular level guidance for surgery and biodiagnostics.

AIWB2 • 11:10 Invited

Advances in High Power Fiber Lasers for Defense Applications, Mike O'Connor1; 1IPG Photonics Corp, USA. Fiber laser development for defense applications fall into two primary areas: spectrally broad, and spectrally narrow fiber lasers. The former are useful for tactical, close-range applications, and are used as single lasers, or as multiple lasers which are incoherently combined. The latter are being developed for long-range applications, and narrow linewidth is required for either coherent or spectral combining of multiple beams. In this paper, we discuss the recent advances in both types of fiber lasers.

Salon C

Computational Optical Sensing

 \bigoplus

and Imaging

10:30-12:30 **COSI Postdeadline Session**







Salon A

Pier 7/8

Pier 5

Salon C

Fourier Transform Spectroscopy

Hyperspectral Imaging and Sounding of the Environment

Adaptive Optics: Methods, Analysis and Applications

Computational Optical Sensing and Imaging

These concurrent sessions are grouped across two pages. Please review both pages for complete session information.

FWA • Static Spectrometers and New Developments I—Continued

FWA5 • 09:40

Fourier Transform Spectrometry: The SNR Disadvantage of the Multiplex Architecture, Alessandro Barducci¹, Donatella Guzzi¹, Cinzia Lastri¹, Paolo Marcoionni¹, Vanni Nardino¹, Ivan Pippi¹, ¹Istituto di Fisica Applicata "Nello Carrara", Consiglio Nazionale delle Ricerche, Italy. Recent works revealed unexpected theoretical bounds to the radiometric performance of FTS. These findings, regarding the SNR of FTS as assessed in the interferogram and the spectral domains, are summarized and validated by experimental

HWA • Clouds—Continued

HWA4 • 09:40

Improved Profile and Cloud Top Height Retrieval by Using Dual Regression on High-Spectral Resolution Measurements, Elisabeth Weisz¹, William L. Smith¹,² Jun Li¹, W. Paul Menzel¹, Nadia Smith¹,² 'Cooperative Institute for Meteorological Satellite Studies, UW-Madison, USA; ²Hampton University, USA. The dual regression method, which is based on the joint use of clear sky and cloudy sky eigenvector regression relations, simultaneously provides an improved definition of the sounding profiles and of cloud altitude.

AWA • Systems II—Continued

AWA5 • 09:40 Withdrawn

CWA • Superresolution— Continued

CWA5 • 09:40

Space-Variant Optical Super-Resolution using Sinusoidal Illumination, Prasanna Rangarajan¹, Vikrant R. Bhakta¹, Indranil Sinharoy², Manjunath Somayaji¹, Marc P. Christensen¹; ¹Southern Methodist University, USA. The present work extends the scope of Optical Super-Resolution to imaging systems with spatially-varying blur, by using sinusoidal illumination. It also establishes that knowledge of the space-variant blur is not a pre-requisite for super-resolution.

10:00–10:30 Coffee Break/ Exhibits Open, Ballroom Foyer, Convention Level

Salon B

Joint FTS / HISE / AO / COSI

10:30–12:30 JWA • Joint FTS/HISE/AO/COSI Poster Session

JWA1

FTS Measurements of Uranium Emission Lines in the Near-Infrared and their Application to the Search for Earth-Mass Exoplanets, Stephen Redman¹, James E. Lawler², Gillian Nave¹, Lawrence Ramsey³, Suvrath Mahadevan²; ¹Atomic Physics Division, National Institute of Standards and Technology, USA; ²Department of Physics, University of Wisconsin, USA; ³Department of Astronomy & Astrophysics, The Pennsylvania State University, USA. Precise calibrations are needed for high-resolution near-infrared astronomical spectrographs. We have measured the wavenumbers of over 7500 uranium emission lines and used a subset of them to make precise radial velocity measurements.

JWA2

Performance Model of Sitelle, a Wide-Field Imaging FTS for The Study of Visible Emission Lines of Astronomical Objects, Julie Mandar¹², Frédéric Grandmont², Simon Thibault¹, Laurent Drissen¹; ¹Université Laval, Canada; ²ABB Bomem inc., Canada. We are developing a dedicated performance model for Sitelle. We study the sensitivity in wavefront and misalignment to choose the best configuration. As Sitelle is particularly sensitive to vibration we analyze the impact of fluctuation in OPD.

JWA3

Ground-based FTIR Measurements and Modeling of Tropospheric Trace Gases Over Toronto, Cynthia Whaley¹, Kimberly Strong¹, Dylan Jones¹, Daniel Weaver¹; ¹Physics, University of Toronto, Canada. Trace gas time series measured with a Bomem DA8 FTIR at the Toronto Atmospheric Observatory are presented. These species are important for air quality and global warming. TAO measurements are compared to GOSAT and GEOS-Chem.

JWA4

Apodization Function Retrieval with an Improved General Expression, Libing Ren', Haoyun Wei', Yan Li'; 'Precision Instruments, State Key Laboratory of Precision Measurement Technology and Instruments, China. To obtain unknow apodization function in target spectrometer, an improved general form for apodization function was proposed. Simulation retrievals for some typical apodization functions show the expression is highly efficient.

JWA5

Concepts of Fourier Transform Spectroscopy Using a Sagnac Interferometer, Stephen Lipson', Eyal Schwartz'; 'Physics, Technion, Israel. A common path interferometer has exceptional stability. The problem is how to introduce significant variable path difference between counter-propagating beams. Two concepts will be presented. A proposed application is to observational astronomy.

JWA6

Obliquity Effects in the Herschel/SPIRE Imaging Fourier Transform Spectrometer, Gibion Makiwa², Locke D. Spencer¹, David A. Naylor², Brad Gom²; ¹School of Physics and Astronomy, Cardiff University, United Kingdom; ²Physics and Astronomy, University of Lethbridge, Canada. The Herschel/SPIRE imaging Fourier transform spectrometer employs detector arrays at each output port. The effects of divergence within the spectrometer, known as obliquity effects, are discussed within the context of Herschel/SPIRE.

JWA7

Phase Correction of Fourier Transform Spectrometer Interferograms by Optimization of the Local Oscillator Phase Angle Term, Kathryn J. Conroy', K. Paul Kirkbride', Charles C. Harb'; School of Engineering and Information Technology, University of New South Wales, Australia; 'Forensic and Data Centres, Australian Federal Police, Australia. Phase error compensation is an important consideration in Fourier transform spectroscopy, particularly when obtaining background and sample information from one interferogram. A phase angle optimization algorithm is discussed to address this issue.

JWA8

Sampling Jitter Reduction in CCD-Based Imaging FTS with Predictive Centered Triggering of Detector Integration, Jean-Philippe Déryl-2, Jérôme Genest¹, Martin Chamberland²; 'Centre doptique, photonique et laser (COPL), Université Laval, Canada; 'Telops Inc., Canada. A new triggering scheme is developed to minimize the non-causal problem of matching delays of the metrology and the IR channels in an IFTS when an integrating camera is used. Predictive OPD-centered integration, challenges and results are presented.

JWA9

Open-Path Large Aperture Static Imaging Spectrometer Measurement System, Ruvi Wei^{1,3}, Juanjuan Jing^{1,3}, Jinsong Zhou⁴, Xuemin Zhang^{1,3}, Sizhong Zhou², Qiongshui Wu⁵; ¹Key Laboratory of Spectral Imaging Technology of Chinese Academy of Sciences, China; ²Xi'an Institute of Optics and Precision Mechanics of Chinese Academy of Sciences, China; 3Graducate university of Chinese Academy of Sciences, China; ⁴Academy of Opto-Electronics of Chinese Academy of Sciences, China; 5Electronic Information School, Wuhan University, China. Two open-path Fourier Transform Spectrometer measurement systems based on the Large Aperture Static Imaging Spectrometer (LASIS) are described. Their principles, performances and feasibilities are briefly introduced and discussed.

JWA10

Recovery of Exoplanetary Signals in Re-dispersed Speckle Clutter, Szymon Gladysz¹, Erez N. Ribak²; ¹Asher Space Research Institute, Technion, Israel. Yehysics, Technion, Israel. We use a Wynne corrector to radially disperse images of exoplanets while shortening the stellar speckles. This results in a morphological difference between speckles and sources (circles vs. lines). We then apply a matched filter to the data.

JWA11

Kerr-Induced Nonlinear Focal Shift Measurements, Georges Boudebs'; 'Universite d'Angers, France. We report on third order optical nonlinear experimental characterization through focal shift measurements. The focus in the nonlinear regime is related to the nonlinear phase shift. Numerical and experimental results are in very good agreement.

35

Wednesday, 13 July

Pier 4 of Lasers fo

Pier 2

Pier 3

Salon C

Application of Lasers for Sensing & Free Space Communication

Imaging Systems and Applications

Applied Industrial Optics: Spectroscopy, Imaging, & Metrology Computational Optical Sensing and Imaging

These concurrent sessions are grouped across two pages. Please review both pages for complete session information.

LWB • Naval Applications II— Continued

LWB3 • 11:50 Invited

Parameter Estimates For Free Space Optical Communications, H. Alan Pike¹, Larry Stotts², Paul Kolodzy³, Malcolm Northcott⁴; ¹Defense Strategies & Systems Inc., USA; ¹Defense Advanced Research Projects Agency, USA; ¹Kolodzy Consulting, USA; ⁴AOptix, USA. We have developed a methodology, successful at predicting key parameters in propagating 1.55 micron laser beams over distances from 10 km to 200 km, including estimating the effectiveness of adaptive optics systems at both end of these links.

IWB • Military Applications II— Continued

IWB3 • 11:50

Optical Turbulence Strength Sensing Using a Video Camera, Omer Y. Porat¹, Joseph Shapira¹; ¹Applied Optics Division, Soreq Nuclear Research Center, Israel. We present a method for remote sensing of the path-average turbulence strength, based on measurement of the angle-of-arrival fluctuations of reflections from a naturally illuminated arbitrary target. Experimental estimation shows reliable results.

IWB4 • 12:10

Cramer-Rao Lower Bound for Passive and Active Imaging Systems, Jean Dolne'; 'Boeing, USA. This paper will present results on the fundamental performance of passive and active systems. In the passive Phase diversity mode (PD), we will show how using diversity other than defocus or a combination of multiple diversity functions can improve the performance of phase diversity systems. In the active mode, we will show the fundamental performance of various LADAR systems operating in the Geiger and linear modes.

AIWB • Laser Applications— Continued

AIWB3 • 11:50 Invited

New Wide Angle Electro-Optic Laser Scanners Enable Optical Sensors on Previously Inaccessible Platforms, Scott Davis; ¹Vescent Photonics Inc., USA. New wide angle (270 degrees demonstrated), analog, 2-D electro-optic laser scanners will be presented. The low size, weight, and power requirements of these scanners expand the range of platforms that are suitable for optical sensors.

CPDWA • COSI Post deadline Session—Continued

12:30-14:00	Lunc	h (On	Your	Own

ľ	NOTES



Imaging and Applied Optics: OSA Optics & Photonics Congress • July 10–14, 2011

36

 \bigoplus



Salon B

Joint FTS / HISE / AO / COSI

These concurrent sessions are grouped across two pages. Please review both pages for complete session information.

JWA • Joint FTS/HISE/AO/COSI Poster Session—Continued

JWA12

Improvement of Image Resolution Beyond Classical Limit By Phase-Sensitive Optical Parametric Amplifier, Zun Huang¹, Doug French², Igor Jovanovic², Hsueh-Yuan Pao³,¹ IECE, Purdue University, USA; ³Mechanical and Nuclear Engineering, Pennsylvania State University, USA; ³Lawrence Livermore National Laboratory, USA. When an optical parametric amplifier (OPA) operated as a phase-sensitive amplifier (PSA) is used for point source imaging, the angular resolution improvement can defeat the classical Rayleigh limit, and approach the de Broglie resolution.

JWA13

Numerical Simulations of Metamaterial-based Infrared Sensor for Remote Environmental Monitoring, Alexander K. Popov¹, Sergey A. Myslivets¹; University of Wisconsin-Stevens Point, USA; ²Institute of Physics, Siberian Division of the Russian Academy of Sciences, Russian Federation. The possibility of creation of all-optically controlled, remotely actuated, ultraminiature nonlinear-optical sensor which utilizes negative-index metamaterial and can be exploited for the environmental sensing is shown and numerically simulated.

JWA14

Widefield Ultrastable Heterodyne Interferometry Using a Custom CMOS Modulated Light Camera, Rikesh Patel¹, Matt Clark¹, Samuel Achamfuo-Yeboah¹; Applied Optics Group, Electrical Systems and Optics Research Division, University of Nottingham, United Kingdom. A method of detecting optical heterodyne interferometry fringes using a custom CMOS modulated light camera array has been developed. Widefield phase images are generated using quadrature demodulation and are kept stable using a feedback system.

JWA15

Tunable Single Pixel MEMS Fabry-Perot Interferometer, Annette Rivas', John Kerekes', Alan Raisanen'; 'Imaging Science, Rochester Institute of Technology, USA. Typically, MEMS Fabry Perot devices use electrostatic actuation to control mirror spacing and snap in is an issue. A thermally actuated device has been modeled in COMSOL that lifts the mirror through thermal expansion.

JWA16

Aircraft Measurements of the Aerosol Direct Radiative Effect, Samuel E. LeBlanc¹, Sebastian Schmidt¹, Peter Pilewskie¹; ¹ATOC and LASP, University of Colorado, USA. Aerosol relative forcing efficiency obtained from multiple field experiments is used to compare the direct radiative effect of various different aerosol types.

JWA17

Fourier Synthesis in Classical Ghost Imaging, Tomohiro Shirai¹, Henri Kellock¹, Tero Setälä¹, Ari T. Friberg³¾, ¹National Institute of Advanced Industrial Science and Technology (AIST), Japan; ²Aalto University, Finland; ³University of Eastern Finland, Finland; ⁴Royal Institute of Technology (KTH), Sweden. We describe an optical setup for performing spatial Fourier filtering in ghost imaging with classical incoherent light. It is shown that phase contrast imaging is possible with this setup to visualize a pure phase object.

JWA18

Pump Actuated Tunable Liquid Lens, Amir Hassan Firoozi¹, Mohammadreza Maddah¹, Mohammad Hossein Ardekani Baghaei², ¹ Department of Electrical Engineering, Semnan University, Semnan, Iran; ² Department of Physics, Shahid Beheshti University, Tehran, Iran. A novel liquid-filled lens array design is demonstrated. Liquid lens is sandwiched in transparent flat cell. This Packaged liquid lens created by the vacuum pumping force. It can be tuned either by changing the shape of the liquid-filled lens into bi-convex or meniscus or by changing a filling media with different refractive index via pump actuating. As a result, lens array are less sensitive to vibration and convenient for portable devices compared to previous models.

JWA19

Error Budget and Estimation in Ultraspectral Sounding Retrieval, Daniel Zhou¹, Allen M. Larar¹, Xu Liu¹, William L. Smith²³, Larrabee Strow⁴; ¹NASA Langley Research Center, USA; ²Hampton University, USA; ³University of Wisconsin, USA; ³University of Maryland Baltimore County, USA. A consistency error analysis scheme through RTM forward and inverse calculations has been developed to estimate the error budget in terms of bias and standard deviation of differences in both radiance and retrieved geophysical parameter domains.

JWA20

Using Rotational Raman Scattering in the Atmosphere for Satellite Retrieval of Aerosol Properties, Alexander Vasilkov¹, Joanna Joiner², Omar Torres², Changwoo Ahn¹, Robert Spurr³; ¹Science Systems and Applications, Inc., USA; ²NASA Goddard Space Flight Center, USA; ²RT Solutions, Inc., USA. Raman scattering is used for retrieval of aerosol properties from satellite hyperspectral measurements in UV. Comparisons of retrieved aerosol heights and single scattering albedo with CALIOP and OMI data show reasonable agreement.

JWA21

Longwave Radiative Energetics of Mineral Dust Aerosol, Richard A. Hansell^{2,1}, Si-Chee Tsay¹, Christina N. Hsu¹, Qiang Ji^{2,1}, Shaun Bell^{1,1}, Wu Zhang⁵, Jianping Huang⁵, Zhanqing Li^{3,2}, Hong-Bin Chen^{6,1} NASA Goddard Space Flight Center, USA; ³ESSIC - University of Maryland College Park, USA; ³Department of Atmospheric and Oceanic Sciences, University of Maryland, USA; ⁵College of Atmospheric Sciences, Lanzhou University, China; ⁶Institute of Atmospheric Physics, Chinese Academy of Sciences, China. Longwave direct radiative effects of mineral dust are investigated during previous field campaigns. Surface measurements and radiative transfer modeling are employed for probing dust radiative impacts for regions frequented by dust aerosol.

JWA22

Spectral Calibration of CrIS Instrument On-Orbit, Denise Hagan¹; ¹Northrop Grumman Corp., USA. We describe a method for atmospheric spectral validation of the NPP CrIS, based on MetOp IASI data as proxy for CrIS and OSS forward model calculations.

JWA23

Comparison of IASI AND AVHRR CLOUD Properties in High Latitudes with Coregistered CALIOP AND CPR PRODUCTS, Lydie Lavanant'; 'MétéoFrance, France. This paper presents the comparisons of cloud retrievals of IASI and AVHRR with independent CALIOP and CPR measurements. The coregistration period comprises the Antartica Concordlasi campaign with dropsonde providing in-situ information.

JWA24

Evaluation of Cloud Contamination of Infrared Radiances using Simulated AIRS and IASI Observations, Sylvain Heilliette¹, Yves Rochon¹, Jacek Kaminski¹, ¹Environment Canada, Canada. Simulations performed during the preparation of on Observing System Simulation Experiment are used to estimate quantitatively cloud contamination of AIRS and IASI radiances assimilated in Environment Canada Numerical Weather Prediction System.

IWA2

Validation of IASI Temperature and Water Vapor Retrievals with Global Radiosonde Measurements and Model Forecasts, Murty G. Divakarla', Antonia Gambacorta', Christopher Barnet', Mitchell D. Goldberg', Eric Maddy', Tom King', Walter Wolf', Kexin Zhang', ¹I.M. Systems Group, Inc., USA; ²Dell, USA; ³STAR, NOAA/NESDIS, USA. Atmospheric temperature and water vapor profiles retrieved from the MetOp-IASI instrument were evaluated with global radiosonde measurements and ECMWF analysis. Analysis of information content embedded in these retrievals was also attempted.

JWA26

Solar Adaptive Optics System and Observations at the Hida Observatory, Noriaki Miura'; 'Computer Sciences, Kitami Institute of Technology, Japan. We develop a solar adaptive optics system at the Hida Observatory in Japan. We report the details of the system and observation results. Solar images observed with the system demonstrate better contrast and finer structures.

JWA27

Halo Suppression using Phase-Sorting Interferometry, Johanan L. Codona', Matthew Kenworthy²-1, Michael Hart'; ¹Steward Observatory, University of Arizona, USA; ²Leiden Observatory, Leiden University, Netherlands. Interferometric measurements of an AO-corrected diffraction halo enables an antihalo servo. Simultaneous WFS measurements and fast speckle images allow measurement and suppression of the underlying complex halo, including non-common-path aberrations.

JWA28

Bilateral Cone Density Distribution Analyzed with a Compact Adaptive Optics Ophthalmoscope, Marco Lombardo¹, Giuseppe Lombardo²³, Domenico Schiano Lomoriello¹, Pietro Ducoli¹, Sebastiano Serrao¹; ¹IRCCS Fondazione G.B. Bietti, Italy; ²LiCryL Laboratory, CNR-IPCF Unit of Support Cosenza, Italy; ³Vision Engineering, Italy, Parafoveal photoreceptor packing distribution was evidenced to be correlated between fellow eyes in 12 subjects. The systematic mirror symmetric cone packing distribution may be involved in the first step of binocular visual signal processing

JWA29

A/V Ratio as Predicted by Full Width at Half Maximum and by Blood Vessel Tracking in Presence of Ocular Aberrations, Varis Karisans^{1,2}, Maris Ozolinsh^{1,2}, Sergejs Fomins^{1,2}, Nikita Iroshnikov³, Andrey Larichev³, 'Department of Ferroelectrics, Institute of Solid State Physics, University of Latvia, Latvia; ³Department of Optometry and Vision Science, University of Latvia, Latvia; ³Department of Medical Physics, M.V.Lomonosov Moscow State University, Russian Federation. Aberrations impact A/V ratio calculated from full width at half maximum. We investigated whether aberrations affect A/V ratio calculated by tracking the vessels. Aberrations changed the A/V ratio. We conclude that aberrations impact A/V ratio.

JWA30

High Resolution Hartmann Wavefront Sensor for EUV Lithography System, Alessandro Polo¹, Florian Bociort¹, Silvania Pereira¹, Urbach Paul¹; ¹lmaging Science & Technology, Delft University of Technology, Netherlands. We discuss the use of a Hartmann Wavefront Sensor as an instrument to measure the aberration in an Extreme Ultraviolet Lithography system. Simulations demonstrate the feasibility and advantages in terms of dynamic range and accuracy.

JWA31

The High-order Mode Conversion Based on Optimization-translation Adaptive Optics, Hai C. Zhao', Xiao Wang', Hao Ma', Pu Zhou', Yan Ma', San H. Wang', Xiao J. Xu'; 'National University of Defense Technology, China. We present research on high-order Gaussian laser beam transformation by using adaptive optics (AO) technique. The numerical simulation and experimental results indicate the feasibility of blind-optimization AO in mode transformation system.

12:30–14:00 Lunch (On Your Own)



Wednesday, 13 July



Pier 4

Application of Lasers for Sensing & Free Space Communication

Pier 2

Joint AIO / IS

These concurrent sessions are grouped across two pages. Please review both pages for complete session information.

14:00-15:40

LWC • Laser Communication/Atmosphere I

Linda Thomas; Office of Naval Research, United States, Presider

14:00-15:40

JWB • Joint AIO/IS Session I: Biophotonics

Sean Christian; Optrology, Inc., United States, Presider

LWC1 • 14:00 Invited

The Lunar Laser Communications Demonstration, Bryan Robinson¹, Don Boroson¹, D. A. Burianek¹, D. V. Murphy; ¹Massachusetts Inst of Tech Lincoln Lab, USA. The Lunar Laser Communications Demonstration (LLCD) will demonstrate high-rate duplex lasercom between a lunar spacecraft and a ground terminal. We describe the LLCD system architecture and provide an overview of the space- and ground-terminal designs.

JWB1 • 14:00 Invited

Optofluidic Microscopy: Chip-scale imaging cell cytometry, Changhuei Yang¹, Guoan Zheng¹, Seung Ah Lee¹, Sean Pang¹, Lapman Lee¹, Changhuei Yang; ¹Caltech, USA. We will discuss our recent work on chip-scale microscopy, including fluorescence and laser-scanning imaging techniques.

LWC2 • 14:40 Invited

Mobile Lasercom Systems Using Modulating Retro-reflectors, Peter G. Goetz¹, William S. Rabinovich¹, Rita Mahon¹, Mike Ferraro¹, James L. Murphy⁴, Michele R. Suite², Christopher I. Moore², Harris R. Burris², Walter R. Smith², Warren W. Schultz³, ¹Optical Sciences Division, ²Naval Center for Space Technology, ³Chemistry Division, Naval Research Laboratory, USA. The use of lasercom on mobile platforms is complicated by the pointing precision required. Modulating retro-reflectors greatly relax pointing requirements, enabling lasercom on a variety of mobile platforms not possible with traditional lasercom.

JWB2 • 14:40 Invited

Autonomous Hyperspectral Imaging in Real-Time, Patrick Treado¹, Matthew Nelson¹, Robert C. Schweitzer¹; ¹ChemImage Corporation, USA. Hyperspectral imaging sensors for the detection of challenging targets in complex environments are maturing. Hyperspectral imaging sensors generate significant volumes of data that need to be reduced to a manageable form on a timescale that's relevant to its intended use.

LWC3 • 15:20

38

Propagation of a General Multi-Gaussian Schell-Model Beam in Turbulent Atmosphere, Mehdi Sharifi¹, Bin Luo¹, Yongxiong Ren¹, Anhong Dang¹, Hong Guo¹; ¹Institute of Quanum Electronics, Peking University, China. The investigations on propagation of a multi-Gaussian Schell-model beam in turbulent atmosphere reveal that, under certain condition, initial coherence width can be a knob for changing the average intensity profile at the receiver plane.

IWB3 • 15:20

A Compact Probe for β +-Emitting Radiotracer Detection in Surgery, Biopsy and Medical Diagnostics based on Silicon Photomultipliers, Christian Mester¹, Claudio Bruschimi¹², Patricia Magro¹, Nicolas Demartines², Vincent Dunet³, Eugene Grigoriev¹, Anatoli Konoplyannikov⁴, Maurice Matter², John O. Prior², Edoardo Charbon¹³, ¹EPFL, Switzerland; ²CHUV, Switzerland; ³TU Delft, Netherlands; ⁴Forimtech SA, Switzerland. We present a new probe for radiotracer detection in vivo. The device is based on silicon photomultipliers coupled with a scintillator and wirelessly compensated for supply voltage and temperature variations. The probe is positron sensitive.

16:00–16:30 Coffee Break/ Exhibits Open, Ballroom Foyer, Convention Level





39



Salon A

Fourier Transform Spectroscopy

Pier 7/8

Hyperspectral Imaging and Sounding of the Environment

Salon C

Computational Optical Sensing and Imaging

These concurrent sessions are grouped across two pages. Please review both pages for complete session information.

14:00-16:00

FWB • Static Spectrometers and New **Developments II**

Juliet Pickering; Imperial College London, United Kingdom, Presider

FWB1 • 14:00

Doppler Asymmetric Spatial Heterodyne (DASH) Interferometer from Flight Concept to Field Campaign, David D. Babcock¹, John Harlander², Christoph R. Englert³, Frederick Roesler⁴, Andrew N. Straatveit¹; ¹Artep Inc., USA; ²Dept. of Physics, Astronomy and Engineering Science, St. Cloud State University, USA; 3Space Science Division, US Naval Research Laboratory, USA; Department of Physics, University of Wisconsin-Madison, USA. Reviewed will be a flight concept for a DASH optical interferometer to passively measure upper atmospheric Doppler winds, a completed laboratory DASH prototype instrument, and current field campaign results.

FWB2 • 14:20

Laboratory and Field Tests of a Doppler Asymmetric Spatial Heterodyne (DASH) Spectrometer for Thermospheric Wind Observations, John Harlander¹, Christoph R. Englert², David Babcock³, Frederick Roesler⁴; ¹Physics, St Cloud State University, USA; ²US Naval Research Laboratory, USA; ³Artep, Inc., USA; ⁴University of Wisconsin-Madison, USA. We describe laboratory and field tests of a Doppler Asymmetric Spatial Heterodyne (DASH) interferometer for upper atmospheric wind observations of the O[1D] 630 nm emission

FWB3 • 14:40

Miniaturized Mars Methane Monitor (M4): An Ongoing Study of an Instrument Concept, Christoph R. Englert¹, John Harlander², Robert DeMajistre³, Michael H. Stevens¹; ¹Space Science Division, Naval Research Laboratory, USA; ²Dept. of Physics, Astronomy and Engineering Science, St. Cloud State University, USA; 3Space Department, The Johns Hopkins University Applied Physics Laboratory, USA. We present a compact, high resolution SHS spectrometer concept to observe methane, water vapor, and carbon dioxide on Mars. It is based on direct viewing of the sun to measure atmospheric, mid-wavelength infrared absorption.

FWB4 • 15:00

A Second Generation Tunable Spatial Heterodyne Spectrometer for Ground-Based Observations of Diffuse Emission Line Targets, Walter Harris¹, Sona Hosseini¹, Jason Corliss¹; ¹University of California, Davis, USA. We report construction and testing of a tunable spatial heterodyne spectrometer that has been installed at the Coudé Auxiliary Telescope on Mt. Hamilton. The instrument combines high sensitivity and resolving power with broadband capability.

FWB5 • 15:20

Development and Field Tests of Narrowband All-Reflective Spatial Heterodyne Spectrometers, Jason B. Corliss^{1,2}, Frederick Roesler¹, Walter Harris², Edwin Mierkiewicz¹, John Harlander³; ¹University of Wisconsin-Madison, USA; ²University of California Davis, USA; 3St. Cloud State University, USA. We describe the design, development and performance tests of a narrow-band, high-resolution all-reflection Spatial Heterodyne Spectrometer tuned to 630nm as a step towards a FUV design that will operate at the 121nm Lyman-alpha line.

FWB6 • 15:40

CoBiSS: Compact Bidimensional Sampling Spectrometer, HadjarYassine¹, Renault Mikael¹, Blaize Sylvain¹, Bruyant Aurélien¹, Arnaud Laurent¹, Lerondel Gilles¹, Royer Pascal¹; ¹UTT, France. Novel technology for static Fourier spectrometer based on 2D angle-tilted array of nanostructured glass surface on which light beams interfere in total internal reflection. Near field subwavelength spatial sampling is achieved by tilt angle control.

14:00-16:00

HWB • Spectral Analyses

Martin Mlynczak; NASA Langley Research Center, United States, Presider

HWB1 • 14:00 Invited

Improving Estimates of the Earth's Radiation Budget with Multispectral and Hyperspectral Satellite Observations, Tristan L'Ecuyer¹, Greg McGarragh¹, Philip Gabriel¹, David Henderson¹; ¹Atmospheric Science, Colorado State University, USA. This presentation explores the potential benefits of combining satellite-based hyperspectral radiances with active measurements for refining estimates of the many factors that influence the Earth's radiation budget.

14:00-16:00

CWB • Computational Holography

Demetri Psaltis; EPFL, Switzerland, Presider

CWB1 • 14:00

Gigapixel Synthetic-Aperture Digital Holography: Sampling and Resolution Considerations, Abbie E. Tippie', James Fienup'; ¹Institute of Optics, University of Rochester, USA. A gigapixel array is used for synthetic-aperture digital holography. Considering propagation and sampling requirements, a high-resolution image is reconstructed using sharpness metrics in combination with speckle-averaging independent realizations.

CWB2 • 14:20

High Pixel Count Holography, Sehoon Lim¹, Daniel L. Marks¹, David J. Brady¹; ¹ECE, Duke University Fitzpatrick Center for Photonics and Communications Systems, USA. Relatively low cost focal arrays and the availability of high performance digital processing enable computational holographic imaging on unprecedented scale. This talk describes recent progress in registration and optimization algorithm.

HWB2 • 14:40 Invited

HWB3 • 15:20 Invited

cloud retrievals.

NASA's Future HyspIRI Mission and the EO-1 Hyperion Collections, Betsy Middleton¹; ¹NASA Goddard Space Flight Ctr., USA. NASA's Hyperspectral Infrared Imager (HyspIRI) concept for a global survey mission with two instruments, a visible-shortwave infrared imaging spectrometer (380-2500 nm) and an 8-band multispectral thermal imager, will be described. Also, the ten years (2001-present) of a global sampling mission by a heritage sensor, the Hyperion instrument on Earth Observing-1 satellite, will be summarized.

Quantifying the Information Content of Hyperspectral Cloud Data, Odele M. Coddington¹, Peter Pilewskie¹, Tomislava Vu-

kicevic²; ¹Laboratory for Atmospheric and Space Physics, University

of Colorado Boulder, USA; 2NOAA Atlantic Oceanographic and

Meteorological Laboratory, USA. We quantify the information

content of hyperspectral cloud measurements at over 300 narrow

spectral bands from the near-ultraviolet to the near-infrared. We

use this to evaluate the retrieval wavelengths and their impact on

CWB3 • 14:40

Conceptual Basis for Designing Holographic Synthetic Aperture **Telescope,** Barak Katz¹, Joseph Rosen¹; ¹Electrical and Computer Engineering, Ben-Gurion University of the Negev, Israel. A scheme of Synthetic aperture with Fresnel elements (SAFE) which may be used as a basis for designing synthetic aperture telescopes is proposed. Laboratory indoor experiments provide the proof of concept for such a design.

CWB4 • 15:00

Resolution Analysis of In-line Digital Holography, Hao Yan1, Anand Asundi¹; ¹NANYANG TECHNOLOGICAL UNIVERSITY, Singapore. Resolution of in-line digital holography limited by pixel averaging effect within the pixel finite detection size, finite CCD aperture size, sampling effect and object extent is investigated by Wigner distribution for the first time.

CWB5 • 15:20

Digital Holographic Imaging of Multi-Phase Flows, Lei Tian¹, Hanhong Gao¹, George Barbastathis^{1,2}; ¹MIT, USA; ²Singapore-MIT Alliance for Research and Technology (SMART) Centre, Singapore. In-line digital holography is applied to study multi-phase flows. Caustic formed by bubbles are studied and used to sort different phases in the flows.

CWB6 • 15:40

What is the Reconstruction Range for Compressive Fresnel Holography?, Yair Rivenson¹, Stern Adrian¹; ¹Ben-Gurion University of the Negev, Israel. We discuss some basic guidelines for using the Fresnel transform as a compressive sensing operator. We show that when practicing the compressive Fresnel transform, the reconstruction distance affects the reconstruction result.

16:00–16:30 Coffee Break/ Exhibits Open, Ballroom Foyer, Convention Level



Wednesday, 13 July



Pier 4

Application of Lasers for Sensing & Free Space Communication

Pier 2

Joint AIO / IS

These concurrent sessions are grouped across two pages. Please review both pages for complete session information.

16:30-18:30

LWD • Laser Communication/ Atmosphere II

Linda Thomas; Office of Naval Research, United States, Presider

16:30-18:30

JWC • Joint AIO/IS Session II: 3D Imaging

Sri Rama Prasanna Pavani; Ricoh Innovations, United States, Presider

LWD1 • 16:30 Invited

A Transportable Atmospheric Testing Suite, Rita Mahon¹, Christopher I. Moore², Harris R. Burris², Mike Ferraro¹, Wiliam S. Rabinovich¹, Michel R. Suite¹, Linda Thomas², ¹Code 5654, Naval Research Laboratory, USA: A Transportable Atmospheric Testing Suite (TATS) consisting of sensors to monitor atmospheric turbulence and meteorological parameters over both direct and retroreflected free space optical links is described.

JWC1 • 16:30 Invited

SIM and Deflectometry: New Tools to Acquire Beautiful, SEM-like 3D Images, Gerd Haeusler¹, Markus Vogel¹, Zheng Yang¹, Alexander Kessel¹, Christian Faber¹; ¹Institute of Optics, Univ. of Erlangen-Nuremberg, Germany. Structured-illumination microscopy and microdeflectometry acquire the shape of microscopic objects with a noise level down to 1 nanometer, a depth of field 100 times larger than the Rayleigh depth, and slope angles up to 80°.

LWD2 • 17:10 Invited

Robust Fiber-to-fiber Free-Space Optical Communications under Strong Atmospheric Turbulences, Yoshinori Arimoto'; 'Space Communication Systems Laboratory, National Institute of Information and Communications Technology, Japan. This paper describes the SMF-coupled FSO terminals which use mutual beacon tracking, diffraction limited signal beam pointing and advanced initial beacon acquisition system to provide robust link operation under strong atmospheric turbulences.

JWC2 • 17:10 Invited

An Algorithm for High-Speed 3-D Profilometry, Benjamin Braker¹, Eric Moore¹; ¹Chiaro Technologies, USA. Structured light profilometers measure static object shapes but their measurement of moving objects is limited. We present a decoding algorithm which, when used with high-speed hardware, produces high-speed profilometry of general objects.

LWD3 • 17:50

Free Space Quantum Communication using Continuous Polarization Variables, Bettina Heim¹², Christian Peuntinger¹³, Christoffer Wittmann¹³, Christoph Marquardt¹², Gerd Leuchs¹², ¹Max Planck Institute for the Science of Light, Germany; ²Institute of Optics, Information and Photonics and Erlangen Graduate School in Advanced Optical Technologies (SAOT), University of Erlangen-Nuremberg, Germany; ³Institute of Optics, Information and Photonics, University of Erlangen-Nuremberg, Germany. We experimentally investigate atmospheric influences on quantum communication using continuous polarization variables. Signal and local oscillator are combined in one spatial mode, which leads to excellent interference at the homodyne detection.

JWC3 • 17:50 Invited

3D Far-field Optical Nanoscopy and Aperiodic Volume Optics, $\it Rafael~Piestun^l;~^1Univ.~Colorado,~USA.~Abstract~Not~Available$

LWD4 • 18:10

Diffraction-Attenuation Resistant Beams, Leonardo A. Ambrosio¹, Michel Zamboni-Rached¹, Hugo E. Hernández-Figueroa¹; ¹Department of Microwaves and Optics, DMO, FEEC, Unicamp, University of Campinas, Brazil. Diffraction-Attenuation Resistant Beams are generated by suitably superposing Bessel beams. We report theoretical results revealing that they can be used not only for short-range applications, but also to overcome atmospheric attenuation in FSO.

NOTES

Imaging and Applied Optics: OSA Optics & Photonics Congress • July 10–14, 2011





 \bigoplus

Wednesday, 13 July

FWC GOS

Taka

TOS

Obse

(0.76 radia algorand



Salon A

Joint Fourier Transform Spectroscopy/ Hyperspectral Imaging and Sounding of the Environment

Salon C

Computational Optical Sensing and Imaging

These concurrent sessions are grouped across two pages. Please review both pages for complete session information.

16:30–18:30 Joint FTS/HISE Postdeadline Session

16:30-18:10

CWC • Other Sensing Modalities

Sapna Shroff, Digital Optics Research group at Ricoh Innovations Inc., United States, Presider

CWC1 · 16:30 Invited

Radiometric Consistency in Source Specifications for Photolithography, Alan E. Rosenbluth¹, Jaione Tirapu Azpiroz², Kafai Lai², Kehan Tian², David Melville¹; ¹IBM T.J. Watson Research Center, USA; ²IBM Semiconductor Research and Development Center, USA. Mask simulations are made consistent with the brightness theorem if the source map is rescaled by pixel-solid-angle. Standard radiometry factors preserve consistency during propagation, and are derivable from rigorous vector diffraction integrals.

CWC2 • 17:10 Invited

Reconstruction Strategies for Modulated Polarimeters, Charles F. LaCasse¹, Scott Tyo¹, Russell A. Chipman¹; ¹University of Arizona, USA. Modulated polarimeters measure the polarimetric information in an optical field by modulating the intensity in a polarization-dependent way. This modulation creates side bands in Fourier transform space that carry the desired information.

CWC3 • 17:50

Dynamic 3D Measurement for Specular Reflecting Surface with Monoscopic Fringe Reflectometry, Lei Huang', Chiseng Ng', Anand Asundi'; 'Nanyang Technological University, Singapore. Dynamic full-field 3D measurement of specular surfaces can be conveniently implemented with fringe reflection technique. An experimental study on measuring water wave variations is carried out to demonstrate the feasibility of the proposed approach.

NOTES

Imaging and Applied Optics: OSA Optics & Photonics Congress • July 10–14, 2011

41





Application of Lasers for Sensing & Free Space Communication

Pier 4

08:00-10:00 LThA • Ladar I

Edward Watson; AFRL/RYM, United States, Presider

LThA1 • 08:00 Invited

Haiti 3D Ladar Flights, Rick Heinrich¹; ¹. Abstract Not Available

LThA2 • 08:30 Invited

Real-Time 3D Intelligence Products Using the Total Sight" LiDAR System, R. Patrick Earhart¹, Roy Nelson¹; ¹Ball Aerospace and Technologies, USA. Ball Aerospace has developed Total Sight", a real-time 3D video-LiDAR system capable of collecting, processing, and streaming color fused digital elevation maps. These maps include basic classification to support various time-critical missions.

LThA3 • 09:00 Invited

Geiger-mode Avalanche Photodiode Focal Plane Arrays for 3D LIDAR Imaging, Mark A. Itzlerⁱ, Entwistle M. Owensⁱ, K. Patelⁱ, X. Jiangⁱ, K. Slomkowskiⁱ, K. Slomkowskiⁱ, S. Rangwalaⁱ; ⁱPrinceton Lightwave, USA. We describe FPAs based on planar-geometry Geiger-mode avalanche photodiodes designed for single-photon 3D LIDAR imaging systems. We compare new 32x128x50µm format FPAs with 32x32x100µm FPAs for dark count rate, crosstalk performance, and overall pixel yield.

LThA4 • 09:30 Invited

Single Photon Imaging Cameras for 3D Imaging Applications, Rengarajan Sudharsanan^{1,2}, Ping Yuan', Joseph Boisvert'; 'Boeing Spectralab, USA; 'Boeing Directed Energy Systems, USA. Boeing Spectrolab has demonstrated 3D imaging using single photon Geiger-mode cameras operating at 1060 nm wavelength. In this conference we will present status of detector array performance, camera design and performance, and 3D imaging data.

Salon A

Fourier Transform Spectroscopy

08:20-10:20

FThA • Laboratory Spectroscopy

Jerome Genest, Université Laval, Canada, Presider

FThA1 • 08:20 Invited

Optical Multidimensional Fourier Transform Spectroscopy of Atomic Vapors and Semiconductors, Steven T. Cundiff; Galan Moody!, Hebin Li¹, Alan D. Bristow¹, Mark E. Siemens¹; ¹JILA, NIST and Univ. of Colorado, USA. Optical multidimensional Fourier transform spectroscopy excites a sample with a sequence of ultrafast pulses. A spectrum is constructed by taking Fourier transforms with respect to pulse delays, which are interferometrically controlled.

FThA2 • 09:00

High Resolution Molecular Spectroscopy with the Imperial College UV FT spectrometer, Douglas Blackie¹, Juliet C. Pickering¹, James Rufus¹, Anne P. Thorne¹, Glenn Stark², James Lyons³, Richard Blackwell-Whitehead¹, Peter L. Smith²; ¹Physics, Imperial College London, United Kingdom; ¹Department of Physics, Wellesley College, USA; ³Department of Earth and Space Sciences, Instit. Geophysics and Planetary Physics, UCLA, USA; ⁴Lund Observatory, Sweden; ⁵Harvard-Smithsonian Center for Astrophysics, USA. We present high resolution molecular spectroscopy measurements performed at Imperial College: the first high resolution absorption cross sections of the xSO2 isotopologues; and completion of a multi-temperature study of the UV spectrum of SO2.

FThA3 • 09:20

New Atomic Data for Astrophysics by High Resolution Fourier Transform Spectrometry, Matt Ruffonii¹, Juliet C. Pickering¹, Anne P. Thorne¹, Charlotte Holmes¹, Richard Blackwell-Whitehead²; ¹Physics, Imperial College London, United Kingdom; ²Lund Observatory, Sweden. New measurements, by high resolution IR-VUV Fourier Transform spectrometry, of accurate atomic data (wavelengths, energy levels, transition probabilities) for astrophysics applications are presented.

FThA4 • 09-4

Spectrum and Energy Levels of Cr II Based On FT Spectra from the VUV to mid-IR, Craig J. Sansonetti¹, Gillian Nave¹; ¹Atomic Physics Division, National Institute of Standards and Technology, USA. We are preparing a precise line list and re-optimized energy levels for the astrophysically important spectrum of singly-ionized chromium (Cr II) based principally on Fourier transform spectra spanning the region 1552 Å to 5.5 µm.

10:00–10:30 Coffee Break/Exhibits Open, Ballroom Foyer, Convention Level

10:30-12:15

LThB • Ladar II

Timothy Carrig; Lockheed Martin, United States; Paul McManamon; Exciting Technology, LLC, United States, Presiders

LThB1 • 10:30 Invited

Next Generation Infrared Imaging Sensors, Andrew Sarangan¹, Josh Duran¹; ¹Electro-Optics, University of Dayton, USA. We will describe the advances being made in the different modalities of InSb-based infrared sensors for active imaging, such as avalanche detection, polarimetric and multispectral capabilities using manufacturable technologies.

LThB2 • 11:00 Invited

Considerations for Remote Sensing of Atmospheric Particles, Tahllee Baynard'; 'Lockheed Martin, USA. This article discusses remote sensing of atmospheric particles for general monitoring applications which includes detection, mapping, characterization, discrimination, and identification. Details regarding the architecture for real-time information are also included.

LThB3 • 11:30 Invited

Stand-off Biometric Identification using Fourier Transform Profilometry for 2D+3D Face Imaging, Brian C. Redman¹, Steve J. Novotny¹, Taylor Grow¹, Van Rudd¹, Nathan Woody¹, Michael Hinckley¹, Paul McCumber¹, Nathan Rogers¹, Michael Hoening¹, Kelli Kubala¹, Scott Shald¹, Radoslaw Uberna¹, Tiffanie D'Alberto¹, Thomas Hoft², Russell Sibell³, Frederick W. Wheeler¹, ¹Lockheed Martin Coherent Technologies, USA; 2 Mathematics, Tufts University, USA; 3 SIBELLOPTICS, USA; 4 GE Global Research, USA. We developed and tested a Fourier Transform Profilometry, 2D+3D face imager operating with subjects moving at ≤1.5 m/s at ≤25-m range with <1.4-mm resolution and range precision at 1-Hz capture rate using low cost components.

LThB4 • 12:00

42

NFADs as Single Photon SSPMs, Mark A. Itzler¹, K. Slomkowski¹, X. Jiang²,¹ Princeton Lightwave, USA. We present results for negative feedback avalanche diodes (NFADs), which are InPbased SWIR solid-state photomultipliers with single-photon sensitivity operated with just a DC bias. We demonstrate photon number resolution for a matrix of NFAD elements.

10:30-12:30

FThB • Comb Techniques

Steven Cundiff; JILA, NIST and University of Colorado, United States,

FThB1 • 10:30 Invited

Fourier Transform Spectroscopy with Laser Frequency Combs, Birgitta Bernhardt¹, Takuro Ideguchi¹, Antonin Poisson¹, Theodor Hänsch¹, Nathalie Picque¹, Guy Guelachvili¹; ¹Max-Planck-Institut für Quantenoptik, Germany; ²Université Paris-Sud, Mfür Quantenoptik, France; ³Ludwig-Maximilians-Universität München, Germany. The millions of precisely controlled laser comb lines produced with a train of ultrashort laser pulses can be harnessed for highly-multiplexed molecular spectroscopy. Fourier transform spectroscopy with frequency combs is emerging as a powerful new tool.

FThB2 • 11:10 Invited

Performance of a Coherent Dual Frequency Comb Spectrometer, Nathan R. Newbury¹, Esther Baumann¹, Ian Coddington¹, Fabrizio Giorgetta¹, William Swann¹, Alex Zolot¹; ¹NIST, USA. We discuss the performance of a coherent dual frequency comb spectrometer in terms of signal-to-noise ratio, resolution, and accuracy based on experimental data in the near and short-wave infrared centered at 1.5 and 3.4 micrometers.

FThB3 • 11:50

Active Fourier-Transform Spectroscopy for Spectral Ranging, Jérôme Genest¹, Boudreau Sylvain¹, Jean-Daniel Deschênes¹, Martin Godbout¹, Roy Simon²; ¹Centre d'optique, photonique et laser, Université Laval, Canada; ²Tactical Surveillance and Reconnaissance Section, DRDC Valcartier, Canada. This work reports range-resolved Fourier-transform spectroscopy using stabilized short pulse lasers. Using the proposed approach, one can retrieve the spectral reflectance as well as the distance of diffuse reflectors in a laser ranging experiment.

FThb4 • 12:10

Fourier Transform Multiple-Correlation Spectroscopy with a Frequency Comb in the Presence of Dispersion, Mounir G. Zeitounyi¹, Augustus Janssen², Nandini Bhattacharya¹, Stefan Persijn², Steven van den Berg³, Urbach Pauli¹; ¹Imaging science and technology, Delft University of Technology, Netherlands; ²EE and EURANDOM, Technical University Eindhoven, Netherlands; ³VSL, Netherlands. We present a Fourier Transform Infrared spectrometer for use with a frequency comb laser as source. The spectrometer can completely resolve the modes of the frequency comb at 100 MHz.





 \bigoplus



Key to Authors and Presiders

(**Bold** denotes Presider or Presenting Author)

Abraham, Isabelle-JTuB2 Achamfuo-Yeboah, Samuel-IWA14 Adelson, Edward H.-AITuB4, JTuD, JTuD2

Adler, Douglas P-FMA3 Adrian, Stern-CWB6 Agrawal, Anurag-CWA4 Ahlers, Berit-IMA2 Ahn, Changwoo-JWA20

Akondi, Vyas-ATuA1, ATuA4, ATuA5, JMB3

Al-Wakeel, Hassan-AMC5 Allen, Nick-FMB3 Alonso, Miguel-SMA5

Ambrosio, Leonardo André-LWD4

Aminou, Donny-IMA2

Andersen, David R-ATuA1, AWA4

Anderson, James-JMA1 Ansmann, Albert-HTuC3 Appourchaux, Thierry-FTuD4 Arce, Gonzalo-ITuA4 Arguello, Henry-ITuA4 Arimoto, Yoshinori-LWD2 Ashok, Amit-CMA3 Asundi, Anand-CWB4, CWC3 Athale, Ravi-CMA1 Atwood, Jenny-AWA4

Avila, Remy-JTuA5 Babcock, David D-FWB1 Babcock, David-FWB2

Aurélien, Bruyant-FWB6

Baghaei, Mohammad Hossein Ardekani-JWA18

Bagheri, Saeed-CTuB6 Bagwell, Brett E-IWA3 Bakeev, Katherine A-AIMD1 Bakke, Kari Anne-FWA4 Baranec, Christoph-AWA2 Barbastathis, George-CMC1, CWB5 Barducci, Alessandro-FWA5

Barnet, Christopher-HMA2, HMA3, HMC5, HTuA3,

IWA25 Barren, Jim-AIWA3 Barrett, Harrison-SMA1 Barsi, Christopher-CWA3 Basden, Alastair-AMA3, AMB1 Batchelor, R. L-FMC2

Bates, Robert-AITuC2 Baum, Bryan-HTuA5 Baum, Brvan A.-HTuB2 Baumann, Esther-FThB2 Baur, Tom-LWA1 Bawendi, Moungi-IMB4 Baynard, Tahllee-LThB2 Beagley, S.-FMC2 Beckner, Charles C, Jr-SMC2

Beeby, Ralph-HMC2 Beer, Reinhard-HTuD1 Bell, Shaun-JWA21 Bennett, Gisele-ITuA, IWB Benoît, Céline-FWA3 Berge, Bruno-IMC4

Berkner, Kathrin-CMD4, JTuD4

Bernath, Peter-FMB2, FMB3, FMB4 Bernath, Peter F.-FMA, FMC2

Bernhardt, Birgitta-FThB1 Bernstein, Steven-LTuD4 Berthoud, Alain-IMA2

Best, Fred-FMA2, FMA3, FMC3 Bhakta, Vikrant R-CTuB1, CWA5 Bhattacharya, Nandini-FThB4 Bhattacharyya, Kaustuve-CWA1 Bianchini, Giovanni-FMC4 Bishara, Waheb-CMA2 Biérent, Rudolph-LMC3 Blackie, Douglas-FThA2

Blackwell, William-HMA2, HMC5

Blackwell-Whitehead, Richard-FThA2, FThA3

Blahut, Richard E-CMC3 Blavier, Jean-Francois-HTuD1 Bociort, Florian-IWA30 Bohman, Axel-AIMC1 Boisvert, Joseph-LThA4

Bommareddi, Rami Reddy-AITuB3

Bones, Philip-JMB2 Boone, Chris-FMB4 Booth, Martin-AMC5 Borbas, Eva-HTuA1 Boroson, Don-LTuD4, LWC1 Borra, Ermanno F-ATuA3 Boudebs, Georges-JWA11 Bouffard, Francois-FTuD2 Boulenc, Pierre-ITuB5 Bourgenot, Cyril-JTuA2

Bowman, Kevin-HTuD1 Boyd, Robert-SMB1 Boyer, Corinne-AMB4, AWA4

Brady, David J-CMA4, CMD, CMD1, CWB2, JTuE2,

JTuE3, JTuE4, SMA3 Brainard, David-IMD1 Braker, Benjamin-JWC2 Brangier, Matthieu-AMA3 Bristow, Alan D-FThA1 Britton, Matthew-IMB Brousseau, Denis-ATuA3 Bruschini, Claudio-IMA2, JWB3

Budihala, Raghavendra Prasad-ATuA1, ATuA4, ATuA5,

IMB3

Buffa, Cesare-IMB3 Bui, Khanh-AWA2 Buijs, Henry-FMA2 Buil, C.-FWA1 Burch, Jordan-CMB3

Burdette, Edward-HTuD3, HTuD4

Burge, Johannes-IMC2 Burianek, D. A-LWC1 Burns, Stephen-AMA1 Burri, Samuel-IMA2 Burris, Harris R- LWC2, LWD1 Burse, Mahesh-AWA2 Bussjager, Rebecca-AIMD3 Butterley, Timothy-JTuA1 Butterly, Tim-AMA3 Byrnes, Peter-AWA4 Bérubé, Phillippe-FTuA3

Cageao, Richard P-HMB1 Campbell, Daniel-AITuB2 Cansot, E.-FWA1 Caplan, David-LTuD4 Caputa, Kris-AWA4 Caravaca, Antonio-CTuA2 Caravati, Kevin-HTuD4 Carrig, Timothy J-LThB Catrysse, Peter B-IMB Chabrillat, S.-FMC2 Chaiken, Joe-AIMD3

Chakraborty, Somsubhra-AIWA2

Chamberland, Martin-FTuD1, FTuD2, JWA8

Chan, Stanley-SMA4

Charbon, Edoardo-IMA2, JWB3 Chatfield, Robert-HTuD2 Chauhan, Vikrant-SMB5 Chemla, Fanny-AMA3 Chen, Hong-Bin-JWA21 Chen, Yang-SMB2

Chen, Ying-Chih-AMC4, AMC6

Cheng, Jun-JTuB1

Chipman, Russell A-CWC2 Chipperfield, M. P-FMC2 Chitnis, Parag-AMC6 Cho, Seongkeun-SMA5 Chordia, Pravin-AWA2

Christensen, Marc P-CMC, CTuB1, CWA5 Christian, Sean-AIMB, AITuB, IWB Christou, Julian Charles-AWA3

Chu, Oing-SMC4 Ciganovich, Nick-FMA3 Clark, Matt-JWA14 Claveau, Fabien-JTuB6 Cline, Richard-FMA2 Coddington, Ian-FThB2

Coddington, Odele Malinda-HWB3 Codona, Johanan L-JWA27

Cohen, Jacob-SMB5 Conan, Jean-Marc-AMB3 Conkey, Donald B-CTuA2 Conrov, Kathrvn I-IWA7 Consoli, Antonio-SMB5 Corliss, Jason-FWB4 Corliss, Jason Brooke-FWB5 Correia, Carlos-AMB2, AMB4, AWA4

Covey, Kevin R-FTuA4 Cramer, Hugo-CWA1 Crocherie, Axel-JTuB5 Cundiff, Steven T-FThA1, FThB

D'Alberto, Tiffanie-LThB3 d'Entremont, Robert P-HMC4 Daffer, W. H-FMC2

Dai, Wanjun-JMB4 Dainty, Chris-AMC3, JTuC, SMA2

Dallas, Joseph-AIWB Daly, Elizabeth-AMC3, SMA2

Dang, Anhong-LMA2, JTuB8, JTuB9, LWC3 Das, Hillol-AWA2

Davidson, Frederic-LTuB1 Davis, Jack-AWA2 Davis, Scott-AIWB3 DeMajistre, Robert-FWB3 Dekany, Richard-AWA2 de la Barrière, Florence-FWA2

Imaging and Applied Optics: OSA Optics & Photonics Congress • July 10–14, 2011

43







Demartines, Nicolas-JWB3
Den Boef, Arie Jeffrey-CWA1
Deng, Bin-AIMD3
Deng, Fuqin-SMD3
Déry, Jean-Philippe-JWA8
Desbiens, Raphael-FTuB3
Deschênes, Jean-Daniel-FThB3
Dillon, Thomas E-IWB1
Dinakarababu, Dinesh-CMD2

Dipper, Nigel-AMA3

Delamere, Jennifer-HMC1

Divakarla, Murty G.-HMA2, HMA3, HMC5, JWA25

Do Dang, Dung-AIMC1
Doelman, Niek-JTuC5
Dolne, Jean-IWB4
Dowski, Edward-ITuA2
Drexler, Kyle-LTuD2
Driggers, Ronald-IWA
Drissen, Laurent-FTuB2, JWA2
Druart, Guillaume-FWA2
Drummond, James-FTuA2
Ducoli, Pietro-JWA28
Duncan, Paul-AITuB1
Dunet, Vincent-JWB3
Dunlop, Colin-AMA3
Dunlop, Matthew J-CMD3
Dunn, Jennifer-AWA4

Earhart, R. Patrick-**LThA2** Edelstein, Jerry-FTuA4 Eldering, Annmarie-**HTuD1**

Dupuy, Eric-FMB4

Duran, Josh-LThB1 Durand, Frédo-**JTuD1**

Dutcher, Steven-FMA3

Dykema, John-JMA1

Ellerbroek, Brent-AMA, AMB4, ATuA1, AWA1, AWA4

Englert, Christoph R-FWB1, FWB2, FWB3

Erskine, David J.-FTuA4
Esposito, Simone-AMA2, AMB

Faber, Christian-JWC1 Fadlullah, Jarir-LTuC3 Farley, Vincent-FTuD2 Farrell, Joyce-IMD Fasola, Gilles-AMA3 Feldkhun, Daniel-CWA2 Fendler, Manuel-FWA2

Fernandez Cull, Christy-**JTuA**, **JTuAb**Ferraro, Mike-LWD1, LWC2
Ferrec, Yann-FWA2, **FWA3**Fienup, James-CWB1, SMC3
Firoozi, Amir Hassan-JWA18
Fitzsimmons, Joeleff-AWA4
Fixler, Dror-ITuA1
Fixler, Ohad-ITuA1
Flanagan, Michael-SMC2

Fleischer, Jason W.-CMC4, CTuA, CWA3

Fletcher, Andrew-LTuD4
Fomins, Sergejs-JWA29
Ford, Jess V-AIMA, AIMD, AIWA
Ford, Joseph-JTuE2, JTuE3
Fortin, Gilles-FTuD2
Fossum, Eric-JTuE1

Fountain, Augustus (Way)-AIWA1

Fowler, Boyd-IMA
Fraanje, Rufus-JTuC5
French, Doug-JWA12
Friberg, Ari T-JWA17
Friedl-Vallon, Felix-FTuC2, FTuD

44

Froggatt, Mark-AIMB2 Fu, Dejian-HTuD1 Fucik, Jason-AWA2 Furgerson, John-HMA1 Furxhi, Orges-ITuA3

Gabriel, Philip-HWB1 Gaft, Michael-**AITuA2** Galbraith, John-AIWA2

Gambacorta, Antonia-HMA2, HMA3, HTuA3, JWA25

Gao, Hanhong-CWB5 Garcia, Javier-ITuA1 Garcia, Ray-FMA3, FMC3 Gaton, Hilario-IMC4 Gbur, Greg-LTuC4 Ge, Yufeng-AIWA2 Gehm, Michael-CMB

Gehm, Michael E.-CMB2, CMD2, CMD3, JTuE4

Geiser, Peter-AIMC1 Geisler, Wilson S.-IMC1, IMC2 Genberg, Victor-AMC2 Gendron, Eric-AMA3, ATuA2 Genest, Jérôme-FThA, FThB3, JWA8 Geng, Deli-AMA3

Georgiev, Todor-JTuD3
Gero, Jonathan-FMA2, FMA3
Gerwe, David Roderick-SMB2
Ghosh, Sreya-CTuB3
Gillard, Frédéric-FWA2, FWA3
Gilles, Lerondel-FWB6
Gilles, Luc-AMB4, AWA4
Gimmestad, Gary-HTuC4, HTuD3
Giorgetta, Fabrizio-FThB2
Girkin, John M-JTuA2
Gladysz, Szymon-JWA10, JTuA3
Gleason, James-HMA1

Godbout, Martin-FThB3
Goetz, Peter G-LWC2
Goiffon, Vincent-IMA3
Goldberg, Mitchell D.-HMA1, HMA2, HMA3, HTuA3,
HTuB, JWA25

Golish, Dathon-JTuE4
Golub, Michael A, Dr-LMC4
Gom, Brad-FTuA5, JWA6
Goma, Sergio-JTuD3
Gong, Qian-JTuE4
Gonsalves, Robert-JTuC4
Goodisman, Jerry-AIMD3
Goudail, François-CTuB

Grandmont, Frédéric-FMA2, **FTuB2**, JWA2 Grange, Rachel-CTuA1

Grant, Andrew R.-LWB2
Gratadour, Damien-AMA3, ATuA2
Grattan, Ken V.T.-AIMB3
Green, Paul-HMC2
Greenhalgh, Catherine-CMD5
Grigoriev, Eugene-JWB3
Gross, Kevin Charles-FTuD1
Grover, Ginni-CTuB2, CWA4
Grow, Taylor-LThB3
Gu, Degui-HMA2, HMC5
Gudimetla, Rao-JTuA3
Guelachvili, Guy-FThB1
Guérineau, Nicolas-FWA2, FWA3

Guo, Guang-HMA2, HMC5 Guo, Hong-LMA2, JTuB8, JTuB9, **LWC3**

Guo, L. Jay-IMB1
Gur, Aviram-ITuA1
Guzzi, Donatella-FWA5

Hackel, Denny-FMC3
Haeusler, Gerd-JWC1
Hagan, Denise-JWA22
Hahn, Joonku-JTuE2
Hajjarian, Zeinab-LTuC3
Hallibert, Pascal-JMA2
Hamilton, Scott-LTuD4
Hammons, Roger A.-LTuB1
Hannigan, James W.-FMC1

Hansell, Richard A., Jr.-HTuB4, JWA21

Hänsch, Theodor-FThB1 Harb, Charles C-JWA7 Harig, Roland-F**TuC4**

Harries, John E-HMC2

Harlander, John-FWA, FWB1, FWB2, FWB3, FWB5

Harris, Walter-FWB4, FWB5
Harrison, Jeremy-FMB3
Hart, Michael-JWA27
Harvey, Andy R-CTuA4
Haugholt, Karl Henrik-FWA4
Havemann, Stephan-HTuC2
Hayden, Patrick-LTuC1
Hébert, Philippe-FWA1
Heidinger, Andrew-HTuA3
Heilliette, Sylvain-JWA24
Heim, Bettina-LWD3
Heinrich, Rick-LThA1
Henderson, David-HWB1
Henry, David-AMA3
Hérault, Didier-JTuB5

Herbst, Tom-AMA2 Hernández-Figueroa, Hugo E-LWD4 Herriot, Glen Herriot-AMB4, AWA4 Heymsfield, Andrew J-HTuB2 Hickson, Paul-AWA4

Hickson, Paul-AWA4
Hill, Alexis-AWA4
Hinckley, Michael-LThB3
Hinnen, Paul-CWA1
Hinz, Phil-AMA2
Hipkin, Victoria-FTuA2
Hirigoyen, Flavien-JTuB5
Hoening, Michael-LThB3
Hoffman, Carl-HMA1
Hoft, Thomas-LThB3
Holcomb, Douglas P-LWB2
Holmes, Charlotte-FThA3

Honne, Atle-AIMA1, FWA4
Horisaki, Ryoichi-CTuB5
Hosseini, Sona-FWB4
Hsieh, Chia-Lung-CTuA1
Hsu, Christina N-HTuB4, JWA21
Huang, Gang-AMA1

Huang, Jianping-JWA21 Huang, Jingfeng-HTuB4 Huang, Lei-CWC3 Huang, Yu-Ping-LTuA1 Huang, Zun-JWA12 Hubert, Zoltan-AMA3 Huet, Jean-michel-AMA3 Hughes, David-LTuA, LTuC

Ideguchi, Takuro-FThB1 Imai, Francisco-IMC Iroshnikov, Nikita-JWA29 Itzler, Mark A-LThA3, LThB4

Jacobs, Eddie-ITuA3 Jain, Ankit-SMA4 Jankevics, Andrew-JTuC4 Jansen, Peter A-CMD2, CMD3







Janssen, Augustus-FThB4 Jefferies, Stuart-SMC4 Jeong, Myeong-Jae-HTuB4 Jesacher, Alexander-AMC5 Ji, Qiang-JWA21 Jiang, X.-LThA3, LThB4 Jin, Hongchun-HTuA4

Johnson, Adam-JTuE2 Johnson, David G.-FMA1, HMB1

Johnson, John-AWA2

Jing, Juanjuan-JWA9

Johnson, Micah Kimo-AITuB4, ITuD2

Johnson, Robert-AWA Joiner, Joanna-HWA1, IWA20 Jones, Dylan-JWA3 Jonnal, Ravi S-AMA4 Jonsson, A. I-FMC2 Jovanovic, Igor-JWA12

Juarez, Juan C.-LMA, LMA3, LTuB, LTuB3

Jurling, Alden S-SMC3

Kahn, Brian-HTuA2, HTuA4 Kalacska, Margaret-HTuC1 Kaminski, Jacek-JWA24 Kampf, Dirk-AIMA1 Kanter, Greg-LTuA1 Kaplan, Alex F-IMB1 Kapteyn, Henry-CMC2 Karitans, Varis-JWA29 Karlsson, Johannes-HTuA2 Kasliwal, Mansi-AWA2 Kaspersen, Kristin-AIMA1 Kaspersen, Peter-AIMC1 Katz, Barak-CWB3 Kavehrad, Mohsen-LTuC3 Kavehvash, Zahra-CTuB6

Ke, Jun-SMD2 Keller, Christoph-JTuC5

Kellock, Henri-JWA17 Kelly, Kevin-JTuE4 Kenea, Samuel Takele-FMC5 Kenworthy, Matthew-JWA27 Kerekes, John-JWA15 Kessel, Alexander-JWC1

Key, Richard-HTuD1 Kim, Jungsang-JTuE2 King, Tom-HMA3, HTuA3, JWA25

Kirkbride, K. Paul-IWA7

Kittle, David S-CMD1 Kizer, Susan-HMA2, HMC5 Klapp, Iftach-CTuB4 Knepper, Sarah-SMC4

Knuteson, Robert-FMA2, FMA3, FMC3

Kocaoglu, Omer P-AMA4 Kolodzy, Paul-LWB3 Kong, Fanting-AMC4, AMC6 Konoplyannikov, Anatoli-JWB3 Korgstad, Molly-CMB3 Korkiakoski, Visa-JTuC5 Korotkova, Olga-LTuA3 Krapels, Keith-IWA1 Kretschmer, Erik-FTuC3 Krishnan, S. Amritha-IMB5 Kruer, Mel-IWA2 Kubala, Kelli-LThB3 Kubala, Kenny-AITuC2, CWC

Kubis, Michael-CWA1 Kulcsar, Caroline-AMB3, AMC

Kulkarni, Shrinivas-AWA2 Kumar, Prem-LTuA1

Kumer, John B-HTuD2 Kuze, Akihiko-FTuC, JMA3

L'Ecuver, Tristan-HWB1 LaCasse, Charles F-CWC2 LaPorte, Daniel-FMA2 Lacasse, Paul-FTuD2 Lacolle, Matthieu-FWA4 Lagacé, François-JTuB6 Lai, Kafai-CWC1 Lam, Edmund Y-SMA4 Lam, Edmund-SMB3 Lam, Edmund Y-SMD2, SMD3 Lamarre, Daniel-IMA2

Lambert, Andrew J-AMC3 Lambert, Andrew John-SMA2, SMC, SMC5 Lane, Sarah E.-HTuC4, HTuD3, HTuD4

Langfelder, Giacomo-IMB3 Lansel, Steven-IMC3 Lantagne, Stephane-FTuD3 Laporte, Philippe-AMA3

Larar, Allen M.-HMB3, HMC, HMC5, JWA19

Larichev, Andrev-IWA29 Last, Alan E-HMC2 Lastri, Cinzia-FWA5 Laurent, Arnaud-FWB6 Lavanant, Lydie-IWA23 Lavigne, Jean-Francois-JTuB6 Lavoie, Hugo-FTuD2 Law, Nicholas-AWA2 Lawler, James E-IWA1 LeBlanc, Samuel E-JWA16 Leclerc, Mélanie-ITuB6 Lee, Justin W-CMC1 Lee, Kotik K.-AMC4, AMC6 Lee, Lapman-JWB1

Lee, Seung Ah-JWB1 Lefebvre, Sidonie-FWA2, FWA3 Leger, James Robert-CMB3 Leuchs, Gerd-LWD3 Leung, Debbie-LTuC1 Levesque, Luc-FTuD3 Levine, Zachary H.-AIMD2 Levinton, Fred-LWA3 Lewis, Elfed-AIMB4 Li, Guifang-LTuD1

Li, Hebin-FThA1 Li, Jun-HWA4 Li, Yan-JWA4 Li, Zhanqing-JWA21 Lim, Sehoon-CWB2 Lindenmaier, Rodica-FMC2 Lipson, Stephen-JWA5 Liu, Ling-LMA2

Liu, Liping-AMC6 Liu, Xu-HMA2, HMB3, HMC5, HTuD, JWA19 Liu, Zhuolin-AMA4 Lloyd, James P-FTuA4 Lombardo, Giuseppe-JWA28 Lombardo, Marco-JWA28 Longmore, Andy-AMA3 Longoni, Antonio-IMB3 Loock, Hans-Peter-AIMB1 Looker, Nik-AMA3 Looze, Douglas-AMB6

Love, Gordon D.-ITuA2 Lovern, Mike-LWA, LWB Luckhart, Shirley-CMA2 Luhmann, Hans-Juergen-JMA2

Lopez, Francisco-JTuB7

Lumsdaine, Andrew-JTuD3 Luo, Bin- JTuB8, JTuB9, LWC3

Lyons, James-FThA2

Ma, Hao-JWA31 Ma, Yan-JWA31

M b, Roopashree-ATuA5, JMB3

M.b, Roopashree-ATuA1, ATuA4McCumber, Paul-

LThB3

Macke, Andreas-HTuC3 Maddah, Mohammadreza-JWA18

Maddy, Eric-HMA2, HMA3, HTuA3, JWA25

Magnan, Pierre-IMA3 Magro, Patricia-IWB3 Mahadevan, Suvrath-JWA1 Mahgoub, Ahmed-FTuB3 Mahon, Rita-LWD1, LWC2 Maillard, Jean-Pierre-FTuB, FTuD4

Mait, Joseph-CWA, JTuE5 Makiwa, Gibion-JWA6 Mandar, Julie-JWA2 Manney, G. L-FMC2 Marcoionni, Paolo-FWA5 Mariano, Adrian-CMB2 Marino, Jose-AMA5

Marks, Daniel L.-CWB2, JTuE2, JTuE3, SMA3 Marquardt, Christoph-LWD3 Marteaud, Michel-AMA3 Martin, Richard D-IWB1 Massioni, Paolo-AMB3 Matson, Charles-SMA, SMC2 Matter, Maurice-JWB3 Mayers, Dominic-LTuC1 McGarragh, Greg-HWB1 McLaughlin, Paul-JTuE2

McManamon, Paul F.-LThB Megens, Henry-CWA1 Mehrany, Khashayar-CTuB6 Meitav, Nizan-JTuC2, JTuC3 Melancon, Stephane-JTuB6 Melo, Stella-FMB5 Melville, David-CWC1 Menard, R.-FMC2 Mendlovic, David-CTuB4

Mester, Christian-IWB3

Menzel, W. Paul-HMA, HTuA1, HTuA5, HWA4

Meyer, Kerry-HTuB5 Michael, Steven-LTuD4 Michau, Vincent-LMC3 Michels, Gregory-AMC2 Micó, Vicente-ITuA1 Middleton, Betsy-HWB2 Mierkiewicz, Edwin-FWB5 Mikael, Renault-FWB6 Miller, Donald T-AMA4 Miller, R. J. Dwayne-AIWB1 Milojkovic, Predrag-JTuE5 Missault, Carole-JTuB2 Mitchell, David L.-HMC4 Miura, Noriaki-IWA26 Mlawer, Eli-HMC1

Mlynczak, Martin-FMA1, HMB1, HWB

Moine, Daniel-IMC4 Moncet, Jean-Luc-HMC1 Montembeault, Yan-FTuD2 Moody, Galan-FThA1 Mooradian, Greg-LWB1

Moore, Christopher I- LWC2, LWD1

Moore, Eric-JWC2 Moraleda, Jorge-JTuD4

Imaging and Applied Optics: OSA Optics & Photonics Congress • July 10–14, 2011

45







Moreau, Louis-FMB5, FTuA3, FTuD3

Morris, Tim-AMA3 Morton, Timothy-AWA2 Mosebach, Herbert-AIMA1 Mrozack, Alex-SMA3 Mudanyali, Onur-CMA2 Mugnier, Laurent M-LMC3 Muirhead, Philip S-FTuA4 Mundhenk, Terrell N-SMB2 Murphy, D. V-LWC1

Murphy, Robert-HMA1 Murphy, James L - LWC2 Muterspaugh, Matthew W-FTuA4

Muvo, Gonzalo-CTuA4 Myers, Richard-AMA3 Myslivets, Sergey A-JWA13

Nagy, James-SMC4 Nakajima, Masakatsu-JMA3 Nalli, Nick-HMA2 Nardino, Vanni-FWA5 Narravula, Srikanth-SMC1

Nasiri, Shaima-HTuA2, HTuA4, HWA

Natraj, Vijay-HTuD1

Nave, Gillian-FThA4, FTuA1, JWA1 Naylor, David A.-FTuA, FTuA5, FTuB1, JWA6

Neifeld, Mark-CMA3 Neish, M.-FMC2 Nelson, Matthew-JWB2 Nelson, Roy-LThA2 Neu, Jessica-HTuD1 Newbury, Nathan R.-FThB2 Newman, Stuart-HMC2 Ng, Chiseng-CWC3 Nguyen, Thanh-FTuB3 Nguyen, Truong-SMA4 Nordbryhn, Andreas-AIMC2

Northcott, Malcolm-LMB, LMC, LMC1, LWB3

Novotny, Steve J, III-LThB3

O'Connor, Mike-AIWB2 Oba, Coskun-FTuA5 Ofek, Eran-AWA2 Oh, Se Baek-CMC1 Oktem, Figen Sevinc-CMC3 Orphal, Johannes-FTuC1 Osborn, James-JTuA1 Osman, Tariq-CMB2 Ou, Baolin- JTuB8, JTuB9 Ou, Steve-HTuA2 Owens, Entwistle M-LThA3 Ozcan, Aydogan-CMA2 Ozolinsh, Maris-JWA29

Pagano, Thomas-JMA4

Palchetti, Luca-FMA4, FMC, FMC4

Pang, Sean-JWB1 Pao, Hsueh-Yuan-JWA12 Parenti, Ronald R.-LTuD3 Partouche-Sebban, David-JTuB2

Pascal, Royer-FWB6 Patel, K.-LThA3 Patel, Rikesh-IWA14 Paul, Urbach-FThB4, JWA30

Pavani, Sri Rama Prasanna-AIMC, AITuC, JTuD4, JWC

Payne, Vivienne-HMC1 Pazder, John-AWA4 Pearson, David-AMC1 Pereira, Silvania-IWA30 Perret, Denis-AMA3

46

2011 IC Program.indd 46

Perron, Gaetan-FMB5 Perry, Jeffrey S-IMC1 Persijn, Stefan-FThB4 Peuntinger, Christian-LWD3 Philippon, Anne-FTuD4

Pickering, Juliet Clare-FThA2, FThA3 Pickering, Juliet C-FWB, HMC2 Picqué, Nathalie-FThB1

Pierangelo, C.-FWA1

Piestun, Rafael-CMA, CTuA2, CTuB2, CWA4, JTuD,

JTuE, JWC3 Pike, H. Alan-LWB3

Pilewskie, Peter-HMB2, HWB3, JMA, JWA16

Pippi, Ivan-FWA5

Platnick, Steven-HMB, HTuB1, HTuB3, HTuB5

Poirier, Peter-LWA, LWB Poisson, Antonin-FThB1 Polavarapu, S.-FMC2 Polo, Alessandro-JWA30 Poon, Phillip K-CMB2 Popov, Alexander K-JWA13 Porat, Omer Yaakov-IWB3 Povneer, Lisa-AMB2

Plemmons, Robert-CMD1

Prasad, B. Raghavendra-JMB5 Prasad, Sudhakar-CMD1, SMB, SMC1

Prather, Dennis-IWB1 Prel, Florent, Jr. Eng-FTuD3 Prevost, Donald-ITuB6

Preza, Chrysanthe-CTuA3, CTuB3

Price, Thomas-LMB3 Prior, John O-JWB3 Proscia, Nicholas V-AMC4 Psaltis, Demetri-CTuA1, CWB

Pu, Ye-CTuA1

Qi, Xiaofeng-AMA1 Qingmin, Liao-JTuB1 Quirin, Sean-CTuB2, CWA4

Rabien, Sebastian-AMA2

Rabinovich, Wiliam S-LWD1, LCW2

Rairden, Richard-HTuD2 Raisanen, Alan-IWA15 Ram, R. Sri-JMB5 Ramaprakash, A.-AWA2 Ramsey, Lawrence-JWA1 Rangarajan, Prasanna-CWA5 Rangwala, S.-LThA3 Raskar, Ramesh-IMB4 Ratner, Justin-SMB5

Raynaud, Henri-François-AMB3 Redman, Brian C-LThB3 Redman, Stephen-JWA1 Ren, Libing-JWA4 Ren, Yongxiong-LWC3 Reshetov, Vlad-AWA4 Restrepo, Alejandro-JTuB7

Rhoadarmer, Troy A-LMB, LMB1, LMC Rhodes, William Terrill-IWB2, JTuE Ribak, Erez N-ATuA, JWA10, JTuC2, JTuC3 Riddle, Reed-AWA2 Rider, David-HTuD1 Riggins, James Lee, II-LTuB3 Rimmele, Thomas-AMA5 Rivas, Annette-IWA15

Revercomb, Henry-FMA2, FMA3, FMC3

Roberts, Scott-AWA4 Robinson, Bryan-LTuD4, LWC1

Rivenson, Yair-CWB6

Roche, Aidan-HTuD2 Rochon, Yves-JWA24 Rodriguez, Ivan-CMD2

Roesler, Frederick-FWB1, FWB2, FWB5

Rogers, John-IMB2 Rogers, Nathan-LThB3 Roggemann, Michael-LTuD2 Rommeluère, Sylvain-FWA2, FWA3 Roopashree, B.-JMB5

Rosen, Joseph-CWB3 Rosenbluth, Alan E-CWC1 Roth, Jeffrey M.-LTuD3 Rousset, Gérard-AMA3, ATuA2

Roy, Claude-FTuD3 Rudd, Van-LThB3 Ruffoni, Matt-FThA3 Rufus, James-FThA2

Ruiz de Galarreta Fanjul, Claudia-FTuD4

Ruschin, Shlomo-LMC4

Sai, S. Siva Shankar-JMB5 Sakamoto, Julia A-SMA1, SMD Salter, Patrick Stephen-AMC5 Sander, Stanley P.-FMB1, HTuD1 Sansonetti, Craig J.-FThA4 Sarangan, Andrew-LThB1 Saunter, Christopher D-JTuA2 Schiano Lomoriello, Domenico-JWA28 Schmidt, Sebastian-HMB2, IWA16 Schonbrun, Ethan-AITuC3 Schreier, Mathias-HTuA2, HTuA4 Schuetz, Christopher A-IWB1 Schultz, Warren W- LWC2

Schwartz, Eyal-JWA5 Schwarz, Mark-FMA2 Schweitzer, Robert C-JWB2 Serge, Fortin-FTuA3 Serrao, Sebastiano-JWA28 Setälä, Tero-IWA17 Sevin, Arnaud-AMA3 Shaheen, George, MD-AIMD3 Shald, Scott-LThB3 Shapira, Joseph-IWB3 Shapiro, Jeffrey-LTuC2, LTuD3 Sharifi, Mehdi-LWC3 Shaw, Jeffrey-JTuE2

Shepherd, Harry-AMA3, JTuA1

Schumann-Olsen, Henrik-AIMA1

 \bigoplus

Shepherd, T. G-FMC2 Sheridan, John-SMD1 Shiomi, Kei-JMA3 Shirai, Tomohiro-JWA17 Shroff, Spana-CMD4 Shwartz, Shoam-LMC4 Sibell, Russell-LThB3 Siemens, Mark E-FThA1 Sikora, Uzair-CMA2 Silverman, Ronald H-AMC6 Simon, Roy-FThB3 Sinharoy, Indranil-CWA5 Situ, Guohai-CMC4 Slomkowski, K.-LThA3, LThB4 Sluz, Joseph E-LMA3, LTuB3 Smith, Malcolm-AWA4 Smith, Nadia-HTuA5, HWA4 Smith, Peter L-FThA2 Smith, Walter R- LWC2 Smith, William, Sr.-HMB3 Smith, William L-HMC5 Smith, William, Sr.-HTuC4





Smith, William L-HTuD3, HWA4, JWA19

Soehnel, Grant H-IWA3

Somayaji, Manjunath-CTuB1, CWA5

Son, Hui-JTuE2

Soucy, Marc-André-FTuA3 Spellmeyer, Neal-LTuD4 Spencer, Locke D-JWA6 Spurr, Robert-IWA20 Stack, Ronald-JTuE2 Stark, Glenn-FThA2 Starr, David O'C-HMA4 Stenner, Michael-CMB2 Stevens, Michael H-FWB3 Stork, David G-ITuD4 Storstrom, Olav-FWA4 Stotts, Larry-LTuD, LWB3 Straatveit, Andrew N-FWB1 Strong, Kimberly-FMC2, IWA3

Su, Ting-Wei-CMA2 Sudharsanan, Rengarajan-LThA4 Suite, Michele R- LWC2, LWD1

Strow, Larrabee-JWA19

Sun, Haibing-HTuA3 Suto, Hiroshi-JMA3 Swann, William-FThB2 Sylvain, Blaize-FWB6 Sylvain, Boudreau-FThB3 Szapiel, Stan-CMD5

Taboury, Jean-FWA2 Tacke, Maurus-IMA4 Tahtali, Murat-SMC5 Takahashi, Tohru-SMB4 Talbot, Gordon-AMA3 Tang, Hua- JTuB8, JTuB9 Tanida, Jun-CTuB5 Tavernier, Clément-JTuB5

Taylor, Joe-FMA2, FMA3, FMB, FMC3

Taylor, Jonathan P-HTuC2 Tendulkar, Shriharsh-AWA2 Teranishi, Nobukazu-IMA1 Thelen, Jean-Claude-HTuC2 Thériault, Jean-Marc-FTuD2

Thibault, Simon-ATuA3, FTuB2, JWA2 Thomas, Linda-LWC, LWD, LWD1

Thiébaut, Eric-JTuC1

Thorne, Anne P-FThA2, FThA3 Thurman, Samuel T-IMC5 Tian, Kehan-CWC1 Tian, Lei-CMC1, CWB5 Tippie, Abbie E-CWB1 Tirapu Azpiroz, Jaione-CWC1 Tobin, David-FMA2, FMA3 Toon, Geoffrey C.-FTuA2, HTuD1

Torres, Omar-JWA20 Townsend, Dan-CMB2 Traub, Wesley A-HTuD1 Treado, Patrick-JWB2 Trebino, Rick-SMB5 Tremblay, Eric J-JTuE2, JTuE3

Tremblay, Pierre-FTuD1, JMA Tsay, Si-Chee-HTuB4, JWA21 Tschudi, Ion-FWA4

Turner, David-HMC2 Tyo, Scott-CWC2

Uberna, Radoslaw-LThB3 Ulmer, Todd-LTuD4

Vaez-Iravani, Mehdi-AITuC1 Vaillant, Jérôme-JTuB5 Vallieres, Alexandre-FTuD2 Vallieres, Christian-FTuD3 van den Berg, Steven-FThB4 van den Braembussche, Peter-JMA2 van der Schaar, Maurits-CWA1 Vasilkov, Alexander-JWA20 Vaughan, Peter-SMB5 Védrenne, Nicolas-LMC3 Veilleux, James-FTuA3 Velluet, Marie-Thérèse-LMC3 Velten, Andreas-IMB4 Vera, Esteban-JTuE4

Véran, Jean-Pierre- AMB2, AMB4, AWA4

Verhaegen, Michel-JTuC5 Vettenburg, Tom-CTuA4 Vial, Jean-Claude-FTuD4 Vidal, Fabrice-AMA3 Vogel, Markus-JWC1 Vukicevic, Tomislava-HWB3 Vyas, Akondi-JMB5

Wagner, Kelvin H-CWA2

Walker, Kaley-FMB4, FMB5, FMC2

Wall, Kevin F-LWA2 Waller, Laura-CMC4 Walther, Frederick G-LTuD3 Wan, Ying-CMB3 Wandell, Brian-IMC3, IMD2

Wang, Chenxi-HWA2 Wang, Feiling-AMB5 Wang, Lianqi-AMB4, AWA4 Wang, Qiang-AMA4 Wang, San h-JWA31 Wang, Xiao-JWA31 Watson, Andrew-IMD3 Watson, Edward A-LThA Waymark, Claire-FMB4 Weaver, Daniel-JWA3 Webb, Russell Y-IMB2 Weddell, Stephen John-JMB2 Wehrwein, Scott-CMB2 Wei, Haoyun-JWA4 Wei, Heli-HMC3

Wei, Ruyi-JWA9 Weindorf, David C.-AIWA2 Weisberg, Arel-AITuA

Weisz, Elisabeth-**HTuA**, HTuA1, HTuA5, **HWA4**

Wendisch, Manfred-HWA3 Wennberg, Paul O-FTuA2

West, Leanne-HTuC4, HTuD3, HTuD4

Wevers, Ivan-AWA4 Whaley, Cynthia-JWA3 Wheeler, Frederick W-LThB3 Wick, David V-IWA3 Wilson, Mark-JMA2

Wilson, Richard W-AMA3, JTuA1

Wind, Galina-HTuB1

Wirth, Allan-AMC1, JTuC4, LMB3

Witinski, Mark-JMA1 Wittmann, Christoffer-LWD3 Wolf, Walter-HMA3, HTuA3, JWA25

Wong, Jeff-FMA2 Wong, Tsz Chun-SMB5 Wood, Thomas H-LWB2 Woody, Nathan-LThB3 Worden, John-HTuD1 Wright, Noelle-CWA1 Wu, Qiongshui-JWA9 Wu, Wan-HMC5 Wu, Yi-Kuei-IMB1

Xiong, Xiaoxiong-HTuB1 Xu, Lina-SMB5 Xu, Ting-IMB1 Xu, Xiao j-JWA31 Xu, Zhimin-SMB3

Yaglidere, Oguzhan-CMA2 Yaitskova, Natalia-JTuA3 Yan, Hao-CWB4 Yang, Changhuei-JWB1

Yang, Ping-HMC5, HTuB2, HWA2

Yang, Xin-CTuA1 Yang, Zheng-JWC1 Yassine, Hadjar-FWB6

Young, David W-LMA1, LMA3, LTuB3

Younger, Eddy-AMA3 Yu, Anthony-AIMA2 Yuan, Ping-LThA4 Yuan, Shuai-CTuA3 Yue, Qing-HTuA2 Yurtsever, Ulvi-LTuA2

Zaccarin, Andre-FTuB3 Zalevsky, Zeev-ITuA1

Zamboni-Rached, Michel-LWD4 Zaraga, Federico-IMB3 Zeitouny, Mounir Georges-FThB4 Zhang, Chen-HTuA3 Zhang, Kexin-HMA2, HTuA3, JWA25

Zhang, Qiang-CMD1 Zhang, Wu-JWA21 Zhang, Xuemin-JWA9 Zhang, Zhibo-HTuB3 Zhao, Hai chuan-JWA31 Zhariy, Mariya-JTuA4 Zheng, Guoan-JWB1 Zhong, Zhangyi-AMA1

Zhou, Daniel-HMB3, HMC5, HTuC, JWA19

Zhou, Iinsong-IWA9 Zhou, Pu-JWA31 Zhou, Sizhong-JWA9 Zhu, Rui-SMD2 Zhu, Yuanda-AIWA2 Zolkower, Jeff-AWA2 Zolot, Alex-FThB2 Zongqing, Lu-JTuB1 Zou, Weiyao-AMA1





Imaging and Applied Optics: OSA Optics & Photonics Congress Postdeadline Papers ISBN 978-1-55752-929-9

Pier 5
AO Postdeadline Session
Tuesday, July 12, 2011 16:30 - 18:30
Gordon Love; University of Durham, UK, Presider

APDP1 • 16:30

Inverse Problem Approach to the detection of Exoplanets in Multi-Wavelength Data, N. Devaney^{1,2}, É. Thiébaut², *School of Physics, National University of Ireland, Ireland ²Université de Lyon, France.* Images obtained at different wavelengths may be used to discriminate faint exoplanets from residual speckle in the stellar PSF. We have developed an inverse problem approach to fit multi-wavelength data which shows improved detection limits.

APDP2 • 16:50

Practical Implementation of Natural Guide Star Adaptive Optics Point Spread Function Reconstruction on Gemini/Altair & Keck II Systems, Laurent Jolissaint¹, Julian Christou², Chris Neyma³, Peter Wizinowich³, ¹aquilAOptics, Switzerland; ²Gemini Observatory, USA; ³ W.M. Keck Observatory, USA. We present the results of the implementation of an Adaptive Optics (AO) Point Spread Function Reconstruction (PSF-R) algorithm on the Gemini-North (Altair) and W.M. Keck systems, for the simplest mode: on-axis bright natural guide star (NGS). We find that unknown telescope, instrument and non-common path aberrations - that are not accounted for in the current model - are as important as the residual turbulence aberrations. We discuss these limitations here and describe our plans to measure and include these unknown aberrations in our model.

APDP3 • 17:10

The Gemini Multi-Conjugate Adaptive System Sees Star Light, F. Rigaut¹, B. Neichel¹, M. Bec¹, M. Boccas¹, C. D'Orgeville¹, V. Fesquet ¹, R. Galvez¹, G.Gausachs¹, G. Trancho¹, C.Trujillo¹, M.Edwards¹, R.Carrasco¹, ¹Gemini Observatory, Chile. The Gemini Multi-Conjugate Adaptive Optics system (GeMS) has been in commissioning in the first 5 months of 2011. In this paper we present the first results of this commissioning period and plans for the future.

APDP4 • 17:30

Phase Sensor for Solar Adaptive-Optics, *Agla'e Kellerer*, ¹*Big Bear Solar Observatory, USA*. A new wavefront sensor for solar adaptive optics is presented. The measured quantity is directly proportional to the wavefront phase – no additional computation is required. The method is now being tested on an optical bench.

APDP5 • 17:50

Wavefront sensing in XUV: HHG beam profile measurement, *P. Homer*, ^{1}B . *Rus, J. Hrebicek*, ^{1}J . *Nejdl; Department of Ultraintense Lasers Physics v.v.i.* / *PALS Centre, Academy of Sciences of the Czech Republic, Czech Republic.* We will present results of an experiment dedicated to the XUV wavefront profile measurement of the HHG (High-order Harmonic Generation) beam, carried at the PALS laser center. The wavefront sensing has been achieved by using the PDI (Point Diffraction Interferometer) technique. The performance of the developed PDI sensor has been tested with 10-Hz XUV source emitting at the wavelength λ =30nm, generated in Ar gas cell by 300 mJ, 40-fs IR laser pulses. The design and development of this XUV wavefront sensor will also be discussed, showing advantages and limitations of applicability of the PDI technique in the XUV and soft-x-ray spectral region

APDP6 • 18:10

The Use of Adaptive Optics in Imaging the Eyes of Small Animals, Melanie C. W. Campbell^{1,2,3}, Marsha L.Kisilak^{1,2}, Mark Bird^{1,2,3}, Elizabeth Irving^{1,2}, ¹Physics & Astronomy, and ²School of Optometry, University of Waterloo, ³Guelph Waterloo Physics Institute, Waterloo, Ontario, Canada. High resolution imaging of a wide variety of animals is important to understanding their vision and to imaging retinal details in animal models of human disease. We discuss the differing requirements and advantages of AO correction across species.

Salon B Joint FTS/HISE/AO/COSI Poster Session Wednesday, July 13, 2011 10:30 -- 12:30

JWA32 Postdeadline Poster - AO

Kalman and H-infinity Controllers for GeMS, *I. Rodriguez¹*, *B. Neichel²*, *A. Guesalaga¹*, *F. Rigaut2*, *D. Guzman¹*, ¹Center for Astro-Engineering, Department of Electrical Engineering, Pontificia Universidad Catolica, Chile; ¹Gemini Observatory, Chile. GeMS is the Gemini Multi-conjugate System. The system includes 5 Laser Guide Stars, 3 Natural Guide Stars, 3 Deformable Mirrors 1 Tip-Tilt Mirror. In this paper we focus on the control of the Tip-Tilt loop. Two new controllers have been implemented and tested, namely Kalman and H-infinity. We demonstrate that these controllers provide the means to efficiently attenuate vibration or certain frequency bands for GeMS.

Salon C COSI Postdeadline Session Wednesday, July 13, 2011 10:30 -- 11:30 Micheal Gehm, University of Arizona, USA, Presider

CPDP1 • 10:30

Adaptive Periodic-Correlation Algorithm for Extended Scene Shack-Hartmann Wavefront Sensing, Erkin Sidick, Jet Propulsion Laboratory, California Institute of Technology, USA. We present an adaptive periodic-correlation algorithm for large dynamic range extended-scene Shack-Hartmann wavefront sensing. We show that it accurately measures very fine image shifts over many pixels under a variety of practical imaging conditions.

CPDP2 • 10:50

Lensless Tomographic Microscopy on a Chip, Serhan O. Isikman¹, Waheb Bishara¹, Sam Mavandadi¹, Frank Yu¹, Steve Feng¹, Randy Lau¹, Aydogan Ozcan¹,², ¹Electrical Engineering Department, University of California, USA,²California NanoSystems Institute (CNSI), University of California, USA. A lensless optical tomography platform is demonstrated for use in high throughput 3D imaging applications. Through the use of pixel superresolution techniques in partially-coherent digital in-line holography and tomographic reconstruction, this computational microscope achieves $<1\mu m <<1\mu m <<3\mu m$ spatial resolution along the x, y and z directions, respectively, over a large imaging volume of <15 mm3.

CPDP3 • 11:10

Field Test of PANOPTES-Based Adaptive Computational Imaging System Prototype, Manjunath Somayaji1, Marc P. Christensen¹, Esmaeil Faramarzi¹, Dinesh Rajan¹, Juha-Pekka Laine², Domhnull Granquist-Fraser²,³, Peter Sebelius², Arthur Zachai², Murali Chaparala², Gregory Blasche², Keith Baldwin², Babatunde Ogunfemi²,⁴,¹Department of Electrical Engineering, Southern Methodist University, USA; ²The Charles Stark Draper Laboratory, USA; ³Department of Biomedical Engineering, Worcester Polytechnic Institute, USA; ⁴Department of Electrical and Computer Engineering, Northeastern University, USA. We describe the design and prototype development of a visible-band, multi-resolution, steerable computational imager in a flat profile, based on the PANOPTES architecture. We present this imager's superresolution capabilities via field test results.

Salon A

Joint FTS/HISE Postdeadline Session

Wednesday, July 13, 2011 16:30 -- 18:10

Felix Friedl-Vallon; Karlsruher Institut fuer Technologie Germany; Pierre Tremblay, University Laval, Canada, Presiders

JPDP1 • 16:30 FTS - INVITED

GOSAT/TANSO: Instrument Design and Level 1 Product Processing Algorithms, Jun Yoshida¹, Takahiro Kawashima¹, Juro Ishida¹, Akihiko Kuze², Hiroshi Suto², Kei Shiomi², Masakatsu Nakajima²; ¹NEC TOSHIBA Space Systems, Ltd, Japan; ²Japan Aerospace Exploration Agency, Japan. The Greenhouse gases Observing SATellite (GOSAT) has acquired mainly carbon dioxide (CO2) and methane (CH4) absorption spectra globally from space since early 2009. TANSO-FTS (Thermal And Near infrared Sensor for carbon Observation Fourier Transform Spectrometer) is a space-born FTS which has 3 SWIR bands (0.76, 1.6 and 2.0 um) and 1 TIR band (5.5 - 14.3 um) for observation of scattering light and thermal radiation from the earth. In order to improve the GOSAT data quality, the level 1 product processing algorithms has been developed for several years. The instrument design of the GOSAT/TANSO-FTS and the overview of the level 1 product processing algorithms are described.

JPDP2 • 17:10 HISE

Spectrometers for Ocean and Atmospheric Sensing, Tim Valle¹, James Leitch¹, Chuck Hardesty¹, Curtiss O. Davis² and Nicholas Tufillaro², Kelly Chance³, Xiong Liu³, Scott Janz⁴, Ken Pickering⁴, Jun Wang⁵, ¹Ball Aerospace, USA; ²College of Oceanic and Atmospheric Sciences/ Oregon State University, USA; ³Smithsonian Institution/Smithsonian Astrophysical Observatory, USA, ⁴NASA/Goddard Space Flight Center, USA; ⁵University of Nebraska, USA. Describe the motivation, goals, and plans for MOS and GeoTASO, two NASA Instrument Incubator Program sponsored technology development projects directed at supporting the NASA GEO-CAPE ocean and atmospheric science mission.

JPDP3 • 17:30 FTS

On-Orbit Absolute Radiance Standard for Future IR Remote Sensing Instruments – Overview of Recent Technology Advancements, Claire Pettersen¹, Fred A. Best¹, Douglas P. Adler¹, Henry E. Revercomb¹, P. Jonathan Gero¹, Joseph K. Taylor¹, Robert O. Knuteson¹, and John H. Perepezko², ¹University of Wisconsin, Space Science and Engineering Center, USA , ²University of Wisconsin, Materials Science and Engineering, USA. A summary of the development and recent advancements of the On-Orbit Absolute Radiance Standard at the University of Wisconsin Space Science and Engineering Center. This work is funded under the NASA Instrument Incubator Program.

JPDP4 • 17:50 FTS

Spectroscopic Interferometric Method of Revealing Spectral Features from Extra-Solar Planets, Eyal Schwartz, Stephen G. Lipson, Physics department, Technion – Israel Institute of Technology, Haifa, Israel. The signal contrast in a light source between an Earth-like extra-solar planet and a parent star (typical sun-like) is a difficult obstacle in imaging and spectroscopic analysis of a distant light source observed on earth. We suggest a method of using parts of an interferogram of the combined light sources (both planet and sun) in order to increase the signal to noise ratio and identify the specific spectral features from the planet in the background of the parent star.

Imaging and Applied Optics Congress 2011 Update Sheet

Withdrawals

The following poster and papers were withdrawn after the program guide went to print: JTuB2; JTuB5; JTuB8; JTuB9; JWA4; JWA18; JWA23. LMA1; LMA2; LMC4; LWC3; JPDP2; LTuA2

Presenter Changes

CWC3 will be presented by Yan Hao Nanyang Technological University, Singapore. JWB2 will be presented by Shona Steward, ChemImage Corporation, USA. AMB1 will be presented by Robert Wilson, UKATC, Royal Observatory Edinburgh, UK.

HTuC1 will be presented by Allen Huang GeoMetWatch-STORM: Global Constellation of Next-generation Ultraspectral Geostationary Observatorie in lieu of Margaret Kalacska. His paper is included in this update sheet.

Presider Updates

Ping Yang will preside over HWB 14:00-16:00 in Pier 7/8.

Author Updates

The author block for **AIMB4** should read ElfedLewis¹; ¹University of Limerick, Ireland.

Networking over Lunch

Tuesday, 12 July 12:30 - 14:00

Sponsored by the OSA Information Acquisition, Processing and Display Technical Division

David Brady, Division Chair, and Chris Dainty, OSA President, invite you to join them over lunch for some lively networking with your colleagues. OSA is pleased to offer complimentary sandwiches and beverages to all who attend.

Student Awards

Vyas Akondi, Indian Inst. Of Astrophysics, India has been named the recipient of the 2011 Robert S. Hilbert Memorial Student Travel Grant. Please help us congratulate him on this prestige award.

Postdeadline Papers

Postdeadline Papers are appended to the back of the program guide. Key to postdeadline authors is below.

Web Access

To access the internet in the meeting area use this wireless access code:

SSID: DATAVALET_MR

Login: IMA61 Password: wusyki

Postdeadline Papers: Key to Authors and Presiders

Akondi, Vyas-**JMB5** Ardekani Baghaei, Hossein-JWA18

Baldwin, Keith B-CPDP3
Bec, Matthieu-APDP3
Bird, Mark-APDP6
Bishara, Waheb-CPDP2
Blasche, Gregory-CPDP3
Boccas, Maxime-APDP3
Britton, Matthew-JMB
Budihala, Raghavendra Prasad-JMB5

Campbell, Melanie-**APDP6**Carrasco, Rodrigo-APDP3
Chance, Kelly-JPDP2
Chaparala, Murali V-CPDP3
Christensen, Marc P-CPDP3
Christou, Julian Charles-**APDP2**

Davis, Curtiss-JPDP2 Devaney, Nicholas-**APDP1** d'Orgeville, Celine-APDP3

Edwards, Michelle-APDP3

Faramarzi, Esmaeil-CPDP3 Feng, Steve-CPDP2 Fesquet, Vincent-APDP3 Friedl-Vallon, Felix-**JPDP**

Galvez, Ramon-APDP3 Gausachs, Gaston-APDP3 Granquist-Fraser, Domhnull-CPDP3 Guesalaga, Andres-JWA32 Guzman, Daniel-JWA32 Hardesty, Chuck-JPDP2 Hassan firoozi, Amir-JWA18 Homer, Pavel-**APDP5** Hrebicek, Jan-APDP5

Irving, Elizabeth-APDP6 Ishida, Juro-JPDP1 Isikman, Serhan-CPDP2

Janz, Scott-JPDP2 Jolissaint, Laurent-APDP2

Kawashima, Takahiro-JPDP1 Kellerer, Aglae-**APDP4** Kisilak, Marsha-APDP6 Krishnan, Amritha S-JMB5 Kuze, Akihiko-JPDP1

Laine, Juha-Pekka-CPDP3 Lau, Randy-CPDP2 Leitch, James-JPDP2 Lipson, Stephen-**JPDP4** Liu, Xiong-JPDP2 Love, Gordon-**APDP**

M b, Roopashree-JMB5 Maddah, Mohammadreza-**JWA18** Mavandadi, Sam-CPDP2

Nakajima, Masakatsu-JPDP1 Neichel, Benoit-APDP3, JWA32 Nejdl, Jaroslav-APDP5 Neyman, Chris-APDP2 Ogunfemi, Babatunde-CPDP3 Ozcan, Aydogan-CPDP2

Pettersen, Claire-**JPDP3**Pickering, Ken-JPDP2
Rajan, Dinesh-CPDP3
Rigaut, Francois-**APDP3**, **JWA32**Rodriguez, Ignacio-JWA32
Rr, Sriram-JMB5
Rus, Bedrich-APDP5

Schwartz, Eyal-JPDP4 Sebelius, Peter-CPDP3 Shankar Sai, Siva-JMB5 Shiomi, Kei-JPDP1 Sidick, Erkin-CPDP1 Somayaji, Manjunath-CPDP3 Suto, Hiroshi-JPDP1

Thiebaut, Éric-APDP1 Trancho, Gelys-APDP3 Tremblay, Pierre-**JPDP** Trujillo, Chad-APDP3 Tufillaro, Nicholas-JPDP2

Wang, Jun-JPDP2

Yoshida, Jun-**JPDP1** Yu, Frank-CPDP2

Zachai, Arthur-CPDP3

Important Program Changes

LS&C

Monday, July 11th, LMA Hybrid Laser/RF Communications Session from 8:40-10:00 in Pier 4 has been cancelled

The talks have been moved to the Tuesday, July 12th, 10:30-12:10 LTuB - Network Technologies *Juan Juarez, John Hopkins, United States, Presider*

LTuB1 10:30

Diversity Rateless Round Robin for Networked FSO Communications Roger Hammons

LTuB2 11:10

Optical Automatic Gain Controller for High-Bandwidth Free-Space Optical Communication Links Juan Juarez

LTuB3 11:30

Customized Bit Error Rate (cBERT) Tester for Characterizing Frequent Fade Communications Channels James Riggins

AIO

AIMD1 at 16:30 has been moved to AIWB at 12:30

Process Analytical Technology: Bringing Solutions to the Plant Floor Katherine Bakeev